

 White Salmon Personnel and Finance Committee Meeting

 A G E N D A

 July 26, 2021 – 4:30 PM

 Via Zoom Teleconference

 Meeting ID: 813 9555 0003 Passcode: 023650

 Call in Numbers:

 669-900-6833
 929-205-6099
 301-715-8592

 346-248-7799
 253-215-8782
 312-626-6799

Call to Order/Roll Call

Discussion and Action Items

- 1. May 2021 Budget Report (Corrected)
- 2. June 2021 Budget Report
- 3. Authorization for Moving Cash to Investment (State Pool)

<u>Adjournment</u>

Supporting documents are provided in the "Supporting Document" section to provide ease of review.

Members of the public will be allowed to interact with the committee members during the committee member to ask questions or make suggestions regarding the topics on the agenda. Please use the chat or raise hand feature in Zoom to indicate that you have a comment or a question.

File Attachments for Item:

1. May 2021 Budget Report (Corrected)

City of White Salmon May 2021 (Corrected) Budget Report

City Of White Salmon						lime: 15:	15:14:19 Date:	1202/61//0
ň		05,	05/01/2021 To: 05/31/2021	05/31/2021			Page:	~
Fund	Previous Balance	Revenue	Expenditures	Ending Balance	Claims Clearing	Payroll Clearing	Outstanding Deposits	Adjusted Ending Balance
	794 672 49	286.026.84	191 312 41	889.386.92	4.747.86	172.28	-4,577.98	889,729.08
	178 052 51	R0 419 89	34 752 97	223,719,43	248.02	0.00	00.00	223,967.45
107 Bool Eurod	0.00	0.00		00.0	0.00	77.69	0.00	77.69
108 Municipal Canital Imn Fund	350.693.64	6.336.74		357,030.38	0.00	0.00	00.0	357,030.38
110 Fire Reserve Fund	286.025.73	7.01		286,032.74	0.00	00.0	0.00	286,032.74
112 General Fund Reserve	339,181.66	4,40		339,186.06	0.00	00.00	0.00	339,186.06
121 Police Vehicle Reserve Fund	87,783.33	2,502.75	59.00	90,227.08	00'0	00.00	0.00	90,227.08
303 Hotel/Motel Taxes	58,524.21	7,757.46		66,281.67	0.00	00.0	00.00	66,281.67
307 New Pool Construction Fund	2,563.96	0.00		2,563.96	0.00	00.0	00.00	2,563.96
401 Water Fund	113,992.73	297,544.78	197,710.18	213,827.33	8,747.98	00.00	-2,455.39	220, 119.92
402 Wastewater Collection Fund	375,236.20	82,499.70	106,768.40	350,967.50	2,142.36	00.0	-6,390.42	346,719.44
408 Water Reserve Fund	423,592.85	2.26	4,237.50	419,357.61	0.00	00.00	00.00	419,357.61
409 Wastewater Reserve Fund	679,261.34	26.24		679,287.58	0.00	0.00	00.00	679,287.58
412 Water Rights Acquisition Fund	348,386.72	12,950.71		361,337.43	-0.73	0.00	-290.98	361,045.72
413 Water Bond Redemption Fund	100,280.43	16,035.67	7,920.00	108,396.10	0.00	0.00	0.00	108,396.10
414 Wastewater Bond Redemption	16,505.55	1,264.33		17,769.88	0.00	0.00	0.00	17,769.88
Fund					1	4	0	
415 Water Bond Reserve Fund	75,207.60	1,366.32		76,573.92	0.00	0.00	00.0	76,5/3.92
416 Wastewater Bond Reserve Fund	74,552.88	1.52		74,554.40	0.00	0.00	00.00	74,554.40
417 Treatment Plant Reserve Fund	580,035.17	20.49		580,055.66	00.0	0.00	00.00	580,055.66
418 Water Short Lived Asset Reserve	192,296.49	9,658.33	77,787.00	124,167.82	0.00	0.00	0.00	124,167.82
Fund		1					000	
420 USDA Rural Development - Jewett	108,917.12	00.00		108,917.12	0.00	0.00	0.0	100,317.12
Water Main Improvements 601 Remittances	610.30	418.07	610.30	418.07	0.00	0.00	-6.50	411.57
	5,186,372,91	804,843,51	621,157.76	5,370,058.66	15,885.49	249.97	-13,721.27	5,372,472.85

TREASURERS REPORT Fund Totals

TREASURERS REPORT Account Totals

					i		
City Of White Salmon					lime: 1	15:14:19 Date:	1202/21//0
	02/(05/01/2021 To: 05/31/2021	15/31/2021			Page:	2
Cash Accounts	Beg Balance	Deposits	Withdrawals	Ending	Ending Outstanding Rec Outstanding Exp	Outstanding Exp	Adj Balance
1 Checking Account 3 Petty Cash 4 Cash Drawer 1 5 Cash Drawer 2	3,825,093.15 25.00 150.00 150.00	774,818.56 0.00 0.00 0.00	591,221.14 0.00 0.00 0.00	4,008,690.57 25.00 150.00 150.00	-13,721.27 0.00 0.00 0.00	16,135.46 0.00 0.00 0.00	4,011,104.76 25.00 150.00 150.00
Total Cash:	3,825,418.15	774,818.56	591,221.14	4,009,015.57	-13,721.27	16,135.46	4,011,429.76
Investment Accounts	Beg Balance	Deposits	Withdrawals	Ending	Ending Outstanding Rec Outstanding Exp	Outstanding Exp	Adj Balance
2 State Pool	1,360,954.76	88.33	0.00	1,361,043.09	0.00	0.00	1,361,043.09
Total Investments:	1,360,954.76	88.33	0.00	1,361,043.09	0.00	0.00	1,361,043.09
	5,186,372.91	774,906.89	591,221.14	5,370,058.66	-13,721.27	16,135.46	5,372,472.85

REPORT	By Account
TREASURERS	Fund Investments

		rund investments by Account	s by Account	į		
City Of White Salmon		05/01/2021 To: 05/31/2021	05/31/2021	lime:	lime: 15:14:19 Date: Page:	1202/c1//0 8
Fund Totals:	Previous Balance	Purchases	Interest	Total Investments	Liquidated	Ending Balance
001 000 Current Expense	207,288.36		13.45	13.45		207,301.81
108 000 Municipal Capital Imp Fund	49,677.01		3.22	3.22		49,680.23
110 000 Fire Reserve Fund	107,942.06		7.01	7.01		107,949.07
112 000 General Govt Reserve Fund	67,728.49		4.40	4.40		67,732.89
121 000 Police Vehicle Reserve Fund	42,390.24		2.75	2.75		42,392.99
408 000 Water Reserve Fund	34,887.44		2.26	2.26		34,889.70
409 000 Wastewater Reserve Fund	404,345.50		26.24	26.24		404,371.74
412 000 Water Rights Acquisition	93,762.73		60'9	6.09		93,768.82
Fund						
415 000 Water Bond Reserve Fund	13,896.18		06.0	06.0		13,897.08
416 000 Wastewater Bond Reserve	23,404.45		1.52	1.52		23,405.97
Fund						
417 000 Treatment Plant Reserve Fund	315,632.30		20.49	20.49		315,652.79
Z - State Pool	1,360,954.76	0.00	88.33	88.33		1,361,043.09
I	1,360,954.76	0.00	88.33	88.33		1,361,043.09

					T:		115/2014
City Of White Salmon		05/01/2021 To: 05/31/2021	05/31/2021			Page:	4
Fund Totals:	Previous Balance	Purchases	Interest	Ttl Investments	Liquidated	Investment Bal	Available Cash
001 Current Evenues	207.288.36	2	13.45	13.45		207,301.81	682,085.11
						0.00	223,719.43
108 Municipal Capital Imp Fund	49.677.01		3.22	3.22		49,680.23	307,350.15
110 Fire Recente Fund	107,942.06		7.01	7.01		107,949.07	178,083.67
112 General Fund Reserve	67,728.49		4.40	4.40		67,732.89	271,453.17
121 Police Vehicle Reserve Fund	42,390.24		2.75	2.75		42,392.99	47,834.09
203 Hotel/Motel Tayes						0.00	66,281.67
307 New Pool Construction Fund						00.0	2,563.96
401 Water Fund						0.00	213,827.33
402 Wastewater Collection Fund						00.00	350,967.50
408 Water Reserve Fund	34,887.44		2.26	2.26		34,889.70	384,467.91
409 Wastewater Reserve Fund	404,345.50		26.24	26.24		404,371.74	274,915.84
412 Water Rights Acquisition Fund	93,762.73		6.09	60.9		93,768.82	267,568.61
413 Water Rond Redemotion Fund						0.00	108,396.10
414 Wastewater Bond Redemotion Fund						00.0	17,769.88
415 Water Bond Reserve Fund	13,896.18		06.0	0.90		13,897.08	62,676.84
416 Wastewater Bond Reserve Fund	23,404.45		1.52	1.52		23,405.97	51,148.43
417 Treatment Plant Reserve Fund	315,632.30		20.49	20.49		315,652.79	264,402.87
418 Water Short Lived Asset Reserve Fund						0.00	124,167.82
420 USDA Rural Development - Jewett Water						0.00	108,917.12
Main Improve 601 Remittances						0.00	418.07
	1,360,954.76		88.33	88.33		1,361,043.09	4,009,015.57
	Ending fund bala	Ending fund balance (Page 1) - Investment balance = Available cash.	/estment ba	lance = Available	cash.	·	5,370,058.66

TREASURERS REPORT Fund Investment Totals

					Outstanging voucners		
City (City Of White Salmon	ſ				As Of: 05/31/2021 Date: 07/15/2021 Time: 15:14:19 Page: 5)21 5
Year	Trans# Date	Type	Acct#	War# Vendor	dor	Amount Memo	
2021	1806 05/25/2021	21 Util Pay	-	Xpre:	Xpress Bill Pay		>
2021	1807 05/25/202	21 Util Pay	-	Xpre:	Xpress Bill Pay	Xpress Import - CheckFree - 05-25-2021	atch
2021	1811 05/27/2021	21 Util Pay	-	Xpre:	Xpress Bill Pay		atcl
2021	1812 05/27/2021	21 Util Pay	-	Xpre:	Xpress Bill Pay		atch
2021	1823 05/27/202		1	Xpre:	Xpress Bill Pay		
2021	1824 05/27/2021	21 Util Pay	÷	Xpre:	Xpress Bill Pay		>
2021	1825 05/27/2021	21 Util Pay	-	Xpre	Xpress Bill Pay	101.77 Xpress Import - iPay - 05-27-2021daily_batch.csv	24
2021	1827 05/28/202		-	Perm	Permitting Customer	1,973.53	
2021	1828 05/28/2021	21 Util Pay	-	Batch	Batch Customer		
2021	1829 05/28/2021	21 Tr Rec	-	Spec	Spectrum Pacific West, LLC		
2021	1830 05/28/2021	21 Tr Rec	-	Spec	Spectrum Advanced Services, LLC		
2021	1831 05/28/2021	21 Tr Rec	-	Chan	Charter Fiberlink WA CCVII LLC		
2021	1832 05/28/2021	21 Tr Rec	-	WS C	WS City Utilities		an A
2021	1833 05/28/2021	21 Tr Rec	-	MCI	MCI Communications Services, Inc.		
2021	1834 05/28/202	21 Tr Rec	-	Mitel	Mitel Cloud Services Inc.		
2021	1835 05/28/2021	21 Util Pay	-	Xpre	Xpress Bill Pay		
2021	1836 05/28/2021	21 Util Pay	-	Xpre	Xpress Bill Pay		>
2021	1837 05/28/2021		-	Xpre	Xpress Bill Pay		atcr
2021	1838 05/29/2021		-	Xpre	Xpress Bill Pay		
2021				Xpre	Xpress Bill Pay	Xpress Import - EFT - 05-29-2021	> .
2021	1840 05/30/202	_	-	Xpre	Xpress Bill Pay		
2021			-	Xpre	Xpress Bill Pay		>
2021	1842 05/31/2021	21 Util Pay	~	Xpre	Xpress Bill Pay	259.38 Xpress Import - EF1 - U5-31-2021_dally_batch.csv	>
					Receipts Outstanding:	13,721.27	
2021	2414 05/19/2021	21 Claims	-	EFT WAS	WA State Dept Revenue/Excise	0.01	
2021	1708 05/19/2021	21 Claims	,	EFT WAS	WA State Dept Revenue/Excise		
2019	5713 12/31/2019	119 Claims		EFT Chas	Chase Paymentech	30.00 December 2019 Services	
2016	1220 03/16/2016	16 Claims	<u>, </u>	31118 Cece	Cecelia Joan Huard C/O Brad Huard	6.20 Refund inactive customer credit balance	
2017	8301 11/01/2017	17 Claims	-	33126 David	David & Angela Hill	87.43 041725.1 - 393 NECHERRY ST	
2018	768 02/07/2018	18 Claims	~	33497 Rene	Renee Wuollet	11.38 020675.0 - 560 NECENTER PL	
2018	1201 03/07/2018	18 Claims		33577 Chris	Chris Parker	3.17 040127.2 - 705 NECHURCH PLACE # E	
2018	3179 06/20/2018	18 Claims		33915 Loure	Lourens and Monette Pretorius	16.96 053189.0 - 17 ANNIE LANE	
2018	7272 09/05/2018	18 Payroll	-	34156 Savai	Savannah Vargas	49.10 Aug Payrol! #2	
2018	7524 09/20/2018	18 Payroll	-	34222 Savai	Savannah Vargas	20.68 Sept Payroll #1	
2018	8618 12/05/2018	18 Payroll	-	34449 Ange	Angelina Heredia	27.70 Nov Payroll #2	
8	2627 06/05/2019	19 Claims	-	35066 Chris	Christopher Stiffler	168.00 Reimburse - Wildland Firefighter Exam Fee	
}							

TREASURERS REPORT Outstanding Vouchers

						Outstanding Vouchers		
City (of Whit∈	City Of White Salmon						As Of: 05/31/2021 Date: 07/15/2021 Time: 15:14:19 Page: 6
Year	Trans#	Date	Type	Acct#	War#	Vendor	Amount	r Memo
2019	3568	08/07/2019	Claims	-	35245	Mark Long	179.21	
2020	1811	05/06/2020	Claims	-	36098	James B Roberson Trust Lisa Doslu, Trustee	10.38	Credit Balance On Utility Acct #4750 062750.0 - 625 SWWAUBISH ST- Credit Balance
2021	218	01/20/2021	Claims	-	36799	Thomas Hood	4./1	0/3225.0 = 1180 SW FHOKN ION DK = Utility Account 5592 Credit Balance Refund
2021	228	01/20/2021	Claims		36809	Jennifer Schwab	49.19	 064200.1 - 366 SWEYRE RD - Utility Account 5929 Credit Balance Refund
2021	232	01/20/2021	Claims	~~	36813	Garret Zallen	0.05	_
2021	770	03/03/2021	Claims	-	36908		1,400.00	
2021	946	03/17/2021	Claims	-	36946	Brad Rohman	10.83	_
2021	1194	04/07/2021	Claims	-	36999	Reynier, Ron Atty At Law	1,400.00) City Prosecutor Legal Services For April 2021
2021	1494	05/05/2021	Payroll		37039	Joseph Turkiewicz	152.49	May Payroll #1
2021	1547	05/05/2021	Claims	-	37061	Masonic Lodge # 163	175.00) Parking Lot Lease - May 2021
2021	1562	05/05/2021	Claims		37076	Reynier, Ron Atty At Law	1,400.00) City Prosecutor Agreement - May 2021
2021	1564	05/05/2021	Claims		37078		316.72	2 PW - A/C Charge, Police - Police Vehicle Tow for
								Repair
2021	1732	05/19/2021	Claims	.	37100	Dwight Konrad	59.55	
2021	1733	05/19/2021	Claims		37101	Nora B. Kyte	3.34	I 011450.0 + 552 SEOAK ST - Credit Balance Refund
2021	1735	05/19/2021	Claims		37103	Michael McMahon	100.61	I 044450.0 - 925 NMAIN AVE - Credit Blance Refund
2021	1723	05/19/2021	Claims		37123	DJ's Repair	43.95	5 PW - Trimmer Line
2021	1822	05/27/2021	Claims	-	37130	WSU Pesticide Safety Program	58.00	PW - Pesticide Training
							16,135.46	
Fund				i		Claims Payroll		Total
001 0	001 Current Expense	<pre>cpense</pre>				4,747.86 172.28	4	4,920.14
101 Si	101 Street Fund	jď,				I		248.02
107 P.	107 Pool Fund					2		77.69
401 M	401 Water Fund	p						8,747,98
402 V	Vastewat	402 Wastewater Collection Fund	n Fund				0.00 2,14	2,142.36
412 V	vater Kig	412 Water Kights Acquisition Fund	lon Fund					
						15,885.49 249.97	97 16,135,46	5,46

TREASURERS REPORT Outstanding Vouchers

9

Signature Page		
	Time: 15:14:19 Date: 07/15/2021	.
05/01/2021 To: 05/31/2021	Page: 7	~ 1
We the undersigned officers for the City of White Salmon have reviewed the foregoing report and acknowledge that to the best of our knowledge this report is accurate and true:		
Signed: X. A. 7.15.2021 Signed:		
Clerk reasurer / Da		

TREASURERS REPORT

City of White Salmon May 2021 Treasurer's Report Reconciliation

	Revenue	Expenditures	
	804,843.51	621,157.76	
Treasurer's Receipts	565,634.78	419,923.74	Claims
Utility Receipts	208,836.73	170,999.13	Payroll
Interfund Transfers	30,823.75	30,823.75	Interfund Transfers
		298.27	Service Charge - Account Analysis
		-435.38	Stop Payment
Revenue to Expenditure	-138.25	-138.25	Revenue to Expenditure (Overpayment Refund)
Expenditure to Revenue	-3.34	-3.34	Expenditure to Revenue (Utility Balance Refund)
Expenditure to Revenue	-59.55	-59.55	Expenditure to Revenue (Utility Balance Refund)
Expenditure to Revenue	-100.61	-100.61	Expenditure to Revenue (Utility Balance Refund)
Expenditure to Revenue	-150.00	-150.00	Expenditure to Revenue (Refund Park Reservation)

804,843.51 621,157.76

0.00 0.00

City of White Salmon 2021 May Treasurer's Report Reconciliation to Bank Statements

Treasurer's Report Ending Balance	5,370,058.66
Treasurer's Report Adjusted Ending Balance	5,372,472.85
Columbia State Bank (Cash)	4,009,657.88
US Bank (Time Value - Investment)	0.00
WA State Treasurer (State Pool - Investment)	1,361,043.09
Petty Cash	25.00
Drawer 1	150.00
Drawer 2	150.00
Drawer 3	0.00
Total Cash and Investments	5,371,025.97
Less Outstanding Checks (Page 6 of Treasurer's Report)	-16,135.45
Plus Outstanding Deposits (Page 1 of Treasurer's Report)	13,721.27
Bank Statement Adjusted Ending Balance	5,368,611.79
Difference	1,446.87

Partial payment to Dept. of Revenue for May Excise Taxes Paid in May due to Amendment of Return this will clear in June when additional payment is shown (only one payment in financial software)

City Of White Salmon		Time:	08:39:39	Date:	06/04/2021
	05/01/2021 To: 05/31/2021			Page:	1

1 Checking Account

Date					Balance Forward	4,009,657.88
04/27/2	2021					131.01
04/28/2						137.81
04/29/2	2021					1,424.79
04/30/2	2021					2,507.86
05/01/2	2021					3,704.79
05/02/2						804.80
05/03/2	2021					9,506.89
05/04/2	2021					175,008.59
05/05/2	2021					6,005.35
05/06/2	2021					81,169.76
05/07/2	2021					42,671.56
05/08/2	2021					101.77
05/09/2	2021					278.14
05/10/2	2021					13,848.43
05/11/2	2021					3,071.80
05/12/2	2021					4,710.21
05/13/2	2021					3,764.62
05/14/2	2021					15,503.33
05/15/2	2021					10,183.28
05/16/2	2021					1,637.89
05/17/2	2021					25,741.11
05/18/2	2021					8,969.24
05/19/2	2021					12,649.68
05/20/2	2021					68,035.67
05/21/2	2021					183,276.18
05/22/2	2021					216.93
05/23/2	2021					126.79
05/24/2	2021					6,916.58
05/25/2	2021					1,730.38
05/26/2	2021					604.31
05/27/2	2021					13,015.66
05/28/2	2021					67,843.55
					Total Credits:	765,298.76
Year	Trans#	Date	Туре	Chk#	Vendor	
2020		12/21/2020	Payroll	36723	David S Swann	541.17
2021	1104	04/05/2021	Payroll	36962	Joseph Turkiewicz	152.49
2021	1175	04/07/2021	Claims	36980	Klickitat County Commissioner-Judicial	2,358.09
2021		04/07/2021	Claims	36983	Masonic Lodge # 163	175.00
2021	1195		Claims		SDS Lumber Co	34.40
2021		04/21/2021	Claims	37016	•	174.30
2021		04/21/2021	Claims	37021	Hilti, Inc.	435.38
2021	1363		Claims	37029	· ·	399.00
2021	1459		Claims		Kenneth B. Woodrich PC	3,865.80
2021	1468		Payroll		Ryan Hardie Adam	1,311.31
2021	1469	• •	Payroll		William R Avery II	2,936.65
2021	1470		Payroll		Jan Brending	2,779.74
2021	1471	05/05/2021	Payroll		Erika Castro-Guzman	1,887.04
2021	1472		Payroll		Jeffrey Cooper	2,185.80
2021	1473		Payroll		Kate E Daniels	2,130.09
2021		05/05/2021	Payroll		Andrew Dirks	1,475.31
2021	1475		Payroll		Lisa L George	1,797.18
2021	1476		Payroll		Suzanne Glaser	92.35
2021	1477	05/05/2021	Payroli		Edward L Gunnyon	2,266.99

City Of White Salmon

Time: 08:39:39 Date: 06/04/2021 21 Page: 2

05/01/2021 To: 05/31/2021

					72021 10. 03/31/2021	rage.	~~~~~~~~~~~~~~~~~~~~~~~~~~~~~~~~~~~~~~
Year	Trans#	Date	Туре	Chk#	Vendor		
2021	1478	05/05/2021	Payroll		Jason L Hartmann		152.49
2021	1479	05/05/2021	Payroll		Michael L Hepner		2,791.04
2021	1480	05/05/2021	Payroll		F Jay Holtmann		92.35
2021	1481	05/05/2021	Payroll		William F Hunsaker		2,537.49
2021	1482	05/05/2021	Payroll		Marla A Keethler		759.28
2021	1483	05/05/2021	Payroll		Jason Kinley		2,478.94
2021	1484	05/05/2021	Payroll		Ross E Lambert		1,805.41
2021	1485	05/05/2021	Payroll		Joshua Lewis		1,927.69
2021	1486	05/05/2021	Payroll		David S Lindley		152.49
2021	1487	05/05/2021	Payroli		Madelynn M McIlwain		1,937.57
2021	1488	05/05/2021	Payroll		Patrick R Munyan Jr		3,358.14
2021	1489	05/05/2021	Payroll		Stephanie M Porter		1,693.20
2021	1490	05/05/2021	Payroll		Ashley Post		152.49
2021	1491	05/05/2021	Payroll		Frank Randall		2,117.70
2021	1492	05/05/2021	Payroll		James A Ransier		152.49
2021	1493	05/05/2021	Payroll		Troy Rosenburg		1,546.47
2021		05/05/2021	Payroll	37040	Jess W Wardwell		92.35
2021		05/05/2021	Payroll		AFLAC		247.14
2021	1498		Payroll		Association Of WA Cities		33,335.48
2021	1499		Payroll		Internal Revenue Service		15,494.76
2021	1500		Payroll		LifeSecure Insurance Company		371.09
2021	1501	05/05/2021	Payroll		LifeSecure Insurance Company		1,103.52
2021		05/05/2021	Payroll		LifeSecure Insurance Company		240.69
2021		05/05/2021	Payroll		Oregon Department of Revenue		157.00
2021	1504		Payroll		Standard Insurance		353.70
2021	1505		Payroll		WA State Dept Retirement Systems		75.00
2021	1506	05/05/2021	Payroll		WA State Dept Retirement Systems		10,952.83
2021		05/05/2021	Payroll	37041	WSCCCE		749.58
2021		05/05/2021	Claims		Ace Hardware		189.83
2021		05/05/2021	Claims	37042			23.62
2021	1530		Claims	37044	Aspect Consulting		21,672.16
2021	1531		Claims	37045	BSK Associates		170.00
2021	1532		Claims	37046	Bingen, City Of		59,670.00
2021	1533	05/05/2021	Claims	37040			267.95
2021	1534		Claims		White Salmon, City Of		73,408.12
2021	1535		Claims	37040	•		196.00
2021		05/05/2021	Claims	37050	DJ's Repair		17.98
2021		05/05/2021	Claims		Fastenal		6.84
2021	1538		Claims		Gorge Networks Inc		
2021		05/05/2021	Claims		H.D. Fowler Company		775.22 89,975.13
2021		05/05/2021	Claims		H2Oregon Bottled Water		
2021	1540		Claims		Marla A Keethler		6.99
					Ned Kindler		96.72
2021		05/05/2021 05/05/2021	Claims Claims				148.50
2021					Klickitat County Emergency Mgmt.		32,781.81
2021	1544		Claims		Klickitat County Auditor		4,948.45
2021	1545		Claims		Klickitat County Prosecutor		13.56
2021	1546		Claims		C/o Mill Creek Police Dpt L.E.I.R.A.		50.00
2021	1548		Claims		Mid-American Research Chemical Corp		477.81
2021		05/05/2021	Claims		Mosier WiNet		455.00
2021		05/05/2021	Claims		Municode		1,715.00
2021	1551		Claims		NAPA Auto Parts dba of TWGW, Inc		222.46
2021		05/05/2021	Claims		Northwest Natural Gas Co		233.98
2021		05/05/2021	Claims		Office Depot		23.86
2021		05/05/2021	Claims		One Call Concepts Inc		65.27
2021		05/05/2021	Claims		PUD No 1 Of Klickitat County		3,895.54
2021		05/05/2021	Claims		Peterson Trucks, Inc		150.43
2021		05/05/2021	Claims	27074	Pioneer Surveying Engineering Inc		7,095.00

City Of White Salmon

05/01/2021 To: 05/31/2021

Time: 08:39:39 Date: 06/04/2021

Page: 3

					/2021 10: 03/31/2021	raye.	5
Year	Trans#	Date	Туре	Chk#	Vendor		
2021	1558	05/05/2021	Claims	37072	Pitney Bowes Global Financial LLC		179.15
2021	1559	05/05/2021	Claims	37073	Pitney Bowes Purchase Power		208.99
2021	1560	05/05/2021	Claims	37074	Pitney Bowes, Inc. Supplies		182.73
2021	1561	05/05/2021	Claims	37075	Frank Randall		9.10
2021	1563	05/05/2021	Claims	37077	Michelina Roth		150.00
2021	1565	05/05/2021	Claims	37079	Larry Spencer		148.50
2021	1566		Claims	37080	TransUnion Risk & Alternative		80.63
2021	1567		Claims	37081	US Bank		5,880.38
2021	1568	05/05/2021	Claims		USA Blue Book		94.22
2021	1569	05/05/2021	Claims		WA State Treas. Cash Mgmt Dept		596.74
2021		05/05/2021	Claims	37084	Wilcox & Flegel		2,556.86
2021	1958	05/05/2021	Payroll		LifeSecure Insurance Company		39.70
2021	1462	05/06/2021	Claims		Xpress Bill Pay		557.73
2021	1463	05/06/2021	Claims		Chase Paymentech		1,215.92
2021	1624	05/10/2021	Claims		USDA Rural Development		7,920.00
2021	1652	05/15/2021	Ser Chge		Columbia Bank #1080		298.27
2021	1717	05/19/2021	Claims	37117	Anderson-Perry & Associates, Inc.		50,873.08
2021	1718	05/19/2021	Claims		Aramark Uniform Services		288.16
2021	1719		Claims		Brenntag Pacific, Inc		1,194.03
2021	1720	05/19/2021	Claims		CNA Surety Direct Bill		50.00
2021	1721	05/19/2021	Claims		CenturyLink		1,614.16
2021	1722	05/19/2021	Claims		Columbia Gorge News, LLC		408.00
2021	1724	05/19/2021	Claims	37124			101.64
2021	1725	05/19/2021	Claims	37125	DataPro Solutions, Inc		167.06
2021	1726	05/19/2021	Claims		Databar		1,490.19
2021	1727		Claims	37127			2,811.83
2021	1728	05/19/2021	Claims		H.D. Fowler Company		16.71
2021	1729		Claims		Hunsaker Oil Company Inc		1,877.64
2021		05/19/2021	Claims		James Dean Construction		580.88
2021 2021	1731 1734		Claims Claims		Klickitat County Health Dept Life Flight Network Foundation		140.00
2021		05/19/2021	Claims		Office Depot		491.70
2021	1730		Claims		Pacer Propane LLC		52.66 10.70
2021	1738	05/19/2021	Claims		Pacific Safety Supply, Inc.		
2021		05/19/2021	Claims		Radcomp Technologies		398.48 4,867.67
2021	1740		Claims		Ray Schultens Motors		4,807.07
2021	1740	05/19/2021	Claims		Republic Services #487		420.47
2021		05/19/2021	Claims		SeaWestern Fire Fighting Equipment		838.50
2021		05/19/2021	Claims		Shred-it USA LLC		191.80
2021		05/19/2021	Claims		Vanguard Nursery		329.89
2021		05/19/2021	Claims		Verizon Wireless		1,157.00
2021	1746		Claims		WSP USA Inc.		12,211.44
2021	1747		Claims		Walter E. Nelson Co.		229.62
2021	1748		Claims		Wilcox & Flegel		1,735.19
2021	1669		Payroll		Ryan Hardie Adam		1,206.42
2021	1670		Payroll		William R Avery II		2,938.27
2021	1671		Payroll		Jan Brending		2,781.83
2021	1672		Payroll		Erika Castro-Guzman		1,728.82
2021	1673		Payroll		Jeffrey Cooper		1,592.60
2021	1674		Payroll		Kate E Daniels		2,132.61
2021	1675		Payroll		Andrew Dirks		1,886.14
2021	1676		Payroll		Lisa L George		1,635.00
2021	1677		Payroll		Edward L Gunnyon		2,456.62
2021	1678		Payroll		Michael L Hepner		2,795.46
2021	1679		Payroll		William F Hunsaker		2,536.70
2021	1680		Payroll		Jason Kinley		1,376.01
2021	1681		Payroll		Ross E Lambert		2,285.10

City Of White Salmon

Time: 08:39:39 Date: 06/04/2021 05/01/2021 To: 05/31/2021 Page: 4

Year 2021 2021	Trans#	Date	Туре	Chk#	Vendor	
	1693		¥ (CHIK#	Vendor	
2021	1002	05/20/2021	Payroll		Joshua Lewis	 1,883.53
	1683	05/20/2021	Payroll		Madelynn M McIlwain	1,938.06
2021	1684	05/20/2021	Payroll		Patrick R Munyan Jr	3,356.76
2021		05/20/2021	Payroli		Stephanie M Porter	1,538.00
2021		05/20/2021	Payroll		Frank Randall	2,120.72
2021		05/20/2021	Payroll		Troy Rosenburg	1,563.58
2021		05/20/2021	Payroll		Internal Revenue Service	14,529.57
2021		05/20/2021	Payroll		Oregon Department of Revenue	203.00
2021		05/20/2021	Payroll		WA State Dept Retirement Systems	75.00
2021		05/20/2021	Payroll		WA State Dept Retirement Systems	10,556.30
LULI	.033	VJ/ EV/ EVE :	(ayron		Total Debits:	 582,830.50
					Reconciled Bank Balance:	
					Reconciled Bank Balance:	4,192,126.14
2021	1806	05/25/2021	Util Pay	55172		126.79
2021	1807		Util Pay	55173		67.39
2021	1811	05/27/2021	Util Pay		Xpress Bill Pay	58.80
2021	1823	05/27/2021	Util Pay	55178		126.79
2021 2021			Util Pay Util Pay		Xpress Bill Pay	1,192.06
2021		05/27/2021 05/27/2021	Util Pay	55189	Xpress Bill Pay Xpress Bill Pay	4,010.63
2021	1827		Tr Rec	55190		101.77
2021	1828		Util Pay	55192		1,973.53
2021		05/28/2021	Tr Rec		Spectrum Pacific West, LLC	169.13
2021		05/28/2021	Tr Rec		Spectrum Advanced Services, LLC	1,134.55 218.23
2021	1831		Tr Rec		Charter Fiberlink WA CCVII LLC	45.06
2021	1832		Tr Rec		WS City Utilities	1,100.00
2021		05/28/2021	Tr Rec		MCI Communications Services, Inc.	3.86
2021	1834		Tr Rec	55199	•	109.25
2021		05/28/2021	Util Pay		Xpress Bill Pay	866.08
2021		05/28/2021	Util Pay	55201		905.00
2021		05/28/2021	Util Pay		Xpress Bill Pay	235.00
2021	1838		Util Pay	55203		241.19
2021	1839		Util Pay	55204		239.00
2021		05/30/2021	Util Pay	55205		421.47
2021		05/30/2021	Util Pay		Xpress Bill Pay	116.31
2021		05/31/2021	Util Pay		Xpress Bill Pay	 259.38
					Outstanding Credits:	-13,721.27
2016		03/16/2016	Claims		Huard C/O Brad Huard, Cecelia Joan	6.20
2017	8301	11/01/2017	Claims		Hill, David & Angela	87.43
2018		02/07/2018	Claims		Wuollet, Renee	11.38
2018	1201	03/07/2018	Claims		Parker, Chris	3.17
2018	3179		Claims		Pretorius, Lourens and Monette	16.96
2018	7272		Payroll		Vargas, Savannah	49.10
2018	7524		Payroll		Vargas, Savannah	20.68
2018 2019	8618 2627		Payroll		Heredia, Angelina	27.70
2019	3568		Claims		Stiffler, Christopher Long, Mark	168.00
2019		12/31/2019	Claims Claims	55245		179.21
2019	1811	05/06/2020		26008	Chase Paymentech Lisa Doslu, Trustee, James B Roberson Trust	30.00
2020	218		Claims Claims		Hood, Thomas	10.38 4.71
2021		01/20/2021	Claims		Schwab, Jennifer	49.19
2021		01/20/2021	Claims	36813		49.19
2021		03/03/2021	Claims	36908	•	1,400.00
2021		03/17/2021	Claims	36946		10.83
2021	1194		Claims	36999		1,400.00
2021		05/05/2021	Payroll		Turkiewicz, Joseph	152.49
2021		05/05/2021	Claims	37055		175.00
2021		05/05/2021	Claims	37076		1,400.00

City Of	City Of White Salmon			Time: 08:39:39 Da			: 06/04/2021	
			05/01	/2021 To: 05/31/2021		Page:	5	
2021	1564 05/05/2021	Claims	37078	Shadetree Automotive			316.72	
2021	1708 05/19/2021	Claims		WA State Dept Revenue/Excise			10,350.80	
2021	1723 05/19/2021	Claims	37123	DJ's Repair			43.95	
2021	1732 05/19/2021	Claims	37100	Konrad, Dwight			59.55	
2021	1733 05/19/2021	Claims	37101	Kyte, Nora B.			3.34	
2021	1735 05/19/2021	Claims	37103	McMahon, Michael			100.61	
2021	1822 05/27/2021	Claims	37130	WSU Pesticide Safety Program		_	58.00	
				Outstanding	Debits:		16,135.45	
				Peropeiled B	look Rolance		4 199 365 00	

Reconciled Book Balance: 4,188,265.08



Direct Inquiries to: White Salmon (509) 493-2500 P 0 Box 279 White Salmon WA 98672

STATEMENT OF ACCOUNT

Statement Date:	05/31/21
Last Statement Date:	04/30/21
Account:	XXXXXX2469

CITY OF WHITE SALMON PO BOX 2139 WHITE SALMON WA 98672-2139

SUMMARY OF ACCOUNT BALANCES

Account Name		Account Number	Ending Balance
Public Checking		XXXXXX2469	\$4,009,657.88
Public Checking			
Account Number	0000002469	Beginning Balance	\$3,828,636.50
		Credits	
Low Balance	\$3,734,215.34	Deposits	\$206,728.54
		ACH Credits	\$558,134,84
		Other Credits	\$0.00
		Total Credits	\$764,863,38
		Total Account Fees	\$0.00
		Debits	
		ACH Debits	\$185,011.04
		Other Debits	\$298.27
		Electronic Checks	\$0.00
		Checks	\$398,532.69
		Total Debits	\$583,842.00
		Ending Balance	\$4,009,657.88

DEPOSITS

Date	Description	Amount
05-03	Deposit	\$229.30
05-04	Deposit	\$7,403,95
05-05	Deposit	\$2 118 00
05-06	Deposit	60 E01 PE
05-07	Deposit	\$79 650 04
05-10	Deposit	\$29 302 AD
05-11	Deposit	\$10.694.24
05-12	Deposit	\$703.03
05-13	Deposit	\$2 418 65
05-14	Deposit	\$1.659.48
05-17	Deposit	\$9 787 54

ColumbiaBank.com

City C	f White	Salmon		05/01	1/2021 To: 05	/31/2021		08:41:23	Date: Page:	06/04/2021 1
2 Stat	e Pool				_					
Date								Balance Forw	vard	1,360,954.76
04/30/2 05/31/2										60,000.00 88.33
								Total Credits:		60,088.33
Year	Trans#	Date	Туре	Chk#	Vendor					
2021	1626	04/30/2021	Withdraw		WA State Inves	tment Poo				60,000.00
						Tota	al Debits:			60,000.00
						Rec	onciled B	ank Balance:		1,361,043.09
						Out	tstanding	Credits:	_	,,
						Out	standing	Debits:		
						Rec	onciled f	Book Balance	e: —	1,361,043.09

CITY OF WHITE SALMON PO BOX 2139 WHITE SALMON, WA 98672-8672

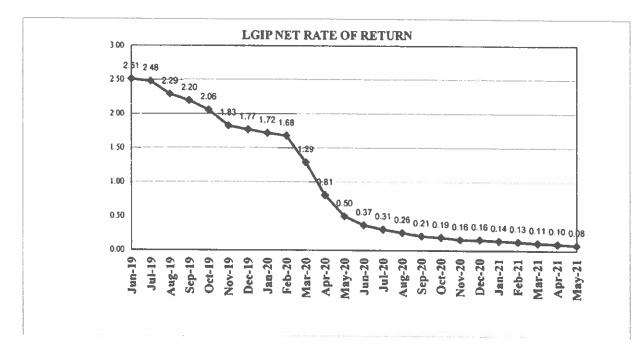
Date	Description	Comment	Deposits	Withdrawals	Balance
05/01/2021	Beginning Balance				1,360,954.76
05/31/2021	Month End Balance				1,360,954.76
	May Earnings	Daily Factor Earnings	88.33		
	Net Ending Balance				1,361,043.09
Acco	unt Summary				
	Beginning Balance:	1,360,954.76	Gross Earniags:	94.03	
	Deposits:	0.00	Administrative Fee:	5.70	
	Withdrawals:	0.00	Net Earnings:	88.33	
	Month End Balance:	1,360,954.76			
	Administrative Fee Rate:	0.0049 %	Net Ending Balance:	1,361,043.09	
	Gross Earnings Rate:	0.0813 %		-	
	Net Earnings Rate:	0.0764 %	Average Daily Balance:	1,360,954.76	

WASHINGTON STATE LOCAL GOVERNMENT INVESTMENT POOL May 31, 2021

	Average Balance	May-21	Average Balance	2021
Investment Type	<u>May-21</u>	Percentage	CY 2021	Percentage
•••••				
Agency Bullets	164,999,826.20	0.68%	38,244,992.63	0.18%
Agency Discount Notes	1,443,493,084.06	5.98%	618,181,482.78	2.89%
Agency Floating Rate Notes	2,476,809,788.32	10.26%	2,511,964,861.47	11.75%
Agency Variable Rate Notes	199,941,731.34	0.83%	219,462,714.63	1.03%
Certificates of Deposit	112,000,000.00	0.46%	151,337,748.35	0.71%
IB Bank Deposit	2,186,873,546.24	9.06%	2,355,457,070.41	11.02%
Repurchase Agreements	362,903,225.81	1.50%	519,205,298.00	2.43%
SOFR Floating Rate Notes	0.00	0.00%	0.00	0.00%
Supras - Bullets	298,174,855.08	1.24%	140,044,715.72	0.66%
Supras - Discount Notes	141,928,379.93	0.59%	148,307,140.91	0.69%
Supras- Floating Rate Notes	0.00	0.00%	0.00	0.00%
Supras - Variables	0.00	0.00%	0.00	0.00%
Term Repurchase Agreements	522,580,645.16	2.16%	519,867,549.67	2.43%
U.S. Treasury Securities	15,281,516,362.52	63.30%	13,115,045,234.82	61.37%
US Treasury Floating Rate Notes	950,389,602.85	3.94%	1,034,231,968.89	4.84%
Total Avg Daily Balance	24,141,611,047.50	100.00%	21,371,350,778.29	100.00%

Avg Days to Maturity

48 days



* Rates are calculated on a 365-day basis

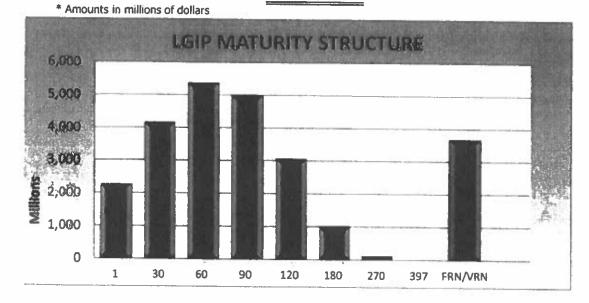
WASHINGTON STATE LOCAL GOVERNMENT INVESTMENT POOL May 31, 2021


DAYS TO <u>MATURITY</u> 1 2-30 31-60 61-90 91-120 121-180 181-270 271 202	\$ MATURING (PAR VALUE)* 2,261.07 4,139.10 5,355.42 4,965.00 3,045.00 1,000.66 100.00	<u>% MATURING</u> 9.2% 16.9% 21.8% 20.2% 12.4% 4.1% 0.4%	CUMULATIVE <u>% MATURING</u> 9.2% 26.1% 47.9% 68.2% 80.6% 84.7% 85.1%
	•		

PORTFOLIO TOTAL:

Cumulative Maturities (%)

24,520.55





40% 20% 0% 1 30 60 90 120 180 270 397 FRN/VRN

Days to Maturity

City C	of White Salmon		05/01	/2021 To: 0	5/31/2021	Time:	14:09:14	Date: Page:	06/25/2021 1
3 Pett	ty Cash			_					
Date							Balance Forw	ard	25.00
							Total Credits:	_	0.00
Year	Trans# Date	Туре	Chk#	Vendor					
					Tota	l Debits:		_	0.00
					Reco	onciled B	ank Balance:		25.00
					Outs	standing	Credits:		
					Outs	standing	Debits:	_	
					Reco	onciled E	Book Balance	e: —	25.00

City C	Of White	Salmon		05/01	I/2021 To: 05		: 14:09:27	Date: Page:	06/25/2021 1
4 Cas	h Drawe	r 1			_				
Date							Balance Forw	ard	150.00
							Total Credits:	_	0.00
Year	Trans#	Date	Туре	Chk#	Vendor				
						Total Debits	č	_	0.00
						Reconciled	Bank Balance:		150.00
						Outstanding	g Credits:	_	
						Outstanding	g Debits:	_	
						Reconciled	Book Balance		150.00

City C	of White Salm	non	05/01/2021 To: 0		e: 06/25/2021 je: 1
5 Cas	h Drawer 2				
Date				Balance Forward	150.00
				Total Credits:	0.00
Year	Trans# Date	е Туре	Chk# Vendor		
				Total Debits:	0.00
				Reconciled Bank Balance:	150.00
				Outstanding Credits:	
				Outstanding Debits:	
				Reconciled Book Balance:	150.00

File Attachments for Item:

2. June 2021 Budget Report

City of White Salmon June 2021 Budget Report

City Of White Salmon						Time: 15:14:45	14:45 Date:	07/15/2021
		06,	06/01/2021 To: 06/30/2021	06/30/2021			Page:	~~~
	Drevious Ralance	Revenue	Expenditures	Ending Balance	Claims Clearing	Payroll Clearing	Outstanding Deposits	Adjusted Ending Balance
Luna		22020						
001 Current Expense	889,386.92	560,735.13	180,545.56	1,269,576.49	4,012.39	19.79	0.00	1,2/3,608.6/
101 Street Fund	223,719.43	32,471.82	43,347.69	212,843.56	3,486.45	0.00	0.00	216,330.01
107 Pool Fund	0.00	0.00		0.00	0.00	77.69	0.00	77.69
108 Municinal Canital Imn Fund	357,030.38	14,668.67		371,699.05	00.0	0.00	0.00	371,699.05
110 Fire Recente Fund	286.032.74	6.68		286,039.42	00.0	0.00	0.00	286,039.42
112 General Flind Recerve	339.186.06	4.19		339,190.25	0.00	0.00	00.00	339,190.25
121 Dolize Vehicle Reserve Fund	90.227.08	2,502.62		92,729.70	00.0	0.00	00'0	92,729.70
303 Hotel/Motel Taxes	66,281.67	7,271.06		73,552.73	00.00	0.00	00.00	73,552,73
307 New Pool Construction Fund	2,563.96	0.00		2,563.96	0.00	0.00	00.00	2,563.96
401 Water Find	213,827.33	194,823.08	150,319.70	258,330.71	1,930.96	0.00	-22,428.60	237,833.07
402 Wastewater Collection Fund	350,967.50	85,291.76	78,296.98	357,962.28	456.69	0.00	-1,887.78	356,531,19
408 Water Reserve Fund	419,357.61	2.16		419,359-77	0.00	0.00	0.00	419,359.77
409 Wastewater Reserve Fund	679,287.58	25.03		679,312.61	0.00	0.00	0.00	679,312.61
412 Water Rights Arguisition Fund	361,337.43	13,817.79	61,992.12	313,163.10	-3.39	0.00	-266.88	312,892.83
413 Water Bond Redemotion Fund	108,396.10	16,035.67	1,222.00	123,209.77	0.00	0.00	0.00	123,209.77
414 Wastewater Bond Redemption	17,769.88	1,264.33	6,698.00	12,336.21	0.00	00.00	0.00	12,336.21
Fund								
415 Water Bond Reserve Fund	76,573.92	1,366.28		77,940.20	0.00	0.00	00.00	77,940.20
416 Wastewater Bond Reserve Fund	74,554.40	1.45		74,555.85	00.00	0.00	0.00	74,555.85
417 Treatment Plant Reserve Fund	580,055.66	1,519.55		581,575.21	0.00	0.00	00'0	581,575.21
418 Water Short Lived Asset Reserve	124,167.82	9,658.33		133,826.15	0.00	0.00	0.00	133,826.15
Fund					000	000	000	100 017 12
420 USDA Rural Development - Jewett	108,917.12	0.00		108,917.12	00:00	00.0	0.0	21.116,001
Water Main Improvements 601 Remittances	418.07	325.25	418.07	325.25	0.00	0.00	0:00	325.25
	5,370,058.66	941,790.85	522,840.12	5,789,009.39	9,883.10	97.48	24,583.26	5,774,406.71

TREASURERS REPORT Fund Totals TREASURERS REPORT Account Totals

Time: 15:14:45 Date: 07/15/2021

City Of White Salmon

	06/0)6/01/2021 To: 06/30/2021	06/30/2021			Page:	2
Cash Accounts	Beg Balance	Deposits	Withdrawals	Ending	Outstanding Rec	Ending Outstanding Rec Outstanding Exp	Adj Balance
1 Checking Account 3 Petty Cash 4 Cash Drawer 1 5 Cash Drawer 2	4,008,690.57 25.00 150.00 150.00	909,531.55 0.00 0.00 0.00	490,665.07 0.00 0.00 0.00	4,427,557.05 25.00 150.00 150.00	-24,583.26 0.00 0.00 0.00	9,980.58 0.00 0.00	4,412,954.37 25.00 150.00 150.00
Total Cash:	4,009,015.57	909,531.55	490,665.07	4,427,882.05	-24,583.26	9,980.58	4,413,279.37
Investment Accounts	Beg Balance	Deposits	Withdrawals	Ending	Outstanding Rec	Ending Outstanding Rec Outstanding Exp	Adj Balance
2 State Pool	1,361,043.09	84.25	0.00	1,361,127.34	0.00	0.00	1,361,127.34
Total Investments:	1,361,043.09	84.25	0.00	1,361,127.34	0.00	0.00	1,361,127.34
	5,370,058.66	909,615.80	490,665.07	5,789,009.39	-24,583.26	9,980.58	5,774,406.71

REPORT	By Account
TREASURERS	Fund Investments

			יוואסאשר לח פ	Ì		
City Of White Salmon		06/01/2021 To: 06/30/2021	06/30/2021	lime:	lime: 15:14:44 Date: Page:	1202/61/10
Fund Totals:	Previous Balance	Purchases	Interest	Total Investments	Liquidated	Ending Balance
001 000 Current Expense	207,301.81		12.83	12.83		207,314.64
108 000 Municipal Capital Imp Fund	49,680.23		3.08	3.08		49,683.31
110 000 Fire Reserve Fund	107,949.07		6.68	6.68		107,955.75
112 000 General Govt Beserve Fund	67,732.89		4.19	4.19		67,737.08
121 000 Police Vehicle Reserve Fund	42,392.99		2.62	2.62		42,395.61
408 000 Water Reserve Fund	34,889.70		2.16	2.16		34,891.86
409 000 Wastewater Reserve Fund	404,371.74		25.03	25.03		404,396.77
412 000 Water Rights Acquisition	93,768.82		5.80	5.80		93,774.62
Fund						
415 000 Water Bond Reserve Fund	13,897.08		0.86	0.86		13,897.94
416 000 Wastewater Bond Reserve	23,405.97		1.45	1.45		23,407.42
Fund						
417 000 Treatment Plant Reserve Fund	315,652.79		19.55	19.55		315,672.34
Z - State Pool	1,361,043.09	0.00	84.25	84.25		1,361,127.34
I	1,361,043.09	0.00	84.25	84.25		1,361,127.34

City Of White Colored					Time: 15:14:45	5:14:45 Date:	07/15/2021
	C	06/01/2021 To: 06/30/2021	6/30/2021				4
Fund Totals:	Previous Balance	Purchases	Interest	Ttl Investments	Liquidated	Investment Bal	Available Cash
001 Currant Economic	207 301 81	Ĩ	12.83	12.83		207,314.64	1,062,261.85
						0.00	212,843.56
101 Suren Fund 108 Municipal Canital Imn Fund	49.680.23		3.08	3.08		49,683.31	322,015.74
110 Fire Recente Find	107,949.07		6.68	6.68		107,955.75	178,083.67
112 General Fund Receive	67,732.89		4.19	4.19		67,737.08	271,453.17
121 Police Vahirle Recente Fund	42,392.99		2.62	2.62		42,395.61	50,334.09
203 Hotal/Motal Tavas						0.00	73,552.73
303 New Dool Construction Fund						0.00	2,563.96
401 Water Flind						0.00	258,330.71
402 Mastewater Collection Fund						0.00	357,962.28
408 Water Reserve Fund	34,889.70		2.16	2.16		34,891.86	384,467.91
409 Wastewater Reserve Fund	404,371.74		25.03	25.03		404,396.77	274,915.84
412 Water Rights Acquisition Fund	93,768.82		5.80	5.80		93,774.62	219,388.48
413 Water Bond Redemotion Flind						0.00	123,209.77
414 Wastewater Rond Redemotion Fund						0.00	12,336.21
415 Mater Rond Reserve Fund	13.897.08		0.86	0.86		13,897.94	64,042.26
416 Wastewater Rond Reserve Fund	23,405.97		1.45	1.45		23,407.42	51,148.43
417 Traatmont Diant Recente Fund	315,652.79		19.55	19.55		315,672.34	265,902.87
418 Mater Short Lived Accet Recente Fund	- - -					00.00	133,826.15
420 USDA Rurai Development - Jewett Water						0.00	108,917.12
Main Improve						000	30 300
601 Remittances						0.0	C7.C7C
	1,361,043.09		84.25	84.25		1,361,127.34	4,427,882.05
	Ending fund balance (Page 1) - Investment balance = Available cash.	nce (Page 1) - Inv	estment ba	lance = Available	cash.		5,789,009.39

TREASURERS REPORT Fund Investment Totals

						Outstanding vouchers	
City C	City Of White Salmon	salmon					As Of: 06/30/2021 Date: 07/15/2021 Time: 15:14:45 Page: 5
Year	Trans# D	Date	Type	Acct#	War#	Vendor	Amount Memo
2021	2171 06	06/24/2021	Util Pay	-		Xpress Bill Pay	
2021	2172 06	06/24/2021	Util Pay	-		Xpress Bill Pay	
2021	2176 06	06/25/2021	Util Pay	-		Xpress Bill Pay	
2021	2177 06	06/25/2021	Util Pay	-		Xpress Bill Pay	Xpress Import - iPay - 06-25-2021
2021	2179 06	06/28/2021	Util Pay	-		Xpress Bill Pay	
2021	2180 06	06/28/2021	Util Pay	-		Xpress Bill Pay	
2021	2181 06	06/28/2021	Util Pay	-		Xpress Bill Pay	Xpress Import - CheckFree - 06-28
2021	2202 06	06/29/2021	Util Pay	-		Xpress Bill Pay	Xpress Import - CC - 06-29-2021
2021	2203 06	06/29/2021	Util Pay	***		Xpress Bill Pay	216.93 Xpress Import - EFT - 06-29-2021daily_batch.csv
2021	2205 06	06/30/2021	Util Pay	-			67.39
2021	2206 06	06/30/2021	Tr Rec	,		ı Fisheries	
2021	2207 06	06/30/2021	Util Pay	.		Xpress Bill Pay	
2021	2208 06	06/30/2021	Util Pay	-		Xpress Bill Pay	
2021	2209 06	06/30/2021	Util Pay			Xpress Bill Pay	
2021	2210 06	06/30/2021	Util Pay			Xpress Bill Pay	385.63 Xpress import - CheckFree - 06-30-2021daily_batch
						Receipts Outstanding:	24,583.26
2019	5713 12	12/31/2019	Claims	-	EFT	Chase Paymentech	30.00 December 2019 Services
2016	1220 03	03/16/2016	Claims	-	31118	Cecelia Joan Huard C/O Brad Huard	6.20 Refund inactive customer credit balance
2017		11/01/2017	Claims	-	33126	David & Angela Hill	87.43 041725.1 - 393 NECHERRY ST
2018	768 02	02/07/2018	Claims	-	33497	Renee Wuoilet	11.38 020675.0 - 560 NECENTER PL
2018	1201 0	03/07/2018	Claims	-	33577	Chris Parker	3.17 040127.2 - 705 NECHURCH PLACE # E
2018	3179 06	06/20/2018	Claims	-	33915	Lourens and Monette Pretorius	16.96 053189.0 - 17 ANNIE LANE
2018	7272 09	09/05/2018	Payroll	-	34156	Savannah Vargas	49.10 Aug Payroll #2
2018	7524 09	09/20/2018	Payroll	-	34222	Savannah Vargas	20.68 Sept Payroll #1
2018	8618 12	12/05/2018	Payroll	-	34449	Angelina Heredia	27.70 Nov Payroll #2
2019	2627 06	06/05/2019	Claims	-	35066	Christopher Stiffler	168.00 Reimburse - Wildland Firefighter Exam Fee
2019	-	08/07/2019	Claims	-	35245	Mark Long	179.21 071525.2 - 1196 WJEWETT BLVD 1198 - Refund
2020	1811 05	05/06/2020	Claims	-	36098	James B Roberson Trust Lisa Doslu, Trustee	10.38 062750.0 - 625 SWWAUBISH ST- Credit Balance Refund
2021	218 0	01/20/2021	Claims	ę	36799	Thomas Hood	4.71 073225.0 - 1180 SWTHORNTON DR - Utility Account 5592 Credit Balance Refund
2021	228 0	01/20/2021	Claims	-	36809	36809 Jennifer Schwab	49.19 064200.1 - 366 SWEYRIE RD - Utility Account 5929 Credit Balance Refund

TREASURERS REPORT Outstanding Vouchers

						CURRENTING VOUCIES		
City (Of White	City Of White Salmon						As Of: 06/30/2021 Date: 07/15/2021 Time: 15:14:45 Page: 6
Year	Trans#	Date	Type	Acct#	War#	War# Vendor	Amount	Memo
2021	232		Claims	-	36813	Garret Zallen	0.05	022650.3 - 645 NEGRANDVIEW BLVD - Utility Account 1204 Credit Balance Refund
2021	1733	05/19/2021	Claims		37101	Nora B. Kyte	3.34	011450.0 - 552 SEOAK ST - Credit Balance Refund
2021	1910		Claims		37146		13.68	PW - Grease Gun
2021	1928		Claims	-	37164	Reynier, Ron Atty At Law	1,400.00	City Prosecuting Agreement - June 2021
2021	1929		Claims	،	37165		49.24	032900.1 - 410 NEHOOD ST - Credit Balance Refund
2021	2066		Claims	.	37176	Bell Design Company	2,079.00	Engineering Services - Job #208073
2021	2087		Claims		37197	Same Day Stage	54.00	Water - Sample Shipping Service
2021	2090		Claims		37200		240.93	PW - Construction Supplies
2021	2154		Claims	~ —	37205	CenturyLink	1,408.69	CenturyLink - Dock Grade Resv - JUNE 2021
								; CenturyLink - Police - JUNE 2021 ; CenturyLink - Powerhouse Voice - JUNE 2021 ; CenturyLink - Powerhouse Scada - JUNE 2021
+COC	2182	100/00/90	Claims	~	37207	Gorde Networks Inc	772.00	; CenturyLink- Fire Hall - City Hall - Internet Service. July 2021
100	7017							
2021	2184	06/29/2021	Claims		37208	PUD No 1 Of Klickitat County	a, 106.36	Electricity - Los Altos Reservoir ; Electricity - Pump On Los Altos Reservoir ; Electricity - Jewett St Fireman's Park ; Electricity - New City Shop / Fire Hall
								blectricity - Spring street keser
2021	2185	2185 06/29/2021	Claims	-	37209	Shred-it USA LLC	189.18	City Hall - Shredding Service; Police - Shredding Service
						I	9,980.58	
Fund						Claims Payroll		Total
00100	001 Current Expense	xpense				4,012.39 19.79 3.486.45 0.00	9 4,032.18 0 3,486.45	18 45
	סנופבר בתוות	2 -				2		69
401 V	401 Water Fund	pu				1,930.96 0.00	1,930.96	96
402 V	Vastewat	402 Wastewater Collection Fund	ר Fund			456.69 0.00	0 456.69	69
412 V	Vater Ric	412 Water Rights Acquisition Fund	ion Fund			-3.39 0.00		-3.39
	•							

TREASURERS REPORT Outstanding Vouchers 9,980.58

97.48

9,883.10

Signature Page		
City Of White Salmon	Time: 15:14:45 Date: 07/15/2021	e: 07/15/2021
06/01/2021 To: 06/30/2021	Page:	e: 7
We the undersigned officers for the City of White Salmon have reviewed the foregoing report and acknowledge that to the best of our knowledge this report is accurate and true:		
Signed: A. A. T. N. H. Signed:		
Clerk Treasurer / Date		

TREASURERS REPORT

City of White Salmon 2021 June Treasurer's Report Reconciliation to Bank Statements

Treasurer's Report Ending Balance	5,789,009.39
Treasurer's Report Adjusted Ending Balance	5,774,406.71
Columbia State Bank (Cash)	4,412,954.37
US Bank (Time Value - Investment)	0.00
WA State Treasurer (State Pool - Investment)	1,361,127.34
Petty Cash	25.00
Drawer 1	150.00
Drawer 2	150.00
Drawer 3	0.00
Total Cash and Investments	5,774,406.71
Total Cash and Investments	5,774,406.71
Total Cash and Investments Less Outstanding Checks (Page 6 of Treasurer's Report)	5,774,406.71 -9,980.58
Less Outstanding Checks (Page 6 of Treasurer's Report)	
Less Outstanding Checks (Page 6 of Treasurer's Report) Plus Outstanding Deposits (Page 1 of Treasurer's Report)	-9,980.58 24,583.26
Less Outstanding Checks (Page 6 of Treasurer's Report)	-9,980.58
Less Outstanding Checks (Page 6 of Treasurer's Report) Plus Outstanding Deposits (Page 1 of Treasurer's Report) Bank Statement Adjusted Ending Balance	-9,980.58 24,583.26 5,789,009.39
Less Outstanding Checks (Page 6 of Treasurer's Report) Plus Outstanding Deposits (Page 1 of Treasurer's Report)	-9,980.58 24,583.26

Partial payment to Dept. of Revenue for May Excise Taxes Paid in May due to Amendment of Return this will clear in June when additional payment is shown (only one payment in financial software)

City of White Salmon June 2021 Treasurer's Report Reconciliation

	Revenue	Expenditures	
	941,790.85	522,840.12	
Treasurer's Receipts	644,658.75	310,928.01	Claims
Utility Receipts	264,957.05	179,516.29	Payroll
Interfund Transfers	32,323.75	32,323.75	Interfund Transfers
		220.77	Service Charge - Account Analysis
		0.00	Stop Payment
Expenditure to Revenue	-99.46	-99.46	Expenditure to Revenue (Utility Balance Refund)
Expenditure to Revenue	-49.24	-49.24	Expenditure to Revenue (Utility Balance Refund)
	941,790.85	522,840.12	

0.00 0.00

City Of White Salmon

1822 05/27/2021 Claims

2405 06/01/2021 Claims

1898 06/02/2021 Claims

1899 06/02/2021 Claims

2021

2021

2021

2021

06/01/2021 To: 06/30/2021

Time: 14:51:04 Date: 07/15/2021 Page:

1

1 Checking Account

Date						Balance Forward	4,009,657.88
05/25/2	021						194.18
05/27/2	021						5,490.05
05/28/2	021						6,759.69
05/29/2	021						480.19
05/30/2	021						537.78
05/31/2							259.38
06/01/2							26,281.01
06/02/2							6,905.78
06/03/2							76,785.77
06/04/2							7,448.16
06/05/2							1,012.37
06/06/2							365.49
06/07/2							56,073.35
06/08/2							4,297.70
06/09/2							8,505.76
06/10/2							8,059.67
06/11/2							5,750.63
06/12/2							119.25
06/13/2							391.88 9,748.77
06/14/2							5,045.18
06/15/2							21,976.20
06/16/2							5,268.81
06/18/2							68,395.09
06/19/2							5,931.01
06/20/2							9,319.03
06/21/2							85,756.29
06/22/2							2,670.03
06/23/2							2,669.93
06/24/2							12,310.73
06/25/2							377,205.04
06/26/2							106.41
06/29/2							3,872.31
06/30/2							72,676.64
						Total Credits:	898,669.56
Year	Trans#	Date	Туре	Chk#	Vendor		
2021	770	03/03/2021	Claims	36908	Reynier, Ron Atty At Law		1,400.00
2021	946	03/17/2021	Claims	36946	Brad Rohman		10.83
2021	1194	04/07/2021	Claims	36999	Reynier, Ron Atty At Law		1,400.00
2021	1494	05/05/2021	Payroll	37039	Joseph Turkiewicz		152.49
2021	1547	05/05/2021	Claims	37061	-		175.00
2021	1562	05/05/2021	Claims	37076			1,400.00
2021		05/05/2021	Claims	37078	Shadetree Automotive		316.72
2021	1708	05/19/2021	Claims		WA State Dept Revenue/Excise		10,350.80
2021	1723	05/19/2021	Claims		DJ's Repair		43.95
2021	1732	05/19/2021	Claims	37100	-		59.55
2021	1735	05/19/2021	Claims	37103	Michael McMahon		100.61
2021	2414	05/19/2021	Claims		WA State Dept Revenue/Excise		0.01

37130 WSU Pesticide Safety Program

37134 Aspect Consulting

37135 BSK Associates

Evergreen Note Servicing

58.00

61,992.12

23,578.80

225.00

City Of White Salmon

06/01/2021 To: 06/30/2021

Time: 14:51:04 Date: 07/15/2021

Page: 2

						rage.	
Year	Trans#	Date	Туре	Chk#	Vendor		
2021	1900	06/02/2021	Claims	37136	Bell Design Company		223.50
2021	1901	06/02/2021	Claims	37137	Bingen, City Of		30,952.50
2021	1902	06/02/2021	Claims	37138	Brenntag Pacific, Inc		1,130.44
2021	1903	06/02/2021	Claims	37139	C.M. & W.O. Sheppard Inc		210.35
2021	1904	06/02/2021	Claims	37140	CTX-Xerox		927.92
2021	1905	06/02/2021	Claims	37141	Cessco Inc		425.00
2021	1906	06/02/2021	Claims	37142	Charter Communications		134.98
2021	1907	06/02/2021	Claims	37143	Coburn Electric, Inc.		4,068.62
2021	1908	06/02/2021	Claims	37144	Columbia Gorge News, LLC		196.00
2021	1909	06/02/2021	Claims	37145	Consolidated Sup Co Inc		1,735.47
2021	1911	06/02/2021	Claims	37147	Elastec, Inc.		1,147.50
2021	1912	06/02/2021	Claims	37148	Ernie's Locks & Keys		730.00
2021	1913	06/02/2021	Claims	37149	Fastenal		160.83
2021	1914	06/02/2021	Claims	37150	Gorge Networks Inc		774.97
2021	1915	06/02/2021	Claims	37151	Hach Company		1,392.54
2021	1916	06/02/2021	Claims	37152	Jaques Sharp		667.50
2021	1917	06/02/2021	Claims	37153	Ned Kindler		148.50
2021	1918	06/02/2021	Claims	37154	Klickitat County Prosecutor		12.43
2021	1919	06/02/2021	Claims		Masonic Lodge # 163		175.00
2021		06/02/2021	Claims		NAPA Auto Parts dba of TWGW, Inc		571.63
2021	1921		Claims	37157	Northwest Natural Gas Co		148.14
2021	1922		Claims	37158	Office Depot		259.87
2021	1923	06/02/2021	Claims		Onsite Supply House LLC		86.89
2021	1924		Claims		Owen Equipment Company		1,511.06
2021	1925		Claims		PUD No 1 Of Klickitat County		3,772.71
2021	1926		Claims		Platt Electrical, dba of Rexel USA, INC		327.96
2021	1927		Claims		Power Systems West		46.52
2021	1930		Claims		Sherwin-Williams		428.85
2021	1931		Claims		Larry Spencer		148.50
2021	1932		Claims		TransUnion Risk & Alternative		80.63
2021	1933		Claims		US Bank		8,371.49
2021	1934		Claims		WA State Treas. Cash Mgmt Dept		405.64
2021	1935		Claims		White Salmon, City Of		67,074.94
2021	1936		Claims		Wilcox & Flegel		2,032.26
2021	1937		Claims		Xerox Financial Services, LLC		895.49
2021	1891		Claims		Kenneth B. Woodrich PC		2,562.00
2021	1850		Payroll		Ryan Hardie Adam		1,337.79
2021	1851	06/04/2021	Payroll		William R Avery II		2,941.52
2021	1852		Payroll		Jan Brending		2,781.10
2021	1853		Payroll		Erika Castro-Guzman		1,778.63
2021	1854		Payroll		Jeffrey Cooper		2,272.71
2021	1855		Payroll		Kate É Daniels		2,374.07
2021	1856		Payroll		Andrew Dirks		1,473.01
2021	1857		Payroll		Lisa L George		1,794.94
2021	1858		Payroll		Suzanne Glaser		92.35
2021	1859		Payroll		Edward L Gunnyon		2,684.17
2021	1860		Payroll		Jason L Hartmann		152.49
2021	1861		Payroli		Michael L Hepner		2,790.91
2021	1862		Payroll		F Jay Holtmann		92.35
2021	1863		Payroll		William F Hunsaker		2,534.32
2021	1864		Payroll		Marla A Keethler		601.63
2021	1865		Payroll		Jason Kinley		2,354.04
2021	1866		Payroll		Ross E Lambert		1,817.09
2021	1867		Payroll		Joshua Lewis		2,413.43
2021	1868		Payroll		David S Lindley		152.49
2021	1869		Payroll		Madelynn M McIlwain		2,146.27
							3,360.22

38

City Of White Salmon

Time: 14:51:04 Date: 07/15/2021

City O	I wille	Saimon		06/01	/2021 To: 06/30/2021	Page:	3
Year	Trans#	Date	Туре		Vendor		
2021	1871	06/04/2021	Payroll		Stephanie M Porter		1,694.14
2021	1872		Payroll		Ashley Post		152.49
2021	1873	06/04/2021	Payroll		Frank Randall		2,347.59
2021	1874	06/04/2021	Payroll		James A Ransier		152.49
2021	1875	06/04/2021	Payroll		Troy Rosenburg		1,905.82
2021	1876	06/04/2021	Payroll	37131	Joseph Turkiewicz		152.49
2021	1877	06/04/2021	Payroll	37132	Jess W Wardwell		92.35
2021	1878	06/04/2021	Payroll		AFLAC		247.14
2021	1879	06/04/2021	Payroll		Association Of WA Cities		33,335.48
2021	1880	06/04/2021	Payroll		Internal Revenue Service		16,282.58
2021	1881	06/04/2021	Payroll		LifeSecure Insurance Company		371.09
2021	1883	06/04/2021	Payroll		LifeSecure Insurance Company		266.42
2021	1884	06/04/2021	Payroll		Oregon Department of Revenue		156.00
2021	1885	06/04/2021	Payroll		Standard Insurance		373.35
2021	1886	06/04/2021	Payroll		WA State Dept Retirement Systems		75.00
2021	1887		Payroll		WA State Dept Retirement Systems		11,353.37
2021	1888	06/04/2021	Payroll	37133	WSCCCE		747.59
2021	2411	06/04/2021	Payroll		LifeSecure Insurance Company		39.70
2021	2412	06/04/2021	Payroll		LifeSecure Insurance Company		1,103.52
2021	1889	06/06/2021	Claims		Xpress Bill Pay		540.85
2021	1890	06/06/2021	Claims		Chase Paymentech		1,361.94
2021	2020		Claims		USDA Rural Development		7,920.00
2021	2021	06/15/2021	Ser Chge		Columbia Bank #1080		220.77
2021	2055		Claims	77174	WA State Dept Revenue/Excise		6,900.84
2021	2064		Claims		Ace Hardware		152.56 348.51
2021	2065		Claims Claims	37175	Aramark Uniform Services		1,256.19
2021 2021	2067 2068	06/16/2021 06/16/2021	Claims		Brenntag Pacific, Inc Charter Communications		132.97
2021	2068		Claims		Columbia Gorge News, LLC		36.00
2021	2009		Claims		Community Connection Consulting		12,200.00
2021	2070	06/16/2021	Claims	37180			167.06
2021	2072		Claims	37182			13,800.00
2021	2073		Claims		Fastenal		122.50
2021	2074		Claims		Gray & Osborne, Inc		4,327.66
2021	2075	06/16/2021	Claims		H.D. Fowler Company		1,286.38
2021		06/16/2021	Claims		Hach Company		145.87
2021	2077		Claims		Hunsaker Oil Company Inc		1,385.29
2021	2078		Claims		James Dean Construction		185.07
2021	2079		Claims	37189	Klickitat County Health Dept		140.00
2021	2080	06/16/2021	Claims	37190	Mosier WiNet		455.00
2021	2081	06/16/2021	Claims	37191	Susan Muth		99.46
2021	2082	06/16/2021	Claims	37192	One Call Concepts Inc		77.04
2021	2083	06/16/2021	Claims	37193	Owen Equipment Company		337.83
2021	2084	06/16/2021	Claims	37194	Pioneer Surveying Engineering Inc		2,640.00
2021	2085	06/16/2021	Claims	37195			9,771.61
2021	2086	06/16/2021	Claims		Republic Services #487		461.34
2021	2088		Claims		Summit Embroidery Works		3,328.12
2021	2089		Claims		Traffic Safety Supply Co. Inc.		1,100.64
2021	2091		Claims		Verizon Wireless		1,098.37
2021	2092		Claims		WA State Criminal Justice Training Com		650.00
2021	2093		Claims		WSP USA Inc.		8,238.49
2021	2094		Claims	37204	,		978.79
2021	2031		Payroll		Ryan Hardie Adam		1,308.88
2021	2032		Payroll		William R Avery II		2,936.65
2021	2033		Payroll		Jan Brending		2,780.57
2021	2034		Payroll		Erika Castro-Guzman		1,777.82
2021	2035	06/21/2021	Payroll		Jeffrey Cooper		1,876.55

City Of White Salmon

Time: 14:51:04 Date: 07/15/2021

city of	I WITHLE	Saimon		06/01		ae: 4
					· · · · · · · · · · · · · · · · · · ·	ge: 4
Year	Trans#		Туре	Chk#	Vendor	
2021	2036		Payroll		Kate E Daniels	2,047.41
2021	2037		Payroll		Andrew Dirks	2,058.24
2021	2038		Payroll		Lisa L George	1,793.06
2021	2039	06/21/2021	Payroll		Edward L Gunnyon	3,235.23
2021	2040	06/21/2021	Payroll		Michael L Hepner	2,807.84
2021	2041	06/21/2021	Payroll		William F Hunsaker	2,538.02
2021	2042	06/21/2021	Payroll		Jason Kinley	1,592.55
2021	2043	06/21/2021	Payroll		Ross E Lambert	2,265.92
2021	2044	06/21/2021	Payroll		Joshua Lewis	2,659.62
2021	2045	06/21/2021	Payroll		Madelynn M McIlwain	2,159.40
2021	2046	06/21/2021	Payroll		Patrick R Munyan Jr	3,357.13
2021	2047	06/21/2021	Payroll		Stephanie M Porter	1,693.97
2021	2048	06/21/2021	Payroll		Frank Randall	2,669.15
2021	2049	06/21/2021	Payroll		Troy Rosenburg	1,536.01
2021	2050	06/21/2021	Payroll		Internal Revenue Service	15,981.93
2021	2051	06/21/2021	Payroll		Oregon Department of Revenue	228.00
2021	2052	06/21/2021	Payroll		WA State Dept Retirement Systems	75.00
2021	2053	06/21/2021	Payroll		WA State Dept Retirement Systems	11,343.20
2021	2155	06/22/2021	Claims	37206	PUD No 1 Of Klickitat County	234.00
					Total Debits:	496,819.95
					Reconciled Bank Balance:	4,411,507.49
2021	2171	06/24/2021	Util Pay	55391	Xpress Bill Pay	208.81
2021	2172	06/24/2021	Util Pay	55392		183.08
2021	2176	06/25/2021	Util Pay	55396		53.00
2021	2177	06/25/2021	Util Pay	55397	Xpress Bill Pay	120.00
2021	2179	06/28/2021	Util Pay	55399	Xpress Bill Pay	134.91
2021	2180	06/28/2021	Util Pay		Xpress Bill Pay	210.00
2021	2181	06/28/2021	Util Pay	55401		241.86
2021	2202		Util Pay		Xpress Bill Pay	784.04
2021	2203		Util Pay	55420		216.93
2021	2205	06/30/2021	Util Pay Tr Rec	55421	Batch Customer Yakama Nation Fisheries	67.39 20,000.00
2021 2021	2206 2207	06/30/2021 06/30/2021	Util Pay		Xpress Bill Pay	853.04
2021		06/30/2021	Util Pay		Xpress Bill Pay	849.57
2021		06/30/2021	Util Pay		Xpress Bill Pay	275.00
2021	2210	, ,	Util Pay		Xpress Bill Pay	385.63
					Outstanding Credits:	-24,583.26
2016	1220	03/16/2016	Claims	31118	Huard C/O Brad Huard, Cecelia Joan	6.20
2017	8301	11/01/2017	Claims		Hill, David & Angela	87.43
2018	768		Claims		Wuollet, Renee	11.38
2018	1201		Claims	33577		3.17
2018	3179		Claims		Pretorius, Lourens and Monette	16.96
2018	7272		Payroll		Vargas, Savannah	49.10
2018	7524		Payroli		Vargas, Savannah	20.68
2018		12/05/2018	Payroll	34449		27.70
2019 2019	2627 3568		Claims Claims	35066	Stiffler, Christopher Long, Mark	168.00 179.21
2019	5713		Claims	33243	Chase Paymentech	30.00
2019	1811		Claims	36098		10.38
2020	218		Claims		Hood, Thomas	4.71
2021	228		Claims	36809		49.19
2021	232		Claims		Zallen, Garret	0.05
2021	1733		Claims	37101		3.34
2021	1910		Claims	37146	DJ's Truck Repair	13.68
2021	1928	06/02/2021	Claims	37164	Reynier, Ron Atty At Law	1,400.00

City Of	White Salmon			Time	e: 14:51:04	Date:	07/15/2021
			06/01	/2021 To: 06/30/2021		Page:	5
2021	1929 06/02/2021	Claims	37165	Schwab, Jennifer			49.24
2021	2066 06/16/2021	Claims	37176	Bell Design Company			2,079.00
2021	2087 06/16/2021	Claims	37197	Same Day Stage			54.00
2021	2090 06/16/2021	Claims	37200	USA Blue Book			240.93
2021	2154 06/22/2021	Claims	37205	CenturyLink			1,408.69
2021	2183 06/29/2021	Claims	37207	Gorge Networks Inc			772.00
2021	2184 06/29/2021	Claims	37208	PUD No 1 Of Klickitat County			3,106.36
2021	2185 06/29/2021	Claims	37209	Shred-it USA LLC			189.18
				Outstandir	ng Debits:		9,980.58
						_	· · · · · · · · · · · · · · · · · · ·

Reconciled Book Balance: 4,427,557.05



Direct laguries tim White Salmon (509) 493-2500 P 0 Box 279 White Salmon WA 98672

PO BOX 2139

STATEMENT OF ACCOUNT

Statement Date:	06/30/21
Last Statement Date:	05/31/21
Account:	XXXXXX2469

CITY OF WHITE SALMON

WHITE SALMON WA 98672-2139

				和意义学的情况的
SUMM	ARY OF ACCOU	NT BALANCES		
Account	Name		Account Number	Ending Balance
Public Cl	hecking		XXXXXX2469	\$4,412,954.37
Public	Checking			
	Number	XXXXXX2469	Beginning Balance Credits	\$4,009,657.88
Low Bala	ance	\$3,856,714.09	Deposits	\$214,223.38
			ACH Credits	\$684,226.18
			Other Credits	\$220.00
			Total Credits	\$898,669.56
			Total Account Fees	\$0.00
			Debits	
			ACH Debits	\$268,705.54
			Other Debits	\$369.27
			Electronic Checks	\$0.00
			Checks	\$226,298.26
			Total Debits	\$495,373.07
			Ending Balance	\$4,412,954.37
DEPOS	ITS			
Date	Description			Amoun
06-01	Deposit			\$3,653.61
06-02	Deposit			\$12,966.66
06-03	Deposit			\$3,398.52
06-04	Deposit			\$72,965.50

Deposit

Deposit

Deposit

Deposit

Deposit

Deposit

Deposit

Deposit

06-07

06-08

06-09

06-10

06-10

06-11

06-14

06-15

ColumbiaBank.com

\$4,965.77

\$53,152.43

\$1,747.25

\$323.87

\$3,815.15

\$4,768.50

\$3,039.23

\$7,153.53

City C	of White Salmon		06/01	/2021 To	b: 06/30/202 ⁻		07:59:58	Date: Page:	07/15/2021 1
2 Stat	e Pool			_					
Date							Balance Forw	ard	1,361,043.09
06/30/3	2021								84.25
							Total Credits:		84.25
Year	Trans# Date	Туре	Chk#	Vendor					
					Tot	al Debits:		_	0.00
					Rec	conciled B	ank Balance:	_	1,361,127.34
					Ou	tstanding	Credits:	_	
					Ou	tstanding	Debits:	_	
					Ree	conciled I	Book Balanc	e: —	1,361,127.34

CITY OF WHITE SALMON PO BOX 2139 WHITE SALMON, WA 98672-8672

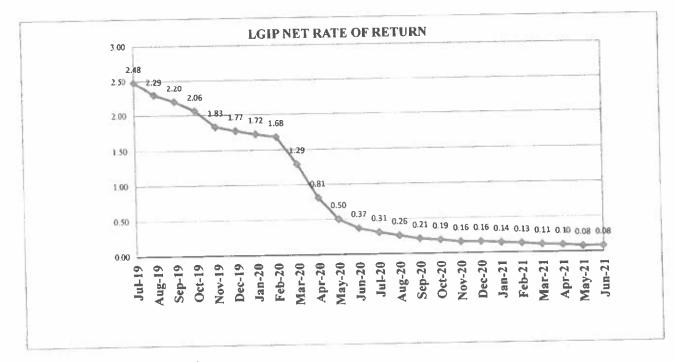
Date	Description	Comment	Deposits	Withdrawals	Balance
06/01/2021	Beginning Balance				1,361.043.09
06/30/2021	Month End Balance				1.361.043.09
	June Earnings	Daily Factor Earnings	84,25		
	Net Ending Balance				1,361,127.34
Acco	ount Summary				
	Beginning Balance:	1,361,043.09	Gross Earnings:	89.93	
	Deposits:	0.00	Administrative Fee:	5.68	
	Withdrawals:	0.00	Net Earnings:	84.25	
	Month End Balance:	1,361,043.09			
	Administrative Fee Rate:	0.0051 %	Net Ending Balance:	1.361.127.34	
	Gross Earnings Rate:	0.0804 %			

WASHINGTON STATE LOCAL GOVERNMENT INVESTMENT POOL June 30, 2021

	JUIIC 30				
	Average Balance	Jun-21	Average Balance	2021	
Investment Type	<u>Jun-21</u>	Percentage	<u>CY 2021</u>	Percentage	
Agency Bullets	164,999,884.13	0.70%	59,254,090.67	0.27%	
Agency Discount Notes	1,491,630,595.37	6.37%	762,952,053.93	3.51%	
Agency Floating Rate Notes	2,504,233,940.17	10.69%	2,510,683,493.30	11.56%	
Agency Variable Rate Notes	199,949,759.46	0.85%	216,228,523.16	1.00%	
Certificates of Deposit	112,000,000.00	0.48%	144,817,679.56	0.67%	
IB Bank Deposit	2,072,724,657.17	8.85%	2,308,595,344.45	10.63%	
Repurchase Agreements	380,000,000.00	1.62%	496,132,596.67	2.28%	
SOFR Floating Rate Notes	0.00	0.00%	0.00	0.00%	
Supras - Bullets	326,814,680.07	1.39%	171,001,063.40	0.79%	
Supras - Discount Notes	99,996,500.00	0.43%	140,299,852.36	0.65%	
Supras- Floating Rate Notes	0.00	0.00%	0.00	0.00%	
Supras - Variables	0.00	0.00%	0.00	0.00%	
Term Repurchase Agreements	453,333,333.33	1.93%	508,839,779.00	2.34%	
U.S. Treasury Securities	14,654,713,340.99	62.55%	13,370,238,843.59	61.58%	
US Treasury Floating Rate Notes	969,853,283.97	4.14%	1,023,561,468.63	4.71%	
Total Avg Daily Balance	23,430,249,974.65	100.00%	21,712,604,788.73	100.00%	

Avg Days to Maturity





* Rates are calculated on a 365-day basis

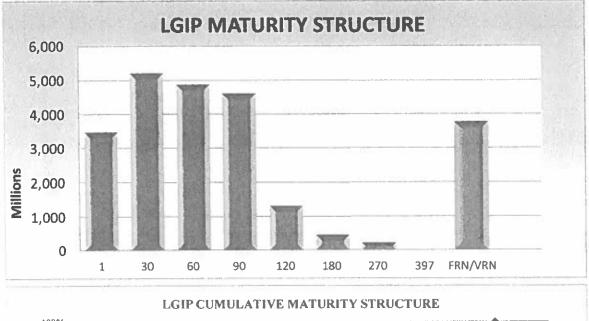
WASHINGTON STATE LOCAL GOVERNMENT INVESTMENT POOL June 30, 2021

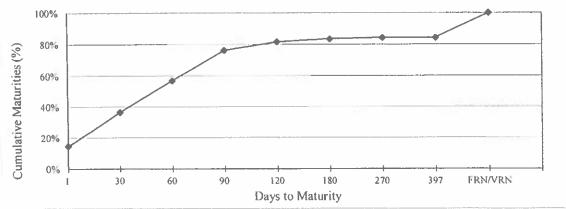
DAYS TO	\$ MATURING		CUMULATIVE
MATURITY	(PAR VALUE)*	% MATURING	% MATURING
1	3,466.52	14.5%	14.5%
2-30	5,205.42	21.8%	36.4%
31-60	4,865.00	20.4%	56.8%
61-90	4,599.85	19.3%	76.1%
91-120	1,313.82	5.5%	81.6%
121-180	436.84	1.8%	83.4%
181-270	200.00	0.8%	84.3%
271-397	0.00	0.0%	84.3%
FRN/VRN	3,751.81	15.7%	100.0%

PORTFOLIO TOTAL:

23,839.26







City C	of White	Salmon		06/01	1/2021 To: (6/30/2021	Time:	08:00:11	Date: Page:	07/15/2021 1
3 Pett	y Cash				_					
Date								Balance Forw	ard	25.00
								Total Credits:		0.00
Year	Trans#	Date	Туре	Chk#	Vendor					
						Tota	l Debits:		_	0.00
						Reco	onciled B	ank Balance:		25.00
						Out	standing	Credits:	_	
						Out	standing	Debits:	_	
						Rec	oncil <mark>ed</mark> l	Book Balanc	e:	25.00

City Of White Salmon				06/01/2021 To: 06/30/2021				08:00:29	Date: Page:	07/15/2021
4 Cas	h Drawe	r 1			_					
Date							Balance Forward			150.00
								Total Credits:		0.00
Year	Trans#	Date	Туре	Chk#	Vendor					
						Ţ	otal Debits:		_	0.00
						R	econciled B	nciled Bank Balance:		150.00
						c	Outstanding Credits:		_	
						c	outstanding	Debits:		
						R	econciled	Book Balanc	e:	150.00

City Of White Salmon				06/01/2021 To: 06/30/2021				08:00:40	Date: Page:	07/15/2021
5 Cas	h Drawe	r 2			_					
Date								Balance Forw	ard	150.00
								Total Credits:		0.00
Year	Trans#	Date	Туре	Chk#	Vendor					
						Tota	l Debits:		_	0.00
						Reco	onciled B	nciled Bank Balance:		150.00
						Out	Outstanding Credits:		_	
						Out	standing	Debits:	_	
						Rec	onciled l	Book Balanc	e:	150.00

File Attachments for Item:

3. Authorization for Moving Cash to Investment (State Pool)

City of White Salmon Proposed Investment Purchase 7/20/2021

7/20/2021	6/30/2021	Proposed	
	Cash	Investment	Remaining
	Balance	Purchase	Cash Balance
001 Current Expense	1,062,261.85	675,000.00	387,261.85
101 Street fund	212,843.56	0.00	212,843.56
108 Municipal Capital Imp Fund	322,015.74	320,000.00	2,015.74
110 Fire Reserve Fund	178,083.67	176,000.00	2,083.67
112 General Fund Reserve	271,453.17	270,000.00	1,453.17
121 Police Vehicle Reserve Fund	50,334.09	50,000.00	334.09
303 Hotel/Motel Taxes	73,552.73	30,000.00	43,552.73
307 New Pool Construction Fund	2,563.96	0.00	2,563.96
401 Water Fund	258,330.71	0.00	258,330.71
402 Wastewater Collection Fund	357,962.28	0.00	357,962.28
408 Water Reserve Fund	384,467.91	0.00	384,467.91
409 Wastewater Reserve Fund	274,915.84	0.00	274,915.84
412 Water Rights Acquisition Fund	219,388.48	200,000.00	19,388.48
413 Water Bond Redemption Fund	123,209.77	64,000.00	59,209.77
414 Wastewater Bond Redemption Fund	12,336.21	0.00	12,336.21
415 Water Bond Reserve Fund	64,042.26	60,000.00	4,042.26
416 Wastewater Bond Reserve Fund	51,148.43	50,000.00	1,148.43
417 Treatment Plant Reserve Fund	265,902.87	148,000.00	117,902.87
418 Water Short Lived Asset Reserve Fund	133,826.15	100,000.00	33,826.15
420 USDA Rural Development Jewett Water	108,917.12	0.00	108,917.12
601 Remittances	325.25	0.00	325.25
	4,427,882.05	2,143,000.00	2,284,882.05