#### CITY OF WESTLAKE



#### SUPPLEMENTAL AGENDA

City Council Regular Meeting (Supplemental Agenda)

Monday, November 22, 2021 at 6:30 PM

Westlake Council Chambers 4005 Seminole Pratt Whitney Road Westlake, Florida 33470

In efforts to balance the need for the City of Westlake to function and conduct business during the COVID-19 pandemic, we will adhere to the recommended social/physical distancing (staying at least six feet away from each other) guidelines, per the Centers for Disease Control and Prevention (CDC) and Palm Beach County's directives. There will be limited seating available in the Council Chambers. Therefore, preregistration will be required for in-person participation.

The instructions for preregistration attendance/participation and viewing of the meeting are outlined below:

#### PREREGISTRATION FOR IN-PERSON ATTENDANCE:

- All interested persons, Quasi-Judicial meeting applicants, their representatives, and witnesses
  must preregister to attend/participate in a meeting by sending an email to City Clerk, Zoie Burgess
  at <a href="mailto:zburgess@westlakegov.com">zburgess@westlakegov.com</a> or by phone at 561-530-5880 no later than one (1) business day
  prior to the meeting date (e.g. by 4:00 P.M. on a Friday, if the meeting is scheduled for that
  Monday, etc.)
- In-person attendance/participation will be based upon the order in which the preregistration requests are received by the City Clerk. For Public Hearing Quasi-Judicial meetings, precedence into the Council Chambers will be given to applicants, their representatives, and/or witnesses over all other preregistered parties.

#### **COMMUNICATIONS MEDIA TECHNOLOGY – WEBEX:**

Members of the public may also participate in the meeting through electronic means and may access as follows:

1. Join the Webex meeting from your computer, tablet or smartphone at the following link: <a href="https://cityofwestlake.my.webex.com/">https://cityofwestlake.my.webex.com/</a>

Meeting ID: 2634 649 5726

Password: hello

2. Participants may also dial in using your phone with any of the following number(s):

United States Toll: +1-408-418-9388 Meeting ID: 2634 649 5726

For participants attending the meeting via WebEx, public comments will be accepted via an electronic comment card, at least 24 hours prior to the public meeting and also acknowledged during the meeting when participants utilize the "raise your hand" feature during the designated time.

Procedures for Public Comment are also provided via the City website: https://www.westlakegov.com/cityclerk/page/covid-19-public-meetings

#### CITY COUNCIL:

Roger Manning, Mayor
JohnPaul O'Connor, Vice Mayor
Patric Paul, Council Member – Seat 1
Kara Crump, Council Member – Seat 2
Katrina Long Robinson, Council Member – Seat 4

#### **CITY STAFF:**

Ken Cassel, City Manager Zoie P. Burgess, City Clerk Donald J. Doody, Esq., Interim City Attorney Nilsa Zacarias, Planning and Zoning Director Suzanne Dombrowski, City Engineer

[TENTATIVE: SUBJECT TO REVISION]

#### **PUBLIC HEARING**

A. RESOLUTION 2021-35 – Re-adoption of Final Millage Rate for Fiscal Year 2022
 Submitted By: Finance

#### **RESOLUTION 2021-35**

A RESOLUTION OF THE CITY COUNCIL FOR THE CITY OF WESTLAKE, FLORIDA, READOPTING, IN COMPLIANCE WITH SECTION 200.065(13), F.S., THE FINAL AD VALOREM MILLAGE RATE TO BE LEVIED FOR THE FISCAL YEAR BEGINNING ON OCTOBER 1, 2021 AND ENDING ON SEPTEMBER 30, 2022; PROVIDING FOR CONFLICTS; PROVIDING FOR SEVERABILITY; AND PROVIDING AN EFFECTIVE DATE.

B. RESOLUTION 2021-36 – Re-adoption of Final Budget for Fiscal Year 2022Submitted By: Finance

#### **RESOLUTION 2021-36**

A RESOLUTION OF THE CITY COUNCIL OF THE CITY OF WESTLAKE, FLORIDA, READOPTING, IN COMPLIANCE WITH SECTION 200.065(13), F.S., THE FINAL BUDGET FOR THE CITY OF WESTLAKE, FLORIDA, AND MAKING AN APPROPRIATION FOR THE FISCAL YEAR BEGINNING ON OCTOBER 1, 2021, AND ENDING ON SEPTEMBER 30, 2022; PROVIDING FOR CONFLICTS; PROVIDING FOR SEVERABILITY; AND PROVIDING AN EFFECTIVE DATE.

**NOTICE:** If a person, firm or corporation decides to appeal any decision made by the City Council with respect to any matter considered at this meeting, you will need a record of the proceedings, and you may need to ensure that a verbatim record of the proceedings is made, which record includes the testimony and evidence upon which the appeal is to be based. (The above notice is required by State Law. Anyone desiring a verbatim transcript shall have the responsibility, at his own cost, to arrange for the transcript). The City of Westlake does not prepare or provide such verbatim record.

In accordance with the Americans with Disabilities Act, persons who need an accommodation in order to attend or participate in this meeting should contact the City Clerk at (561) 530-5880 at least three (3) business days prior to the meeting in order to request such assistance.

AGENDA POSTED: November 15, 2021

#### File Attachments for Item:

A. RESOLUTION 2021-35 – Re-adoption of Final Millage Rate for Fiscal Year 2022

Submitted By: Finance

**RESOLUTION 2021-35** 

A RESOLUTION OF THE CITY COUNCIL FOR THE CITY OF WESTLAKE, FLORIDA, READOPTING, IN COMPLIANCE WITH SECTION 200.065(13), F.S., THE FINAL AD VALOREM MILLAGE RATE TO BE LEVIED FOR THE FISCAL YEAR BEGINNING ON OCTOBER 1, 2021 AND ENDING ON SEPTEMBER 30, 2022; PROVIDING FOR CONFLICTS; PROVIDING FOR SEVERABILITY; AND PROVIDING AN EFFECTIVE DATE.



## **Meeting Agenda Item Coversheet**

SUBJECT: This will be the name of the Item as it will appear on the Agenda  STAFF RECOMMENDATION: (MOTION READY)  Re-adopt the Final Millage Rate for Fiscal Year 2022  Re-adopt the Final Millage Rate for Fiscal Year 2022  Re-adopt the Final Millage Rate for Fiscal Year 2022  STAFF RECOMMENDATION: (MOTION READY)  Late in the fiscal year 2022 (FY22) budget cycle the Palm Beach County Properties within the County Properti	operty City of ember, ity will city re- earing
This will be the name of the Item as it will appear on the Agenda  STAFF RECOMMENDATION: (MOTION READY)  Re-adopt the Final Millage Rate for Fiscal Year 2022  Late in the fiscal year 2022 (FY22) budget cycle the Palm Beach County Properties within the County Property tax revenue being lower in the budget than what the County Properties within the County Properti	operty City of ember, ity will city re- earing
Late in the fiscal year 2022 (FY22) budget cycle the Palm Beach County Pr Appraiser increased the total taxable value amount for properties within the O Westlake. This increase was not reflected in the FY22 budget adopted in Septer resulting in the property tax revenue being lower in the budget than what the C actually receive in FY22. The Florida Department of Revenue requires that the C advertise the Notice of Tax Increase and Budget Summary for another budget by	City of ember, ity will the city re-
Appraiser increased the total taxable value amount for properties within the C Westlake. This increase was not reflected in the FY22 budget adopted in Septer resulting in the property tax revenue being lower in the budget than what the C actually receive in FY22. The Florida Department of Revenue requires that the C advertise the Notice of Tax Increase and Budget Summary for another budget by	City of ember, ity will the city re-
JUSTIFICATION:  and/or JUSTIFICATION:  and re-adopt the FY22 Millage Rate and Budget. The millage rate of 5.1250 has changed from the rate adopted in September.	
AGREEMENT: BUDGET:	Х
SELECT, if applicable  STAFF REPORT:  PROCLAMATION:	
EXHIBIT(S): OTHER:	
IDENTIFY EACH ATTACHMENT. For example, an agreement may have 2 exhibits, identify the agreement and Exhibit A and Exbibit B	,
SELECT, if applicable RESOLUTION: X ORDINANCE:	
IDENTIFY FULL RESOLUTION OR ORDINANCE TITLE (if Item is not a Resolution or Ordinance, please erase all default text from this field's textbox and leave blank) Please keep text indented.  A RESOLUTION OF THE CITY COUNCIL FOR THE CITY OF WESTLAKE, FLORID ADOPTING, IN COMPLIANCE WITH SECTION 200.065(13), F.S., THE FINAL AD VAI ADOPTING, IN COMPLIANCE WITH SECTION 200.065(13), F.S., THE FINAL AD VAI ADOPTING ON SEPTEMBER 30, 2022; PROVIDING FOR CONFLICTS; PROVIDING SEVERABILITY; AND PROVIDING AN EFFECTIVE DATE.	OREM ., 2021
FISCAL IMPACT (if any): \$	

#### **RESOLUTION 2021-35**

A RESOLUTION OF THE CITY COUNCIL FOR THE CITY OF WESTLAKE, FLORIDA, RE-ADOPTING, IN COMPLIANCE WITH SECTION 200.065(13), F.S., THE FINAL AD VALOREM MILLAGE RATE TO BE LEVIED FOR THE FISCAL YEAR BEGINNING ON OCTOBER 1, 2021, AND ENDING ON SEPTEMBER 30, 2022; PROVIDING FOR CONFLICTS; PROVIDING FOR SEVERABILITY; AND PROVIDING AN EFFECTIVE DATE.

WHEREAS, on November 9, 2021, the City received a notice from the Florida Department of Revenue advising the City that the City's previous Notice of Proposed Tax Increase was incorrect under Section 200.065(2)(a)1, F.S.; and

WHEREAS, pursuant to applicable provisions of law, the City of Westlake has computed a final millage rate and prepared a final budget in compliance with Section 200.065(13) for the fiscal year beginning October 1, 2021 and ending on September 30, 2022; and

WHEREAS, a "Notice of Final Millage Rate and Final Budget Hearings" re-advertising and advising the public that a public hearing on the final millage rate and final budget would be held on November 22, 2021, has been advertised as required by Florida Statute 200.065(13); and

WHEREAS, said public hearing has been held as stated above and comments from the public concerning said final millage rate and final budget have been heard and considered; and

WHEREAS, the gross taxable value for operation purposed not exempt from taxation within Palm Beach County, has been certified by the Palm Beach County Appraiser to the City of Westlake as \$358,749,646; and

WHEREAS, it is the desire of the City Council for the City of Westlake to adopt a final millage rate for the fiscal year beginning October 1, 2021 and ending on September 30, 2022;

NOW THEREFORE, BE IT RESOLVED BY THE CITY COUNCIL FOR THE CITY OF WESTLAKE, FLORIDA:

- SECTION 1. The foregoing "WHEREAS" clauses are true and correct and hereby ratified and confirmed by the City Council. All exhibits attached hereto are hereby incorporated herein.
- SECTION 2: That the final ad valorem millage rate of \$1,000.00 of assessed value for real and personal property value as established by the Palm Beach County Property

{00469048.1 3540-0000000}

Appraiser for the fiscal year beginning October 1, 2021 and ending on September 30, 2022 is hereby set at <u>5.1250</u> mills.

SECTION 3: The operating millage rate for the fiscal year 2022 is set at <u>5.1250</u> mills, which is <u>18.4%</u> higher than the "rolled-back rate" of <u>4.3296</u> mills.

SECTION 4: The City of Westlake does not have voted debt for fiscal year 2022.

SECTION 5. Conflicts: All Resolutions or parts of Resolutions in conflict herewith, be and the same are repealed to the extent of such conflict.

SECTION 6. Severability: If any clause, section or other part of this Resolution shall be held by any court of competent jurisdiction to be unconstitutional or invalid, such unconstitutional or invalid part shall be considered eliminated and will in no way affect the validity of the other provisions of this Resolution.

SECTION 7: That this resolution shall take effect immediately upon its adoption.

PASSED AND APPROVED by City Council for the City of Westlake, on this 22nd day of November 2021.

Roger Manning, Mayor	
City of Westlake	

Zaia D. Durana

Zoie P. Burgess City Clerk

Approved as to Legal Form and Sufficiency:

Office of City Attorney

{00469048.1 3540-0000000}

#### File Attachments for Item:

B. RESOLUTION 2021-36 – Re-adoption of Final Budget for Fiscal Year 2022

Submitted By: Finance

**RESOLUTION 2021-36** 

A RESOLUTION OF THE CITY COUNCIL OF THE CITY OF WESTLAKE, FLORIDA, READOPTING, IN COMPLIANCE WITH SECTION 200.065(13), F.S., THE FINAL BUDGET FOR THE CITY OF WESTLAKE, FLORIDA, AND MAKING AN APPROPRIATION FOR THE FISCAL YEAR BEGINNING ON OCTOBER 1, 2021, AND ENDING ON SEPTEMBER 30, 2022; PROVIDING FOR CONFLICTS; PROVIDING FOR SEVERABILITY; AND PROVIDING AN EFFECTIVE DATE.



## **Meeting Agenda Item Coversheet**

SUBJECT: This will be the name of the Item as it will appear on the Agenda	ORI													
This will be the name of the Item as it will appear on the Agenda  STAFF RECOMMENDATION: (MOTION READY)  Late in the fiscal year 2022 (FY22) budget cycle the Palm Beach County Property Appraiser increased the total taxable value amount for properties within the City of Westlake. This increases was not reflected in the FY22 budget adopted in September resulting in the property tax revenue being lower in the budget than what the City will actually receive in FY22. The Florida Department of Revenue requires that the City will advertise the Notice of Tax Increase and Budget Summary for another budget hearing and re-adopt the FY22 Milliage Rate and Budget. The required change in the FY22 budge results in an increase in Property Tax net of Property Tax Discounts of \$121,644, which is offset by a decrease in Developer Contribution.  SELECT, if applicable  AGREEMENT:  STAFF REPORT:  EXHIBIT(S):  OTHER:  AGREEMENT:  STAFF REPORT:  EXHIBIT(S):  OTHER:  AGREEMENT:  STAFF REPORT:  EXHIBIT(S):  OTHER:  -Resolution 2021-36  -FY22 Annual Budget  -Resolution or Ordinance please erase all default text from this field's textbox and leave blank)  Please keep text indented.  Resolution of Ordinance, please keep text indented.	MEETING DAT	E:	11/22/202	1	Submitted	ted By: Finance								
SUMMARY and/or JUSTIFICATION:  SUMMARY and/or JUSTIFICATION:  SELECT, if applicable  AGREEMENT:  STAFF REPORT:  EXHIBIT(S):  AGREEMENT:  STAFF REPORT:  EXHIBIT(S):  DENTIFY FULL RESOLUTION OR ORDINANCE:  IDENTIFY FULL RESOLUTION OR ORDINANCE: ITLE (if Item is not a Resolution or Ordinance, please erase all default text from this field's textbox and leave blank)  Please keep text indentify the applease here in the fiscal year 2022 (FY22) budget cycle the Palm Beach County Property Appraiser increased the total taxable value amount for properties within the City or Westlake, Florida Department of Properties within the City or Westlake, Florida Department of Revenue requires what the City will adopt the FY22 budget adopted in September resulting in the property Tax Increase and Budget Summary for another budget hearing and re-adopt the FY22 Millage Rate and Budget Summary for another budget hearing and re-adopt the FY22 Millage Rate and Budget. The required change in the FY22 budget and re-adopt the FY22 Millage Rate and Budget. The required change in the FY22 budget and re-adopt the FY22 Millage Rate and Budget. The required change in the FY22 budget and re-adopt the FY22 Millage Rate and Budget. The required change in the FY22 budget and re-adopt the FY22 Millage Rate and Budget. The required change in the FY22 budget and re-adopt the FY22 budget. The required change in the FY22 budget summary for another budget summary for anoth	This will be the na the Item as it will a	ppear	RESOLUT	TION 2021-36	6 – Re-adop	tion of	Final Budget for Fiscal Y	ear 2022						
SUMMARY and/or JUSTIFICATION:  SUMMARY and/or JUSTIFICATION:  SELECT, if applicable  AGREEMENT:  STAFF REPORT:  EXHIBIT(S):  OTHER:  STAFF REPORT:  EXHIBIT(S):  OTHER:  SELECT, if applicable  BUDGET:  X  STAFF REPORT:  EXHIBIT(S):  OTHER:  -Resolution 2021-36  -FY22 Annual Budget  and Exhibit B  SELECT, if applicable  RESOLUTION OR ORDINANCE TITLE (if tem is not a Resolution or Ordinance, please erase all default text from this field's textbox and leave blank)  Please keep text indented.			_	Re-adop	t the Final E	Budge	et for Fiscal Year 2022							
STAFF REPORT: PROCLAMATION:  EXHIBIT(S): OTHER:  IDENTIFY EACH ATTACHMENT. For example, an agreement may have 2 exhibits, identify the agreement and Exhibit A and Exhibit B  SELECT, if applicable  RESOLUTION:  IDENTIFY FULL RESOLUTION OR ORDINANCE TITLE (if Item is not a Resolution or Ordinance, please erase all default text from this field's textbox and leave blank) Please keep text indented.  STAFF REPORT: PROCLAMATION:  OTHER:  OTH	and/or	Appra Westl result actual adver and re result	iser increatake. This in the pure in the pure in the pure it is the North each of the pure in an increase in an increase.	sed the totancrease was property tax in FY22. The tice of Tax life FY22 Millage ease in Prop	not reflected revenue being Florida Dependerease and Berty Tax net	alue a ed in t ng low partme d Budg tudget of Pre	nmount for properties with he FY22 budget adopted wer in the budget than whent of Revenue requires to get Summary for another. The required change in the loperty Tax Discounts of \$	hin the C in Septe nat the Ci hat the C budget he ne FY22 b	city of mber ty will ity re- earing					
EXHIBIT(S):  OTHER:  IDENTIFY EACH ATTACHMENT. For example, an agreement may have 2 exhibits, identify the agreement and Exhibit A and Exhibit B  SELECT, if applicable  RESOLUTION:  IDENTIFY FULL RESOLUTION OR ORDINANCE TITLE (if Item is not a Resolution or Ordinance, please erase all default text from this field's textbox and leave blank)  Please keep text indented.  indented.  EXHIBIT(S):  OTHER:  ORDINANCE:  A RESOLUTION 2021-36  FY22 Annual Budget  X ORDINANCE:  A RESOLUTION OF THE CITY COUNCIL OF THE CITY OF WESTLAKE, FLORIDA, RE-ADOPTING, IN COMPLIANCE WITH SECTION 200.065(13), F.S., THE FINAL BUDGET FOR THE CITY OF WESTLAKE, FLORIDA, AND MAKING AN APPROPRIATION FOR THE FISCAL YEAR BEGINNING ON OCTOBER 1, 2021, AND ENDING ON SEPTEMBER 30, 2022; PROVIDING FOR CONFLICTS; PROVIDING FOR SEVERABILITY; AND PROVIDING AN EFFECTIVE DATE.			AGREEN	MENT:			BUDGET:		Х					
IDENTIFY EACH ATTACHMENT. For example, an agreement may have 2 exhibits, identify the agreement and Exhibit A and Exbibit B  SELECT, if applicable  RESOLUTION:  IDENTIFY FULL RESOLUTION OR ORDINANCE TITLE (if Item is not a Resolution or Ordinance, please erase all default text from this field's textbox and leave blank) Please keep text indented.  -Resolution 2021-36 -FY22 Annual Budget  -Resolution:  X ORDINANCE:  A RESOLUTION: X ORDINANCE:  A RESOLUTION OF THE CITY COUNCIL OF THE CITY OF WESTLAKE, FLORIDA, RE- DOPTING, IN COMPLIANCE WITH SECTION 200.065(13), F.S., THE FINAL BUDGET FOR THE CITY OF WESTLAKE, FLORIDA, AND MAKING AN APPROPRIATION FOR THE FISCAL YEAR BEGINNING ON OCTOBER 1, 2021, AND ENDING ON SEPTEMBER 30, 2022; PROVIDING FOR CONFLICTS; PROVIDING FOR SEVERABILITY; AND PROVIDING AN EFFECTIVE DATE.	SELECT, if applica	able	STAFF F	REPORT:		PROCLAMATION:								
ATTACHMENT. For example, an agreement may have 2 exhibits, identify the agreement and Exhibit A and Exhibit B  SELECT, if applicable  RESOLUTION:  IDENTIFY FULL RESOLUTION OR ORDINANCE TITLE (if Item is not a Resolution or Ordinance, please erase all default text from this field's textbox and leave blank)  Please keep text indented.  -Resolution 2021-36 -FY22 Annual Budget  -RESOLUTION:  X ORDINANCE:  A RESOLUTION OF THE CITY COUNCIL OF THE CITY OF WESTLAKE, FLORIDA, RE-ADOPTING, IN COMPLIANCE WITH SECTION 200.065(13), F.S., THE FINAL BUDGET FOR THE CITY OF WESTLAKE, FLORIDA, AND MAKING AN APPROPRIATION FOR THE FISCAL YEAR BEGINNING ON OCTOBER 1, 2021, AND ENDING ON SEPTEMBER 30, 2022; PROVIDING FOR CONFLICTS; PROVIDING FOR SEVERABILITY; AND PROVIDING AN EFFECTIVE DATE.			EXHIBIT	(S):	OTHER:									
IDENTIFY FULL RESOLUTION OR ORDINANCE TITLE (if Item is not a Resolution or Ordinance, please erase all default text from this field's textbox and leave blank) Please keep text indented.  A RESOLUTION OF THE CITY COUNCIL OF THE CITY OF WESTLAKE, FLORIDA, RE- ADOPTING, IN COMPLIANCE WITH SECTION 200.065(13), F.S., THE FINAL BUDGET FOR THE CITY OF WESTLAKE, FLORIDA, AND MAKING AN APPROPRIATION FOR THE FISCAL YEAR BEGINNING ON OCTOBER 1, 2021, AND ENDING ON SEPTEMBER 30, 2022; PROVIDING FOR CONFLICTS; PROVIDING FOR SEVERABILITY; AND PROVIDING AN EFFECTIVE DATE.	ATTACHMEN For example, agreement may I exhibits, identify agreement and Ex	NT. an have 2 y the xhibit A			t									
RESOLUTION OR ORDINANCE TITLE (if Item is not a Resolution or Ordinance, please erase all default text from this field's textbox and leave blank) Please keep text indented.  A RESOLUTION OF THE CITY COUNCIL OF THE CITY OF WESTLAKE, FLORIDA, RE-ADOPTING, IN COMPLIANCE WITH SECTION 200.065(13), F.S., THE FINAL BUDGET FOR THE CITY OF WESTLAKE, FLORIDA, AND MAKING AN APPROPRIATION FOR THE FISCAL YEAR BEGINNING ON OCTOBER 1, 2021, AND ENDING ON SEPTEMBER 30, 2022; PROVIDING FOR CONFLICTS; PROVIDING FOR SEVERABILITY; AND PROVIDING AN EFFECTIVE DATE.	SELECT, if appl.	icable	RESOLU	JTION:		Х	ORDINANCE:							
FISCAL IMPACT (if any): \$	RESOLUTION ORDINANCE T (if Item is not Resolution or Ord please erase all of text from this fiel	OR ITLE t a inance,	ADOPTIN FOR THE FISCAL Y	NG, IN COMP CITY OF WES EAR BEGINN	LIANCE WITH TLAKE, FLOR ING ON OCTO	I SECT IDA, A OBER :	ION 200.065(13), F.S., THE ND MAKING AN APPROPRI	FINAL BUI ATION FOR SEPTEMBE	DGET R THE R 30,					
	Please keep t	eld's blank)			R CONFLICTS;	PROV	IDING FOR SEVERABILITY; A	<u>ND PROVII</u>	<u>DING</u>					

#### **RESOLUTION 2021-36**

A RESOLUTION OF THE CITY COUNCIL OF THE CITY OF WESTLAKE, FLORIDA, RE-ADOPTING, IN COMPLIANCE WITH SECTION 200.065(13), F.S., THE FINAL BUDGET FOR THE CITY OF WESTLAKE, FLORIDA, AND MAKING AN APPROPRIATION FOR THE FISCAL YEAR BEGINNING ON OCTOBER 1, 2021, AND ENDING ON SEPTEMBER 30, 2022; PROVIDING FOR CONFLICTS; PROVIDING FOR SEVERABILITY; AND PROVIDING AN EFFECTIVE DATE.

WHEREAS, on November 9, 2021, the City received a notice from the Florida Department of Revenue advising the City that the City's previous Notice of Proposed Tax Increase was incorrect under Section 200.065(2)(a)1, F.S.; and

WHEREAS, in accordance with applicable provision of the law, the City of Westlake has re-prepared a final budget for the fiscal period beginning on October 1, 2021 and ending on September 30, 2022, and determined the amount of available funds on hand, the estimated revenues, and appropriated amounts for the support of various operations of the City for the fiscal period; and

WHEREAS, a "Budget Summary" re-advertising and re-advising the public on the final budget and the date of the final public hearing has been published as required by Florida Statute 200.065(13), F.S.; and

WHEREAS, said public hearing has been held as stated above and comments from the public concerning said final millage rates and final budget have been heard and considered; and

WHEREAS, as set forth during the final budget hearing the City Council acknowledges that said final budgets reflect the following revenue and expenditure estimates for the fiscal year beginning on October 1, 2021 and ending September 30, 2022 for all funds total \$6,405,600; and

WHEREAS, it is the desire of the City Council for the City of Westlake, to adopt a final budget for the fiscal year beginning October 1, 2021 and ending on September 30, 2022;

NOW THEREFORE, BE IT RESOLVED BY THE CITY COUNCIL FOR THE CITY OF WESTLAKE, FLORIDA:

SECTION 1. The foregoing "WHEREAS" clauses are true and correct and hereby ratified and confirmed by the City Council. All exhibits attached hereto are hereby incorporated herein.

{00469049.1 3540-0000000}

		Roger Manning, Mayor
of November	2021.	
	·	City of Westlake, Florida, this 22nd day
SECTION 8.	This resolution shall become effective	
SECTION 7.	any court of competent jurisdiction	other part of this Resolution shall be held by on to be unconstitutional or invalid, such be considered eliminated and will in no way ions of this Resolution.
SECTION 6.	Conflicts: All Resolutions or parts of same are repealed to the extent of s	Resolutions in conflict herewith, be and the uch conflict.
SECTION 5.	budgeted amounts from one fund	2 fiscal year the City Council may transfer or project to another fund or project and resolution as permitted by the laws and Charter.
SECTION 4.	limitations on expenditures/expense the total sum allocated to each fund	budget for Fiscal Year 2022 established is by fund total. Said limitation meaning that for total expenditures/expenses may not be ation by a duly enacted resolution effecting
SECTION 3.	,	unds of the City of Westlake, Florida, the sum for the fiscal year, October 1, 2021 through
SECTION 2.	Florida, as reflected in Exhibit "A",	ed the final budget for the City of Westlake, which is attached hereto and made a part nning on October 1, 2021 and ending on

Zoie P. Burgess, City Clerk

Approved as to Legal Form and Sufficiency:

Office of City Attorney

## City of Westlake



# FISCAL YEAR 2022 ANNUAL BUDGET

#### **Table of Contents**

		<u>Page</u>
Budget Message		. 1
Budget Calendar		3
Budget Summary		4
General Fund Summary		5
General Fund Revenue		6
General Fund Expenditure Summary		9
City Council		11
City Manager		12
City Clerk		14
City Attorney		16
Community Services		17
Other Departments		18
Special Revenue Fund Summary	· · · · · · · · · · · · · · · · · · ·	19
Special Revenue Fund – Comprehensive Planning		20
Special Revenue Fund –		21

#### **Council Members**

Roger Manning-Mayor JohnPaul O'Connor -Vice Mayor Kara Crump-Seat 2 Patric Paul-Seat 3 Katrina Long Robinson-Seat 4



#### City of Westlake

4001 Seminole Pratt Whitney Rd. Westlake, Florida 33470 Phone: 561-530-5880

Fax: 561-790-5466

#### **Budget Message**

#### Honorable Mayor and City Council

I am pleased to submit the Fiscal Year 2022 budget message for the City of Westlake. The City continues to grow quickly. The last of the City's Land Development Regulations (LDR's) were adopted. The next step is to have the ordinance codified. After codification we will begin a thorough review and amend sections that are may conflict with other portions of the LDRs. The teamwork between the City Council, City Manager, Interim City Attorney, City Planner, City Engineer, City Clerk, Building Department, administrative staff, Seminole Improvement District and the developers' representatives has allowed us to complete the last several sections.

According to the Palm Beach County Property Appraiser the City of Westlake's taxable value has increased forty-seven (47%) over last year. The growth in home construction and sales continues to be strong. We are seeing a rise in commercial development within the City. The City has processed an additional eleven plats this year to accommodate current and projected development.

#### Milestones in FY2021 included the following:

- Approved the site plan for the Publix Shopping center on the west side of Seminole Pratt Whitney Road north of Persimmon Blvd.
- Approved the site plan for the self-storage facility in POD H west of Seminole Pratt Whitney Road and south of Persimmon Blvd.
- Approved the site plan for the Shops at Westlake Landings.
- Approved the plats for the Orchards, Crossings town homes, Cresswind phase 3, and Sky South neighborhoods.
- -Approved Town Center Parkway South west roadway plat.

The *proposed millage rate for the FY2022 is 5.125*. This rate is projected to generate \$1,711,879 in ad-valorem taxes to the City based on the taxable value as of January 1<sup>st</sup> as provided by Palm Beach County Property Appraiser. The total proposed general fund budget for FY2022 is \$3,693,400, which is a 21.1% increase over the current year. The difference between the taxes received and the budget is made up of several components, including interest, licenses, permits & fees, other taxes and deficit funding from the primary developer as needed.

The proposed millage rate of 5.125 mills is a 18.37% tax increase over the rolled-back rate of 4.3296. Generating revenue based on the rolled-back rate would not be practical as the City must be able to provide the administrative infrastructure to operate. With a growing city the administrative expenses occur before the tax revenue is received and therefore, it appears to be a tax increase. The actual ad-valorem tax rate per property remains flat at 5.125 mils. The largest impact on the taxes is the assessed value established by the County Property Appraiser.

Due to the lag time of taxable values and the budget cycle, this budget is again dependent on deficit funding from the primary developer. One of the areas that has increased is the reserve and contingency funds. This increase is necessary in order to have the appropriate level of funds for first quarter reserves and contingency balances needed by FY2024. It is still important to remember that a portion of land within the City limits is assessed based on agricultural use by the property assessor. The agricultural land use assessed value is a lower taxable value therefore generates lower tax revenues. As the City continues to develop residential and commercial properties the tax base will continue to increase. This increase in taxable value reduces the dependency on deficit funding.

There are approximately fifty individuals involved in the overall operation and administration of the City. These individuals are part of the contracted service provided by the various entities. These individuals are a combination of dedicated full-time personnel and those that work a percentage of their time on City business. This is part of the overall vision of the City to remain a government-light operation. This allows for an efficient effective government providing a high level of service to the residents.

Respectfully submitted,

Kunt of Carry

Kenneth Cassel

### **City of Westlake**

#### Budget Calendar - Fiscal Year 2022 Annual Budget

Key Dates	Activity / Tasks
By June 1	Receipt of Estimated Assessable Property Values
Thu July 1	Property Appraiser certifies the taxable values
Mon July 12	City of Westlake Regular Council Meeting – Preliminary Budget Presentation; Approve Tentative Millage Rate and date of first public hearing; Set Assessment Rate for Solid Waste Collection.
Wed July 28	County School Board Budget 1st Hearing
Mon August 2	City of Westlake Budget Workshop – Budget Presentation with Council changes
Wed August 4	Deadline for submitting DR 420 to Property Appraiser & Tax Collector  a) Include Proposed Millage Rate b) the current rollback rate c) The date, time, and meeting place of the tentative budget hearing
Mon August 23	City of Westlake Budget Workshop – As needed
Thu September 9	County Budget 1st Hearing
Mon September 13	City of Westlake Regular Council Meeting – 1st Budget & Millage Rate Hearing; Assessment Rates for Solid Waste Collection
Tue September 14	County School Board Budget 2nd Hearing
Mon September 20	County Budget 2nd Hearing
Thu September 23	Publish Notice of Budget Increase and Budget Summary in PB Post
Mon September 27	City of Westlake Special Council Meeting - 2nd and Final Budget Hearing
Thu September 30	Deadline to Send Adopted Millage Rate to Property Appraiser & Tax Collector
Wed October 27	Deadline to Certify Compliance with Florida Department of Revenue

<sup>\*\*</sup> Per Florida Statutes, the hearing dates scheduled by the county commission and school board shall not be utilized by any other taxing authority within the county for its public hearings.

## Budget Summary

#### All Funds – Total Budget

		FY 2021		FY 2022							
Description	Amended Budget	Forecast	Fav / (Unfav)	Budget	Incr./(Decr.) Over Budget	% Budget Incr./(Decr.)					
FUNDING											
Total Revenue	\$5,269,800	\$7,899,076	\$ 2,629,275	\$6,405,600	\$ 1,135,800	21.6%					
Total Fund Bal. Use / (Addition)	-	(3,075,145)	(3,075,145)	-	-	NA					
Total Funding	\$5,269,800	\$4,823,931	\$ (445,870)	\$6,405,600	\$ 1,135,800	21.6%					
<u>EXPENDITURES</u>											
Personnel Expenditures	\$ 157,600	\$ 157,600	\$ -	\$ 118,800	\$ (38,800)	-24.6%					
Operating Expenditures	4,743,700	4,657,594	86,106	5,620,500	876,800	18.5%					
Debt Service Expenses	-	-	-	-	-	NA					
Capital Expenditures	-	-	-	50,000	50,000	NA					
Contingency	134,000	8,737	125,263	151,400	17,400	13.0%					
Reserves	234,500	-	234,500	464,900	230,400	98.3%					
Total Expenditures	\$5,269,800	\$4,823,931	\$ 445,869	\$6,405,600	\$ 1,135,800	21.6%					

# General Fund

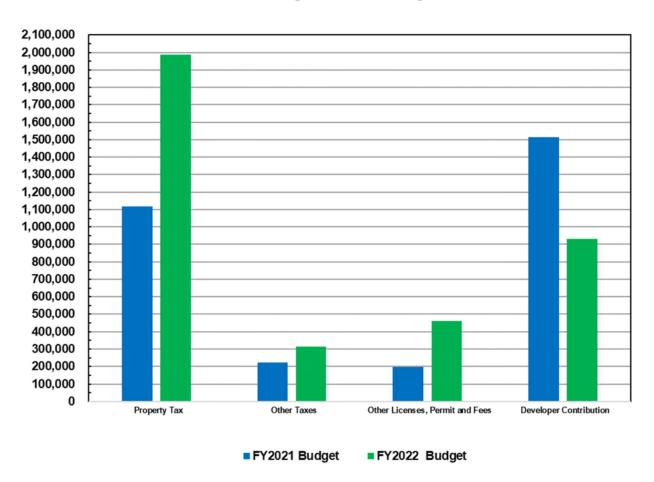
#### **General Fund – Summary**

		FY 2021		FY 2022								
Description	Amended Budget	Forecast	Fav / (Unfav)	Budget	Incr./(Decr.) Over Budget	% Budget Incr./(Decr.)						
FUNDING												
Total Revenue	\$3,048,700	\$2,646,325	\$ (402,375)	\$3,693,400	\$ 644,700	21.1%						
Total Funding	\$3,048,700	\$2,646,325	\$ (402,375	\$3,693,400	\$ 644,700	21.1%						
EXPENDITURES												
Personnel Expense	\$ 157,600	\$ 157,600	\$ -	\$ 118,800	\$ (38,800)	-24.6%						
Operating Expense	2,522,600	2,479,988	42,612	2,908,300	385,700	15.3%						
Capital Expenditures	-	-	-	50,000	50,000	NA						
Contingency	134,000	8,737	125,263	151,400	17,400	13.0%						
Reserves	234,500	-	234,500	464,900	230,400	98.3%						
Total Expenditures	\$3,048,700	\$2,646,325	\$ 402,375	\$3,693,400	\$ 644,700	21.1%						
AVAILABLE FUND BALANCE												
Opening Balance	\$ 203,643	\$ 203,643	\$ -	\$ 203,643	\$ -	0.0%						
Closing Balance	\$ 203,643	\$ 203,643	\$ -	\$ 203,643	\$ -	0.0%						
Closing Bal % Of Total Exp	6.7%	7.7%	1.0%	5.5%	0.0%	N/A						

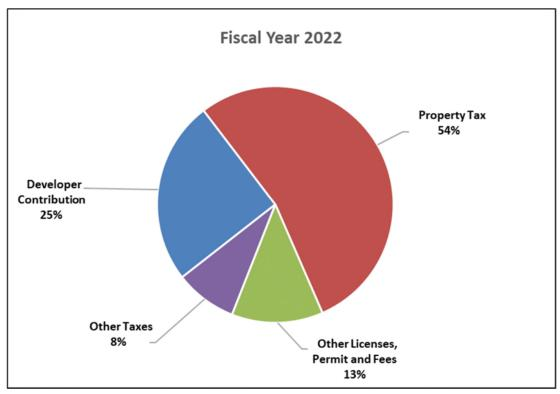
#### **General Fund - Source of Funds**

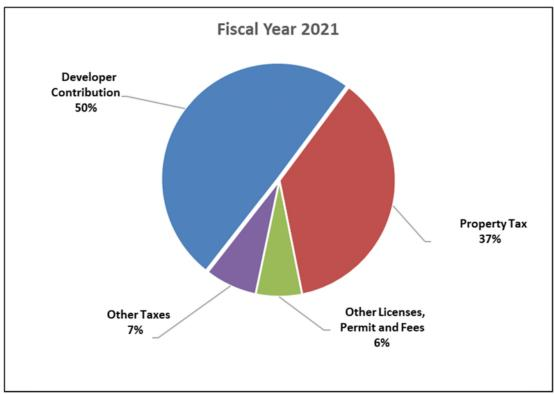
		FY 2021			FY 2022							
	Amended		Fav /			Inc	r./(Decr.)	% Budget				
Description	Budget	Forecast	(Unfav)		Budget	Over Budget		Incr./(Decr.)				
Property Tax	\$1,117,967	\$1,087,432	\$	(30,535)	\$1,988,348	\$	870,381	77.9%				
Other Taxes	221,500	217,605		(3,895)	312,800		91,300	41.2%				
Other Licenses, Permit and Fees	196,300	775,967		579,667	462,100		265,800	135.4%				
Developer Contribution	1,512,933	564,175		(948,758)	930,152		(582,781)	-38.5%				
Interest Income	-	1,146		1,146	-		-	NA				
Total Source of Funds	\$3,048,700	\$2,646,325	\$	(402,375)	\$3,693,400	\$	644,700	21.1%				

FY2021 Budget vs. FY2022 Budget



#### **General Fund - Source of Funds**





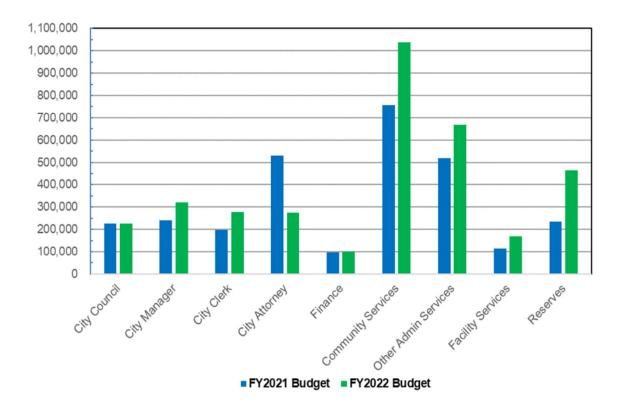
#### **General Fund – Revenue Detail**

	F	FY 2019	ı	FY 2020				FY 2021							
Do conjustica.					4	Amended		Fa a a a a 4		Fav/				cr./(Decr.)	% Budget
Description		Actual	-	Actual	-	Budget		Forecast		(Unfav)		Budget	Ov	er Buaget	Incr./(Decr.)
Property Tax															
Tax Receipts - Current Year	\$	229,571	\$	554,887	\$	1,164,549	\$	1,130,469	\$	(34,080)	\$	1,838,592	\$	674,043	57.9%
Tax Receipts - Discounts		(7,573)		(19,605)		(46,582)		(43,037)		3,545		(73,544)		(26,962)	57.9%
Special Assessments-Tax Collector		-		-		-		-		-		232,600		232,600	NA
Special Assmnts- Discounts		-		_		-		-		-		(9,300)		(9,300)	NA
Total - Property Tax	\$	221,998	\$	535,282	\$	1,117,967	\$	1,087,432	\$	(30,535)	\$	1,988,348	\$	870,381	77.9%
		•								•				•	
Other Taxes															
Local Option Fuel Tax		47		138		100		20		(80)		-		(100.00)	-100.0%
Municipal Revenue Sharing		-		864		4,700		5,930		1,230		17,200		12,500	266.0%
Local Discretionary Sales Tax		-		-		-		-		-		69,700		69,700	NA
Public Service Tax-Electricity		28,645		119,672		152,900		129,161		(23,739)		113,600	1	(39,300)	-25.7%
Public Service Tax-Water		4,603		20,755		27,000		30,440		3,440		41,500	1	14,500	53.7%
Public Service Tax-Gas		8,118		17,573		19,000		25,352		6,352		34,600	1	15,600	82.1%
Communications Svcs. Tax		16,353		15,190		17,800		26,702		8,902		36,200		18,400	103.4%
Total - Other Taxes	\$	57,766	\$	174,192	\$	221,500	\$	217,605	\$	(3,895)	\$	312,800	\$	91,300	41.2%
Other Licenses, Permits and Fees Fees															
FPL Franchise Fee	\$	83,563	\$	94,338	\$	,	\$	,	\$	11,618	\$	110,300	\$	(3,400)	-3.0%
Occupational Licenses		8,700		6,060		5,000		5,000		-		6,100		1,100	22.0%
Building Reinspection Fees		13,400		24,550		-		-		-		-		-	NA
State Building Surcharge Admin.Fees		1,461		3,497		-		-		-		-		-	NA
FPL TUG Program Admin.Fee		16,800		49,500		-		-		-		-		-	NA
Solid Waste Disposal Fees		-		53,917		3,600		229,824		226,224		29,100		25,500	708.3%
County Impact Fee Admin.Fees		63,229		149,209		45,500		120,824		75,324		62,100		16,600	36.5%
County Solid Waste Admin. Fees		5,728		-		-		-		-		-		-	NA
Contractor Registration Fees		4,775		2,175		2,300		762		(1,538)		-		(2,300)	-100.0%
Impact Fees		-		-		-		-		-		-		-	NA
Lien Search Fees		570		1,330		-		5,302		5,302		1,300		1,300	NA
Administrative Fees		-		-		10,500		265,519		255,019		245,400		234,900	2237.1%
Burgler Alarm Fees		-		2,438.00		2,500		4,693		2,193		2,400		(100)	-4.0%
Other Fees		40,324		7,508		13,200		18,725		5,525		5,400		(7,800)	-59.1%
Total - Other Licenses, Permits and Fees	\$	238,550	\$	394,522	\$	196,300	\$	775,967	\$	579,667	\$	462,100	\$	265,800	135.4%
Davidanas Cantribustias		1 400 000	Ļ	005 000	Ļ	4 540 000	_	504.435	_	(0.40 ====)	Ļ	000 150	Ļ	/F00 =0 ::	00 501
Developer Contribution	<b>\$</b> 1	1,100,000	\$	625,000	\$	1,512,933	\$	564,175	\$	(948,758)	\$	930,152	\$	(582,781)	-38.5%
Interest Income															
Interest Income	\$	1,161	\$	28	\$	_	\$	652	\$	652	\$	_	\$	_	NA
Interest Income - Tax Collector	*	42	<b>—</b>	610	ľ	_	*	494	ľ	494	*	_	ľ	-	NA NA
Total - Interest Income	\$	1,203	\$	638	\$		\$		\$	1,146	\$	-	\$	-	NA NA
							Ĺ	,		,					
Total Revenue	\$ 2	2,492,761	\$:	3,921,070	\$	3,048,700	\$	2,646,325	\$	(402,375)	\$:	3,693,400	\$	644,700	21.1%
Use / (Add't) Fund Balance		161,016	-	116,791	-						-				NA
OSE / (Aud I) Fullu Dalalice		101,016		110,791		-		-		-		-		-	INA
Total Funding	\$ 2	2,653,777	\$ 4	4,037,861	\$	3,048,700	\$	2,646,325	\$	(402,375)	\$ :	3,693,400	\$	644,700	21.1%

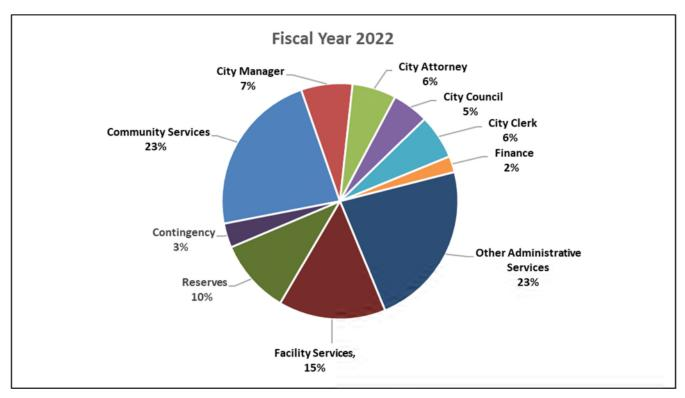
#### **General Fund – Expenditures by Function**

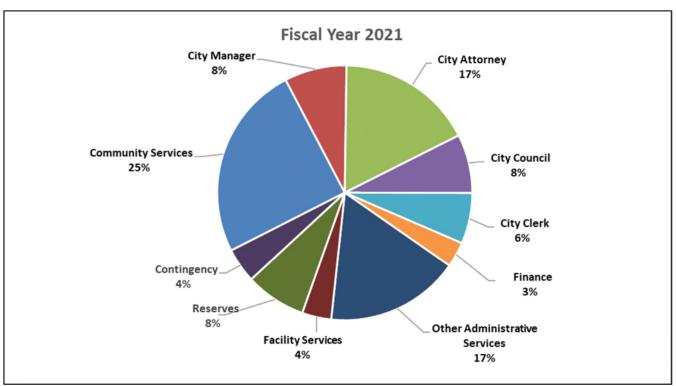
		FY 2021		FY 2022								
Description	Amended Budget	Forecast	Fav / (Unfav)	Budget	Incr./(Decr.) Over Budget	% Budget Incr./(Decr.)						
City Council	\$ 227,400	\$ 168,751	\$ 58,649	\$ 227,400	\$ -	0.0%						
City Manager	240,600	238,122	2,478	320,700	80,100	33.3%						
City Clerk	196,600	176,248	20,352	278,200	81,600	41.5%						
City Attorney	529,100	438,730	90,370	275,000	(254,100)	-48.0%						
Finance	98,000	97,950	50	100,800	2,800	2.9%						
Community Services	757,000	1,071,994	(314,994)	1,037,300	280,300	37.0%						
Other Administrative Services	518,400	368,051	150,349	669,400	151,000	29.1%						
Facility Services	113,100	77,741	35,359	168,300	55,200	48.8%						
Contingency	134,000	8,737	125,263	151,400	17,400	13.0%						
Reserves	234,500	-	234,500	464,900	230,400	98.3%						
Total Expense	\$3,048,700	\$2,646,325	\$ 402,375	\$3,693,400	\$ 644,700	21.1%						

FY2021 Budget vs. FY2022



#### **General Fund – Expenditures by Function**





#### **General Fund – City Council Department**

#### **Summary**

The form of government used by the City of Westlake is a Council-Manager form. The City Council shall conduct regular meetings, special meetings, adopt codes and ordinances, and approve the annual budget by September 30<sup>th</sup> each year by resolution.

#### **Mission**

To serve as the legislative body in accordance with the Charter and applicable statutes.

#### **Current Year Highlights**

- Approved over eight plats for future development.
- Adopted ordinances for additional chapters of the City's Land Development regulations.
- Approved three site plans for nonresidential properties.
- Conducted annual budget workshops with the City Manager and staff.
- Approved plans to remodel the Grove Market Place and Winn Dixie.
- Implemented an evaluation process for applicable staff.
- Released the first video of "Back and Beyond" describing the City's origin and future.

#### **Next Year Goals**

- Improve Communication with the Residents through multiple media methods.
- Finish the adoption of the remaining chapters of the City's Land Development regulations.
- Approve additional plats as presented by staff.
- Approve nonresidential site plans for developments in conformance with the City's Land Development Regulations (LDRs).

I	FY 2019	ı	FY 2020	FY 2021 FY 2022								Y 2022		
	Actual	Actual		Amended Budget		Forecast		Fav / (Unfav)		Budget		Incr./(Decr.) Over Budget		% Budget Incr.(Decr.)
\$	204,000	\$	175,200	\$	146,400	\$	146,400	\$	-	\$	110,400	\$	(36,000)	-24.59%
	15,606		13,403		11,200		11,200		-		8,400		(2,800)	-25.00%
\$	219,606	\$	188,603	\$	157,600	\$	157,600	\$	-	\$	118,800	\$	(38,800)	-24.62%
•		Ф		¢	24 000	¢	_	<b>2</b>	24 000	•	24 000	¢	_	0.00%
Ф	-	Ф	3,500	Ф	3,900	Φ	4,025	Þ	•	*	4,400	Φ	500	12.82%
	-		-		25,000		-		25,000		63,800		38,800	155.20%
	-		560		-		-		-		-		-	NA
	4,617		8,068		15,000		5,731		9,269		15,000		-	0.00%
	-		-		1,900		1,395		505		1,400		(500)	-26.3%
\$	4,617	\$	12,128	\$	69,800	\$	11,151	\$	58,649	\$	108,600	\$	38,300	55.6%
_	004.000	_	000 704	•	007.400	_	400 754	_	50.040	_	007.400	•	(500)	0.0%
	\$ <b>\$</b>	\$ 204,000 15,606 <b>\$ 219,606</b> \$ - - - 4,617 - <b>\$ 4,617</b>	\$ 204,000 \$ 15,606 \$ \$ 219,606 \$ \$	* 204,000 \$ 175,200 15,606 13,403 * 219,606 \$ 188,603 * - \$ - 3,500 560 4,617 8,068 	Actual       Actual         \$ 204,000       \$ 175,200         \$ 15,606       13,403         \$ 219,606       \$ 188,603         \$ -       \$         -       3,500         -       -         -       560         4,617       8,068         -       -         \$ 4,617       \$ 12,128	Actual         Actual         Amended Budget           \$ 204,000         \$ 175,200         \$ 146,400           15,606         13,403         11,200           \$ 219,606         \$ 188,603         \$ 157,600           \$ -         \$ 24,000           -         3,500         3,900           -         -         25,000           -         560         -           4,617         8,068         15,000           -         1,900           \$ 4,617         \$ 12,128         \$ 69,800	Actual         Actual         Amended Budget         F           \$ 204,000         \$ 175,200         \$ 146,400         \$ 15,606           \$ 219,606         \$ 188,603         \$ 157,600         \$           \$ -         \$ 24,000         \$ 3,500         3,900           -         -         25,000         -           -         560         -         -           4,617         8,068         15,000         -           -         1,900         \$           \$ 4,617         \$ 12,128         \$ 69,800         \$	Actual         Actual         Amended Budget         Forecast           \$ 204,000         \$ 175,200         \$ 146,400         \$ 146,400           \$ 219,606         \$ 188,603         \$ 157,600         \$ 157,600           \$ -         \$ -         \$ 24,000         \$ -           -         3,500         3,900         4,025           -         -         25,000         -           -         560         -         -           4,617         8,068         15,000         5,731           -         1,900         1,395           \$ 4,617         \$ 12,128         \$ 69,800         \$ 11,151	Actual         Amended Budget         Forecast         6           \$ 204,000         \$ 175,200         \$ 146,400         \$ 146,400         \$ 146,400         \$ 11,200           \$ 219,606         \$ 188,603         \$ 157,600         \$ 157,600         \$           \$ -         \$ 24,000         \$ -         \$ -           -         3,500         3,900         4,025           -         -         25,000         -           -         560         -         -           4,617         8,068         15,000         5,731           -         1,900         1,395           \$ 4,617         \$ 12,128         \$ 69,800         \$ 11,151         \$	Actual         Actual         Amended Budget         Forecast         Fav / (Unfav)           \$ 204,000         \$ 175,200         \$ 146,400         \$ 146,400         \$ -           \$ 219,606         \$ 13,403         \$ 11,200         \$ 11,200         -           \$ 219,606         \$ 188,603         \$ 157,600         \$ 157,600         \$ -           \$ -         \$ 24,000         \$ -         \$ 24,000           -         3,500         3,900         4,025         (125)           -         -         25,000         -         25,000           -         560         -         -         -         -           4,617         8,068         15,000         5,731         9,269           -         -         1,900         1,395         505           \$ 4,617         \$ 12,128         \$ 69,800         \$ 11,151         \$ 58,649	Actual         Actual         Amended Budget         Forecast         Fav / (Unfav)           \$ 204,000         \$ 175,200         \$ 146,400         \$ 146,400         \$ -         \$ 15,600         \$ -         \$ 11,200         -         \$ 219,606         \$ 188,603         \$ 157,600         \$ 157,600         \$ -         \$ 24,000         \$ -         \$ 24,000         \$ -         \$ 24,000         \$ -         \$ 24,000         \$ -         \$ 24,000         \$ -         \$ 25,000         -         \$ 25,000         -         25,000         -	Actual         Actual         Amended Budget         Forecast         Fav / (Unfav)         Budget           \$ 204,000         \$ 175,200         \$ 146,400         \$ 146,400         \$ -         \$ 110,400           \$ 219,606         \$ 188,603         \$ 157,600         \$ 157,600         \$ -         \$ 118,800           \$ -         \$ -         \$ 24,000         \$ -         \$ 24,000         \$ 24,000           -         3,500         3,900         4,025         (125)         4,400           -         25,000         -         25,000         63,800           -         560         -         -         -         -           4,617         8,068         15,000         5,731         9,269         15,000           -         1,900         1,395         505         1,400           \$ 4,617         \$ 12,128         \$ 69,800         \$ 11,151         \$ 58,649         \$ 108,600	Actual         Actual         Amended Budget         Forecast         Fav / (Unfav)         Budget         Index of Over Over Over Over Over Over Over Over	Actual         Actual         Amended Budget         Forecast         Fav / (Unfav)         Budget         Incr./(Decr.) Over Budget           \$ 204,000         \$ 175,200         \$ 146,400         \$ 146,400         \$ -         \$ 110,400         \$ (36,000)           \$ 219,606         \$ 188,603         \$ 157,600         \$ 157,600         \$ -         \$ 118,800         \$ (2,800)           \$ -         \$ 24,000         \$ -         \$ 24,000         \$ -         \$ 118,800         \$ (38,800)           \$ -         \$ 3,500         \$ 3,900         \$ 4,025         (125)         \$ 4,400         500           -         -         25,000         -         25,000         63,800         38,800           -         560         -         -         -         -         -         -           4,617         8,068         15,000         5,731         9,269         15,000         -           -         -         1,900         1,395         505         1,400         (500)           \$ 4,617         \$ 12,128         \$ 69,800         \$ 11,151         \$ 58,649         \$ 108,600         \$ 38,300

#### **General Fund – City Manager Department**

#### **Summary**

The City Manager is the chief administrative officer of the City and is responsible for directing and supervising the administration of all departments, offices, and agencies of the City except the City Attorney, unless otherwise directed in the City Charter. The City Manager shall:

- Execute all laws and provisions of the Charter and acts of the City Council.
- Make recommendations to the City Council concerning the affairs of the City.
- Prepare the annual operating and capital budgets.
- Ensure that the City Clerk prepares the agendas for City Council meetings.
- Draw and sign vouchers as provided by ordinance.
- Provide administrative services to support the City Council.
- Keep the City Council advised as to the financial condition of the City.
- Provide reports to the City Council on the finances and administrative services of the City.
- Perform other duties as outlined in the Charter or requested by the City Council.

#### **Mission**

To implement the policies and direction of the City Council, serve the residents of the community by fulfilling duties as the legislative body directs through developing policies designed to successfully perform municipal functions and render other municipal services.

#### **Major Challenges**

- Planning for sufficient space or alternate means to provide City services.
- Final implementation of the Building Department software allowing the electronic submission, approval and inspections reporting of the Building Department.
- Maintaining the proper level of service while minimizing the overall cost for services.
- Identifying services needed in the future and available revenues.
- Maintaining cooperation with other agencies surrounding and impacting the City.
- Working with the developers and other third parties to maintain the original vision of the City.

#### **Current Year Highlights**

- Completed drafting and first reading of Chapter 5 "Land Development".
- Completed drafting of the noise ordinance.
- Held monthly "Coffee with the Manager" online discussions with the residents.
- Ensured that development complied with the comprehensive master plan and current LDRs.
- Processed eight additional plats for development within the City.
- Continued to implement the GIS program for all facilities located within the City.
- Made progress toward implementation of a building department software system.
- Made progress toward implementation of administrative processes and software that improves efficiency and minimizes additional staffing requirements.
- Implemented additional social media outreach to the residents through the City Clerk's office.
- Implemented the Public Relations video for the "Back and Beyond" messaging.

#### **General Fund – City Manager Department**

#### **Next Year Goals**

- Continue monthly "Coffee with the Manager" to keep residents informed of what is happening within the city.
- Work on City Hall planning and facilities.
- Draft and adopt the final chapters of the City Code.
- Codify the LDR ordinances in Municode.
- Review all LDRs and modify as necessary.
- Review new commercial and residential plats as submitted for future development and ensure that conflicts with developers and the Seminole Improvement District are minimized.
- Review and draft contracts for additional services as needed.
- Work with new commercial and residential developers to ensure compliance with the City code.
- Improve community outreach through the appropriate combination of meetings and media.
- Improve the City website and ensure compliance with applicable ADA requirements.

	ı	FY 2019	FY 2020				FY 2021			FY 2022					
				Α	mended				Fav/			In	cr./(Decr.)	% Budget	
Description		Actual	Actual		Budget	F	orecast	(	Unfav)		Budget	Οv	er Budget	Incr./(Decr.)	
Operating Expenses															
Contracts - City Manager	\$	-	\$ 251,882	\$	222,900	\$	222,900	\$	-	\$	251,900	\$	29,000	13.0%	
Office Supplies		8,817	14,851		15,500		11,470		4,030		14,900		(600)	-3.9%	
Dues, Licenses, Subscriptions		4,929	5,032		2,200		3,752		(1,552)		3,900		1,700	77.3%	
Management Services		413,956	-		-		-		-		-		-	NA	
Total Operating Expenses	\$	427,702	\$ 271,765	\$	240,600	\$	238,122	\$	2,478	\$	270,700	\$	30,100	12.5%	
Capital Expenses															
Capital Outlay		39,646	-		-		-		-		50,000		50,000	NA	
Total Capital Expenses	\$	39,646	\$ -	\$	-	\$	-	\$	-	\$	50,000	\$	50,000	NA	
Total City Manager	\$	467,348	\$ 271,765	\$	240,600	\$	238,122	\$	2,478	\$	320,700	\$	80,100	33.3%	

#### **General Fund – City Clerk Department**

#### **Summary**

The City Clerk reports to the City Manager and serves as a liaison between the City Council, City staff, the public, other local governing bodies, and governmental agencies at various levels. The City Clerk's office renders unbiased and impartial service to all residents. The City Clerk is the official record keeper responsible for maintaining, preserving, and recording official actions, documents, and legislative history for the City and is responsible for ensuring the order, accessibility, and transparency of such records. The Clerk's office is the local supervisor of elections for the City. The City Clerk administers the City's website and other social media.

#### Mission

Establish confidence and trust in municipal government while providing efficient, effective, and transparent public service to the City Council, City Departments, and the Citizens of Westlake, safeguarding accurate records of municipal activities in accordance with applicable federal, state, and local laws. The City Clerk shall:

- Prepare and publish meeting notices, including legally required advertisements, and prepare and distribute agenda packets in advance of City Council meetings and public hearings.
- Provide clerical support to the City Council.
- Prepare and publish meeting notices and prepare and distribute agenda packets in advance of Advisory Board meetings and facilitate recruitment of Advisory Board members.
- Maintain the City's official records, provide information and records to the public and staff, maintain data on legislative history, and update the City Charter and City Code.
- Coordinate and manage municipal elections and serve as the filing clerk.
- Draft and disseminate public information through various modes of communication.
- Oversee website updates, site navigations, and ensure document accuracy and accessibility.

#### **Current Year Highlights**

- Filled a Deputy Clerk position.
- Created an additional social media platform to improve resident communications, in conjunction with an archiving platform to maintain compliance with public records law.
- Expanded various website features for enhanced resident communications and transparency.
- Modified and oversaw systems for public meeting notification, publication, virtual meeting broadcasting, and sustained civic engagement.
- Continue developing operating procedures and a manual for the Clerk's department.
- Implemented business registration software including online application and renewal processes.
- Established various electronic city processes.

#### **General Fund – City Clerk Department**

#### **Next Year Goals**

- Enhance and promote accessibility to ensure services are provided in an open and transparent manner.
- Maintain and seek strong cooperative partnerships, relationships, and opportunities to improve services, meeting the changing needs of the community, including the rapidly increasing size and variety of its population.
- Develop additional records management policies and procedures in accordance with State guidelines.
- Oversee the 2022 municipal election process.
- Improve virtual meeting access.
- Implement codification project to ensure that accurate information is available and organized for dissemination.
- Improve website redevelopment for enhanced user experience.
- Improve business licensing processes.
- Pursue municipal clerk education opportunities.
- Maintain relationships with local and state municipal clerk associations.

	F	Y 2019	F	Y 2020			F	FY 2021					FY 2	022	
					Amended			Fav /				Incr.(Decr.)		% Budget	
Description	,	Actual		Actual		Budget		Forecast		(Unfav)		Budget	Over	Budget	Incr./(Decr.)
Operating Expenses															
Website Support	\$	5,904	\$	14,641	\$	18,000	\$	10,600	\$	7,400	\$	10,600	\$	(7,400)	-41.1%
Contracts-City Clerk		-		123,764		125,100		125,100		-		206,000		80,900	64.7%
Postage and Freight		855		866		1,400		1,009		391		1,000		(400)	-28.6%
Printing		3,370		7,047		22,500		4,265		18,235		19,400		(3,100)	-13.8%
Advertising		21,442		31,177		28,200		23,743		4,457		31,200		3,000	10.6%
Office Supplies		-		-		-		1,117		(1,117)		-		-	NA
Miscellaneous Services		532		1,094		-		341		(341)		-		-	NA
Dues, Licenses, Subscriptions		-		-		1,400		10,073		(8,673)		10,000		8,600	614.3%
Total City Clerk	\$	32,103	\$	178,589	\$	196,600	\$	176,248	\$	20,352	\$	278,200	\$	81,600	41.5%

#### **General Fund – City Attorney**

#### Summary

The City Attorney is a designated Charter Officer appointed by a majority vote of the City Council and serves at its pleasure. The City Attorney provides legal support and advice to the City Council, City Manager, Staff, and Advisory Boards on all legal matters affecting or involving the City. The City Attorney works with the City Manager drafting policies as requested by the City Council. The City Attorney provides services as outlined in the City Charter. The City Attorney is a contracted service.

#### **Mission**

To provide efficient, effective, and competent legal advice to the City Council, the City Manager and staff on legal matters and their impacts on the City of Westlake, including legislative and statutory changes.

#### **Current Year Highlights**

- Drafted the remaining Land Development Regulations with the City Manager and Planning & Zoning and Engineering personnel.
- Reviewed and approved the plat language and bonds on eight new plats for development.
- Drafted appropriate mortgage documents for Housing Assistance awards.
- Monitored the legislature for potential impacts on the City.
- Advised City Council on plats and LDRs.

#### **Next Year Goals**

- Draft and adopt the remaining chapters of the City's Land Development regulations.
- Provide legal review for the Housing Assistance program to the City Manager and staff.
- Review plat language for consistency with the City's interests.
- Provide legal advice and reviews as needed and directed by the City Council.

		FY 2019		FY 2020				FY 2021			FY 2022					
				Α	Amended			Fav/				Incr./(Decr.)		% Budget		
Description	Actual		Actual		Budget		Forecast		(Unfav)		Budget		Over Budget		Incr./(Decr.)	
Operating Expenditures																
ProfServ-Legal Services	\$	369,100	\$	414,079	\$	404,000	\$	93,484	\$	310,516	\$	275,000	\$	(129,000)	-31.9%	
ProfServ-Other Legal Charges		-		-		-		339,175		(339, 175)		-		-	NA	
Miscellaneous Services		-		119		-		180		(180)		-		-	NA	
Outside Legal Services		-		23,970		115,000		-		115,000		-		(115,000)	-100.0%	
Miscellaneous Expenses		-		-		10,100		5,891		4,209		-		(10,100)	-100.0%	
Total City Attorney	\$	369,100	\$	438,168	\$	529,100	\$	438,730	\$	90,370	\$	275,000	\$	(254,100)	-48.0%	

#### **General Fund – Community Services Department**

#### **Summary**

The Community Services department consists of solid waste collection, law enforcement, electricity and community service functions.

Solid Waste Collection – Costs related to the collection and disposal of resident solid waste are accounted for in the Community Service Department

Law Enforcement - The current contract with the Palm Beach County Sheriff's department calls for one 24/7 deputy. To accomplish this coverage, five deputies are required. The contract includes dedicated officers, vehicles, and dispatch. The contract also includes the supervisory personnel, K-9, detectives, crime lab, SWAT, and other resource necessary for the safety of the residents.

*Electricity* – Expenditures for roadway lighting and traffic control are accounted for in the Community Service Department.

Community Service – Expenditures for personnel performing community-wide maintenance are accounted for in the Community Service Department, along with the cost to purchase trash collection bins and other necessary maintenance supplies.

	FY 2019	FY 2020		FY 2021		FY 2022							
					Fav/		Incr./(Decr.)	% Budget					
Description	Actual	Actual	Budget	Forecast	(Unfav)	Budget	Over Budget	Incr./(Decr.)					
Operating Expenditures													
Contracts-Solid Waste	\$ -	\$ 51,350	\$ -	\$ 261,205	\$(261,205)	\$ 248,600	\$ 248,600	N/A					
Contracts-Sheriff	74,067	650,451	662,000	650,000	12,000	656,500	(5,500)	-0.8%					
Electricity-Streetlighting	3,866	47,255	43,300	81,115	(37,815)	98,600	55,300	127.7%					
R&M-Community Service	-	26,700	26,700	26,700	-	27,500	800	3.0%					
Operating Supplies	-	6,121	25,000	52,974	(27,974)	6,100	(18,900)	-75.6%					
Total Community Services	\$77,933	\$781,877	\$757,000	\$1,071,994	\$(314,994)	\$1,037,300	\$ 280,300	37.0%					

#### **General Fund – Other Departments**

	F	Y 2019	F	Y 2020				FY 2021		FY 2022					
						nended			Fav/				r./(Decr.)	% Budget	
Description	<u> </u>	Actual		Actual	E	Budget	Ŀ	orecast	(Unfav)		Budget	Ove	r Budget	Incr./(Decr.)	
Finance															
Auditing Services	\$	3,225	\$	5,250	\$	5,300	\$	5,250	\$ 50	\$	5,300	\$	-	0.0%	
Contracts - Finance		-		91,769		92,700		92,700	-		95,500		2,800	3.0%	
Total Finance	\$	3,225	\$	97,019	\$	98,000	\$	97,950	\$ 50	\$	100,800	\$	2,800	2.9%	
Comprehensive Planning															
Engineering		188,591		352,565		=		-	-		-		-	NA	
Planning & Zoning		237,434		240,146		-		-	-		-		-	NA	
Building		738,120		999,480		-		-	-		-		-	NA	
Total Comprehensive Planning	\$1	,164,145	\$1	,592,191	\$	-	\$	-	\$ -	\$	-	\$	-	NA	
Other Administrative Services															
		100 040		164 744		111 700		160 200	(24,689)		10E 100		EO 400	24.00/	
ProfServ-Information Technology		190,948		164,744		144,700		169,389	, , ,		195,100		50,400	34.8%	
ProfServ-Compliance Service		-		-		25,000		-	25,000		25,000		-	0.0%	
ProfServ-Consultants		13,775		9,625		-		-	-		-		-	NA	
Contracts-Admin. Service		-		156,997		158,700		158,700	-		257,000		98,300	61.9%	
Misc-Assessmnt Collection Cost		=		-		=		-	-		2,300		2,300	NA	
Misc-Public Relations		-		1,244		50,000		-	50,000		75,000		25,000	50.0%	
General Government		51,189		278		115,000		39,962	75,038		90,000		(25,000)	-21.7%	
Misc. Late Fees		455		-		-		-	-		-		-	NA	
Emergency Comm. Program		-		-		25,000		-	25,000		25,000		-	0.0%	
Total Community Services	\$	256,367	\$	332,888	\$	518,400	\$	368,051	\$ 150,349	\$	669,400	\$	151,000	29.1%	
Facility Services															
Telephone, Cable and Internet Service		22,237		19,104		21,200		14,864	6,336		13,200		(8,000)	-37.7%	
Lease - Building		500		500		12,500		500	12,000		86,700		74,200	593.6%	
Lease-Copier		-		52,207		20,500		15,982	4,518		16,000		(4,500)		
Insurance(Liab, Auto, Property)		7,120		3,620		4,000		4,088	(88)		4,500		500	12.5%	
Miscellaneous Services		-		-		1,200		1,204	(4)		1,200		_	0.0%	
Cleaning Services		-		36,497		43,500		30,904	12,596		36,500		(7,000)	-16.1%	
Principal-Capital Lease Payments		5,524		6,848		7,600		7,600	-		8,500		900	11.8%	
Interest-Capital Lease Payments		2,988		3,366		2,600		2,600	-		1,700		(900)		
Total Facility Services	\$	38,369	\$	122,142	\$	113,100	\$	77,741	\$ 35,359	\$	168,300	\$	55,200	48.8%	
Contingency	\$	20,964	\$	22,491	\$	134,000	\$	8,737	\$ 125,263	\$	151,400	\$	17,400	13.0%	
Reserves															
1st Quarter Operating		-		-		234,500		-	234,500		264,900		30,400	13.0%	
Building		-		-		-		-	-		200,000		200,000	NA	
Total Reserves	\$	-	\$	-	\$	234,500	\$	-	\$ 234,500	\$	464,900	\$	230,400	98.3%	
Total Other Departments	\$	318,925	\$	574,540	\$1	,098,000	\$	552,479	\$ 545,521	\$1	,554,800	\$	456,800	41.6%	

# Special Revenue Fund

#### **Special Revenue Fund Summary**

		FY 2021		FY 2022									
	Amended		Fav /		Incr./(Decr.)	% Budget							
Description	Budget	Forecast	(Unfav)	Budget	Over Budget	Incr./(Decr.)							
FUNDING													
Revenue	\$ 2,221,100	\$ 5,252,751	\$ 3,031,651	\$ 2,712,200	\$ 491,100	22.1%							
Addition to Fund Balance	-	(3,075,145)	(3,075,145)	-	-	NA							
Total Funding	\$ 2,221,100	\$ 2,177,607	\$ (43,493)	\$ 2,712,200	\$ 491,100	22.1%							
EXPENDITURES													
Expense	2,221,100	2,177,607	(43,493)	2,712,200	491,100	22.1%							
Total Expenditures	\$ 2,221,100	\$ 2,177,607	\$ 43,493	\$ 2,712,200	\$ 491,100	22.1%							

#### **Special Revenue Fund Detail-Comprehensive Planning Services**

Description Revenue	Ac	tual	Actual	Amended Budget		Fav /		Incr./(Decr.)	% Budget
Revenue		tual	Actual	Rudget		/I Inda\			
	\$			Baaget	Forecast	(Unfav)	Budget	Over Budget	incr./(Decr.)
- · · · · · · · · · · · · · · · · · · ·	\$								
Building Permits		-	\$ -	\$ 1,159,200	\$ 2,800,891	\$ 1,641,691	\$ 1,561,100	\$ 401,900	34.7%
Reinspection Fees		-	-	8,600	52,080	43,480	24,600	16,000	186.0%
Building Permits-Surcharge		-	-	2,000	29,600	27,600	3,500	1,500	75.0%
Other Building Permit Fees		-	-	15,000	85,860	70,860	30,000	15,000	100.0%
Building Permits-Admin Fee		-	-	64,400	167,622	103,222	87,900	23,500	36.5%
Engineering Permits		-	-	590,900	593,654	2,754	374,600	(216,300)	-36.6%
Planning/Zoning Permits		-	-	231,000	301,714	70,714	301,700	70,700	30.6%
Developer Contributions		-	-	-	-	-	25,000	25,000	NA
Total Revenue	\$	-	\$ -	\$ 2,071,100	\$ 4,031,422	\$ 1,960,322	\$ 2,408,400	\$ 337,300	16.3%
Expenditures	_			<b>A</b> 500 000		Φ 000 704	<b>#</b> 050 000	<b></b>	07.40/
ProfServ-Engineering	\$	-	\$ -	\$ 562,900	\$ 300,169	\$ 262,731	\$ 352,600	\$ (210,300)	
ProfServ-Information Technology		-	-	28,100	32,223	(4,123)		142,800	508.2%
ProfServ-Planning/Zoning Board		-	-	231,000	301,714	(70,714)		70,700	30.6%
ProfServ-Consultants		-	-	28,000	4,325	23,675	22,000	(6,000)	
ProfServ-Building Permits		-	-	1,219,900	1,258,229	(38,329)	1,258,200	38,300	3.1%
Outside Legal Services		-	-	-	825	(825)	-	-	NA
Postage and Freight		-	-	-	19	(19)		-	NA
Telephone, Cable and Internet Service	•	-	-	1,200	1,142	58	1,100	(100)	
Lease - Building		-	-	-	-	-	43,400	43,400	NA
Lease - Copier		-	-	-	5,066	(5,066)		5,100	NA
Printing		-	-	-	1,757	(1,757)		1,800	NA
Miscellaneous Services		-	-	-	378	(378)		-	NA
Administration Fee		-	-	-	250,761	(250,761)		224,400	NA
Office Supplies		-	-	-	2,200	(2,200)	2,200	2,200	NA
Capital Improvements		-	-	-	-	-	25,000	25,000	NA
Total Expenditures	\$	-	\$ -	\$ 2,071,100	\$ 2,158,808	\$ (87,708)	\$ 2,408,400	\$ 337,300	16.3%
Change in Fund Balance	\$		\$ -	\$ -	\$ 1,872,613	\$ (1,872,613)	\$ -	\$ -	NA
Change in Fully Dalatice	Ψ		φ -	-	φ 1,012,013	ψ (1,012,013)	Ψ -	φ -	INA
Beginning Fund Balance	\$	-	\$ -	\$ -	\$ -	\$ -	\$ 1,872,613	\$ 1,872,613	NA
Ending Fund Balance	\$		\$ -	\$ -	\$ 1,872,613	\$ (1.872.613)	\$ 1,872,613	\$ 1,872,613	NA

#### **Special Revenue Fund Detail-Housing Assistance**

	F	Y 2019	F	Y 2020				FY 2021				FY 2022					
Description		Actual		Actual		Amended Budget		Forecast		Fav / (Unfav)		Budget	Incr./(Decr.) Over Budget		% Budget Incr./(Decr.)		
Revenue Interest-Investments	\$	7.540	\$	6.775	\$		\$	3,808	\$	3,808	\$	3,800	\$	3,800	NA NA		
Donations	Ф	7,549 349,608	Ф	736,863	Ф	150,000	,	3,606	*	1,067,522	Ф	300,000	Ф	150,000	100.0%		
Total Revenue	\$	357,157	\$	743,638	\$	150,000	\$1	,221,330	\$	1,071,330	\$	303,800	\$	153,800	102.5%		
Expenditures Assistance Program		3,713		10,550		138,700		3,713		134,987		282,800		144,100	103.9%		
Administration Fee		-		-		11,300		15,085		(3,785)		21,000		9,700	85.8%		
Bank Charges		24		-		-		-		-		-		-	NA		
Total Expenditures	\$	3,737	\$	10,550	\$	150,000	\$	18,798	\$	131,202	\$	303,800	\$	153,800	102.5%		
Change in Fund Balance	\$	353,420	\$	733,088	\$	-	\$1	,202,531	\$(	(1,202,531)	\$	-	\$	-	NA		
Beginning Fund Balance	\$	336,953	\$	690,373	\$1	,423,461	\$1	,423,461	\$	-	\$2	2,625,992	\$	1,202,531	84.5%		
Ending Fund Balance	\$	690,373	\$1	,423,461	\$1	,423,461	\$2	,625,992	\$(	1,202,531)	\$2	2,625,992	\$	1,202,531	84.5%		