

City of Rio Communities Council Regular Business Meeting City Council Chambers - 360 Rio Communities Blvd Rio Communities, NM 87002 Monday, July 25, 2022 6:00 PM Agenda Please silence all electronic devices.

Mayor - Joshua Ramsell Mayor Pro Tem - Margaret R. Gutjahr Council - Arthur Apodaca, Lawrence R. Gordon, Jimmie Winters

ATTENTION: We encourage you to participate in the City Council Regular Business Meeting from the comfort and safety of your own home by entering the following link: @ <u>https://www.facebook.com/riocommunities</u>

Call to Order

Pledge of Allegiance

Roll Call

Approval of Agenda

Approval of Minutes

- **1.** City Council Special Business Meeting Minutes (07/08/2022)
- 2. Minutes for the City Council Workshop & Regular Business Meeting (06/27/22 & 7/11/22)

Public Comment: The Council will take public comments in written format. These should be emailed to <u>admin@riocommunities.net</u> through 4:45 PM on Monday, July 25, 2022. These comments will be distributed to all Councilors for review. *If you wish to speak during the public comment session please signup before the meeting begins.*

> The Council will not take action or engage in discussion regarding the comments made or received, but when appropriate the matters raised may be referred to staff or others for further review. Both the public and Council will follow rules of decorum. Derogatory Comments or matters under litigation will not be allowed and any person or persons addressing the Council are liable for their own statements, not the Council. Statements are limited to a maximum of 3 minutes duration. Please give your name and where you live for the record.

Manager Report

3. a) Fire Fuels cleanup - updatesb) Compliance - updates

Action Items

- 4. Discussion, Consideration, and Decision Approval of Accounts Payable
- 5. Discussion, Consideration, and Decision Resolution 202X XX BAR #4

NOTE: THIS AGENDA IS SUBJECT TO REVISION UP TO 72 HOURS PRIOR TO THE SCHEDULED MEETING DATE AND TIME (NMSA 10-15-1 F). A COPY OF THE AGENDA MAY BE PICKED UP AT CITY HALL, 360 RIO COMMUNITIES BLVD, RIO COMMUNITIES, NM 87002. IF YOU ARE AN INDIVIDUAL WITH A DISABILITY WHO IS IN NEED OF A READER, AMPLIFIER, QUALIFIED SIGN LANGUAGE INTERPRETER OR ANY OTHER FORM OF AUXILIARY AND OR SERVICE TO ATTEND OR PARTICIPATE IN THE MEETING, PLEASE CONTACT THE MUNICIPAL CLERK AT 505-861-6803 AT LEAST ONE WEEK PRIOR TO THE MEETING OR AS SOON AS POSSIBLE.

- 6. Discussion, Consideration, and Decision Resolution 202X XX Fourth Quarter Financial Report
- 7. Discussion, Consideration, and Decision Resolution 2022 XX Imposing a Mil Levy Tax for the benefit of Public Safety
- 8. Discussion, Consideration, and Decision Consultant to Startup a Police Department
- 9. Discussion, Consideration, and Decision Resolution 2022 XX Local Government Road Fund/Municipal Arterial Road Program
- 10. Discussion, Consideration, and Decision Authorizing payment of Temporary Wildland Fire Assignments from the State
- 11. Discussion, Consideration, and Decision Resolution 202X XX FY 202X Final Budget
- 12. Discussion, Consideration, and Decision Resolution 2022 XX Dangerous property (86 Horizon Vista Blvd)

Council Discussion

Executive Session - For the purpose of Threatened/Pending litigation pursuant to NMSA 10-15-1(H)(7) – Comcast and of discussion of the purchase, addition or disposal of real property or water rights by the public body pursuant to NMSA 10-15-1(H)(8)

- Motion and roll call vote to go into close session
- Motion and roll call vote to go back into the regular business meeting session
- Welcome everyone back and statement by the Mayor: The Governing Body of the City of Rio Communities, New Mexico, hereby states that on July 25, 2022 a Closed Executive Session was held and the matters discussed were for the purpose of Threatened/Pending litigation pursuant to NMSA 10-15-1(H)(7) Comcast and for the discussion of the purchase, addition or disposal of real property or water rights by the public body pursuant to NMSA 10-15-1(H)(8)

Action Items - Consideration & Decision – Mayor recommendation regarding the purpose of Threatened/Pending litigation pursuant to NMSA 10-15-1(H)(7) – Comcast and the purchase, addition or disposal of real property or water rights by the public body

Adjourn

Council may be attending the Grand opening of the Rio Communities Public Library & Makerspace at 360 Rio Communities Blvd, Rio Communities NM starting at 10:00 am, the Economic Development Priorities Meeting held virtual in Rio Communities NM on August 1 starting 6:00, a possible quorum may be in attendance.

NOTE: THIS AGENDA IS SUBJECT TO REVISION UP TO 72 HOURS PRIOR TO THE SCHEDULED MEETING DATE AND TIME (NMSA 10-15-1 F). A COPY OF THE AGENDA MAY BE PICKED UP AT CITY HALL, 360 RIO COMMUNITIES BLVD, RIO COMMUNITIES, NM 87002. IF YOU ARE AN INDIVIDUAL WITH A DISABILITY WHO IS IN NEED OF A READER, AMPLIFIER, QUALIFIED SIGN LANGUAGE INTERPRETER OR ANY OTHER FORM OF AUXILIARY AND OR SERVICE TO ATTEND OR PARTICIPATE IN THE MEETING, PLEASE CONTACT THE MUNICIPAL CLERK AT 505-861-6803 AT LEAST ONE WEEK PRIOR TO THE MEETING OR AS SOON AS POSSIBLE.



City of Rio Communities Council Special Business Meeting City Council Chambers - VIRTUAL Rio Communities, NM 87002 Friday, July 08, 2022 6:00 PM Minutes Please silence all electronic devices.

Call to Order

 \circ $\,$ Mayor Joshua Ramsell called the special business meeting to order at 6:00 pm.

Pledge of Allegiance

• Councilor Gordon led the Pledge of Allegiance.

Roll Call

- PRESENT: Mayor Joshua Ramsell, Mayor Pro-tem Margaret R. Gutjahr, Councilor Arthur Apodaca, Councilor Lawrence Gordon, Councilor Jimmie Winters.
 - ° Present: City Manager Dr. Martin Moore, Municipal Clerk Elizabeth Adair.

Approval of Agenda

 Motion made by Councilor Winters to approve the agenda as written. Seconded by Mayor Protem Gutjahr. With a unanimous vote the agenda for the special business meeting was approved as presented.

Discussion, Consideration, and Decision – Rescinding Resolution 2022 - 12 Ban on Outdoor Burning

- Mayor Ramsell said the one and only item on the agenda is the rescinding Resolution 2022-12 ban on outdoor burning. He then said that the situation has changed and he is sure that everyone has noticed the weeds are continuing to grow and we wanted to look at rescinding this resolution and residents can go back to cleaning up their properties. He further said that we will go back to the way it was before where the County Fire Department would make that call on burn days or no burn days.
- Councilor Gutjahr asked how we would receive notice if it was a burn day or not and how would we post it.
- Clerk Adair explained the night before she gets a notification from the public and she will be posting on the big board and began a discussion.
- Mayor Ramsell said the most important thing to understand is this will not be complete open season as far as the burning it will go back to the way it is a burn day/no burn day encourage people to contact the County the Fire Department and continued with the discussion.
- Motion made by Councilor Winters to rescind resolutions 2022 12 Ban on Outdoor burning and revert to our original notification process. Seconded by Councilor Gordon. Voting Yea: Mayor Pro-tem Gutjahr, Councilor Apodaca, Councilor Gordon, Councilor Winters. With a 4-0 vote Resolution 2022 – 12 Ban on outdoor burning has been rescinding.

Adjourn

Motion made by Councilor Winters to adjourn the meeting. Seconded by Councilor Apodaca.
 With a unanimous vote the special business meeting was adjourned at 6:10 pm.

Respectfully submitted,

Elizabeth F. Adair, Municipal Clerk Date: _____ Approved: Joshua Ramsell, Mayor Margaret R. Gutjahr, Arthur Apodaca, Mayor Pro-tem/Councilor Councilor Jimmie Winters, Lawrence R. Gordon, Councilor Councilor



City of Rio Communities Council Workshop City Council Chambers - 360 Rio Communities Blvd Rio Communities, NM 87002 Monday, June 27, 2022 3:00 PM Minutes Please silence all electronic devices.

Call to Order

 \circ $\,$ Mayor Ramsell called the workshop to order at 3:01 pm.

Attendees

- PRESENT: Mayor Joshua Ramsell, Mayor Pro-tem Margaret R. Gutjahr, Councilor Arthur Apodaca, Councilor Lawrence Gordon, Councilor Jimmie Winters.
 - Present: City Manager Dr. Martin Moore, Municipal Clerk Elizabeth Adair, Accounting Specialist/CPO Angela Valadez, Finance Clerk Renee Adams, Fire Chief/Code Enforcement Director Andrew Tabet, Economic Development Consultant Ralph Mims.

Presentations: Valencia County Business Incubator: Ben Romero

- Mr. Romero began his presentation on the Valencia County Business Incubator which provides a support system for local businesses through sustainable sales, financial and operational knowledge, as well as job creation. He started by stating that (IOTA) Incubation Operations, Training & Applications was commissioned to conduct a business incubation feasibility study. He continued to explain he is hoping to bring more job opportunities and also GRT taxes, due to this being a non-profit corporation he explained they are going after US grants and are seeking funding from other agencies as well.
- Councilor Apodaca asked if there is any affiliation with Albuquerque Regional Economic Alliance.
- > Mr. Romero said we are not partnership but are seeking out partnerships around the state.
- Mr. Mims said they are in the startup state right now but will reach out to AREA, but they mainly deal with economic based businesses, and manufacturing industries.
- Mr. Romero continued with his presentation starting with the mentorship programs that help individuals work with experts in their industry as well as going over what the office space generally looks like to better asset the entrepreneurs, he proceeded to stated they will be offering team building activities and having seminars on various job opportunities. He went on to discussing what they intend on using for the funding for.
- Mr. Romero said since there opening, they have had about 32 businesses reach out to them and 7 people in their intake process as of right now.
- Mayor Ramsell stated it was a good presentation and he thinks this is very good for the community.
- Mr. Romero explained he will be open every Wednesday and they will be having there grand opening September 10th from 10am-2pm.
- > Mr. Mims asked if he could talk about the leads grant and process.
- Mr. Romero said they went to do a presentation in front of SBDC and were granted a \$25k grant. He continued by explaining that with this grant it opens so many doors for them to receive more and to be able to help the people in Valencia County.

Accounts payable report

- Finance Clerk Renee Adams went over all items over \$500; Amazon Business in the amount of \$1,010.84; Civic Plus in the amount of \$3,400; Card Services in the amount of \$550; Ralph T. Barnes in the amount of \$1,770; 4 accounts for Craig Independent Tire Co. in the amount of \$12,971.33; Waterway of NM in the amount of \$2,136.55; Artesia Fire Equipment in the amount of \$1,132.50; Lighthouse Uniforms in the amount of \$3,888.90; 6 accounts for Response Marketing in the amount of \$6,751; Amazon Business in the amount of \$1,268.87.
- Councilor Gutjahr asked what Response Marketing is.
- Finance Clerk Adams responded it is the name of the company.
- Councilor Gordon asked what the wildlife mask from Artesia are.
- Fire Chief Tabet explained it is a mask that filters out smoke and dirt while you're fighting the fire.
- Councilor Apodaca asked what is CivicPlus.
- Municipal Clerk Adair explained it is our municode agenda and business meeting builder.

ICIP Set Public Hearing Date

• Manager Dr. Moore explained that we have to move the deadline for our infrastructure capital improvement plan, being as said the state moved the deadline from September to August 19th and requested the hearing be on the 25th of July.

Economic Development Consultant contract renewal

- Manager Dr. Moore explained we have been working with Palmetto LLC with Ralph Mims and he has been gathering information and sent a spreadsheet on places he has been.
- Mr. Mims said when he first began with the consulting position no one knew where Rio Communities was. He then said we are going to be in a good position to have good materials and good activity. He continued by saying we have been getting a lot of inquiries from a lot of individuals mainly in the housing sector.
- Mayor Ramsell said we are basically updating the dates on the agreement.
- Manager Dr. Moore said yes, the dollar amount will be the same.
- Councilor Apodaca said he and Ralph attended the AREA 1.0 and it is very obvious to me how many contacts that Ralph has in the area.
- Mr. Mims said we need certain things in place before we can recruit businesses in the area.
- Mayor Ramsell said a future agenda item will be the welcome sign.

Legal Service Contract

 Manager Dr. Moore said they have had good conversations with Chris from Robles, Rael & Anaya law firm. He explained that he has talked with Procurement staff and have come up with a 6-month contract to see how things will be played out with new rates, ability to negotiate rates by submitting an RFP and will be bringing that paperwork in front of council. He continued by saying the RFP will be standard.

Ordinance 2022 - xx Personnel Policy

• Manager Dr. Moore explained there was one issue raised at the last meeting, drug and alcohol use and the cannabis that are in place with the state. He continued by stating the issues we have had was the employee assistance policy which in a standpoint is a good thing to have to

watch out for the city's business interest but also need to balance off the needs for the employees. He stated this particular ordinance doesn't reference an employee assistance plan right now but does provide an ability for them to reach out to the city. This policy lets an employee reach out to the city to apply to utilize services if employee is under the influence. He finished by explaining there are insurance programs that would help in such cases.

- Councilor Gutjahr said it was a good conversation and then said she has been in contact with some people in the County who do get refers and some who take it step by step.
- Manager Dr. Moore explained in the July 1st 2022 ordinance, this does have municipalities to provide sick leave to employees and will be coming to you next meeting to go over policies, procedures after the ordinance is in place.
- Councilor Apodaca said it will be important for us to tell an employee that might have some issues with testing for drugs and alcohol get training and how to conduct those types of interviews as we move forward.
- Manager Dr. Moore said we will be looking at Standard Operation procedures following passage of this to be able to bring them to light and share with you for review so you can understand what is being presented.
- Councilor Gutjahr said she seconds what Councilor Apodaca said due to her bringing it up when talking to council and much more important to bring up to the attorney because they can determine who does the training, procedures and signs off on the paperwork.

Law Enforcement

- Manager Dr. Moore explained some of the challenges that we have but will not get into details, but we are seeing our local retail businesses losing thousands of dollars a month in theft and burglaries. He then said there is an overtime provision in the JPA with the sheriff's office and without objection he intends to invoke this and will go to the sheriff's offices and ask them to assign individuals to overtime specifically with this problem. He finished by saying the other issues with law enforcement will be figuring out what will happen in the future for the city.
- Mayor Ramsell said one thing we may consider is looking at the budget there is some options to think about moving forward. He continued by saying we are talking about our long-term plan as a city regarding police services, law enforcement and it is going to be a big thing to tackle but thinks this will be a hard discussion as far as what they are going to do, also the other half of this issue is how does that recurring cost get funded. He finished by saying law enforcement is not a onetime expense and will have start up costs as well as reoccurring costs.
- Councilor Gutjahr asked when we are going to start having conversation with the sheriff's office for an extension for a larger timeline and what is it going to cost us and when will we sit down and layout all the information.
- Manager Dr. Moore stated a recommendation to start when the general elections is done as well as that time they will be almost done with the existing contract and can talk to the sheriff's office as well as the county manager and see about an extension. He then said the taskforce is nearing its end here in August and will be complete and after Labor Day there will be a report on the desk of every Council member and Mayor and then we will be able to tackle more public safety issues.
- Mayor Ramsell asked if its will be ready July 11th.

- Manager Dr. Moore said possibly but more leaning towards the second meeting in July due to having GRT revenues come in since one business did close, July will give us a better look on how the revenues play out.
- Councilor Gutjahr asked about having a special workshop just on this topic. She then said she understands about the GRTs but isn't sure about the political side and really wants to know if what they are doing is a solid plan and began a discussion on dates.
- Manager Dr. Moore said we do have our regular meeting on the 11th and agrees with Councilor Gutjahr on having a special workshop only on this topic.
- Municipal Clerk Adair said since 2 council members will be gone, they cannot pass the resolution for ICIP.
- Manager Dr. Moore said he strongly recommends having the discussion on law enforcement before the public hearing for ICIP.
- Mayor Ramsell asked if the public hearing can be moved and a special meeting on the 26th.
- Councilor Gordon said he won't be back till the 28th.
- Manager Dr. Moore suggested the public hearing on August 1st.
- Municipal Clerk Adair said they need to have the meeting before August 19th and continued the discussion.
- Mayor Ramsell suggested July 12th for the special workshop.
- Councilor Apodaca said those days will work for him.

Public Comment

No public comments

Manager Report

- a) Event Updates (Summer Youth programs, Grand Opening Library/Maker Space July 30th, Grand Opening of VCBI August 20th, Health Fair October 21st)
 - Manager Dr. Moore began discussion on the summer youth program, starts up again the week of July 11 what they have been told is they may have more children signed up for the seconded session, and explained the optimist will be having their LEGO robotics camp also in July. Grand opening for the library/maker space is July 30th and working to improve and clean the library as well as learning what kinds of set ups works and do not work as well. He continued by saying the business incubator grand opening is now on September 10th at 10am and on October 21st there will be a health fair now that we are out of COVID plus this gives the Fire Department some time to prepare.
 - Councilor Gutjahr said the big thing we also have is public works who can help set up and take things down as well.
 - Mr. Mims said there are 3 ribbon cuttings coming up in July starting with the secondhand store, Dollar General and Longbow Diner. He said due to not having a chamber of commerce the city is not supposed to do groundbreaking for anti-donation location but did find out the Moose Lodge can sponsor. He then asked the Mayor and Council for dates to coordinate with businesses to have a quorum.

b) NMML Policy Committee reports

• Manager Dr. Moore explained his area of the NMML policy committee they are pushing for finds to be taken out to add a pool and talked to DFA so they can provide to smaller

communities like ours some funds to help administer grants and set that as high priority. He continued by saying they are in talks about striping the local share state GRT so we must stay vigilant on this to make sure they do not strip it.

- Municipal Clerk Adair explained her area which was time limit for municipalities in a class A county to act in annexation petitions, as of right now they can petition the annexation board and bypass the city if they wish to annex and they're trying to regulate this. She continued by saying they are trying to bypass this due to not giving the city or county time and as of right now it is only a 60-day time frame so they want to extend this to a 90 day time frame to prepare for an annexation. She stated the concern is the grants for the libraries which is whole dollar amounts, they will not happen this year but in 2024, and also, the high priority they were also looking at was back to work which states after retirement you must wait 12 months before returning so they want to reduce the time frame.
- Manager Dr. Moore said one concern coming from the environment department was helping communities that are recovering from the wildfires as well as discussions on resolutions even though we do not have a resolution as of yet.
- Councilor Gutjahr said who the invites will be and also the Los Lunas librarian and State librarian will be invited as well as Kristen Gamboa she was interested in the makerspace, this led into a discussion.
- Municipal Clerk Adair said her and they Assistant to the City Manager have been working on designs for the invitations and planning on sending them out by the 11th.
- Mr. Mims explained they have formulated a supermarket letter which states the government body of Rio Communities is interested in attracting supermarkets and would like the council to look it over and sign it.

Council General Discussion & Future Agenda Items

- Councilor Gutjahr had no report.
- Councilor Gordon had no report.
- Councilor Winters had no report.
- Councilor Apodaca said he attended the first VALEO meeting last month as well as a few members but the comment that Mayor Noblin from Belen had made was about the topic of discussion on law enforcement because it is a big concern with all municipalities throughout Valencia County.
- Mayor Ramsell had no report.

Adjourn

Respectfully submitted,

Elizabeth F. Adair, Municipal Clerk (Transcribed by Cheyenne Sullivan, Assistant Clerk)

Date:	

Approved:

Joshua Ramsell, Mayor

Margaret R. Gutjahr, Mayor Pro-tem/Councilor

Lawrence R. Gordon, Councilor

Arthur Apodaca,

Councilor

Jimmie Winters, Councilor



City of Rio Communities Council Regular Business Meeting City Council Chambers - 360 Rio Communities Blvd Rio Communities, NM 87002 Monday, June 27, 2022 6:00 PM Minutes Please silence all electronic devices.

Call to Order

• Mayor Ramsell called the Regular Business Meeting to order at 6:01 pm.

Pledge of Allegiance

• Councilor Apodaca led the Pledge of Allegiance.

Roll Call

- PRESENT: Mayor Joshua Ramsell, Mayor Pro-tem Margaret R. Gutjahr, Councilor Arthur Apodaca, Councilor Lawrence Gordon, Councilor Jimmie Winters.
 - Present: City Manager Martin Moore, Municipal Clerk Elizabeth Adair, Fire Chief/Code Enforcement Director Andrew Tabet, Valencia County News-Bulletin Editor Clara Garcia, Economic Development Consultant Ralph Mims.

Approval of Agenda

 Motion made by Councilor Winters to approve the agenda as written. Seconded by Councilor Gordon. With a unanimous vote the agenda for the Regular Business meeting was approved as presented.

Approval of Minutes for the City Council Budget Hearing Minutes (04/18/2022) and Minutes for the City Council Workshop & Regular Business Meeting (6/13/2022)

Motion made by Mayor Pro-tem Gutjahr to approve city council budget hearing minutes of 4/18/2022 & the minutes for city council workshop and regular business meeting of 6/13/2022. Seconded by Councilor Winters. Voting Yea: Mayor Pro-tem Gutjahr, Councilor Apodaca, Councilor Gordon, Councilor Winters. With a 4-0 vote the minutes for the budget hearing held on April 18, 2022 and the City Council workshop and regular business meeting held on June 13, 2022 were approved as written.

Public Hearing

- Motion and roll call vote to recess Regular Business Meeting session and to go into Public Hearing
 - Motion made by Mayor Pro-tem Gutjahr with a roll call vote to recess the regular business meeting and go into the public hearing. Seconded by Councilor Winters. Voting Yea: Mayor Pro-tem Gutjahr, Councilor Apodaca, Councilor Gordon, Councilor Winters. With a 4-0 vote the regular business meeting was recess and went into a public hearing at 6:06 pm.
- Consideration of For the purpose of Ordinance 2022 Personnel Policy Manual
 - Mayor Ramsell asked if there was anyone signed up for the public hear or wishes to suit.
 - No one wish to speak.
 - Fire Chief Tabet said on the fire side, Personally Mayor and Council this is a good step forward.

Motion and roll call vote to go back into Regular Business Meeting session

 Motion made by Councilor Gordon with a roll call vote to go back into the regular business meeting session. Seconded by Councilor Apodaca. Voting Yea: Mayor Pro-tem Gutjahr, Councilor Apodaca, Councilor Gordon, Councilor Winters. With a 4-0 vote Council went back into the regular business meeting session at 6:07 pm.

Ordinance 2022 - XX Personnel Policy Manual

 Motion made by Mayor Pro-tem Gutjahr to approve the Ordinance 2022-82 personnel policy. Seconded by Councilor Gordon. Voting Yea: Mayor Pro-tem Gutjahr, Councilor Apodaca, Councilor Gordon, Councilor Winters. With a 4-0 vote Ordinance 2022-82 was passed, approved, and signed.

Public Comment

No public comments.

Manager Report

- a) Event Updates (Summer Youth programs, Grand Opening Library/Maker Space July 30th, Grand Opening of VCBI August 20th, Health Fair October 21st)
 - Manager Dr. Moore explained, the summer youth program is last week for the 1st session, and then starting up July 11 is their 2nd session, starting July 11 the next 3 weeks will be the optimist lego robotics camp. He said on July 30th is the grand opening starting at 10:00 am. Valencia County Incubators will be having their grand opening on September 10th at 10am, in addition the month of July there will be some ribbon cuttings and will be adding them to the agendas as possible quorums and thank the local non-profit organizations here in town who are helping to sponsor this.

b) NMML Policy Committee reports

- Manager Dr. Moore explained the NMML Policy committee will be looking at fire relief and fire resolution together for the resolution committee meeting in August. He continued by saying he is trying to have the legislator rerun the legislation so they can help us with grant administration.
- Manager Dr. Moore explained Assistant Chief Greg Gallegos and Kaylee Don have passed their EMT basic coursework and they're waiting for their test dates for national registry and licensing.

Approval of Accounts Payable

 Motion made by Councilor Winters to approve the bills as presented. Seconded by Councilor Gordon. Voting Yea: Mayor Pro-tem Gutjahr, Councilor Apodaca, Councilor Gordon, Councilor Winters. With a 4-0 vote Council approved accounts payable to be paid.

ICIP Set Public Hearing Date

- Manager Dr. Moore stated that the date is for August 2nd, 2022, at 6:00 pm.
- Motion made by Councilor Apodaca to accept the date for ICIP public hearing for August 2nd, 2022. Seconded by Councilor Gordon. Voting Yea: Mayor Pro-tem Gutjahr, Councilor Apodaca, Councilor Gordon, Councilor Winters. With a 4-0 vote the public hearing was set for August 2, 2022 at 6:00 pm.

Economic Development Consultant contract renewal

- Manager Dr. Moore explained the contract with Palmetto LLC and explained it will extend from July 1, 2022 June 30, 2023
- Councilor Gutjahr asked for the correct dollar amount due to the contract saying \$55k and Manager Dr. Moore saying \$60k.
- Manager Dr. Moore apologized and said it was \$55k instead of \$60k
- Motion made by Councilor Gordon to renew the contract with Palmetto LLC for another year. Seconded by Councilor Winters. Voting Yea: Mayor Pro-tem Gutjahr, Councilor Apodaca, Councilor Gordon, Councilor Winters. With a 4-0 vote the contract between the City of Rio Communities and Palmetto LLC, was approved.

Legal Service Contract

- Mayor Ramsell stated that this will be a 6-month extension at the new rates running July 1st
 2022 until December 31st 2022 in the meantime our procurement office would be working zone and RFP in the direction of Dr. Moore.
- Councilor Gutjahr said they will have been with us for 10 years and have been very pleased with their service.
- Councilor Winters said they have been a very accommodating group and look forward to working with them in the next bit.
- Motion made by Mayor Pro-tem Gutjahr to approve the legal service contract as stated. Seconded by Councilor Apodaca. Voting Yea: Mayor Pro-tem Gutjahr, Councilor Apodaca, Councilor Gordon, Councilor Winters. With a 4-0 vote the contract for legal services was approved.

Council Discussion

- Councilor Apodaca explained he handed out some information on the AREA meeting he went to last Friday and it was very informative.
- Councilor Gutjahr said we are resurrecting the health fair on October 21st. She then stated that if we can put on our electronic sign that fireworks are banned due to seeing other municipalities having them up as well.
- · Councilor Gordon had no report.
- Councilor Winters said that we have moved from the dead brown, tan tumbleweed to the very fast-growing green tumbleweed.
- Mayor Ramsell had no report.

Executive Session - For the purpose of the purchase, addition or disposal of real property or water rights by the public body pursuant to NMSA 10-15-1(H)(8)

- Motion and roll call vote to go into close session
 - Motion made by Mayor Pro-tem Gutjahr with a roll call for to go into close session for the purpose of the purchase, addition or disposal of real property or water rights by the public body pursuant to NMSA 10-15-1(H)(8), Seconded by Councilor Winters. Voting Yea: Mayor Pro-tem Gutjahr, Councilor Apodaca, Councilor Gordon, Councilor Winters. Council went into closed session at 6:26 pm.
- Motion and roll call vote to go back into the regular business meeting session
 - Motion made by Mayor Pro-tem Gutjahr with a roll call vote to go back into the regular business meeting session. Seconded by Councilor Gordon. Voting Yea: Mayor Pro-tem

Gutjahr, Councilor Apodaca, Councilor Gordon, Councilor Winters. With a 4-0 vote the regular business meeting session was resumed at 7:25 pm.

- Welcome everyone back and statement by the Mayor
 - Mayor Ramsell said that the Governing Body of the City of Rio Communities, New Mexico, hereby states that on June 27, 2022 a Closed Executive Session was held and the matters discussed were for the discussion of the purchase, addition or disposal of real property or water rights by the public body pursuant to NMSA 10-15-1(H)(8)

Action Items - Consideration & Decision – Mayor recommendation regarding the purchase, addition or disposal of real property or water rights by the public body

• Mayor Ramsell stated there are no actions taken.

Adjourn

• Motion made by Councilor Winters to adjourn. Seconded by Councilor Apodaca. With a unanimous vote the City Council regular business meeting was adjourned at 7:28 pm.

Respectfully submitted,

Elizabeth F. Adair, Municipal Clerk (Transcribed by Cheyenne Sullivan, Assistant Clerk)

Date:

Approved:

Joshua Ramsell, Mayor

Margaret R. Gutjahr, Mayor Pro-tem/Councilor Arthur Apodaca, Councilor

Lawrence R. Gordon,	
Councilor	

Jimmie Winters, Councilor



City of Rio Communities Council Workshop City Council Chambers - 360 Rio Communities Blvd Rio Communities, NM 87002 Monday, July 11, 2022 3:00 PM Minutes Please silence all electronic devices.

Call to Order

• Mayor Ramsell called the City Council regular Workshop to order at 3:07 pm.

Attendees

- PRESENT: Mayor Joshua Ramsell, Mayor Pro-tem Margaret R. Gutjahr, Councilor Arthur Apodaca, Councilor Lawrence Gordon, Councilor Jimmie Winters.
- City Manager Dr. Martin Moore, Municipal Clerk Elizabeth Adair, Finance Officer Stephanie Finch, Finance Clerk Renee Adams, Fire Chief/Code Enforcement Director Andrew Tabet, Economic Development Consultant Ralph Mims.

Presentations: Valencia Regional Emergency Communications Center (VRECC) - Tommy Sanchez

Tabled

Accounts payable report

- Finance Clerk Adams went over all accounts payable over \$500.00; Sharp in the amount of \$515.70; PNM in the amount of \$766.91; 3 accounts for Robles, Rael and Anaya in the amount of \$7,099.65; Sharp in the amount of \$950; Airgas USA LLC in the amount of \$6,468.73, 411
 Equipment LLC in the amount of \$11,673.56; 2 accounts for Code 3 Services in the amount of \$6,996.55; PNM in the amount of \$1,254.57; Garcia & Sons in the amount for \$4,800; H&E
 Equipment in the amount of \$2,227.67.
- Councilor Gutjahr asked where is the bank vault.
- Finance Officer Finch explained it is in the storage closet and it has all the very important paperwork for the city.
- Councilor Gutjahr asked about the attorney fees and was seeing if the payments was for 3 separate months.
- Finance Officer Finch broke down each of the payments and explained what they were for.
- Councilor Apodaca asked if the 411 Equipment charge is this high normally.
- Fire Chief Tabet said every time they get a new vehicle the price will be high to service them.
- Councilor Gordon asked why are 2 of the PNM charges so high.
- Finance Officer Finch explained those charges are for both fire departments.

Sick Leave Start-up

• Manager Dr. Moore said he has been talking with the department heads and also with staff and then said we are requesting an additional bank of 8 hours of sick leave for full-time and 4 hours for part-time employees.

Infrastructure Capital Improvement Plan (ICIP)

Manager Dr. Moore began a discussion on the summary of the ICIP and started to state they
made a list for council to go over and decipher what they would like to add, remove etc. He
continued to say, staff and himself will then get together and work on Capital improvement
Plan with various information that Municipal Clerk Adair provides. He continued by stating the
deadline has moved to August 19th and do to this we are starting early. He stated the state
requires 5 years and he calls it a canned program due to every government entity deals with
this program. He continued to go through the first page of the ICIP. Please see agenda packet.

- Councilor Gordon asked when this is submitted to the State do they pick and choose who they would like to cover.
- Manager Dr. Moore explained this is simply a statement to the state that we are pursuing funding for these projects as in some cases they would want us to be more specific.
- Councilor Gutjahr explained when you look through here it has to say design, plan and construct, it is a 3-step product to be able to move forward. She then asked when is says funded to date, is that all we have put into City Hall.
- Municipal Clerk Adair explained that the previous funding has been closed out and this right now is open.
- Councilor Gutjahr asked about the funding for streetlights.
- Manager Dr. Moore said we have a grant from our previous year, and this led into a discussion.
- Municipal Clerk Adair started to explain the process.
- Councilor Gutjahr then said we haven't begun the work.
- Manager Dr. Moore then said it was under another type of capital improvement.
- Finance Officer Finch explained the process of the grant agreements and the ICIP and how it was already funded, and we did not have the ICIP in hand when we did the grant agreement.
- Municipal Clerk Adair said the agreement was for last year's summary and the new paperwork will say 2024-2028.
- Manager Dr. Moore said it makes sense on what Finance Officer Finch had mentioned about the grant agreements because the state had froze the grants and as soon as they became unfrozen we started to receive grants
- Finance Officer Finch said we don't ever account for it unless we have a signed grant agreement.
- Councilor Apodaca asked about how the titles of each page coincide with each other.
- Municipal Clerk Adair explained when you go into the form, they are very in-depth and had to put each project into a place where it best fits.
- Manager Dr. Moore stated council does not have to limit the number of requests as other cities have asked up to 40 at a time. He then said there will be 12 areas that were funded as well as projects funded from the legislature. He asked Council to decide on either keeping the list of priorities they have now or if they would like to change it.
- Councilor Gutjahr asked if they would like a decision now or next meeting.
- Municipal Clerk Adair said its preferable now and next meeting they would have the paperwork ready to go.
- Manager Dr. Moore said if they need time to look it over then next meeting is fine, but the one thing that's not listed is law enforcement as well as there is a grant for code enforcement for dangerous building or a nuisance abatement.
- Municipal Clerk Adair said if it is not on the ICIP then it will not get funded.
- Councilor Winters said just before the legislatures meet, we will get calls from the legislators asking what do we really want.
- Councilor Gutjahr said we have gone through years where they asked us to give 4them something very doable and have been looking at \$30k projects or even \$50k projects but then this last time we asked for a larger amount they were very uncomfortable with that and had us step back and told us to look at stages we wanted to start with. She continued by saying since we are having our law enforcement workshop, she thinks it will influence things faster and asked if she can have a few days to think this over.

- Mayor Ramsell said if council can turn it in to Manager Dr. Moore so he can see which are the 3 main points to look over.
- Municipal Clerk Adair said since we are having a hearing in August and getting the paperwork to you next week there isn't a vote at this time that's when we ask for the resolution. She continued by saying this helps give more time to discuss what they would like the 3 topics to be.
- Manager Dr. Moore requested to only give him the comments on this and do not discuss this with each other we don't want to run into a quorum issue.
- Councilor Winters asked when the deadline is.
- Mayor Ramsell said that Wednesday would be the deadline.

Street Signs

- Manager Dr. Moore explained that we are compiling a list of addition lights but will be more than the initial \$500 discussed and asked are you comfortable for us to come back in the next budget meeting to ask for about \$10k-\$15k
- Mayor Ramsell said do you think \$10k \$15k would be enough or we could possibly say up to \$30.
- Manager Dr. Moore said we do not know but that would certainly be better.
- Mayor Ramsell said he would rather have additional funds not needed instead of having to come back multiple times.
- Mr. Mims asked about bringing in some welcome signs but then asked Dr. Moore if that is a different conversation.
- Manager Dr. Moore recommended that as a different conversation.
- Councilor Gordon asked how many street signs are missing.
- Public Works Director Reeves said several dozen.
- Mayor Ramsell said the hard part is when the bad winds hit the signs go missing, mainly the street name signs are gone.
- Mr. Mims asked is the welcome signs into a different funding source.
- Manager Dr. Moore said this would be on a different source which would fall under economic development.
- Mr. Mims said we can get 5 welcome signs and have a fantastic design.
- Public Works Director Reeves said we would have to deal with DOT for the size.
- Mayor Ramsell asked if this would be on the next agenda.
- Manager Dr. Moore said yes it would be.
- Municipal Clerk Adair asked if we could possibly put some street signs under the ICIP public safety equipment when asking for funding.
- Manager Dr. Moore said if they want high dollar signs then he recommends this.
- Public Works Director Reeves said we do have speed radars that we have had for about 3 years that need to be put up. He continued to explain which signs he has in inventory and with talking to the Fire Chief he would like to get illegal dumbing signs as well. He finished by saying with funding they need about \$30k-\$35k to get the projects they need done.
- Councilor Gutjahr asked about the 3 speed signs that we have.
- Manager Dr. Moore said yes that is correct.
- Public Works Director Reeves said there is one out, but it needs to be maintained.
- Councilor Gutjahr said so one needs to be fixed.
- Manager Dr. Moore said all the computer components were stolen out of it.

Mock Economic Development Survey

- Manager Dr. Moore explained that our economic development consultant needs a practice control group for a survey.
- Mr. Mims explained the survey is a marketing tool to determine what kind of businesses the
 residents would like to see in Rio Communities. He continued by saying we aren't just looking at
 our area we are also looking at our trade areas as well, these are the business that the
 community wants as well as we need to be proactive and let retailers know that this is what we
 want in our community.
- Manager Dr. Moore said this will let us know how each of you are really feeling about the process.
- Mr. Mims said the survey is really great to have retailors understand what the community would like.
- Councilor Apodaca asked if Mr. Mims still has corporate contacts from his history with working for Los Lunas.
- Mr. Mims said yes, he does.

Public Comment

• No public comments.

Manager Report

a) LEDA Retail Ordinance

- Manager Dr. Moore explained what has happened a LEDA ordinance has been drafted that incorporates the language for retail and is up to date.
- Mr. Mims said the LEDA ordinance is another carrot we can use to attract retail to our community, and this can be funding we can attract a supermarket or a grocery store.
- Councilor Apodaca said during our Economic Development taskforce meeting one of the areas we talked about is if we attract one business then many will follow but getting a supermarket is the key and continued the discussion.
- Mr. Mims said exactly and doing a LEDA ordinance can improve the community.
- Manager Dr. Moore explained on this particular ordinance will replace the previous amendment with our current LEDA ordinance. He then said arts and culture types of things are also included in LEDA now.

b) Public Safety Task Force updates, c) Economic Development Task Force updates

- Manager Dr. Moore explained they are both moving along and both committees are about 1 to 2 meetings to being finished and will be bringing the information to council.
- Councilor Gordon asked if he was able to get in contact with the Sheriff's Department.
- Manager Dr. Moore said yes, he talked to undersheriff Jeff Noah and was giving assurance someone would be here next meeting.

Council General Discussion & Future Agenda Items

- · Councilor Winters had no report.
- Councilor Gordon had no report.
- Councilor Gutjahr asked how are things going regarding getting books up into the library shelves.
- Manager Dr. Moore explained we have had a few members from the library board come in and help, as well as the Assistant to the City Manager Amy is working on bringing some books down after getting in contact with the Friends of the Library from Los Lunas.

- Councilor Gutjahr said it was brought up awhile ago about needing up to date books but was told about Amazon having a program that the library will add what books they are looking for and citizens may buy the book for the library to have on the shelves even though the city cannot take donations.
- Manager Dr. Moore said we have not formally pursued this yet but will get with the Assistant to the Manager to find out more.
- Mayor Ramsell had no report.
- Councilor Apodaca stated he knows about the summer program but was there something pertaining the robotics camps going on as well.
- Municipal Clerk Adair said yes robotics camp was from today till Thursday.
- Manager Dr. Moore explained that the robotics is a success from hearing a grandmother talking amongst her grandchildren. He also stated there is a COVID protocol they are following as well to ensure public safety.

Adjourn

• The City Council Regular Workshop was adjourned at 4:09 pm.

Respectfully submitted,

Elizabeth F. Adair, Municipal Clerk (Transcribed by Cheyenne Sullivan, Assistant Clerk)

Date:

Approved:

Joshua Ramsell, Mayor

Margaret R. Gutjahr, Mayor Pro-tem/Councilor

Arthur Apodaca, Councilor

Lawrence R. Gordon, Councilor Jimmie Winters, Councilor



City of Rio Communities Council Regular Business Meeting City Council Chambers - 360 Rio Communities Blvd Rio Communities, NM 87002 Monday, July 11, 2022 6:00 PM Minutes Please silence all electronic devices.

Call to Order

 \circ $\,$ Mayor Ramsell called the City Council Regular Business meeting to order at 6:01 pm.

Pledge of Allegiance

• Councilor Gordon led the Pledge of Allegiance.

Roll Call

- PRESENT: Mayor Joshua Ramsell, Mayor Pro-tem Margaret R. Gutjahr, Councilor Arthur Apodaca, Councilor Lawrence Gordon, Councilor Jimmie Winters.
 - Present: City Manager Dr. Martin Moore, Municipal Clerk Elizabeth Adair, Valencia County News-Bulletin Editor Clara Garcia, Economic Development Consultant Ralph Mims.

Approval of Agenda

 Motion made by Councilor Winters to approve the agenda as written. Seconded by Councilor Gordon. With a unanimous vote the agenda for the regular business meeting was approved as presented.

Approval of Minutes City Council Special Business Meeting Minutes (05/31/2022)

 Motion made by Mayor Pro-tem Gutjahr to approve the city council special business minutes of 5/31/2022. Seconded by Councilor Apodaca. With a unanimous vote the minutes for the special business meeting of May 31, 2022 was approved as written.

Public Comment

Mayor Ramsell read the public comments from Tommy Westmorland as stated "I asked the City Manager Dr. Moore to replace streetlights in every corner especially on Hillandale and Horner as well as Goodman and Horner. I believe this has been discussed in the last few years. We have folks who refuse to put numbers on their mailboxes, and since many have curbing have then put it in white lettering on the curb for 911 purposes. As for businesses I would like to see a Whataburger where the artillery eyesore is. Then folks in Belen will come see us a bunch. The first Whataburger in Los Lunas is going to make a fortune. Let's get on before they do. Where is our park."

Manager Report

- a) LEDA Retail Ordinance b) Public Safety Task Force updates c) Economic Development Task Force updates
 - Manager Dr. Moore explained that they have received a rough draft for the LEDA Retail Ordinance which includes arts and culture. He then said he encourages council to look it over and if they agree then he will proceed with a 14-day review as well as whatever changes he needs to do for it.
 - Manager Dr. Moore said we have been fortunate with the rains as the drainage systems have been able to contain but we are keeping a very close eye on it. He then said in reference to the public task force we are close to wrapping up and our goal is to be done by Labor Day so the US Council can review it and hopefully we will get strategic plans related to those in place.

- Manager Dr. Moore said he has been meeting with the P&Z and they are working on the comprehensive plan going through and seeing what goals and objectives they need to keep or get rid of.
- Manager Dr. Moore said we are looking at recommendations coming at the next meeting in relationship to potholes, streets, streetlights. He then said this Friday the Albuquerque Regional Economic Alliance (AREA) is doing a retreat and at the request of the Economic Development Consultant would like to have Councilor Apodaca be a part of this.
- Mayor Ramsell said he thinks this is an amazing opportunity and he has been seeing them more and more on social media and this is a great place to start.
- Councilor Apodaca said he thinks since they are representing 4 counties now it makes a big difference and thinks the city can benefit greatly
- Councilor Winters asked if the State Economic Development reviewed the LEDA Plan.
- Manager Dr. Moore said no not yet.
- Councilor Winters said I highly recommend it because if they don't like it they will not use it.

Municipal Court Department

Court Clerk Adair gave the department report. See agenda packet for report.

Approval of Accounts Payable

- Councilor Gutjahr explained these are on the website if anyone had questions as well as you will see some description stating attorney's fees with the new rate included. She also stated the command vehicle was on the list as well.
- Motion made by Councilor Winters to approve accounts payable as presented at the workshop this afternoon. Seconded by Councilor Gordon. Voting Yea: Mayor Pro-tem Gutjahr, Councilor Apodaca, Councilor Gordon, Councilor Winters. With a 4-0 vote accounts payable was approved for payment.

Sick Leave Start-up

- Mayor Ramsell said we did discuss at the workshop starting staff off with 8 hours and then from this point on it will be accumulating hours every pay period.
- Manager Dr. Moore said point of information that for part-time employees it would be half the amount.
- Motion made by Mayor Pro-tem Gutjahr to approve the sick leave start-up as stated. Seconded by Councilor Apodaca.

Voting Yea: Mayor Pro-tem Gutjahr, Councilor Apodaca, Councilor Gordon, Councilor Winters

Council Discussion

· Council had no reports at this time.

Executive Session - For the purpose of the purchase, addition or disposal of real property or water rights by the public body pursuant to NMSA 10-15-1(H)(8)

Motion and roll call vote to go into close session

 Motion made by Mayor Pro-tem Gutjahr with a roll call vote to go into executive session for the purpose of the purchase, addition or disposal of real property or water rights by the public body pursuant to NMSA 10-15-1(H)(8), Seconded by Councilor Winters. Voting Yea: Mayor Pro-tem Gutjahr, Councilor Apodaca, Councilor Gordon, Councilor Winters. Council went into a closed session at 6:17 pm.

Motion and roll call vote to go back into the regular business meeting session

 Motion made by Mayor Pro-tem Gutjahr with a roll call vote to go back into the regular business meeting session, Seconded by Councilor Gordon. Voting Yea: Mayor Pro-tem Gutjahr, Councilor Apodaca, Councilor Gordon, Councilor Winters. With a 4-0 vote the regular business meeting session was resumed at 7:09 pm.

Welcome everyone back and statement by the Mayor

 Mayor Ramsell said that the Governing Body of the City of Rio Communities, New Mexico, hereby states that on July 11, 2022 a Closed Executive Session was held and the matters discussed were for the discussion of the purchase, addition or disposal of real property or water rights by the public body pursuant to NMSA 10-15-1(H)(8).

Action Items - Consideration & Decision – Mayor recommendation regarding the purchase, addition or disposal of real property or water rights by the public body

• Mayor Ramsell stated there are no recommendations or decision at this time.

Adjourn

• Motion made by Councilor Winters to adjourn. Seconded by Councilor Apodaca. With a unanimous vote the City Council regular business meeting was adjourned at 7:10 pm.

Respectfully submitted,

Elizabeth F. Adair, Municipal Clerk (Transcribed by Cheyenne Sullivan, Assistant Clerk)

Date:

Approved:

Joshua Ramsell, Mayor

Margaret R. Gutjahr, Mayor Pro-tem/Councilor Arthur Apodaca, Councilor

Lawrence R. Gordon, Councilor Jimmie Winters, Councilor



Rio Communities, NM

Accounts Payable Approval

By Fund

Vendor Name	Payable Number	Post Date	Description (Item)	Account Number	Amoun
Fund: 11000 - General Operating	g Fund				
Department: 1009 - Munici					
New Mexico Municipal Judges A.		07/20/2022	Holly Chavez - Annual Dues	11000-1009-57150	150.00
New Mexico Municipal Court Cl	. INV0003412	07/20/2022	Annual Dues - Elizabeth Adair	11000-1009-57150	60.00
			Departn	nent 1009 - Municipal Court Total:	210.00
Department: 2001 - Manag					
NM City Management Assoc.	INV0003404	07/20/2022	Martin Moore - Annual Dues	11000-2001-57150	492.85 492.85
			L	Department 2001 - Manager Total:	492.03
Department: 2002 - Genera		07/00/0000			
Tyler Technologies	025-388333	07/20/2022	Training	11000-2002-57050	113.60
TLC Plumbing & Utility Commer		07/20/2022	Yearly Hvac Main City 12 RTUs	11000-2002-55999	1,305.64
Rentokil North America Inc.	24755469	07/20/2022	CH Pest Control	11000-2002-55030	163.42
Wells Fargo Financial Leasing	5020879173	07/20/2022	Dell Server Lease	11000-2002-57130	2,497.73
Home Depot	695174912	07/20/2022	CH Supplies	11000-2002-54010	62.38
Woodlands Hardware	9719/1	07/20/2022	CH Supplies	11000-2002-54060	34.64
Woodlands Hardware	e89460/1	07/20/2022	CH Supplies	11000-2002-54060	10.86
Card Service Center	INV0003397	07/20/2022	Flags, US, State and POW	11000-2002-56999	145.96
NM Water Service Company	INV0003406	07/20/2022	CH Water	11000-2002-57173	253.14
WEX Bank	INV0003414	07/20/2022	Admin Fees	11000-2002-57999	427.98
NM Municipal League	l23 dues 079	07/20/2022	Annual ML Dues for Membersh	ip 11000-2002-57150	1,075.00
Sharp Electronics Corporation	sh508753	07/20/2022	Finance Copier Lease	11000-2002-57130	155.19
Wells Fargo Financial Leasing	1000255559	07/21/2022	CH Copier Lease	11000-2002-57130	701.19
Sharp Electronics Corporation	sh510927	07/21/2022	Finance Copier Lease	11000-2002-57130	155.02
			Department 20	02 - General Administration Total:	7,101.75
Department: 2004 - Finance	/Budget/Accounting				
Card Service Center	556	07/20/2022	Keys made for finance Departm	n 11000-2004-54999	8.42
Card Service Center	INV0003395	07/20/2022	Mifi Internet Box	11000-2004-56999	67.68
NM Municipal Clerks & Finance	INV0003410	07/20/2022	Stephanie Finch Membership	11000-2004-57150	60.00
NM Municipal Clerks & Finance	INV0003410	07/20/2022	Renee Adams Membership	11000-2004-57150	60.00
NM Government Finance Office.	.INV0003413	07/20/2022	Renee Adams - Annual Membe	r11000-2004-57150	50.00
NM Government Finance Office.	.INV0003413	07/20/2022	Stephanie Finch - Annual Mem.	11000-2004-57150	50.00
NM Government Finance Office.	.INV0003413	07/20/2022	Angela Valadez - Annual Memb	11000-2004-57150	50.00
			Department 2004 - F	inance/Budget/Accounting Total:	346.10
Department: 2008 - Munici	oal Clerk				
NM Municipal Clerks & Finance	INV0003410	07/20/2022	Elizabeth Adair Membership	11000-2008-57150	60.00
NM Municipal Clerks & Finance	INV0003410	07/20/2022	Angela Valadez Membership	11000-2008-57150	60.00
			Departr	ment 2008 - Municipal Clerk Total:	120.00
Department: 2012 - Plannin	g & Zoning				
NM League of Zoning Officials	INV0003409	07/20/2022	Thomas Scroggins - Annual Me.	11000-2012-57150	35.00
			Departme	nt 2012 - Planning & Zoning Total:	35.00
Department: 2014 - Econon	nic Development				
HDR Engineering, Inc.	1200445440	07/20/2022	Economic Development Techni	11000-2014-55030	292.00
UKUU Creative	289	07/20/2022	Website/Social Media Reference		161.81
		- , -, -	·	I4 - Economic Development Total:	453.81
Department: 4004 - Library					
Card Service Center	INV0003396	07/20/2022	invitation grandopening of libra	a 11000-4004-57090	94.17
			5 1 5	Department 4004 - Library Total:	94.17
Department: 5101 - Public V	Vorks				
Woodlands Hardware	007776/1	07/20/2022	PW Supplies	11000-5101-56999	31.96
Card Service Center	1118484	07/20/2022	Fuel for Rental Equipment	11000-5101-56120	542.56
H&E Equipment	9664215	07/20/2022	Equipment Rental clean up fire		102.78

Accounts Payable Approval Repo	ort				ltem 4.
Vendor Name	Payable Number	Post Date	Description (Item)	Account Number	Amoun
H&E Equipment	96646459	07/20/2022	Rental Equipment Clean up fire	11000-5101-57130	391.9
Ralph T. Barnes	INV0003402	07/20/2022	Casual skilled Contract worker	11000-5101-55999	975.0
WEX Bank	INV0003414	07/20/2022	PW Fuel	11000-5101-56120	418.4
Rio Communities Service Station	09267	07/21/2022	Vehicle repairs and oil changes -	11000-5101-54040	49.5
Rio Communities Service Station	3949	07/21/2022	Vehicle repairs and oil changes -		239.4
Card Service Center	INV0003417	07/21/2022	Blue Def For Vehicle	11000-5101-56121	53.0
		- , , -		tment 5101 - Public Works Total:	7,425.0
			Fund 11000) - General Operating Fund Total:	16,278.7
Fund: 20100 - Corrections					
Department: 0001 - No Dep	artment				
Administrative Office of the Cou.	.INV0003416	07/21/2022	June Monthly Fee	20100-0001-21040	12.0
Municipal Court Judicial Educat	INV0003418	07/21/2022	June Monthly fee	20100-0001-21045	6.0
			Departm	ent 0001 - No Department Total:	18.0
				Fund 20100 - Corrections Total:	18.0
Fund: 20200 - Environmental					
Department: 5009 - Environ	mental				
Universal Waste Systems, Inc.	110874	07/20/2022	Clean Up Day	20200-5009-55999	363.8
			Departr	nent 5009 - Environmental Total:	363.8
			Fu	and 20200 - Environmental Total:	363.8
Fund: 20900 - Fire Protection					
Department: 3002 - Fire Pro	tection				
ABC Door Company	10278100	07/20/2022	Glass for Bay door	20900-3002-53030	428.8
Card Service Center	1122297	07/20/2022	Fuel for Fire Department	20900-3002-56120	559.9
Sharp Electronics Corporation	113408363	07/20/2022	Smart Board for Fire Admin Offi.	20900-3002-58020	40.0
Sharp Electronics Corporation	13408365	07/20/2022	Smart Board for Fire Admin Offi.	20900-3002-58020	677.0
TLC Plumbing & Utility Commer		07/20/2022	Yearly Hvac Main. 6 Units Fire		676.9
Amazon Business	1gr7-tyvf-myfj	07/20/2022	ID Badge Holders	20900-3002-56020	505.9
Napa Auto Parts	462405	07/20/2022	Auto Supplies for Fire Dept	20900-3002-54040	2.4
Card Service Center	INV0003399	07/20/2022	Fuel for vehicles	20900-3002-56120	54.0
Century Link	INV0003403	07/20/2022	Telephone Services Fire Depart.	. 20900-3002-57160	177.0
Comcast Business	INV0003405	07/20/2022	FD Telecommunications	20900-3002-57160	260.0
NM Water Service Company	INV0003407	07/20/2022	FD Water	20900-3002-57173	79.1
New Mexico Fire Chiefs Associat.		07/20/2022	RGEFD - Annual Membership	20900-3002-57150	100.0
WEX Bank	INV0003411	07/20/2022	FD Fuel	20900-3002-56120	1,395.5
WEX Bank	INV0003414 INV0003414	07/20/2022	FD - Vehicle Lubricants/Fluids	20900-3002-56120	1,555.5
UniqueFleet, LLC.	INV0003419	07/21/2022	PM '17 Ford Transit	20900-3002-54040	2,351.2
			-	nent 3002 - Fire Protection Total:	7,318.3
			FL	Ind 20900 - Fire Protection Total:	7,318.3
Fund: 29500 - Bill Brown - Parks	-	1			
Department: 2002 - Genera					
Valencia Soil & Water Conservat.	.INV0003415	07/21/2022	Ford Holland Tractor/Brush Hog		9,000.0
			Department 200	2 - General Administration Total: 	9,000.0
			Fund 29500 - Bill Brown - Parks & R	ec/Public Works Donation Total:	9,000.0
Fund: 29700 - County EMS GRT					
Department: 2002 - General		07/20/2022			
WEX Bank	INV0003414	07/20/2022	EMS Fuel	29700-2002-56120	324.8
			Department 200	2 - General Administration Total: 	324.8
			Fun	d 29700 - County EMS GRT Total:	324.8
Fund: 30300 - State Legislative A					
Department: 2002 - General HDR Engineering, Inc.	I Administration 1200431078	07/20/2022	Task 5 - Streetlight Safety Plan	30300-2002-55020	1,653.0
HDR Engineering, Inc.	1200431078	07/20/2022	Task 1 - Project Administration		2,228.5
	12007010/0	01/20/2022	-	2 - General Administration Total:	3,881.5
			•	_	
			Fund 30300 - State Legisla	tive Appropriation Project Total:	3,881.5

6

Ρ

Г

Accounts Payable Approval Report

Accounts Payable Approval Kep	port				
Vendor Name	Payable Number	Post Date	Description (Item)	Account Number	Amount
Fund: 39900 - Other Capital Pro	ojects				
Department: 2002 - Genera	al Administration				
Card Service Center	09239	07/20/2022	2 TV's for Conference Room	39900-2002-58020	1,447.06
HDR Engineering, Inc.	1200431078	07/20/2022	NM GRT	39900-2002-55030	305.67
Sharp Electronics Corporation	13408367	07/20/2022	75" Smart Board - Conference	R 39900-2002-58020	380.00
Sharp Electronics Corporation	13408463	07/20/2022	75" Smart Board - Conference	R 39900-2002-58020	677.00
NM Kitchen Supply LLC	alb2314788	07/20/2022	CH Kitchen Sinks/Tables	39900-2002-58020	1,318.38
Card Service Center	INV0003417	07/21/2022	(2) Tv Mounts	39900-2002-58020	103.42
			Department 20	02 - General Administration Total:	4,231.53

Fund 39900 - Other Capital Projects Total: 4,231.53

Grand Total: 41,416.78

Item 4.

6

F

Report Summary

Fund Summary

Fund	Expense Amount
11000 - General Operating Fund	16,278.72
20100 - Corrections	18.00
20200 - Environmental	363.80
20900 - Fire Protection	7,318.35
29500 - Bill Brown - Parks & Rec/Public Works Donation	9,000.00
29700 - County EMS GRT	324.88
30300 - State Legislative Appropriation Project	3,881.50
39900 - Other Capital Projects	4,231.53
Grand Total:	41,416.78

Account Summary

Account Summary					
Account Number	Account Name	Expense Amount			
11000-1009-57150	Subscriptions & Dues	210.00			
11000-2001-57150	Subscriptions & Dues	492.85			
11000-2002-54010	Maintenance & Repairs	62.38			
11000-2002-54060	Maintenance Supplies	45.50			
11000-2002-55030	Contract - Professional Se	163.42			
11000-2002-55999	Contract - Other Services	1,305.64			
11000-2002-56999	Supplies - Other	145.96			
11000-2002-57050	Employee Training	113.60			
11000-2002-57130	Rent of Equipment/Machi	3,509.13			
11000-2002-57150	Subscriptions & Dues	1,075.00			
11000-2002-57173	Utilities - Water	253.14			
11000-2002-57999	Other Operating Costs	427.98			
11000-2004-54999	Other Maintenance	8.42			
11000-2004-56999	Supplies - Other	67.68			
11000-2004-57150	Subscriptions & Dues	270.00			
11000-2008-57150	Subscriptions & Dues	120.00			
11000-2012-57150	Subscriptions & Dues	35.00			
11000-2014-55030	Contract - Professional Se	292.00			
11000-2014-55999	Contract - Other Services	161.81			
11000-4004-57090	Printing/Publishing/Advert	94.17			
11000-5101-54040	Maintenance & Repairs	289.00			
11000-5101-55999	Contract - Other Services	975.00			
11000-5101-56120	Supplies - Vehicle Fuel	960.96			
11000-5101-56121	Supplies - Vehicle Lubrica	53.08			
11000-5101-56999	Supplies - Other	31.96			
11000-5101-57130	Rent of Equipment/Machi	5,115.04			
20100-0001-21040	Admin Office of Courts Pa	12.00			
20100-0001-21045	Judicial Education Payable	6.00			
20200-5009-55999	Contract - Other Services	363.80			
20900-3002-53030	Travel - Employees	428.81			
20900-3002-54040	Maintenance & Repairs	2,353.66			
20900-3002-55999	Contract - Other Services	676.92			
20900-3002-56020	Supplies - General Office	505.99			
20900-3002-56120	Supplies - Vehicle Fuel	2,009.48			
20900-3002-56121	Supplies - Vehicle Lubrica	10.31			
20900-3002-57150	Subscriptions & Dues	100.00			
20900-3002-57160	Telecommunications	437.08			
20900-3002-57173	Utilities - Water	79.10			
20900-3002-58020	Equipment & Machinery	717.00			
29500-2002-58020	Equipment & Machinery	9,000.00			
29700-2002-56120	Supplies - Vehicle Fuel	324.88			
30300-2002-55030	Contract - Professional Se	3,881.50			
39900-2002-55030	Contract - Professional Se	305.67			
39900-2002-58020	Equipment & Machinery	3,925.86			

6

Account Summary

Account Number	Account Name	Expense Amount
39900-2002-58020	Equipment & Machinery	
	Grand Total:	41,416.78

Project Account Summary

Project Account Key		Expense Amount	
None		41,416.78	
	Grand Total:	41,416.78	

6

F

Authorization Signatures

MAYOR & COUNCILORS

JOSHUA RAMSELL, MAYOR

MARGARET "PEGGY" GUTJAHR, MAYOR PRO-TEM

LAWRENCE GORDON, COUNCILOR

ARTHUR APODACA, COUNCILOR

JIM WINTERS, COUNCILOR

ATTEST:

ELIZABETH "LISA" ADAIR, MUNICIPAL CLERK

6

STATE OF NEW MEXICO CITY OF RIO COMMUNITIES RESOLUTION 2022 – (04)

ANNUAL BUDGET AMENDMENT #04 (FISCAL YEAR ENDING JUNE 30, 2022)

- WHEREAS, the Governing Board in and for the City of Rio Communities, State of New Mexico has developed a budget for fiscal year 2022, and
- WHEREAS, said budget was developed upon need and through cooperation with all user departments, elected officials, and other department supervisors, and
- WHEREAS, the official meetings for the review of said documents were duly advertised in compliance with the State Open Meetings Act, and

THEREFORE, BE IT HEREBY RESOLVED that the Governing Body of the City of Rio Communities, State of New Mexico hereby approves the following adjustments attached herein.

PASSED, APPROVED AND ADOPTED THIS 25 DAY OF JULY 2022 BY THE GOVERNING BODY OF THE CITY OF RIO COMMUNITIES, NEW MEXICO.

City c	of Rio Communities Governing Body	
	Joshua Ramsell, Mayor	
Margaret R. Gutjahr, Mayor Pro-tem / Councilor	Arthur Apodaca, Councilor	
Lawrence R. Gordon, Councilor ATTEST	Jimmie Winters Councilor	

ltem 5. Budget Adjustment R

Adjustment Detail Packet: GLPKT00908 - FY 2021-2022 BAR #4

al	zio Comm	
Ì		Intes
{ €		3
	111	1
-	In Louiser C	

Rio Communities, NM

Adjustment Number Budget Code BA0000022 FY 2021-2022 Final Budget

Description FY 2021-2022 BAR #4 Adjustment Date 6/30/2022

ccount Numbe		Account Name Travel - Elected Officials	Adjustment Description Increase Travel for Elected Officials	Before 500.00	Adjustment 775.00	Aft 1,275.0
une: 1000-1001-570	775.00	Employee Training	Increase for Employee Training	500.00	330.00	830.
une:	330.00	F 7/2 5				
<u>1000-2001-510</u> une:	11,620.00	Salaries - Full-Time Positions	Increase for City Manager Raise	87,125.00	11,620.00	98,745.0
<u>1000-2001-520</u> une:	280.00	FICA - Regular	Increase for City Manager Raise	5,555.00	280.00	5,835.0
1000-2001-520	<u>)11</u>	FICA - Medicare	Increase for City Manager Raise	1,300.00	65.00	1,365.0
une: <u>1000-2001-520</u>	65.00	Retirement	Increase for City Manager Raise	6,670.00	685.00	7,355.0
une: 1000-2001-520	685.00	Health and Medical Premiums	Increase for Asst. to City Manager	15,216.00	3,400.00	18,616.0
une:	3,400.00				-,	
<u>1000-2001-520</u> une:	7.00	Life Insurance Premiums	Increase for Asst. to City Manager	55.00	7.00	62.
<u>1000-2001-520</u> une:	155.00	Dental Insurance Premiums	Increase for Asst. to City Manager	935.00	155.00	1,090.
1000-2001-520	060	Vision Insurance Medical Premi	Increase for Asst. to City Manager	165.00	25.00	190.0
une: <u>1000-2001-521</u>	25.00 . <u>20</u>	Workers' Compensation (Self Ins	Increase for Asst. to City Manager	550.00	100.00	650.0
une: 1000-2001-571	100.00	Telecommunications	Increase for Asst. to City Manager	720.00	1,100.00	1,820.0
une:	1,100.00	relecommunications	increase for Asst. to city manager	720.00	1,100.00	1,820.
<u>1000-3004-559</u> une:	<u>99</u> 550.00	Contract - Other Services	Increase for Animal Control	17,000.00	550.00	17,550.0
<u>1000-5104-550</u> une:	11,150.00	Contract - Professional Services	Pothole Repair/Engineering	0.00	11,150.00	11,150.0
0200-5009-550	<u>)30</u>	Contract - Professional Services	Increase for Asbestos Testing	0.00	1,165.05	1,165.
une: 0200-5009-559	1,165.05 199	Contract - Other Services	Increase for Dumpster Clean-Ups	10,000.00	680.00	10,680.0
une: 9500-0001-460	680.00	Contributions/Donations	Increase Money Recieved - Bill Brown	-330,855.76	-560.00	-331,415.
une:	-560.00					, -
<u>9600-0001-478</u> une:	-10,450.00	Local - Grants from Counties to	Fire Excise GRT	-35,000.00	-10,450.00	-45,450.0
9600-3002-510		Salaries - Term Position	Fire Stipends - Last FY Paid Current FY	27,000.00	13,075.00	40,075.0
une:	13,075.00					
9700-0001-478	<u>800</u>	Local - Grants from Counties to	EMS GRT Received	-120,000.00	-40,800.00	-160,800.0

Budget Adjustment Register

ltem 5. Packet: GLPKT00908 - FY 2021

Budget Code Summary

4

Budget	Budget Description	Account	Account Description	Before	Adjustment	After
2021-2022 FINAL	FY 2021-2022 Final Budget	<u>11000-1001-53010</u>	Travel - Elected Officials	500.00	775.00	1,275.00
		<u>11000-1001-57050</u>	Employee Training	500.00	330.00	830.00
		<u>11000-2001-51020</u>	Salaries - Full-Time Positions	87,125.00	11,620.00	98,745.00
		<u>11000-2001-52010</u>	FICA - Regular	5,555.00	280.00	5,835.00
		<u>11000-2001-52011</u>	FICA - Medicare	1,300.00	65.00	1,365.00
		<u>11000-2001-52020</u>	Retirement	6,670.00	685.00	7,355.00
		<u>11000-2001-52030</u>	Health and Medical Premiums	15,216.00	3,400.00	18,616.00
		<u>11000-2001-52040</u>	Life Insurance Premiums	55.00	7.00	62.00
		<u>11000-2001-52050</u>	Dental Insurance Premiums	935.00	155.00	1,090.00
		<u>11000-2001-52060</u>	Vision Insurance Medical Premiums	165.00	25.00	190.00
		<u>11000-2001-52120</u>	Workers' Compensation (Self Insure	550.00	100.00	650.00
		<u>11000-2001-57160</u>	Telecommunications	720.00	1,100.00	1,820.00
		<u>11000-3004-55999</u>	Contract - Other Services	17,000.00	550.00	17,550.00
		<u>11000-5104-55030</u>	Contract - Professional Services	0.00	11,150.00	11,150.00
		<u>20200-5009-55030</u>	Contract - Professional Services	0.00	1,165.05	1,165.05
		<u>20200-5009-55999</u>	Contract - Other Services	10,000.00	680.00	10,680.00
		<u>29500-0001-46010</u>	Contributions/Donations	-330,855.76	-560.00	-331,415.76
		<u>29600-0001-47800</u>	Local - Grants from Counties to Mun	-35,000.00	-10,450.00	-45,450.00
		<u>29600-3002-51030</u>	Salaries - Term Position	27,000.00	13,075.00	40,075.00
		29700-0001-47800	Local - Grants from Counties to Mun	-120,000.00	-40,800.00	-160,800.00
			2021-2022 FINAL Total:	-312,564.76	-6,647.95	-319,212.71

Grand Total:

-312,564.76

-6,647.95

-319,212.71

7/19/2022 10:59:32 AM

F

Fund Summary

4

Fund		Before	Adjustment	After
Budget Code:2021-2022 FIN	IAL - FY 2021-2022 Final Budget Fiscal: 2021-	2022		
11000		136,291.00	30,242.00	166,533.00
20200		10,000.00	1,845.05	11,845.05
29500		-330,855.76	-560.00	-331,415.76
29600		-8,000.00	2,625.00	-5,375.00
29700		-120,000.00	-40,800.00	-160,800.00
	Budget Code 2021-2022 FINAL Total:	-312,564.76	-6,647.95	-319,212.71
	Grand Total:	-312,564.76	-6,647.95	-319,212.71

3

F

STATE OF NEW MEXICO CITY OF RIO COMMUNITIES RESOLUTION 2022 – (17)

2022 FINAL QUARTER FINANCIAL REPORT YEAR ENDING JUNE 30, 2022

- WHEREAS, the Governing Board in and for the City of Rio Communities, State of New Mexico has developed a budget for fiscal year 2021 2022; and
- WHEREAS, the final quarterly report has been reviewed and approved to ensure the accuracy of the beginning balances used on the FY 2022 budget; and
- **WHEREAS,** it is hereby certified that the contents in this report are true and correct to the best of our knowledge and that this report depicts all funds for fiscal year 2022.
- NOW THEREFORE, BE IT HEREBY RESOLVED that the governing body of the City of Rio Communities, State of New Mexico hereby approves the final quarterly report for FY 2022 hereinafter described as Attachment "A" and respectfully requests approval from the Local Government Division of the Department of Finance and Administration.

PASSED, APPROVED AND ADOPTED THIS 25th DAY OF JULY 2022 BY THE GOVERNING BODY OF THE CITY OF RIO COMMUNITIES, NEW MEXICO.

City of Rio Communities Governing Body

Joshua Ramsell, Mayor

Margaret R. Gutjahr, Mayor Pro-tem/Councilor

Arthur Apodaca, Councilor

Lawrence R. Gordon, Councilor

Jimmie Winters, Councilor

ATTEST:

Elizabeth F. Adair, Municipal Clerk

State of New Mexico Local Government Budget Management System (LGBMS)

Report Recap - Fiscal Year 2021-2022 - Rio Communities (City) - FY2022 Q4

Printed from LGBMS on 2022-07-19 10:17:45

Fund	Cash	Investments	Revenues	Transfers	Expenditures	Adjustments	Balance	Reserves	Adjusted Balance
11000 General Operating Fund	2,180,064.00	0.00	1,565,899.41	-120,253.11	1,244,087.49	2,834.43	2,384,457.24	103,673.96	2,280,783.28
20100 Corrections	6,684.00	0.00	508.00	0.00	0.00	-81.00	7,111.00	0.00	7,111.00
20200 Environmental	22,021.00	0.00	10,860.00	0.00	11,836.89	-0.97	21,043.14	0.00	21,043.14
20600 Emergency Medical Services	7,782.00	0.00	0.00	0.00	5,739.88	-0.01	2,042.11	0.00	2,042.11
20900 Fire Protection	117,315.00	0.00	285,047.90	-55,537.00	335,722.62	-0.93	11,102.35	0.00	11,102.35
21100 Law Enforcement Protection	17,215.00	0.00	20,000.00	0.00	37,214.64	-0.36	0.00	0.00	0.00
21600 Municipal Street	29,901.00	0.00	26,219.20	0.00	34,790.58	-0.67	21,328.95	0.00	21,328.95
26000 American Rescue Plan Act	0.00	0.00	561,096.50	0.00	0.00	0.00	561,096.50	0.00	561,096.50
29900 Other Special Revenue	210,765.00	0.00	539,164.08	0.00	247,747.45	-2,835.29	499,346.34	0.00	499,346.34
30300 State Legislative Appropriation Project	0.00	0.00	595,986.86	-3,831.17	592,155.69	0.00	0.00	0.00	0.00
30400 Road/Street Projects	0.00	0.00	205,492.99	43,974.96	249,467.95	0.00	0.00	0.00	0.00
39900 Other Capital Projects	0.00	0.00	300,000.00	80,109.32	380,109.32	0.00	0.00	0.00	0.00
40400 NMFA Loan Debt Service	18.00	0.00	75.12	55,537.00	55,574.76	-0.38	54.98	0.00	54.98
Totals	2,591,765.00	0.00	4,110,350.06	0.00	3,194,447.27	-85.18	3,507,582.61	103,673.96	3,403,908.65

State of New Mexico Local Government Budget Management System (LGBMS)

Year-to-Date Actuals - Fiscal Year 2021-2022 - FY2022 Q4 Rio Communities (City) - Entity Detail Report Sorted by Fund and Department

Printed from LGBMS on 2022-07-19 10:19:53

11000 General Operating Fund

10000 Assets

10000 / 100010							
0001 No Department							
10100 Cash Assets		Original	Adjustments	Adjusted	YTD	Balance	% Realized
10101 Unrestricted Cash		2,180,064.00	0.00	2,180,064.00	2,180,064.00	0.00	100.00
10103 Investments		0.00	0.00	0.00	0.00	0.00	nan
10104 State Required Reserve		90,765.17	27,887.50	118,652.67	103,673.96	14,978.71	87.38
10105 Locally Imposed Reserve		730,010.00	0.00	730,010.00	0.00	730,010.00	0.00
	10100 Totals	3,000,839.17	27,887.50	3,028,726.67	2,283,737.96	744,988.71	75.40
12000 Receivables		Original	Adjustments	Adjusted	YTD	Balance	% Realized
12001 Receivables		0.00	0.00	0.00	2,834.43	(2,834.43)	inf
	12000 Totals	0.00	0.00	0.00	2,834.43	(2,834.43)	inf
	0001 Totals	3,000,839.17	27,887.50	3,028,726.67	2,286,572.39	742,154.28	75.50
	10000 Assets Totals	3,000,839.17	27,887.50	3,028,726.67	2,286,572.39	742,154.28	75.50
40000 Revenues							
0001 No Department							
41000 Taxes Local Effort		Original	Adjustments	Adjusted	YTD	Balance	% Realized
41100 Franchise Tax		185,000.00	0.00	185,000.00	198,422.09	(13,422.09)	107.26
41250 Gross Receipts Tax - Munici	ipal Local Option General	206,000.00	94,000.00	300,000.00	316,591.21	(16,591.21)	105.53
41251 Gross Receipts Tax - Munici	ipal Infrastructure	21,744.00	0.00	21,744.00	21,444.00	300.00	98.62
41259 CMP - Compensating Tax		0.00	2,100.00	2,100.00	1,762.78	337.22	83.94
41260 ITG - Interstate Telecom Gro	oss Receipts	0.00	315.00	315.00	328.85	(13.85)	104.40
41500 Property Tax - Current		234,179.00	0.00	234,179.00	235,273.81	(1,094.81)	100.47
41510 Property Tax - Prior Year		4,000.00	4,000.00	8,000.00	8,251.59	(251.59)	103.14
	41000 Totals	650,923.00	100,415.00	751,338.00	782,074.33	(30,736.33)	104.09
42000 Taxes State Shared		Original	Adjustments	Adjusted	YTD	Balance	% Realized
42401 GRT Shared - Municipal Equ	uivalent Distribution	206,000.00	86,500.00	292,500.00	305,216.08	(12,716.08)	104.35
42600 Motor Vehicle Excise Tax		22,400.00	0.00	22,400.00	19,210.74	3,189.26	85.76
42900 Other State Shared Taxes		17,120.00	30,000.00	47,120.00	17,120.50	29,999.50	36.33
	42000 Totals	245,520.00	116,500.00	362,020.00	341,547.32	20,472.68	94.34
43000 Licenses and Permits		Original	Adjustments	Adjusted	YTD	Balance	% Realized
43100 Animal Licenses		500.00	0.00	500.00	140.00	360.00	28.00
43300 Building Permit		2,500.00	0.00	2,500.00	1,125.00	1,375.00	45.00
43400 Business Licenses/Registrat	tion	3,000.00	0.00	3,000.00	0.00	3,000.00	0.00
43800 Zoning Permits		150.00	300.00	450.00	225.00	225.00	50.00
43900 Other Licenses and Permits		6,500.00	0.00	6,500.00	1,201.00	5,299.00	18.48
	43000 Totals	12,650.00	300.00	12,950.00	2,691.00	10,259.00	20.78
44000 Charges for Services		Original	Adjustments	Adjusted	YTD	Balance	% Realized
44030 Animal Pound Fees		0.00	500.00	500.00	225.00	275.00	45.00
	44000 Totals	0.00	500.00	500.00	225.00	275.00	45.00
45000 Fines & Forfeits		Original	Adjustments	Adjusted	YTD	Balance	% Realized
45020 Court Fines		1,200.00	0.00	1,200.00	456.00	744.00	38.00
	45000 Totals	1,200.00	0.00	1,200.00	456.00	744.00	38.00
46000 Miscellaneous Revenues		Original	Adjustments	Adjusted	YTD	Balance	% Realized
46020 Insurance Recoveries		0.00	33,130.00	33,130.00	33,129.62	0.38	100.00

46030 Interest Income	0.00	1,500.00	1,500.00	2,090.42	(590.42)	Item 6.
46060 Reimbursements/Refunds	0.00	4,250.00	4,250.00	8,070.38	(3,820.38)	109.09
46091 Sale of Fixed Assets	0.00	0.00	0.00	6,060.35	(6,060.35)	inf
46099 Sales - Other	0.00	0.00	0.00	5.00	(5.00)	inf
46900 Miscellaneous - Other	0.00	81,500.00	81,500.00	0.00	81,500.00	0.00
46000 Totals	0.00	120,380.00	120,380.00	49,355.77	71,024.23	41.00
47000 Intergovernmental Grants (Distributions)	Original	Adjustments	Adjusted	YTD	Balance	% Realized
47140 Small Cities Assistance (TRD)	175,000.00	210,911.00	385,911.00	385,910.68	0.32	100.00
47398 Other State Distributions (operational)	6,000.00	0.00	6,000.00	3,639.31	2,360.69	60.66
47000 Totals	181,000.00	210,911.00	391,911.00	389,549.99	2,361.01	99.40
0001 Totals	1,091,293.00	549,006.00	1,640,299.00	1,565,899.41	74,399.59	95.46
40000 Revenues Totals	1,091,293.00	549,006.00	1,640,299.00	1,565,899.41	74,399.59	95.46
50000 Expenditures						
1001 Governing Body	Ontaria al	A	Adheritad	VTD	Delever	0/ Deelined
53000 Travel Costs	Original	Adjustments	Adjusted	YTD	Balance	% Realized
53010 Travel - Elected Officials	500.00	0.00	500.00	1,269.20	(769.20)	253.84
53000 Totals	500.00	0.00	500.00	1,269.20 XTD	(769.20) Belence	253.84
56000 Supplies 56020 Supplies - General Office	Original 0.00	Adjustments	Adjusted	YTD	Balance 92.70	% Realized 62.92
56020 Supplies - General Office	0.00 0.00	250.00 250.00	250.00 250.00	157.30 157.30	92.70 92.70	62.92 62.92
57000 Operating Costs		Adjustments	Adjusted	YTD	Balance	% Realized
57050 Employee Training	Original 500.00	0.00	500.00	830.00	(330.00)	166.00
57999 Other Operating Costs	250.00	1,900.00	2,150.00	1,898.14	251.86	88.29
57999 Other Operating Costs	750.00	1,900.00	2,150.00 2,650.00	2,728.14	(78.14)	102.95
1001 Totals	1,250.00	2,150.00	3,400.00	4,154.64	(754.64)	102.95
1009 Municipal Court	1,230.00	2,150.00	3,400.00	4,134.04	(734.04)	122.20
51000 Salary & Wages (FTE required)	Original	Adjustments	Adjusted	YTD	Balance	% Realized
51010 Salaries - Elected Officials	3,600.00	0.00	3.600.00	3,600.00	0.00	100.00
51030 Salaries - Term Position	150.00	0.00	150.00	0.00	150.00	0.00
51040 Salaries - Part-Time Positions	4,000.00	0.00	4,000.00	2,143.26	1,856.74	53.58
51050 Salaries - Temporary Positions	1,000.00	0.00	1,000.00	0.00	1,000.00	0.00
51000 Totals	8,750.00	0.00	8,750.00	5,743.26	3,006.74	65.64
52000 Employee Benefits	Original	Adjustments	Adjusted	0,740.20 YTD	Balance	% Realized
52010 FICA - Regular	550.00	0.00	550.00	357.90	192.10	65.07
52011 FICA - Medicare	135.00	0.00	135.00	83.70	51.30	62.00
52020 Retirement	306.00	0.00	306.00	150.98	155.02	49.34
52090 Unemployment Compensation	110.00	0.00	110.00	7.24	102.76	6.58
52110 Workers' Compensation Employer's Fee	20.00	0.00	20.00	0.46	19.54	2.30
52120 Workers' Compensation (Self Insured)	150.00	0.00	150.00	0.00	150.00	0.00
52000 Totals	1,271.00	0.00	1,271.00	600.28	670.72	47.23
53000 Travel Costs	Original	Adjustments	Adjusted	YTD	Balance	% Realized
53010 Travel - Elected Officials	500.00	0.00	500.00	370.86	129.14	74.17
53030 Travel - Employees	500.00	0.00	500.00	334.12	165.88	66.82
53000 Totals	1,000.00	0.00	1,000.00	704.98	295.02	70.50
56000 Supplies	Original	Adjustments	Adjusted	YTD	Balance	% Realized
56010 Software	1,878.00	0.00	1,878.00	0.00	1,878.00	0.00
56020 Supplies - General Office	500.00	0.00	500.00	289.07	210.93	57.81
56040 Supplies - Furniture/Fixtures/Equipment (Non-Capital)	1,000.00	0.00	1,000.00	1,235.51	(235.51)	123.55
56000 Totals	3,378.00	0.00	3,378.00	1,524.58	1,853.42	45.13
57000 Operating Costs	Original	Adjustments	Adjusted	YTD	Balance	% Realized
57050 Employee Training	1,500.00	6,500.00	8,000.00	6,368.79	1,631.21	79.61
57080 Postage	150.00	0.00	150.00	111.48	38.52	74.32
57150 Subscriptions & Dues	300.00	0.00	300.00	285.00	15.00	95.00

57999 Other Operating Costs		500.00	0.00	500.00	0.00	500.00	Item 6.
	57000 Totals	2,450.00	6,500.00	8,950.00	6,765.27	2,184.73	70.09
	1009 Totals	16,849.00	6,500.00	23,349.00	15,338.37	8,010.63	65.69
2001 Manager							
51000 Salary & Wages (FTE required)		Original	Adjustments	Adjusted	YTD	Balance	% Realized
51020 Salaries - Full-Time Positions		87,125.00	0.00	87,125.00	98,737.81	(11,612.81)	113.33
51900 Salaries - Other Wages		2,400.00	0.00	2,400.00	0.00	2,400.00	0.00
	51000 Totals	89,525.00	0.00	89,525.00	98,737.81	(9,212.81)	110.29
52000 Employee Benefits		Original	Adjustments	Adjusted	YTD	Balance	% Realized
52010 FICA - Regular		5,555.00	0.00	5,555.00	5,826.87	(271.87)	104.89
52011 FICA - Medicare		1,300.00	0.00	1,300.00	1,362.72	(62.72)	104.82
52020 Retirement		6,670.00	0.00	6,670.00	7,351.23	(681.23)	110.21
52030 Health and Medical Premiums		15,216.00	0.00	15,216.00	18,594.78	(3,378.78)	122.21
52040 Life Insurance Premiums		55.00	0.00	55.00	61.88	(6.88)	112.51
52050 Dental Insurance Premiums		935.00	0.00	935.00	1,085.56	(150.56)	116.10
52060 Vision Insurance Medical Premiums		165.00	0.00	165.00	186.48	(21.48)	113.02
52090 Unemployment Compensation		550.00	0.00	550.00	56.07	493.93	10.19
52110 Workers' Compensation Employer's Fee	e	10.00	0.00	10.00	11.50	(1.50)	115.00
52120 Workers' Compensation (Self Insured)		550.00	0.00	550.00	644.00	(94.00)	117.09
	52000 Totals	31,006.00	0.00	31,006.00	35,181.09	(4,175.09)	113.47
53000 Travel Costs		Original	Adjustments	Adjusted	YTD	Balance	% Realized
53030 Travel - Employees		1,000.00	0.00	1,000.00	605.77	394.23	60.58
	53000 Totals	1,000.00	0.00	1,000.00	605.77	394.23	60.58
54000 Purchased Property Services		Original	Adjustments	Adjusted	YTD	Balance	% Realized
54040 Maintenance & Repairs - Vehicles		0.00	0.00	0.00	155.00	(155.00)	inf
54999 Other Maintenance		0.00	0.00	0.00	0.00	0.00	nan
	54000 Totals	0.00	0.00	0.00	155.00	(155.00)	inf
56000 Supplies		Original	Adjustments	Adjusted	YTD	Balance	% Realized
56010 Software		0.00	0.00	0.00	28.84	(28.84)	inf
56020 Supplies - General Office		250.00	0.00	250.00	159.62	90.38	63.85
56040 Supplies - Furniture/Fixtures/Equipment	t (Non-Capital)	500.00	0.00	500.00	444.29	55.71	88.86
56120 Supplies - Vehicle Fuel		0.00	0.00	0.00	132.70	(132.70)	inf
	56000 Totals	750.00	0.00	750.00	765.45	(15.45)	102.06
57000 Operating Costs		Original	Adjustments	Adjusted	YTD	Balance	% Realized
57050 Employee Training		1,000.00	0.00	1,000.00	530.00	470.00	53.00
57090 Printing/Publishing/Advertising		0.00	0.00	0.00	102.83	(102.83)	inf
57150 Subscriptions & Dues		1,200.00	0.00	1,200.00	1,132.62	67.38	94.39
57160 Telecommunications		720.00	0.00	720.00	1,788.66	(1,068.66)	248.43
57999 Other Operating Costs		225.00	0.00	225.00	0.00	225.00	0.00
	57000 Totals	3,145.00	0.00	3,145.00	3,554.11	(409.11)	113.01
	2001 Totals	125,426.00	0.00	125,426.00	138,999.23	(13,573.23)	110.82
2002 General Administration							
54000 Purchased Property Services		Original	Adjustments	Adjusted	YTD	Balance	% Realized
54010 Maintenance & Repairs - Building/Struc	ture	5,000.00	7,000.00	12,000.00	10,990.25	1,009.75	91.59
54020 Maintenance & Repairs - Contracts		10,000.00	0.00	10,000.00	0.00	10,000.00	0.00
54030 Maintenance & Repairs - Grounds/Road	dwavs	0.00	0.00	0.00	600.00	(600.00)	inf
54050 Maintenance & Repair - Furniture/Fixtur	•	0.00	5,500.00	5,500.00	0.00	5,500.00	0.00
54060 Maintenance Supplies		100.00	600.00	700.00	352.76	347.24	50.39
54999 Other Maintenance		500.00	0.00	500.00	0.00	500.00	0.00
	54000 Totals	15,600.00	13,100.00	28,700.00	11,943.01	16,756.99	41.61
55000 Contractual Services		Original	Adjustments	Adjusted	YTD	Balance	% Realized
55010 Contract - Audit		22,088.00	0.00	22,088.00	22,087.41	0.59	100.00
55020 Contract - Attorney Fees		32,000.00	10,000.00	42,000.00	49,512.38	(7,512.38)	117.89
		,000.00	,	,	,	(1,0.2.00)	

55030 Contract - Professional Services		15,000.00	0.00	15,000.00	8,225.85	6,774.15	Item 6.
55999 Contract - Other Services		10,000.00	8,000.00	18,000.00	19,055.53	(1,055.53)	103.00
	55000 Totals	79,088.00	18,000.00	97,088.00	98,881.17	(1,793.17)	101.85
56000 Supplies		Original	Adjustments	Adjusted	YTD	Balance	% Realized
56010 Software		35,000.00	0.00	35,000.00	47,796.63	(12,796.63)	136.56
56020 Supplies - General Office	(Nan Capital)	1,000.00	0.00	1,000.00	3,294.68	(2,294.68)	329.47
56040 Supplies - Furniture/Fixtures/Equipment	(Non-Capital)	2,000.00	0.00	2,000.00	9,074.34	(7,074.34)	453.72
56999 Supplies - Other	56000 Totals	5,000.00	0.00	5,000.00	3,114.07	1,885.93	62.28
57000 Operating Costs	56000 Totais	43,000.00	0.00	43,000.00	63,279.72 YTD	(20,279.72) Balance	147.16 % Realized
57050 Employee Training		Original 0.00	Adjustments 500.00	Adjusted 500.00	488.28	11.72	% Realized 97.66
			0.00				49.23
57070 Insurance - General Liability/Property		10,000.00		10,000.00	4,923.29	5,076.71 151.24	49.23 94.78
57080 Postage		400.00 1.000.00	2,500.00	2,900.00 7,000.00	2,748.76 8,057.67		94.78 115.11
57090 Printing/Publishing/Advertising 57130 Rent of Equipment/Machinery		,	6,000.00	,	,	(1,057.67)	
		35,000.00 0.00	0.00 0.00	35,000.00 0.00	32,903.62	2,096.38 (1,340.58)	94.01
57140 Rent of Land/Building					1,340.58	()	inf
57150 Subscriptions & Dues		1,500.00	3,000.00	4,500.00	4,070.40	429.60	90.45
57160 Telecommunications		6,000.00	0.00	6,000.00	9,472.10	(3,472.10)	157.87
57170 Utilities - Electricity		5,000.00	0.00	5,000.00	6,297.40	(1,297.40)	125.95
57171 Utilities - Natural Gas		3,500.00	8,250.00	11,750.00	8,173.92	3,576.08	69.57
57173 Utilities - Water		3,500.00	0.00	3,500.00	3,809.20	(309.20)	108.83
57800 GRT Administrative Fee		0.00	10,000.00	10,000.00	10,257.29	(257.29)	102.57
57999 Other Operating Costs		0.00	0.00	0.00	(270.56)	270.56	(inf)
	57000 Totals	65,900.00	30,250.00	96,150.00	92,271.95	3,878.05	95.97
	2002 Totals	203,588.00	61,350.00	264,938.00	266,375.85	(1,437.85)	100.54
2004 Finance/Budget/Accounting							
				ام مغم بينام ٨			
51000 Salary & Wages (FTE required)		Original	Adjustments	Adjusted	YTD	Balance	% Realized
51000 Salary & Wages (FTE required) 51020 Salaries - Full-Time Positions	E4000 Totala	100,335.00	15,072.00	115,407.00	119,712.20	(4,305.20)	103.73
51020 Salaries - Full-Time Positions	51000 Totals	100,335.00 100,335.00	15,072.00 15,072.00	115,407.00 115,407.00	119,712.20 119,712.20	(4,305.20) (4,305.20)	103.73 103.73
51020 Salaries - Full-Time Positions 52000 Employee Benefits	51000 Totals	100,335.00 100,335.00 Original	15,072.00 15,072.00 Adjustments	115,407.00 115,407.00 Adjusted	119,712.20 119,712.20 YTD	(4,305.20) (4,305.20) Balance	103.73 103.73 % Realized
51020 Salaries - Full-Time Positions 52000 Employee Benefits 52010 FICA - Regular	51000 Totals	100,335.00 100,335.00 Original 6,225.00	15,072.00 15,072.00 Adjustments 950.00	115,407.00 115,407.00 Adjusted 7,175.00	119,712.20 119,712.20 YTD 6,886.14	(4,305.20) (4,305.20) Balance 288.86	103.73 103.73 % Realized 95.97
51020 Salaries - Full-Time Positions 52000 Employee Benefits 52010 FICA - Regular 52011 FICA - Medicare	51000 Totals	100,335.00 100,335.00 Original 6,225.00 1,455.00	15,072.00 15,072.00 Adjustments 950.00 250.00	115,407.00 115,407.00 Adjusted 7,175.00 1,705.00	119,712.20 119,712.20 YTD 6,886.14 1,610.45	(4,305.20) (4,305.20) Balance 288.86 94.55	103.73 103.73 % Realized 95.97 94.45
51020 Salaries - Full-Time Positions 52000 Employee Benefits 52010 FICA - Regular 52011 FICA - Medicare 52020 Retirement	51000 Totals	100,335.00 100,335.00 Original 6,225.00 1,455.00 7,700.00	15,072.00 15,072.00 Adjustments 950.00 250.00 1,160.00	115,407.00 115,407.00 Adjusted 7,175.00 1,705.00 8,860.00	119,712.20 119,712.20 YTD 6,886.14 1,610.45 8,814.93	(4,305.20) (4,305.20) Balance 288.86 94.55 45.07	103.73 103.73 % Realized 95.97 94.45 99.49
51020 Salaries - Full-Time Positions 52000 Employee Benefits 52010 FICA - Regular 52011 FICA - Medicare 52020 Retirement 52030 Health and Medical Premiums	51000 Totals	100,335.00 100,335.00 Original 6,225.00 1,455.00 7,700.00 24,505.00	15,072.00 15,072.00 Adjustments 950.00 250.00 1,160.00 9,510.00	115,407.00 115,407.00 Adjusted 7,175.00 1,705.00 8,860.00 34,015.00	119,712.20 119,712.20 YTD 6,886.14 1,610.45 8,814.93 32,141.40	(4,305.20) (4,305.20) Balance 288.86 94.55 45.07 1,873.60	103.73 103.73 % Realized 95.97 94.45 99.49 94.49
51020 Salaries - Full-Time Positions 52000 Employee Benefits 52010 FICA - Regular 52011 FICA - Medicare 52020 Retirement 52030 Health and Medical Premiums 52040 Life Insurance Premiums	51000 Totals	100,335.00 100,335.00 Original 6,225.00 1,455.00 7,700.00 24,505.00 110.00	15,072.00 15,072.00 Adjustments 950.00 250.00 1,160.00 9,510.00 30.00	115,407.00 115,407.00 Adjusted 7,175.00 1,705.00 8,860.00 34,015.00 140.00	119,712.20 119,712.20 YTD 6,886.14 1,610.45 8,814.93 32,141.40 132.60	(4,305.20) (4,305.20) Balance 288.86 94.55 45.07 1,873.60 7.40	103.73 103.73 % Realized 95.97 94.45 99.49 94.49 94.71
51020 Salaries - Full-Time Positions 52000 Employee Benefits 52010 FICA - Regular 52011 FICA - Medicare 52020 Retirement 52030 Health and Medical Premiums 52040 Life Insurance Premiums 52050 Dental Insurance Premiums	51000 Totals	100,335.00 100,335.00 Original 6,225.00 1,455.00 7,700.00 24,505.00 110.00 1,700.00	15,072.00 15,072.00 Adjustments 950.00 250.00 1,160.00 9,510.00 30.00 600.00	115,407.00 115,407.00 Adjusted 7,175.00 1,705.00 8,860.00 34,015.00 140.00 2,300.00	119,712.20 119,712.20 YTD 6,886.14 1,610.45 8,814.93 32,141.40 132.60 2,109.24	(4,305.20) (4,305.20) Balance 288.86 94.55 45.07 1,873.60 7.40 190.76	103.73 103.73 % Realized 95.97 94.45 99.49 94.49 94.71 91.71
51020 Salaries - Full-Time Positions 52000 Employee Benefits 52010 FICA - Regular 52011 FICA - Medicare 52020 Retirement 52030 Health and Medical Premiums 52040 Life Insurance Premiums 52050 Dental Insurance Premiums 52060 Vision Insurance Medical Premiums	51000 Totals	100,335.00 100,335.00 Original 6,225.00 1,455.00 7,700.00 24,505.00 110.00 1,700.00 300.00	15,072.00 15,072.00 Adjustments 950.00 250.00 1,160.00 9,510.00 30.00 600.00 100.00	115,407.00 115,407.00 Adjusted 7,175.00 1,705.00 8,860.00 34,015.00 140.00 2,300.00 400.00	119,712.20 119,712.20 YTD 6,886.14 1,610.45 8,814.93 32,141.40 132.60 2,109.24 366.00	(4,305.20) (4,305.20) Balance 288.86 94.55 45.07 1,873.60 7.40 190.76 34.00	103.73 103.73 % Realized 95.97 94.45 99.49 94.49 94.71 91.71 91.50
51020 Salaries - Full-Time Positions 52000 Employee Benefits 52010 FICA - Regular 52011 FICA - Medicare 52020 Retirement 52030 Health and Medical Premiums 52040 Life Insurance Premiums 52050 Dental Insurance Premiums 52060 Vision Insurance Medical Premiums 52090 Unemployment Compensation	51000 Totals	100,335.00 100,335.00 Original 6,225.00 1,455.00 7,700.00 24,505.00 110.00 1,700.00 300.00 700.00	15,072.00 15,072.00 Adjustments 950.00 250.00 1,160.00 9,510.00 30.00 600.00 100.00 126.00	115,407.00 115,407.00 Adjusted 7,175.00 1,705.00 8,860.00 34,015.00 140.00 2,300.00 400.00 826.00	119,712.20 119,712.20 YTD 6,886.14 1,610.45 8,814.93 32,141.40 132.60 2,109.24 366.00 308.42	(4,305.20) (4,305.20) Balance 288.86 94.55 45.07 1,873.60 7.40 190.76 34.00 517.58	103.73 103.73 % Realized 95.97 94.45 99.49 94.49 94.71 91.71 91.50 37.34
51020 Salaries - Full-Time Positions 52000 Employee Benefits 52010 FICA - Regular 52011 FICA - Medicare 52020 Retirement 52030 Health and Medical Premiums 52040 Life Insurance Premiums 52050 Dental Insurance Premiums 52060 Vision Insurance Medical Premiums 52090 Unemployment Compensation 52110 Workers' Compensation Employer's Fee	51000 Totals	100,335.00 100,335.00 Original 6,225.00 1,455.00 7,700.00 24,505.00 110.00 1,700.00 300.00 700.00 20.00	15,072.00 15,072.00 Adjustments 950.00 250.00 1,160.00 9,510.00 30.00 600.00 100.00 126.00 7.00	115,407.00 115,407.00 Adjusted 7,175.00 1,705.00 8,860.00 34,015.00 140.00 2,300.00 400.00 826.00 27.00	119,712.20 119,712.20 YTD 6,886.14 1,610.45 8,814.93 32,141.40 132.60 2,109.24 366.00 308.42 25.30	(4,305.20) (4,305.20) Balance 288.86 94.55 45.07 1,873.60 7.40 190.76 34.00 517.58 1.70	103.73 103.73 % Realized 95.97 94.45 99.49 94.49 94.71 91.71 91.50 37.34 93.70
51020 Salaries - Full-Time Positions 52000 Employee Benefits 52010 FICA - Regular 52011 FICA - Medicare 52020 Retirement 52030 Health and Medical Premiums 52040 Life Insurance Premiums 52050 Dental Insurance Premiums 52060 Vision Insurance Medical Premiums 52090 Unemployment Compensation		100,335.00 100,335.00 Original 6,225.00 1,455.00 7,700.00 24,505.00 110.00 1,700.00 300.00 700.00 20.00 550.00	15,072.00 15,072.00 Adjustments 950.00 250.00 1,160.00 9,510.00 30.00 600.00 100.00 126.00 7.00 0.00	115,407.00 115,407.00 Adjusted 7,175.00 1,705.00 8,860.00 34,015.00 140.00 2,300.00 400.00 826.00 27.00 550.00	119,712.20 119,712.20 YTD 6,886.14 1,610.45 8,814.93 32,141.40 132.60 2,109.24 366.00 308.42 25.30 525.00	(4,305.20) (4,305.20) Balance 288.86 94.55 45.07 1,873.60 7.40 190.76 34.00 517.58 1.70 25.00	103.73 103.73 % Realized 95.97 94.45 99.49 94.71 91.71 91.50 37.34 93.70 95.45
51020 Salaries - Full-Time Positions 52000 Employee Benefits 52010 FICA - Regular 52011 FICA - Medicare 52020 Retirement 52030 Health and Medical Premiums 52040 Life Insurance Premiums 52050 Dental Insurance Premiums 52060 Vision Insurance Medical Premiums 52090 Unemployment Compensation 52110 Workers' Compensation Employer's Fee 52120 Workers' Compensation (Self Insured)	51000 Totals	100,335.00 100,335.00 Original 6,225.00 1,455.00 7,700.00 24,505.00 110.00 1,700.00 300.00 700.00 20.00 550.00 43,265.00	15,072.00 15,072.00 Adjustments 950.00 250.00 1,160.00 9,510.00 30.00 600.00 100.00 126.00 7.00 0.00 12,733.00	115,407.00 115,407.00 Adjusted 7,175.00 1,705.00 8,860.00 34,015.00 140.00 2,300.00 400.00 826.00 27.00 550.00 55,998.00	119,712.20 119,712.20 YTD 6,886.14 1,610.45 8,814.93 32,141.40 132.60 2,109.24 366.00 308.42 25.30 525.00 52,919.48	(4,305.20) (4,305.20) Balance 288.86 94.55 45.07 1,873.60 7.40 190.76 34.00 517.58 1.70 25.00 3,078.52	103.73 103.73 % Realized 95.97 94.45 99.49 94.71 91.71 91.50 37.34 93.70 95.45 94.50
51020 Salaries - Full-Time Positions 52000 Employee Benefits 52010 FICA - Regular 52011 FICA - Medicare 52020 Retirement 52030 Health and Medical Premiums 52040 Life Insurance Premiums 52050 Dental Insurance Premiums 52060 Vision Insurance Medical Premiums 52090 Unemployment Compensation 52110 Workers' Compensation Employer's Fee 52120 Workers' Compensation (Self Insured)		100,335.00 100,335.00 Original 6,225.00 1,455.00 7,700.00 24,505.00 110.00 1,700.00 300.00 700.00 20.00 550.00 43,265.00 Original	15,072.00 15,072.00 Adjustments 950.00 250.00 1,160.00 9,510.00 30.00 600.00 100.00 126.00 7.00 0.00 12,733.00 Adjustments	115,407.00 115,407.00 Adjusted 7,175.00 1,705.00 8,860.00 34,015.00 140.00 2,300.00 400.00 826.00 27.00 550.00 55,998.00 Adjusted	119,712.20 119,712.20 YTD 6,886.14 1,610.45 8,814.93 32,141.40 132.60 2,109.24 366.00 308.42 25.30 525.00 52,919.48 YTD	(4,305.20) (4,305.20) Balance 288.86 94.55 45.07 1,873.60 7.40 190.76 34.00 517.58 1.70 25.00 3,078.52 Balance	103.73 103.73 % Realized 95.97 94.45 99.49 94.71 91.71 91.50 37.34 93.70 95.45 94.50 % Realized
51020 Salaries - Full-Time Positions 52000 Employee Benefits 52010 FICA - Regular 52011 FICA - Medicare 52020 Retirement 52030 Health and Medical Premiums 52040 Life Insurance Premiums 52050 Dental Insurance Premiums 52060 Vision Insurance Medical Premiums 52090 Unemployment Compensation 52110 Workers' Compensation Employer's Fee 52120 Workers' Compensation (Self Insured)	52000 Totals	100,335.00 100,335.00 Original 6,225.00 1,455.00 7,700.00 24,505.00 110.00 1,700.00 300.00 700.00 20.00 550.00 43,265.00 Original 1,000.00	15,072.00 15,072.00 Adjustments 950.00 250.00 1,160.00 9,510.00 30.00 600.00 100.00 126.00 7.00 0.00 12,733.00 Adjustments 1,500.00	115,407.00 115,407.00 Adjusted 7,175.00 1,705.00 8,860.00 34,015.00 140.00 2,300.00 400.00 826.00 27.00 550.00 55,998.00 Adjusted 2,500.00	119,712.20 119,712.20 YTD 6,886.14 1,610.45 8,814.93 32,141.40 132.60 2,109.24 366.00 308.42 25.30 525.00 52,919.48 YTD 2,296.28	(4,305.20) (4,305.20) Balance 288.86 94.55 45.07 1,873.60 7.40 190.76 34.00 517.58 1.70 25.00 3,078.52 Balance 203.72	103.73 103.73 % Realized 95.97 94.45 99.49 94.71 91.71 91.50 37.34 93.70 95.45 94.50 % Realized 91.85
51020 Salaries - Full-Time Positions 52000 Employee Benefits 52010 FICA - Regular 52011 FICA - Medicare 52020 Retirement 52030 Health and Medical Premiums 52040 Life Insurance Premiums 52050 Dental Insurance Premiums 52060 Vision Insurance Medical Premiums 52090 Unemployment Compensation 52110 Workers' Compensation Employer's Fee 52120 Workers' Compensation (Self Insured) 53000 Travel Costs 53030 Travel - Employees		100,335.00 100,335.00 Original 6,225.00 1,455.00 7,700.00 24,505.00 110.00 1,700.00 300.00 700.00 20.00 550.00 43,265.00 Original 1,000.00	15,072.00 15,072.00 Adjustments 950.00 250.00 1,160.00 9,510.00 30.00 600.00 100.00 126.00 7.00 0.00 12,733.00 Adjustments 1,500.00	115,407.00 115,407.00 Adjusted 7,175.00 1,705.00 8,860.00 34,015.00 140.00 2,300.00 400.00 826.00 27.00 550.00 55,998.00 Adjusted 2,500.00 2,500.00	119,712.20 119,712.20 YTD 6,886.14 1,610.45 8,814.93 32,141.40 132.60 2,109.24 366.00 308.42 25.30 525.00 52,919.48 YTD 2,296.28 2,296.28	(4,305.20) (4,305.20) Balance 288.86 94.55 45.07 1,873.60 7.40 190.76 34.00 517.58 1.70 25.00 3,078.52 Balance 203.72 203.72	103.73 103.73 % Realized 95.97 94.45 99.49 94.49 94.71 91.71 91.50 37.34 93.70 95.45 94.50 % Realized 91.85 91.85
51020 Salaries - Full-Time Positions 52000 Employee Benefits 52010 FICA - Regular 52011 FICA - Medicare 52020 Retirement 52030 Health and Medical Premiums 52040 Life Insurance Premiums 52050 Dental Insurance Premiums 52060 Vision Insurance Medical Premiums 52060 Vision Insurance Medical Premiums 52090 Unemployment Compensation 52110 Workers' Compensation Employer's Fee 52120 Workers' Compensation (Self Insured) 53000 Travel Costs 53030 Travel - Employees 54000 Purchased Property Services	52000 Totals	100,335.00 100,335.00 Original 6,225.00 1,455.00 7,700.00 24,505.00 110.00 1,700.00 300.00 700.00 20.00 550.00 43,265.00 Original 1,000.00 Original	15,072.00 Adjustments 950.00 250.00 1,160.00 9,510.00 30.00 600.00 100.00 126.00 7.00 0.00 12,733.00 Adjustments 1,500.00 Adjustments	115,407.00 115,407.00 Adjusted 7,175.00 1,705.00 8,860.00 34,015.00 140.00 2,300.00 400.00 826.00 27.00 550.00 55,998.00 Adjusted 2,500.00 Adjusted	119,712.20 119,712.20 YTD 6,886.14 1,610.45 8,814.93 32,141.40 132.60 2,109.24 366.00 308.42 25.30 525.00 52,919.48 YTD 2,296.28 2,296.28 YTD	(4,305.20) (4,305.20) Balance 288.86 94.55 45.07 1,873.60 7.40 190.76 34.00 517.58 1.70 25.00 3,078.52 Balance 203.72 Balance	103.73 103.73 % Realized 95.97 94.45 99.49 94.71 91.71 91.50 37.34 93.70 95.45 94.50 % Realized 91.85 91.85 91.85
51020 Salaries - Full-Time Positions 52000 Employee Benefits 52010 FICA - Regular 52011 FICA - Medicare 52020 Retirement 52030 Health and Medical Premiums 52040 Life Insurance Premiums 52050 Dental Insurance Premiums 52060 Vision Insurance Medical Premiums 52090 Unemployment Compensation 52110 Workers' Compensation Employer's Fee 52120 Workers' Compensation (Self Insured) 53000 Travel Costs 53030 Travel - Employees	52000 Totals 53000 Totals	100,335.00 100,335.00 Original 6,225.00 1,455.00 7,700.00 24,505.00 110.00 1,700.00 300.00 700.00 20.00 550.00 43,265.00 Original 1,000.00 Original 0.00	15,072.00 Adjustments 950.00 250.00 1,160.00 9,510.00 30.00 600.00 100.00 126.00 126.00 7.00 0.00 12,733.00 Adjustments 1,500.00 Adjustments 0.00	115,407.00 115,407.00 Adjusted 7,175.00 1,705.00 8,860.00 34,015.00 140.00 2,300.00 400.00 826.00 27.00 55,998.00 Adjusted 2,500.00 Adjusted 0.00	119,712.20 119,712.20 YTD 6,886.14 1,610.45 8,814.93 32,141.40 132.60 2,109.24 366.00 308.42 25.30 525.00 52,919.48 YTD 2,296.28 2,296.28 YTD 14.56	(4,305.20) (4,305.20) Balance 288.86 94.55 45.07 1,873.60 7.40 190.76 34.00 517.58 1.70 25.00 3,078.52 Balance 203.72 Balance (14.56)	103.73 103.73 % Realized 95.97 94.45 99.49 94.49 94.71 91.71 91.50 37.34 93.70 95.45 94.50 % Realized 91.85 91.85 % Realized inf
51020 Salaries - Full-Time Positions 52000 Employee Benefits 52010 FICA - Regular 52011 FICA - Medicare 52020 Retirement 52030 Health and Medical Premiums 52040 Life Insurance Premiums 52050 Dental Insurance Premiums 52060 Vision Insurance Medical Premiums 52090 Unemployment Compensation 52110 Workers' Compensation Employer's Fee 52120 Workers' Compensation (Self Insured) 53000 Travel Costs 53030 Travel - Employees 54000 Purchased Property Services 54999 Other Maintenance	52000 Totals	100,335.00 100,335.00 Original 6,225.00 1,455.00 7,700.00 24,505.00 110.00 1,700.00 300.00 700.00 20.00 550.00 43,265.00 Original 1,000.00 Original 0.00	15,072.00 Adjustments 950.00 250.00 1,160.00 9,510.00 30.00 600.00 100.00 126.00 7.00 0.00 12,733.00 Adjustments 1,500.00 Adjustments 0.00	115,407.00 115,407.00 Adjusted 7,175.00 1,705.00 8,860.00 34,015.00 140.00 2,300.00 400.00 826.00 27.00 550.00 55,998.00 Adjusted 2,500.00 Adjusted 0.00	119,712.20 119,712.20 YTD 6,886.14 1,610.45 8,814.93 32,141.40 132.60 2,109.24 366.00 308.42 25.30 525.00 52,919.48 YTD 2,296.28 2,296.28 YTD 14.56 14.56	(4,305.20) (4,305.20) Balance 288.86 94.55 45.07 1,873.60 7.40 190.76 34.00 517.58 1.70 25.00 3,078.52 Balance 203.72 203.72 Balance (14.56) (14.56)	103.73 103.73 % Realized 95.97 94.45 99.49 94.49 94.71 91.71 91.50 37.34 93.70 95.45 94.50 % Realized 91.85 91.85 % Realized inf inf
51020 Salaries - Full-Time Positions 52000 Employee Benefits 52010 FICA - Regular 52011 FICA - Medicare 52020 Retirement 52030 Health and Medical Premiums 52040 Life Insurance Premiums 52050 Dental Insurance Premiums 52060 Vision Insurance Medical Premiums 52090 Unemployment Compensation 52110 Workers' Compensation Employer's Fee 52120 Workers' Compensation (Self Insured) 53000 Travel Costs 53030 Travel - Employees 54000 Purchased Property Services 54999 Other Maintenance	52000 Totals 53000 Totals	100,335.00 100,335.00 Original 6,225.00 1,455.00 7,700.00 24,505.00 110.00 1,700.00 300.00 700.00 20.00 550.00 43,265.00 Original 1,000.00 Original 0.00 0.00	15,072.00 Adjustments 950.00 250.00 1,160.00 9,510.00 30.00 600.00 100.00 126.00 126.00 0.00 12,733.00 Adjustments 0.00 0.00 Adjustments	115,407.00 115,407.00 Adjusted 7,175.00 1,705.00 8,860.00 34,015.00 140.00 2,300.00 400.00 826.00 27.00 550.00 55,998.00 Adjusted 0.00 0.00 Adjusted	119,712.20 119,712.20 YTD 6,886.14 1,610.45 8,814.93 32,141.40 132.60 2,109.24 366.00 308.42 25.30 525.00 52,919.48 YTD 2,296.28 2,296.28 YTD 14.56 14.56 YTD	(4,305.20) Balance 288.86 94.55 45.07 1,873.60 7.40 190.76 34.00 517.58 1.70 25.00 3,078.52 Balance (14.56) Balance	103.73 103.73 % Realized 95.97 94.45 99.49 94.71 91.71 91.70 37.34 93.70 95.45 94.50 % Realized 91.85 91.85 91.85 91.85 % Realized
51020 Salaries - Full-Time Positions 52000 Employee Benefits 52010 FICA - Regular 52011 FICA - Medicare 52020 Retirement 52030 Health and Medical Premiums 52040 Life Insurance Premiums 52050 Dental Insurance Premiums 52060 Vision Insurance Medical Premiums 52090 Unemployment Compensation 52110 Workers' Compensation Employer's Fee 52120 Workers' Compensation (Self Insured) 53000 Travel Costs 53030 Travel - Employees 54000 Purchased Property Services 54999 Other Maintenance	52000 Totals 53000 Totals 54000 Totals	100,335.00 100,335.00 Original 6,225.00 1,455.00 7,700.00 24,505.00 110.00 1,700.00 20.00 700.00 20.00 550.00 43,265.00 Original 1,000.00 Original 0.00 Original 0.00	15,072.00 Adjustments 950.00 250.00 1,160.00 9,510.00 30.00 600.00 100.00 126.00 7.00 0.00 12,733.00 Adjustments 1,500.00 Adjustments 0.00 Adjustments 0.00	115,407.00 115,407.00 Adjusted 7,175.00 1,705.00 8,860.00 34,015.00 140.00 2,300.00 400.00 826.00 27.00 55,998.00 Adjusted 2,500.00 Adjusted 0.00 Adjusted 0.00	119,712.20 119,712.20 YTD 6,886.14 1,610.45 8,814.93 32,141.40 132.60 2,109.24 366.00 308.42 25.30 525.00 52,919.48 YTD 2,296.28 2,296.28 YTD 14.56 14.56 YTD 48.50	(4,305.20) (4,305.20) Balance 288.86 94.55 45.07 1,873.60 7.40 190.76 34.00 517.58 1.70 25.00 3,078.52 Balance 203.72 203.72 Balance (14.56) (14.56) Balance (48.50)	103.73 103.73 % Realized 95.97 94.45 99.49 94.49 94.71 91.71 91.50 37.34 93.70 95.45 94.50 % Realized 91.85 % Realized inf inf % Realized inf
51020 Salaries - Full-Time Positions 52000 Employee Benefits 52010 FICA - Regular 52011 FICA - Medicare 52020 Retirement 52030 Health and Medical Premiums 52040 Life Insurance Premiums 52050 Dental Insurance Premiums 52060 Vision Insurance Medical Premiums 52090 Unemployment Compensation 52110 Workers' Compensation (Self Insured) 53000 Travel Costs 53030 Travel - Employees 54000 Purchased Property Services 54999 Other Maintenance 55000 Contractual Services 55999 Contract - Other Services	52000 Totals 53000 Totals	100,335.00 100,335.00 Original 6,225.00 1,455.00 7,700.00 24,505.00 110.00 1,700.00 20.00 550.00 43,265.00 Original 1,000.00 Original 0.00 Original 0.00	15,072.00 15,072.00 Adjustments 950.00 250.00 1,160.00 9,510.00 30.00 600.00 100.00 126.00 7.00 0.00 12,733.00 Adjustments 0.00 0.00 Adjustments 0.00 0.00	115,407.00 115,407.00 Adjusted 7,175.00 1,705.00 8,860.00 34,015.00 140.00 2,300.00 400.00 826.00 27.00 55,998.00 Adjusted 2,500.00 Adjusted 0.00 0.00 Adjusted 0.00	119,712.20 119,712.20 YTD 6,886.14 1,610.45 8,814.93 32,141.40 132.60 2,109.24 366.00 308.42 25.30 525.00 52,919.48 YTD 2,296.28 2,296.28 YTD 14.56 14.56 YTD 48.50 48.50	(4,305.20) (4,305.20) Balance 288.86 94.55 45.07 1,873.60 7.40 190.76 34.00 517.58 1.70 25.00 3,078.52 Balance 203.72 203.72 Balance (14.56) (14.56) Balance (48.50)	103.73 103.73 % Realized 95.97 94.45 99.49 94.49 94.71 91.71 91.50 37.34 93.70 95.45 94.50 % Realized 91.85 91.85 91.85 % Realized inf inf inf inf inf inf
51020 Salaries - Full-Time Positions 52000 Employee Benefits 52010 FICA - Regular 52011 FICA - Medicare 52020 Retirement 52030 Health and Medical Premiums 52040 Life Insurance Premiums 52050 Dental Insurance Premiums 52060 Vision Insurance Medical Premiums 52090 Unemployment Compensation 52110 Workers' Compensation Employer's Fee 52120 Workers' Compensation (Self Insured) 53000 Travel Costs 53030 Travel - Employees 54000 Purchased Property Services 54999 Other Maintenance 55909 Contractual Services 55999 Contract - Other Services	52000 Totals 53000 Totals 54000 Totals	100,335.00 100,335.00 Original 6,225.00 1,455.00 7,700.00 24,505.00 110.00 1,700.00 20.00 550.00 43,265.00 Original 1,000.00 Original 0.00 Original 0.00 0,00 0,00 0,00	15,072.00 15,072.00 Adjustments 950.00 250.00 1,160.00 9,510.00 30.00 600.00 100.00 126.00 126.00 0.00 12,733.00 Adjustments 0.00 Adjustments 0.00 0.00 Adjustments	115,407.00 115,407.00 Adjusted 7,175.00 1,705.00 8,860.00 34,015.00 140.00 2,300.00 400.00 826.00 27.00 555,998.00 Adjusted 0.00 Adjusted 0.00 Adjusted	119,712.20 119,712.20 YTD 6,886.14 1,610.45 8,814.93 32,141.40 132.60 2,109.24 366.00 308.42 25.30 525.00 52,919.48 YTD 2,296.28 2,296.28 YTD 14.56 14.56 YTD 48.50 48.50 YTD	(4,305.20) Balance 288.86 94.55 45.07 1,873.60 7.40 190.76 34.00 517.58 1.70 25.00 3,078.52 Balance (14.56) Balance (48.50) (48.50)	103.73 103.73 % Realized 95.97 94.45 99.49 94.71 91.71 91.50 37.34 93.70 95.45 94.50 % Realized 91.85 91.85 % Realized inf inf % Realized inf inf
51020 Salaries - Full-Time Positions 52000 Employee Benefits 52010 FICA - Regular 52011 FICA - Medicare 52020 Retirement 52030 Health and Medical Premiums 52040 Life Insurance Premiums 52050 Dental Insurance Premiums 52090 Unemployment Compensation 52110 Workers' Compensation (Self Insured) 53000 Travel Costs 53030 Travel - Employees 54000 Purchased Property Services 54999 Other Maintenance 55000 Contractual Services 55999 Contract - Other Services	52000 Totals 53000 Totals 54000 Totals	100,335.00 100,335.00 Original 6,225.00 1,455.00 7,700.00 24,505.00 110.00 1,700.00 20.00 550.00 43,265.00 Original 1,000.00 Original 0.00 Original 0.00	15,072.00 15,072.00 Adjustments 950.00 250.00 1,160.00 9,510.00 30.00 600.00 100.00 126.00 7.00 0.00 12,733.00 Adjustments 0.00 0.00 Adjustments 0.00 0.00	115,407.00 115,407.00 Adjusted 7,175.00 1,705.00 8,860.00 34,015.00 140.00 2,300.00 400.00 826.00 27.00 55,998.00 Adjusted 2,500.00 Adjusted 0.00 0.00 Adjusted 0.00	119,712.20 119,712.20 YTD 6,886.14 1,610.45 8,814.93 32,141.40 132.60 2,109.24 366.00 308.42 25.30 525.00 52,919.48 YTD 2,296.28 2,296.28 YTD 14.56 14.56 YTD 48.50 48.50	(4,305.20) (4,305.20) Balance 288.86 94.55 45.07 1,873.60 7.40 190.76 34.00 517.58 1.70 25.00 3,078.52 Balance 203.72 203.72 Balance (14.56) (14.56) Balance (48.50)	103.73 103.73 % Realized 95.97 94.45 99.49 94.49 94.71 91.71 91.50 37.34 93.70 95.45 94.50 % Realized 91.85 91.85 91.85 % Realized inf inf inf inf inf inf

56040 Supplies - Furniture/Fixtures/Equipment (Non-Capital)	2,500.00	2,500.00	5,000.00	4,961.18	38.82	Item 6.
56999 Supplies - Other		500.00	0.00	500.00	91.42	408.58	10.20
	56000 Totals	4,500.00	4,500.00	9,000.00	8,018.80	981.20	89.10
57000 Operating Costs		Original	Adjustments	Adjusted	YTD	Balance	% Realized
57050 Employee Training		1,000.00	1,000.00	2,000.00	2,050.00	(50.00)	102.50
57080 Postage		100.00	200.00	300.00	373.88	(73.88)	124.63
57090 Printing/Publishing/Advertising		350.00	0.00	350.00	81.17	268.83	23.19
57150 Subscriptions & Dues		600.00	0.00	600.00	460.00	140.00	76.67
57160 Telecommunications		2,000.00	0.00	2,000.00	1,853.95	146.05	92.70
57999 Other Operating Costs		600.00	0.00	600.00	410.00	190.00	68.33
	57000 Totals	4,650.00	1,200.00	5,850.00	5,229.00	621.00	89.38
	2004 Totals	153,750.00	35,005.00	188,755.00	188,238.82	516.18	99.73
2008 Municipal Clerk							
51000 Salary & Wages (FTE required)		Original	Adjustments	Adjusted	YTD	Balance	% Realized
51020 Salaries - Full-Time Positions		71,036.00	0.00	71,036.00	66,238.00	4,798.00	93.25
51040 Salaries - Part-Time Positions		17,550.00	0.00	17,550.00	9,406.65	8,143.35	53.60
	51000 Totals	88,586.00	0.00	88,586.00	75,644.65	12,941.35	85.39
52000 Employee Benefits		Original	Adjustments	Adjusted	YTD	Balance	% Realized
52010 FICA - Regular		5,500.00	0.00	5,500.00	4,710.00	790.00	85.64
52011 FICA - Medicare		1,290.00	0.00	1,290.00	1,101.54	188.46	85.39
52020 Retirement		5,975.00	0.00	5,975.00	5,724.24	250.76	95.80
52030 Health and Medical Premiums		18,816.00	0.00	18,816.00	16,441.00	2,375.00	87.38
52040 Life Insurance Premiums		110.00	0.00	110.00	44.20	65.80	40.18
52050 Dental Insurance Premiums		960.00	0.00	960.00	775.40	184.60	80.77
52060 Vision Insurance Medical Premiums		165.00	0.00	165.00	133.20	31.80	80.73
52090 Unemployment Compensation		575.00	0.00	575.00	299.95	275.05	52.17
52110 Workers' Compensation Employer's Fee		20.00	0.00	20.00	22.54	(2.54)	112.70
52120 Workers' Compensation (Self Insured)		400.00	0.00	400.00	525.00	(125.00)	131.25
	52000 Totals	33,811.00	0.00	33,811.00	29,777.07	4,033.93	88.07
53000 Travel Costs		Original	Adjustments	Adjusted	YTD	Balance	% Realized
53030 Travel - Employees		1,000.00	0.00	1,000.00	1,861.24	(861.24)	186.12
	53000 Totals	1,000.00	0.00	1,000.00	1,861.24	(861.24)	186.12
55000 Contractual Services		Original	Adjustments	Adjusted	YTD	Balance	% Realized
55999 Contract - Other Services		0.00	0.00	0.00	45.50	(45.50)	inf
	55000 Totals	0.00	0.00	0.00	45.50	(45.50)	inf
56000 Supplies		Original	Adjustments	Adjusted	YTD	Balance	% Realized
56010 Software		5,000.00	0.00	5,000.00	448.89	4,551.11	8.98
56020 Supplies - General Office		1,000.00	1,300.00	2,300.00	2,782.41	(482.41)	120.97
56040 Supplies - Furniture/Fixtures/Equipment (Non-Capital)	2,000.00	1,500.00	3,500.00	5,455.05	(1,955.05)	155.86
	56000 Totals	8,000.00	2,800.00	10,800.00	8,686.35	2,113.65	80.43
57000 Operating Costs		Original	Adjustments	Adjusted	YTD	Balance	% Realized
57050 Employee Training		500.00	0.00	500.00	855.00	(355.00)	171.00
57080 Postage		220.00	0.00	220.00	87.89	132.11	39.95
57090 Printing/Publishing/Advertising		0.00	0.00	0.00	190.66	(190.66)	inf
57150 Subscriptions & Dues		400.00	0.00	400.00	410.00	(10.00)	102.50
57160 Telecommunications		1,500.00	0.00	1,500.00	1,050.05	449.95	70.00
57999 Other Operating Costs		0.00	0.00	0.00	0.00	0.00	nan
	57000 Totals	2,620.00	0.00	2,620.00	2,593.60	26.40	98.99
	2008 Totals	134,017.00	2,800.00	136,817.00	118,608.41	18,208.59	86.69
2012 Planning & Zoning		,	_,	,	-,	., 	
51000 Salary & Wages (FTE required)		Original	Adjustments	Adjusted	YTD	Balance	% Realized
51030 Salaries - Term Position		3,500.00	0.00	3,500.00	2,850.00	650.00	81.43
	51000 Totals	3,500.00	0.00	3,500.00	2,850.00	650.00	81.43
		,		,	,		-

55000 Contractual Services		Original	Adjustmente	Adjusted	YTD	Balance	
55999 Contract - Other Services		0.00	Adjustments 300.00	Adjusted 300.00	300.00	0.00	Item 6.
55999 Contract - Other Services	55000 Totals	0.00 0.00	300.00	300.00	300.00	0.00 0.00	100.00
56000 Supplies	55000 TOLAIS	Original	Adjustments	Adjusted	300.00 YTD	Balance	% Realized
56010 Software		0.00	250.00	250.00	179.88	70.12	71.95
	56000 Totals	0.00	250.00	250.00	179.88	70.12	71.95
57000 Operating Costs		Original	Adjustments	Adjusted	YTD	Balance	% Realized
57050 Employee Training		500.00	0.00	500.00	0.00	500.00	0.00
57080 Postage		0.00	0.00	0.00	63.00	(63.00)	inf
57150 Subscriptions & Dues		50.00	0.00	50.00	35.00	15.00	70.00
	57000 Totals	550.00	0.00	550.00	98.00	452.00	17.82
	2012 Totals	4,050.00	550.00	4,600.00	3,427.88	1,172.12	74.52
2014 Economic/Community Developme	ent						
51000 Salary & Wages (FTE required)		Original	Adjustments	Adjusted	YTD	Balance	% Realized
51030 Salaries - Term Position		2,500.00	0.00	2,500.00	810.00	1,690.00	32.40
	51000 Totals	2,500.00	0.00	2,500.00	810.00	1,690.00	32.40
55000 Contractual Services		Original	Adjustments	Adjusted	YTD	Balance	% Realized
55030 Contract - Professional Services		1,000.00	55,000.00	56,000.00	18,139.13	37,860.87	32.39
55999 Contract - Other Services		1,000.00	0.00	1,000.00	1,941.72	(941.72)	194.17
	55000 Totals	2,000.00	55,000.00	57,000.00	20,080.85	36,919.15	35.23
56000 Supplies		Original	Adjustments	Adjusted	YTD	Balance	% Realized
56010 Software		900.00	0.00	900.00	19.99	880.01	2.22
	56000 Totals	900.00	0.00	900.00	19.99	880.01	2.22
57000 Operating Costs		Original	Adjustments	Adjusted	YTD	Balance	% Realized
57050 Employee Training		500.00	0.00	500.00	0.00	500.00	0.00
57080 Postage		0.00	0.00	0.00	287.82	(287.82)	inf
57150 Subscriptions & Dues		0.00	0.00	0.00	3,000.00	(3,000.00)	inf
	57000 Totals	500.00	0.00	500.00	3,287.82	(2,787.82)	657.56
	2014 Totals	5,900.00	55,000.00	60,900.00	24,198.66	36,701.34	39.74
3001 Law Enforcement							
51000 Salary & Wages (FTE required)		Original	Adjustments	Adjusted	YTD	Balance	% Realized
51020 Salaries - Full-Time Positions		0.00	0.00	0.00	0.00	0.00	nan
51040 Salaries - Part-Time Positions		15,600.00	11,544.00	27,144.00	5,989.32	21,154.68	22.06
	51000 Totals	15,600.00	11,544.00	27,144.00	5,989.32	21,154.68	22.06
52000 Employee Benefits		Original	Adjustments	Adjusted	YTD	Balance	% Realized
52010 FICA - Regular 52011 FICA - Medicare		975.00 230.00	720.00 170.00	1,695.00 400.00	371.34 86.85	1,323.66 313.15	21.91 21.71
52020 Retirement		1,195.00	885.00	2,080.00	435.14	1,644.86	20.92
52040 Life Insurance Premiums		110.00	0.00	2,000.00	0.00	110.00	0.00
52090 Unemployment Compensation		225.00	0.00	225.00	49.72	175.28	22.10
52110 Workers' Compensation Employer's Fee		10.00	0.00	10.00	2.30	7.70	23.00
52120 Workers' Compensation (Self Insured)		300.00	0.00	300.00	525.00	(225.00)	175.00
	52000 Totals	3,045.00	1,775.00	4,820.00	1,470.35	3,349.65	30.51
54000 Purchased Property Services		Original	Adjustments	Adjusted	YTD	Balance	% Realized
54040 Maintenance & Repairs - Vehicles		700.00	0.00	7 00.00	0.00	700.00	0.00
	54000 Totals	700.00	0.00	700.00	0.00	700.00	0.00
55000 Contractual Services		Original	Adjustments	Adjusted	YTD	Balance	% Realized
55030 Contract - Professional Services		130,000.00	0.00	130,000.00	112,785.36	17,214.64	86.76
55999 Contract - Other Services		0.00	0.00	0.00	33.50	(33.50)	inf
	55000 Totals	130,000.00	0.00	130,000.00	112,818.86	17,181.14	86.78
56000 Supplies		Original	Adjustments	Adjusted	YTD	Balance	% Realized
56010 Software		0.00	0.00	0.00	186.20	(186.20)	inf
56020 Supplies - General Office		800.00	0.00	800.00	306.81	493.19	38.35

					. ==== ==	(1 500 00)	
56040 Supplies - Furniture/Fixtures/Equipmen	t (Non-Capital)	0.00	0.00	0.00	1,593.30	(1,593.30)	Item 6.
56120 Supplies - Vehicle Fuel		800.00	0.00	800.00	438.02	361.98	04.70
56122 Supplies - Vehicle Tires		1,000.00	0.00	1,000.00	0.00	1,000.00	0.00
56999 Supplies - Other		300.00	0.00	300.00	0.00	300.00	0.00
57000 0	56000 Totals	2,900.00	0.00	2,900.00	2,524.33	375.67	87.05
57000 Operating Costs		Original	Adjustments	Adjusted	YTD	Balance	% Realized
57050 Employee Training		500.00	0.00	500.00	0.00	500.00	0.00
57080 Postage		300.00	0.00	300.00	112.97	187.03	37.66
57150 Subscriptions & Dues		150.00	0.00	150.00	0.00	150.00	0.00
57160 Telecommunications		1,000.00	0.00	1,000.00	917.86	82.14	91.79
57999 Other Operating Costs		0.00	0.00	0.00	330.74	(330.74)	inf
	57000 Totals	1,950.00	0.00	1,950.00	1,361.57	588.43	69.82
	3001 Totals	154,195.00	13,319.00	167,514.00	124,164.43	43,349.57	74.12
3002 Fire Protection			• • • •			_ .	
51000 Salary & Wages (FTE required)		Original	Adjustments	Adjusted	YTD	Balance	% Realized
51020 Salaries - Full-Time Positions		60,000.00	0.00	60,000.00	11,069.25	48,930.75	18.45
51050 Salaries - Temporary Positions		0.00	0.00	0.00	5,190.00	(5,190.00)	inf
	51000 Totals	60,000.00	0.00	60,000.00	16,259.25	43,740.75	27.10
52000 Employee Benefits		Original	Adjustments	Adjusted	YTD	Balance	% Realized
52010 FICA - Regular		3,720.00	0.00	3,720.00	993.82	2,726.18	26.72
52011 FICA - Medicare		870.00	0.00	870.00	232.42	637.58	26.71
52020 Retirement		6,990.00	0.00	6,990.00	941.30	6,048.70	13.47
52030 Health and Medical Premiums		15,220.00	0.00	15,220.00	861.88	14,358.12	5.66
52040 Life Insurance Premiums		55.00	0.00	55.00	8.84	46.16	16.07
52050 Dental Insurance Premiums		960.00	0.00	960.00	51.72	908.28	5.39
52060 Vision Insurance Medical Premiums		165.00	0.00	165.00	9.60	155.40	5.82
52090 Unemployment Compensation		225.00	0.00	225.00	19.16	205.84	8.52
52110 Workers' Compensation Employer's Fe	e	10.00	0.00	10.00	2.30	7.70	23.00
52120 Workers' Compensation (Self Insured)		550.00	0.00	550.00	525.00	25.00	95.45
	52000 Totals	28,765.00	0.00	28,765.00	3,646.04	25,118.96	12.68
53000 Travel Costs		Original	Adjustments	Adjusted	YTD	Balance	% Realized
53999 Other Travel		0.00	0.00	0.00	650.00	(650.00)	inf
	53000 Totals	0.00	0.00	0.00	650.00	(650.00)	inf
55000 Contractual Services		Original	Adjustments	Adjusted	YTD	Balance	% Realized
55030 Contract - Professional Services		0.00	0.00	0.00	8,062.50	(8,062.50)	inf
55999 Contract - Other Services		0.00	0.00	0.00	63.50	(63.50)	inf
	55000 Totals	0.00	0.00	0.00	8,126.00	(8,126.00)	inf
56000 Supplies		Original	Adjustments	Adjusted	YTD	Balance	% Realized
56999 Supplies - Other		0.00	0.00	0.00	78.37	(78.37)	inf
	56000 Totals	0.00	0.00	0.00	78.37	(78.37)	inf
	3002 Totals	88,765.00	0.00	88,765.00	28,759.66	60,005.34	32.40
3004 Animal Control			• • • •			_ .	
55000 Contractual Services		Original	Adjustments	Adjusted	YTD	Balance	% Realized
55999 Contract - Other Services		12,000.00	5,000.00	17,000.00	17,531.30	(531.30)	103.13
	55000 Totals	12,000.00	5,000.00	17,000.00	17,531.30	(531.30)	103.13
	3004 Totals	12,000.00	5,000.00	17,000.00	17,531.30	(531.30)	103.13
3005 Dispatch/E911		.		A 11		P . I .	
55000 Contractual Services		Original	Adjustments	Adjusted	YTD	Balance	% Realized
55999 Contract - Other Services	EEDOO T- 4 - 1	42,000.00	0.00	42,000.00	30,966.00	11,034.00	73.73
	55000 Totals	42,000.00	0.00	42,000.00	30,966.00	11,034.00	73.73
2101 Emorgonou Convisoo Diagotare	3005 Totals	42,000.00	0.00	42,000.00	30,966.00	11,034.00	73.73
3101 Emergency Services/Disasters		Original	Adjustmente	المحفود الم	YTD	Palanaa	% Realized
51000 Salary & Wages (FTE required)		Original	Adjustments	Adjusted	טוז	Balance	10 Realized

E4050 Selectory Temperaty Desitions	0.00	7 020 00	7 020 00	7 020 00	0.00	
51050 Salaries - Temporary Positions	0.00	7,930.00	7,930.00	7,930.00	0.00	Item 6.
51000 Totals	0.00 Original	7,930.00	7,930.00	7,930.00	0.00 Balance	
52000 Employee Benefits	Original	Adjustments	Adjusted	YTD	Balance	% Realized
52010 FICA - Regular	0.00	500.00 115.00	500.00	491.67 115.00	8.33 0.00	98.33 100.00
52011 FICA - Medicare 52000 Totals	0.00 0.00	615.00	115.00 615.00	606.67	8.33	98.65
53000 Travel Costs		Adjustments		YTD	Balance	% Realized
	Original	Adjustments	Adjusted 0.00	0.00	0.00	
53030 Travel - Employees 53000 Totals	0.00					nan
	0.00 Original	0.00	0.00	0.00 YTD	0.00 Balance	nan % Realized
54000 Purchased Property Services	Original 0.00	Adjustments 29,600.00	Adjusted		87.38	99.70
54010 Maintenance & Repairs - Building/Structure	0.00		29,600.00	29,512.62	23.20	99.70 99.92
54030 Maintenance & Repairs - Grounds/Roadways		29,600.00	29,600.00	29,576.80		
54000 Totals	0.00 Original	59,200.00	59,200.00	59,089.42 VTD	110.58 Balance	99.81 % Realized
55000 Contractual Services	Original	Adjustments	Adjusted	YTD	Balance	% Realized
55030 Contract - Professional Services	0.00	16,368.00	16,368.00	16,367.33	0.67	100.00
55999 Contract - Other Services	0.00	16,875.00	16,875.00	1,044.91	15,830.09	6.19
55000 Totals	0.00	33,243.00	33,243.00	17,412.24	15,830.76	52.38
3101 Totals	0.00	100,988.00	100,988.00	85,038.33	15,949.67	84.21
4003 Parks & Recreation					_ .	ov –
55000 Contractual Services	Original	Adjustments	Adjusted	YTD	Balance	% Realized
55999 Contract - Other Services	5,000.00	0.00	5,000.00	3,000.00	2,000.00	60.00
55000 Totals	5,000.00	0.00	5,000.00	3,000.00	2,000.00	60.00
4003 Totals	5,000.00	0.00	5,000.00	3,000.00	2,000.00	60.00
4004 Library						
51000 Salary & Wages (FTE required)	Original	Adjustments	Adjusted	YTD	Balance	% Realized
51040 Salaries - Part-Time Positions	0.00	4,200.00	4,200.00	0.00	4,200.00	0.00
51000 Totals	0.00	4,200.00	4,200.00	0.00	4,200.00	0.00
52000 Employee Benefits	Original	Adjustments	Adjusted	YTD	Balance	% Realized
52010 FICA - Regular	0.00	265.00	265.00	0.00	265.00	0.00
52011 FICA - Medicare	0.00	65.00	65.00	0.00	65.00	0.00
52020 Retirement	0.00	350.00	350.00	0.00	350.00	0.00
52090 Unemployment Compensation	0.00	25.00	25.00	0.00	25.00	0.00
52110 Workers' Compensation Employer's Fee	0.00	3.00	3.00	0.00	3.00	0.00
52120 Workers' Compensation (Self Insured)	0.00	100.00	100.00	0.00	100.00	0.00
52000 Totals	0.00	808.00	808.00	0.00	808.00	0.00
54000 Purchased Property Services	Original	Adjustments	Adjusted	YTD	Balance	% Realized
54010 Maintenance & Repairs - Building/Structure	0.00	0.00	0.00	1,842.10	(1,842.10)	inf
54060 Maintenance Supplies	0.00	0.00	0.00	250.85	(250.85)	inf
54000 Totals	0.00	0.00	0.00	2,092.95	(2,092.95)	inf
56000 Supplies	Original	Adjustments	Adjusted	YTD	Balance	% Realized
56010 Software	5,000.00	0.00	5,000.00	1,512.20	3,487.80	30.24
56020 Supplies - General Office	500.00	0.00	500.00	632.99	(132.99)	126.60
56040 Supplies - Furniture/Fixtures/Equipment (Non-Capital)	0.00	0.00	0.00	609.88	(609.88)	inf
56999 Supplies - Other	500.00	0.00	500.00	0.00	500.00	0.00
56000 Totals	6,000.00	0.00	6,000.00	2,755.07	3,244.93	45.92
57000 Operating Costs	Original	Adjustments	Adjusted	YTD	Balance	% Realized
57050 Employee Training	0.00	0.00	0.00	595.00	(595.00)	inf
57080 Postage	250.00	0.00	250.00	48.95	201.05	19.58
57000 Totals	250.00	0.00	250.00	643.95	(393.95)	257.58
4004 Totals	6,250.00	5,008.00	11,258.00	5,491.97	5,766.03	48.78
5101 Public Works						
51000 Salary & Wages (FTE required)	Original	Adjustments	Adjusted	YTD	Balance	% Realized
51020 Salaries - Full-Time Positions	72,887.00	0.00	72,887.00	62,321.06	10,565.94	85.50

54040 Solorian Dart Time Desitions	14.040.00	0.00	14 040 00	1 020 45	12 001 EE	
51040 Salaries - Part-Time Positions	14,040.00	0.00	14,040.00	1,038.45	13,001.55	Item 6.
51050 Salaries - Temporary Positions	0.00	26,880.00	26,880.00	156.00	26,724.00	0.30 EE 84
51000 Totals 52000 Employee Benefits	86,927.00 Original	26,880.00 Adjustments	113,807.00 Adjusted	63,515.51 YTD	50,291.49 Balance	55.81 % Realized
52000 Employee belens 52010 FICA - Regular	5,390.00	1,700.00	7,090.00	4.045.22	3,044.78	57.06
52011 FICA - Medicare	1,265.00	400.00	1,665.00	946.05	718.95	56.82
52020 Retirement	6.650.00	0.00	6,650.00	4,607.44	2,042.56	69.28
52030 Health and Medical Premiums	10,800.00	0.00	10,800.00	5,688.68	5,111.32	52.67
52040 Life Insurance Premiums	300.00	0.00	300.00	61.88	238.12	20.63
52050 Dental Insurance Premiums	500.00	0.00	500.00	155.12	344.88	31.02
52060 Vision Insurance Medical Premiums	200.00	0.00	200.00	27.72	172.28	13.86
52090 Unemployment Compensation	500.00	0.00	500.00	143.92	356.08	28.78
52110 Workers' Compensation Employer's Fee	60.00	0.00	60.00	16.10	43.90	26.83
52120 Workers' Compensation (Self Insured)	1.000.00	0.00	1,000.00	525.00	475.00	52.50
52000 Totals	26,665.00	2.100.00	28,765.00	16,217.13	12,547.87	56.38
53000 Travel Costs	Original	Adjustments	Adjusted	YTD	Balance	% Realized
53030 Travel - Employees	500.00	0.00	500.00	0.00	500.00	0.00
53000 Totals	500.00	0.00	500.00	0.00	500.00	0.00
54000 Purchased Property Services	Original	Adjustments	Adjusted	YTD	Balance	% Realized
54010 Maintenance & Repairs - Building/Structure	0.00	0.00	0.00	465.48	(465.48)	inf
54030 Maintenance & Repairs - Grounds/Roadways	0.00	0.00	0.00	3,212.12	(3,212.12)	inf
54040 Maintenance & Repairs - Vehicles	500.00	0.00	500.00	2,223.94	(1,723.94)	444.79
54050 Maintenance & Repair - Furniture/Fixtures/Equipment	700.00	0.00	700.00	0.00	700.00	0.00
54060 Maintenance Supplies	0.00	0.00	0.00	1,199.09	(1,199.09)	inf
54000 Totals	1,200.00	0.00	1,200.00	7,100.63	(5,900.63)	591.72
55000 Contractual Services	Original	Adjustments	Adjusted	YTD	Balance	% Realized
55030 Contract - Professional Services	0.00	0.00	0.00	5,711.22	(5,711.22)	inf
55999 Contract - Other Services	1,000.00	0.00	1,000.00	12,518.47	(11,518.47)	1,251.85
55000 Totals	1,000.00	0.00	1,000.00	18,229.69	(17,229.69)	1,822.97
56000 Supplies	Original	Adjustments	Adjusted	YTD	Balance	% Realized
56010 Software	0.00	0.00	0.00	186.17	(186.17)	inf
56020 Supplies - General Office	200.00	0.00	200.00	836.28	(636.28)	418.14
56040 Supplies - Furniture/Fixtures/Equipment (Non-Capital)	2,500.00	0.00	2,500.00	17,075.04	(14,575.04)	683.00
56120 Supplies - Vehicle Fuel	800.00	0.00	800.00	2,807.86	(2,007.86)	350.98
56121 Supplies - Vehicle Lubricants/Anti-Freeze	500.00	0.00	500.00	0.00	500.00	0.00
56122 Supplies - Vehicle Tires	0.00	0.00	0.00	882.75	(882.75)	inf
56999 Supplies - Other	4,350.00	0.00	4,350.00	15,373.88	(11,023.88)	353.42
56000 Totals	8,350.00	0.00	8,350.00	37,161.98	(28,811.98)	445.05
57000 Operating Costs	Original	Adjustments	Adjusted	YTD	Balance	% Realized
57050 Employee Training	1,500.00	0.00	1,500.00	0.00	1,500.00	0.00
57070 Insurance - General Liability/Property	0.00	0.00	0.00	0.00	0.00	nan
57130 Rent of Equipment/Machinery	1,000.00	0.00	1,000.00	423.67	576.33	42.37
57160 Telecommunications	0.00	0.00	0.00	2,435.81	(2,435.81)	inf
57999 Other Operating Costs	0.00	0.00	0.00	424.59	(424.59)	inf
57000 Totals	2,500.00	0.00	2,500.00	3,284.07	(784.07)	131.36
58000 Capital Purchases	Original	Adjustments	Adjusted	YTD	Balance	% Realized
58020 Equipment & Machinery	0.00	0.00	0.00	775.31	(775.31)	inf
58999 Other Capital Purchases	0.00	0.00	0.00	8,211.83	(8,211.83)	inf
58000 Totals	0.00	0.00	0.00	8,987.14	(8,987.14)	inf
5101 Totals	127,142.00	28,980.00	156,122.00	154,496.15	1,625.85	98.96
5104 Highways and Streets						
54000 Purchased Property Services	Original	Adjustments	Adjusted	YTD	Balance	% Realized
54030 Maintenance & Repairs - Grounds/Roadways	0.00	10,000.00	10,000.00	3,117.60	6,882.40	31.18

54050 Maintenance & Repair - Furniture/Fixtures/Equipment	0.00	0.00	0.00	3,341.12	(3,341.12)	ltem 6.
54060 Maintenance Supplies	0.00	0.00	0.00	231.69	(231.69)	
54000 Totals	0.00	10,000.00	10,000.00	6,690.41	3,309.59	66.90
55000 Contractual Services	Original	Adjustments	Adjusted	YTD	Balance	% Realized
55030 Contract - Professional Services	0.00	0.00	0.00	11,128.96	(11,128.96)	inf
55999 Contract - Other Services	0.00	3,000.00	3,000.00	3,785.83	(785.83)	126.19
55000 Totals	0.00	3,000.00	3,000.00	14,914.79	(11,914.79)	497.16
56000 Supplies	Original	Adjustments	Adjusted	YTD	Balance	% Realized
56040 Supplies - Furniture/Fixtures/Equipment (Non-Capital)	0.00	0.00	0.00	254.10	(254.10)	inf
56999 Supplies - Other	0.00	0.00	0.00	2,087.88	(2,087.88)	inf
56000 Totals	0.00	0.00	0.00	2,341.98	(2,341.98)	inf
57000 Operating Costs	Original	Adjustments	Adjusted	YTD	Balance	% Realized
57170 Utilities - Electricity	9,000.00	5,000.00	14,000.00	11,350.61	2,649.39	81.08
57000 Totals	9,000.00	5,000.00	14,000.00	11,350.61	2,649.39	81.08
5104 Totals	9,000.00	18,000.00	27,000.00	35,297.79	(8,297.79)	130.73
50000 Expenditures Totals	1,089,182.00	334,650.00	1,423,832.00	1,244,087.49	179,744.51	87.38
60000 Other Financing Sources						
0001 No Department						
61000 Transfers	Original	Adjustments	Adjusted	YTD	Balance	% Realized
61100 Transfers In	300,000.00	100,000.00	400,000.00	385,857.47	14,142.53	96.46
61200 Transfers Out	(442,898.00)	(253,703.00)	(696,601.00)	(506,110.58)	(190,490.42)	72.65
61000 Totals	(142,898.00)	(153,703.00)	(296,601.00)	(120,253.11)	(176,347.89)	40.54
0001 Totals	(142,898.00)	(153,703.00)	(296,601.00)	(120,253.11)	(176,347.89)	40.54
60000 Other Financing Sources Totals	(142,898.00)	(153,703.00)	(296,601.00)	(120,253.11)	(176,347.89)	40.54
20100 Corrections						
10000 Assets						
0001 No Department						
10100 Cash Assets	Original	Adjustments	Adjusted	YTD	Balance	% Realized
10102 Restricted Cash	6,684.00	0.00	6,684.00	6,684.00	0.00	100.00
10100 Totals	6,684.00	0.00	6,684.00	6,684.00	0.00	100.00
0001 Totals	6,684.00	0.00	6,684.00	6,684.00	0.00	100.00
10000 Assets Totals	6,684.00	0.00	6,684.00	6,684.00	0.00	100.00
20000 Liabilities						
0001 No Department						
21000 Payables	Original	Adjustments	Adjusted	YTD	Balance	% Realized
21001 Payables	0.00	0.00	0.00	81.00	(81.00)	inf
21000 Totals	0.00	0.00	0.00	81.00	(81.00)	inf
0001 Totals	0.00	0.00	0.00	81.00	(81.00)	inf
20000 Liabilities Totals	0.00	0.00	0.00	81.00	(81.00)	inf
40000 Revenues						
0001 No Department						
45000 Fines & Forfeits	Original	Adjustments	Adjusted	YTD	Balance	% Realized
45010 Correction Fees	1,500.00	0.00	1,500.00	508.00	992.00	33.87
45000 Totals	1,500.00	0.00	1,500.00	508.00	992.00	33.87
0001 Totals	1,500.00	0.00	1,500.00	508.00	992.00	33.87
40000 Revenues Totals	1,500.00	0.00	1,500.00	508.00	992.00	33.87
50000 Expenditures						
8003 General Corrections						
57000 Operating Costs	Original	Adjustments	Adjusted	YTD	Balance	% Realized
57010 Care of Prisoners	-	0.00	1,500.00	0.00	1,500.00	0.00
	1,500.00				,	
57000 Totals	1,500.00	0.00	1,500.00	0.00	1,500.00	0.00
57000 Totals 8003 Totals			1,500.00 1,500.00	0.00 0.00	1,500.00 1,500.00	0.00 0.00
	1,500.00	0.00				

20200 Environmental						Item 6.
10000 Assets						
0001 No Department						
10100 Cash Assets	Original	Adjustments	Adjusted	YTD	Balance	% Realized
10102 Restricted Cash	22,021.00	0.00	22,021.00	22,021.00	0.00	100.00
10100 Totals	22,021.00	0.00	22,021.00	22,021.00	0.00	100.00
0001 Totals	22,021.00	0.00	22,021.00	22,021.00	0.00	100.00
10000 Assets Totals	22,021.00	0.00	22,021.00	22,021.00	0.00	100.00
20000 Liabilities						
0001 No Department						
21000 Payables	Original	Adjustments	Adjusted	YTD	Balance	% Realized
21001 Payables	0.00	0.00	0.00	0.97	(0.97)	inf
21000 Totals	0.00	0.00	0.00	0.97	(0.97)	inf
0001 Totals	0.00	0.00	0.00	0.97	(0.97)	inf
20000 Liabilities Totals	0.00	0.00	0.00	0.97	(0.97)	inf
40000 Revenues						
0001 No Department						
41000 Taxes Local Effort	Original	Adjustments	Adjusted	YTD	Balance	% Realized
41253 Gross Receipts Tax - Municipal Environmental	10,860.00	0.00	10,860.00	10,860.00	0.00	100.00
41000 Totals	10,860.00	0.00	10,860.00	10,860.00	0.00	100.00
0001 Totals	10,860.00	0.00	10,860.00	10,860.00	0.00	100.00
40000 Revenues Totals	10,860.00	0.00	10,860.00	10,860.00	0.00	100.00
50000 Expenditures						
5009 Environmental						
55000 Contractual Services	Original	Adjustments	Adjusted	YTD	Balance	% Realized
55030 Contract - Professional Services	0.00	0.00	0.00	1,165.05	(1,165.05)	inf
55999 Contract - Other Services	10,000.00	0.00	10,000.00	10,671.84	(671.84)	106.72
55000 Totals	10,000.00	0.00	10,000.00	11,836.89	(1,836.89)	118.37
5009 Totals	10,000.00	0.00	10,000.00	11,836.89	(1,836.89)	118.37
50000 Expenditures Totals	10,000.00	0.00	10,000.00	11,836.89	(1,836.89)	118.37
20600 Emergency Medical Services						
10000 Assets						
0001 No Department						
10100 Cash Assets	Original	Adjustments	Adjusted	YTD	Balance	% Realized
10102 Restricted Cash	7,782.00	0.00	7,782.00	7,782.00	0.00	100.00
10100 Totals	7,782.00	0.00	7,782.00	7,782.00	0.00	100.00
0001 Totals	7,782.00	0.00	7,782.00	7,782.00	0.00	100.00
10000 Assets Totals	7,782.00	0.00	7,782.00	7,782.00	0.00	100.00
20000 Liabilities						
0001 No Department						
21000 Payables	Original	Adjustments	Adjusted	YTD	Balance	% Realized
21001 Payables	0.00	0.00	0.00	0.01	(0.01)	inf
21000 Totals	0.00	0.00	0.00	0.01	(0.01)	inf
0001 Totals	0.00	0.00	0.00	0.01	(0.01)	inf
20000 Liabilities Totals	0.00	0.00	0.00	0.01	(0.01)	inf
40000 Revenues						
0001 No Department						
47000 Intergovernmental Grants (Distributions)	Original	Adjustments	Adjusted	YTD	Balance	% Realized
47090 State - EMS Grant (DOH)	8,000.00	0.00	8,000.00	0.00	8,000.00	0.00
47000 Totals	8,000.00	0.00	8,000.00	0.00	8,000.00	0.00
0001 Totals	8,000.00	0.00	8,000.00	0.00	8,000.00	0.00
40000 Revenues Totals	8,000.00	0.00	8,000.00	0.00	8,000.00	0.00
50000 Expenditures	-,		,		.,	

50000 Expenditures

2002 Emergency Services (Ambulance						
3003 Emergency Services/Ambulance 55000 Contractual Services	Original	Adjustments	Adjusted	YTD	Balance	Item 6.
55030 Contract - Professional Services	3,782.00	0.00	3,782.00	319.03	3,462.97	% Realized 8.44
55999 Contract - Other Services	0.00	0.00	0.00	60.00	(60.00)	inf
55000 Totals	3,782.00	0.00	3,782.00	379.03	(00.00) 3,402.97	10.02
56000 Supplies	Original	Adjustments	Adjusted	YTD	Balance	% Realized
56070 Supplies - Medical	8,000.00	0.00	8,000.00	5,260.85	2,739.15	65.76
56090 Supplies - Safety	1,500.00	0.00	1,500.00	0.00	1,500.00	0.00
56000 Totals	9,500.00	0.00	9,500.00	5,260.85	4,239.15	55.38
57000 Operating Costs	Original	Adjustments	Adjusted	YTD	Balance	% Realized
57050 Employee Training	2,500.00	0.00	2,500.00	100.00	2,400.00	4.00
57000 Totals	2,500.00	0.00	2,500.00	100.00	2,400.00	4.00
3003 Totals	15,782.00	0.00	15,782.00	5,739.88	10,042.12	36.37
50000 Expenditures Totals	15,782.00	0.00	15,782.00	5,739.88	10,042.12	36.37
20900 Fire Protection						
10000 Assets						
0001 No Department						
10100 Cash Assets	Original	Adjustments	Adjusted	YTD	Balance	% Realized
10102 Restricted Cash	117,315.00	0.00	117,315.00	117,315.00	0.00	100.00
10100 Totals	117,315.00	0.00	117,315.00	117,315.00	0.00	100.00
12000 Receivables	Original	Adjustments	Adjusted	YTD	Balance	% Realized
12001 Receivables	0.00	0.00	0.00	0.00	0.00	nan
12000 Totals	0.00	0.00	0.00	0.00	0.00	nan
0001 Totals	117,315.00	0.00	117,315.00	117,315.00	0.00	100.00
10000 Assets Totals	117,315.00	0.00	117,315.00	117,315.00	0.00	100.00
20000 Liabilities						
0001 No Department						
21000 Payables	Original	Adjustments	Adjusted	YTD	Balance	% Realized
21001 Payables	0.00	0.00	0.00	0.93	(0.93)	inf
21000 Totals	0.00	0.00	0.00	0.93	(0.93)	inf
0001 Totals	0.00	0.00	0.00	0.93	(0.93)	inf
20000 Liabilities Totals	0.00	0.00	0.00	0.93	(0.93)	inf
40000 Revenues						
0001 No Department						
46000 Miscellaneous Revenues	Original	Adjustments	Adjusted	YTD	Balance	% Realized
46010 Contributions/Donations	0.00	0.00	0.00	100.00	(100.00)	inf
46060 Reimbursements/Refunds	0.00	1,705.00	1,705.00	1,702.90	2.10	99.88
46000 Totals	0.00 Original	1,705.00	1,705.00	1,802.90	(97.90) Deleves	105.74
47000 Intergovernmental Grants (Distributions)	Original	Adjustments	Adjusted	YTD	Balance	% Realized
47100 State - Fire Marshall Allotment	293,586.00	0.00	293,586.00	283,245.00	10,341.00	96.48
47000 Totals	293,586.00	0.00	293,586.00	283,245.00	10,341.00	96.48 96.53
0001 Totals 40000 Revenues Totals	293,586.00 293,586.00	1,705.00 1,705.00	295,291.00 295,291.00	285,047.90 285,047.90	10,243.10 10,243.10	96.53 96.53
50000 Expenditures	293,300.00	1,705.00	295,291.00	203,047.30	10,245.10	90.55
3002 Fire Protection						
53000 Travel Costs	Original	Adjustments	Adjusted	YTD	Balance	% Realized
53030 Travel - Employees	1,500.00	0.00	1,500.00	579.04	920.96	38.60
53000 Totals	1,500.00	0.00	1,500.00	579.04	920.96	38.60
54000 Purchased Property Services	Original	Adjustments	Adjusted	57 5.04 YTD	Balance	% Realized
54010 Maintenance & Repairs - Building/Structure	5,000.00	0.00	5,000.00	2,958.25	2,041.75	59.17
54020 Maintenance & Repairs - Contracts	- ,		.,	,	, .	
	2,500.00	0.00	2,500.00	2,580.47	(80.47)	103.22
54040 Maintenance & Repairs - Vehicles	2,500.00 50,000.00	0.00 0.00	2,500.00 50,000.00	2,580.47 36,209.42	(80.47) 13,790.58	103.22 72.42
54040 Maintenance & Repairs - Vehicles 54050 Maintenance & Repair - Furniture/Fixtures/Equipment					. ,	

E4060 Maintananaa Sunnlina	0.00	0.00	0.00	2 955 25	(2 955 25)	
54060 Maintenance Supplies 54000 Totals	57,500.00	0.00 0.00	57,500.00	3,855.25	(3,855.25) 812.12	Item 6.
55000 Contractual Services	,	Adjustments		56,687.88 YTD	Balance	% Realized
55000 Contractual Services	Original 2,000.00	0.00	Adjusted 2,000.00	1.450.77	549.23	% Realized 72.54
55999 Contract - Other Services	3,000.00	0.00	3,000.00	,		220.18
55999 Contract - Other Services	,	0.00 0.00	,	6,605.53 8,056.30	(3,605.53)	161.13
	5,000.00 Original		5,000.00		(3,056.30) Belence	% Realized
56000 Supplies	Original	Adjustments	Adjusted	YTD	Balance	
56010 Software	0.00	0.00	0.00	961.10	(961.10)	inf
56020 Supplies - General Office	250.00	0.00	250.00	3,208.84	(2,958.84)	1,283.54
56030 Supplies - Field Supplies	1,500.00	0.00	1,500.00	56,742.20	(55,242.20)	3,782.81
56040 Supplies - Furniture/Fixtures/Equipment (Non-Capital)	2,500.00	0.00	2,500.00	17,977.74	(15,477.74)	719.11
56050 Supplies - Janitorial/Maintenance	500.00	0.00	500.00	156.81	343.19	31.36
56070 Supplies - Medical	0.00	0.00	0.00	5,542.63	(5,542.63)	inf
56110 Supplies - Uniforms/Linen	5,000.00	0.00	5,000.00	14,192.33	(9,192.33)	283.85
56120 Supplies - Vehicle Fuel	7,000.00	0.00	7,000.00	13,510.55	(6,510.55)	193.01
56121 Supplies - Vehicle Lubricants/Anti-Freeze	3,000.00	0.00	3,000.00	4,296.92	(1,296.92)	143.23
56122 Supplies - Vehicle Tires	5,000.00	0.00	5,000.00	15,519.44	(10,519.44)	310.39
56999 Supplies - Other	500.00	0.00	500.00	706.11	(206.11)	141.22
56000 Totals	25,250.00	0.00	25,250.00	132,814.67	(107,564.67)	526.00
57000 Operating Costs	Original	Adjustments	Adjusted	YTD	Balance	% Realized
57050 Employee Training	0.00	0.00	0.00	1,880.00	(1,880.00)	inf
57070 Insurance - General Liability/Property	39,000.00	0.00	39,000.00	20,574.68	18,425.32	52.76
57080 Postage	0.00	0.00	0.00	37.66	(37.66)	inf
57090 Printing/Publishing/Advertising	0.00	0.00	0.00	49.47	(49.47)	inf
57130 Rent of Equipment/Machinery	0.00	0.00	0.00	386.18	(386.18)	inf
57160 Telecommunications	6,000.00	0.00	6,000.00	8,323.94	(2,323.94)	138.73
57170 Utilities - Electricity	10,000.00	0.00	10,000.00	16,605.91	(6,605.91)	166.06
57171 Utilities - Natural Gas	3,000.00	0.00	3,000.00	4,820.70	(1,820.70)	160.69
57172 Utilities - Propane/Butane	3,000.00	0.00	3,000.00	2,227.68	772.32	74.26
57173 Utilities - Water	3,000.00	0.00	3,000.00	888.93	2,111.07	29.63
57999 Other Operating Costs	783.00	0.00	783.00	0.00	783.00	0.00
57000 Totals	64,783.00	0.00	64,783.00	55,795.15	8,987.85	86.13
58000 Capital Purchases	Original	Adjustments	Adjusted	YTD	Balance	% Realized
58010 Buildings & Structures	0.00	0.00	0.00	6,965.00	(6,965.00)	inf
58020 Equipment & Machinery	84,000.00	0.00	84,000.00	55,651.02	28,348.98	66.25
58080 Vehicles	100,000.00	0.00	100,000.00	19,173.56	80,826.44	19.17
58000 Totals	184,000.00	0.00	184,000.00	81,789.58	102,210.42	44.45
3002 Totals	338,033.00	0.00	338,033.00	335,722.62	2,310.38	99.32
50000 Expenditures Totals	338,033.00	0.00	338,033.00	335,722.62	2,310.38	99.32
60000 Other Financing Sources						
0001 No Department						
61000 Transfers	Original	Adjustments	Adjusted	YTD	Balance	% Realized
61200 Transfers Out	(55,554.00)	0.00	(55,554.00)	(55,537.00)	(17.00)	99.97
61000 Totals	(55,554.00)	0.00	(55,554.00)	(55,537.00)	(17.00)	99.97
0001 Totals	(55,554.00)	0.00	(55,554.00)	(55,537.00)	(17.00)	99.97
60000 Other Financing Sources Totals	(55,554.00)	0.00	(55,554.00)	(55,537.00)	(17.00)	99.97
21100 Law Enforcement Protection						
10000 Assets						
0001 No Department						
10100 Cash Assets	Original	Adjustments	Adjusted	YTD	Balance	% Realized
10102 Restricted Cash	17,215.00	0.00	17,215.00	17,215.00	0.00	100.00
10100 Totals	17,215.00	0.00	17,215.00	17,215.00	0.00	100.00
0001 Totals	17,215.00	0.00	17,215.00	17,215.00	0.00	100.00

10000 Assets Totals	17,215.00	0.00	17,215.00	17,215.00	0.00	Item 6.
20000 Liabilities						nom o.
0001 No Department						
21000 Payables	Original	Adjustments	Adjusted	YTD	Balance	% Realized
21001 Payables	0.00	0.00	0.00	0.36	(0.36)	inf
21000 Totals	0.00	0.00	0.00	0.36	(0.36)	inf
0001 Totals	0.00	0.00	0.00	0.36	(0.36)	inf
20000 Liabilities Totals	0.00	0.00	0.00	0.36	(0.36)	inf
40000 Revenues						
0001 No Department						
47000 Intergovernmental Grants (Distributions)	Original	Adjustments	Adjusted	YTD	Balance	% Realized
47110 State - Law Enforcement Protection (DFA)	20,000.00	0.00	20,000.00	20,000.00	0.00	100.00
47000 Totals	20,000.00	0.00	20,000.00	20,000.00	0.00	100.00
0001 Totals	20,000.00	0.00	20,000.00	20,000.00	0.00	100.00
40000 Revenues Totals	20,000.00	0.00	20,000.00	20,000.00	0.00	100.00
50000 Expenditures						
3001 Law Enforcement						
55000 Contractual Services	Original	Adjustments	Adjusted	YTD	Balance	% Realized
55030 Contract - Professional Services	37,215.00	0.00	37,215.00	37,214.64	0.36	100.00
55000 Totals	37,215.00	0.00	37,215.00	37,214.64	0.36	100.00
3001 Totals	37,215.00	0.00	37,215.00	37,214.64	0.36	100.00
50000 Expenditures Totals	37,215.00	0.00	37,215.00	37,214.64	0.36	100.00
21600 Municipal Street						
10000 Assets						
0001 No Department						
10100 Cash Assets	Original	Adjustments	Adjusted	YTD	Balance	% Realized
10102 Restricted Cash	29,901.00	0.00	29,901.00	29,901.00	0.00	100.00
10100 Totals	29,901.00	0.00	29,901.00	29,901.00	0.00	100.00
0001 Totals	29,901.00	0.00	29,901.00	29,901.00	0.00	100.00
10000 Assets Totals	29,901.00	0.00	29,901.00	29,901.00	0.00	100.00
20000 Liabilities						
0001 No Department						
21000 Payables	Original	Adjustments	Adjusted	YTD	Balance	% Realized
21001 Payables	0.00	0.00	0.00	0.67	(0.67)	inf
21000 Totals	0.00	0.00	0.00	0.67	(0.67)	inf
0001 Totals	0.00	0.00	0.00	0.67	(0.67)	inf
20000 Liabilities Totals	0.00	0.00	0.00	0.67	(0.67)	inf
40000 Revenues						
0001 No Department						
42000 Taxes State Shared	Original	Adjustments	Adjusted	YTD	Balance	% Realized
42300 Gas Tax for General Purposes	35,000.00	0.00	35,000.00	26,219.20	8,780.80	74.91
42000 Totals	35,000.00	0.00	35,000.00	26,219.20	8,780.80	74.91
0001 Totals	35,000.00	0.00	35,000.00	26,219.20	8,780.80	74.91
40000 Revenues Totals	35,000.00	0.00	35,000.00	26,219.20	8,780.80	74.91
50000 Expenditures						
5002 Municipal Streets						
54000 Purchased Property Services	Original	Adjustments	Adjusted	YTD	Balance	% Realized
54030 Maintenance & Repairs - Grounds/Roadways	15,000.00	0.00	15,000.00	10,503.71	4,496.29	70.02
54000 Totals	15,000.00	0.00	15,000.00	10,503.71	4,496.29	70.02
55000 Contractual Services	Original	Adjustments	Adjusted	YTD	Balance	% Realized
55030 Contract - Professional Services	20,000.00	0.00	20,000.00	0.00	20,000.00	0.00
55999 Contract - Other Services	0.00	0.00	0.00	24,286.87	(24,286.87)	inf
55000 Totals	20,000.00	0.00	20,000.00	24,286.87	(4,286.87)	121.43

5002 Totals	35,000.00	0.00	35,000.00	34,790.58	209.42	Item 6.
50000 Expenditures Totals	35,000.00	0.00	35,000.00	34,790.58	209.42	99.40
26000 American Rescue Plan Act 40000 Revenues						
0001 No Department						
47000 Intergovernmental Grants (Distributions)	Original	Adjustments	Adjusted	YTD	Balance	% Realized
47700 Federal - American Rescue Plan	561,097.00	0.00	561,097.00	561,096.50	0.50	100.00
4700 Tederal - American Rescue Fran	561,097.00	0.00 0.00	561,097.00	561,096.50	0.50	100.00
0001 Totals	561,097.00	0.00	561,097.00	561,096.50	0.50	100.00
40000 Revenues Totals	561,097.00	0.00	561,097.00	561,096.50	0.50	100.00
50000 Expenditures	001,001.00	0.00	001,001.00	501,050.50	0.00	100.00
2002 General Administration						
55000 Contractual Services	Original	Adjustments	Adjusted	YTD	Balance	% Realized
55030 Contract - Professional Services	200,000.00	0.00	200,000.00	0.00	200,000.00	0.00
55000 Totals	200,000.00	0.00	200,000.00	0.00	200,000.00	0.00
58000 Capital Purchases	Original	Adjustments	Adjusted	YTD	Balance	% Realized
58010 Buildings & Structures	25,000.00	0.00	25,000.00	0.00	25,000.00	0.00
58020 Equipment & Machinery	25,000.00	0.00	25,000.00	0.00	25,000.00	0.00
58040 Infrastructure	311,097.00	0.00	311,097.00	0.00	311,097.00	0.00
58000 Totals	361,097.00	0.00	361,097.00	0.00	361,097.00	0.00
2002 Totals	561,097.00	0.00	561,097.00	0.00	561,097.00	0.00
50000 Expenditures Totals	561,097.00	0.00	561,097.00	0.00	561,097.00	0.00
29900 Other Special Revenue						
10000 Assets						
0001 No Department						
10100 Cash Assets	Original	Adjustments	Adjusted	YTD	Balance	% Realized
10101 Unrestricted Cash	210,765.00	0.00	210,765.00	210,765.00	0.00	100.00
10100 Totals	210,765.00	0.00	210,765.00	210,765.00	0.00	100.00
0001 Totals	210,765.00	0.00	210,765.00	210,765.00	0.00	100.00
10000 Assets Totals	210,765.00	0.00	210,765.00	210,765.00	0.00	100.00
20000 Liabilities						
0001 No Department						
21000 Payables	Original	Adjustments	Adjusted	YTD	Balance	% Realized
21001 Payables	0.00	0.00	0.00	2,835.29	(2,835.29)	inf
21000 Totals	0.00	0.00	0.00	2,835.29	(2,835.29)	inf
0001 Totals	0.00	0.00	0.00	2,835.29	(2,835.29)	inf
20000 Liabilities Totals	0.00	0.00	0.00	2,835.29	(2,835.29)	inf
40000 Revenues						
0001 No Department						
46000 Miscellaneous Revenues	Original	Adjustments	Adjusted	YTD	Balance	% Realized
46010 Contributions/Donations	0.00	330,856.00	330,856.00	331,412.52	(556.52)	100.17
46000 Totals	0.00	330,856.00	330,856.00	331,412.52	(556.52)	100.17
47000 Intergovernmental Grants (Distributions)	Original	Adjustments	Adjusted	YTD	Balance	% Realized
47800 Local - Grants from Counties to Municipalities	155,000.00	0.00	155,000.00	207,751.56	(52,751.56)	134.03
47000 Totals	155,000.00	0.00	155,000.00	207,751.56	(52,751.56)	134.03
0001 Totals	155,000.00	330,856.00	485,856.00	539,164.08	(53,308.08)	110.97
40000 Revenues Totals	155,000.00	330,856.00	485,856.00	539,164.08	(53,308.08)	110.97
50000 Expenditures						
2002 General Administration						
51000 Salary & Wages (FTE required)	Original	Adjustments	Adjusted	YTD	Balance	% Realized
51020 Salaries - Full-Time Positions	72,800.00	0.00	72,800.00	60,047.84	12,752.16	82.48
51030 Salaries - Term Position	27,000.00	0.00	27,000.00	40,074.94	(13,074.94)	148.43
51060 Salaries - Overtime	0.00	0.00	0.00	3,459.50	(3,459.50)	inf

51000 Total:	s 99,800.00	0.00	99,800.00	103,582.28	(3,782.28)	Item 6.
52000 Employee Benefits	Original	Adjustments	Adjusted	YTD	Balance	% Realizeu
52010 FICA - Regular	6,200.00	0.00	6,200.00	6,240.27	(40.27)	100.65
52011 FICA - Medicare	1,475.00	0.00	1,475.00	1,459.45	15.55	98.95
52020 Retirement	8,240.00	0.00	8,240.00	6,638.53	1,601.47	80.56
52030 Health and Medical Premiums	30,432.00	0.00	30,432.00	10,851.66	19,580.34	35.66
52040 Life Insurance Premiums	110.00	0.00	110.00	79.56	30.44	72.33
52050 Dental Insurance Premiums	1,865.00	0.00	1,865.00	767.88	1,097.12	41.17
52060 Vision Insurance Medical Premiums	320.00	0.00	320.00	132.86	187.14	41.52
52070 Disability Insurance Premiums	0.00	0.00	0.00	4.94	(4.94)	inf
52090 Unemployment Compensation	500.00	0.00	500.00	287.81	212.19	57.56
52110 Workers' Compensation Employer's Fee	20.00	0.00	20.00	18.40	1.60	92.00
52120 Workers' Compensation (Self Insured)	1,200.00	0.00	1,200.00	3,268.96	(2,068.96)	272.41
52000 Total	s 50,362.00	0.00	50,362.00	29,750.32	20,611.68	59.07
54000 Purchased Property Services	Original	Adjustments	Adjusted	YTD	Balance	% Realized
54040 Maintenance & Repairs - Vehicles	0.00	0.00	0.00	882.02	(882.02)	inf
54000 Total	s 0.00	0.00	0.00	882.02	(882.02)	inf
55000 Contractual Services	Original	Adjustments	Adjusted	YTD	Balance	% Realized
55030 Contract - Professional Services	3,000.00	50,000.00	53,000.00	0.00	53,000.00	0.00
55999 Contract - Other Services	2,000.00	0.00	2,000.00	3,007.38	(1,007.38)	150.37
55000 Total:	s 5,000.00	50,000.00	55,000.00	3,007.38	51,992.62	5.47
56000 Supplies	Original	Adjustments	Adjusted	YTD	Balance	% Realized
56010 Software	1,500.00	0.00	1,500.00	372.40	1,127.60	24.83
56020 Supplies - General Office	500.00	0.00	500.00	66.50	433.50	13.30
56040 Supplies - Furniture/Fixtures/Equipment (Non-Capital)	8,000.00	0.00	8,000.00	1,499.98	6,500.02	18.75
56100 Supplies - Training	0.00	0.00	0.00	321.30	(321.30)	inf
56120 Supplies - Vehicle Fuel	3,000.00	0.00	3,000.00	2,313.69	686.31	77.12
56121 Supplies - Vehicle Lubricants/Anti-Freeze	500.00	0.00	500.00	14.07	485.93	2.81
56122 Supplies - Vehicle Tires	3,000.00	0.00	3,000.00	0.00	3,000.00	0.00
56999 Supplies - Other	19,000.00	0.00	19,000.00	7,093.74	11,906.26	37.34
56000 Total	s 35,500.00	0.00	35,500.00	11,681.68	23,818.32	32.91
57000 Operating Costs	Original	Adjustments	Adjusted	YTD	Balance	% Realized
57050 Employee Training	5,000.00	0.00	5,000.00	1,950.00	3,050.00	39.00
57070 Insurance - General Liability/Property	0.00	0.00	0.00	3,697.90	(3,697.90)	inf
57150 Subscriptions & Dues	0.00	0.00	0.00	2,407.00	(2,407.00)	inf
57160 Telecommunications	2,400.00	0.00	2,400.00	6,557.87	(4,157.87)	273.24
57999 Other Operating Costs	0.00	0.00	0.00	0.00	0.00	nan
57000 Total	s 7,400.00	0.00	7,400.00	14,612.77	(7,212.77)	197.47
58000 Capital Purchases	Original	Adjustments	Adjusted	YTD	Balance	% Realized
58010 Buildings & Structures	0.00	100,000.00	100,000.00	0.00	100,000.00	0.00
58020 Equipment & Machinery	0.00	80,856.00	80,856.00	5,090.00	75,766.00	6.30
58050 Land Acquisition	0.00	100,000.00	100,000.00	0.00	100,000.00	0.00
58080 Vehicles	0.00	0.00	0.00	79,141.00	(79,141.00)	inf
58000 Total	s 0.00	280,856.00	280,856.00	84,231.00	196,625.00	29.99
2002 Total	s 198,062.00	330,856.00	528,918.00	247,747.45	281,170.55	46.84
50000 Expenditures Total	s 198,062.00	330,856.00	528,918.00	247,747.45	281,170.55	46.84
30300 State Legislative Appropriation Pr	oject					
10000 Assets						
0001 No Department						

12000 Receivables Original Adjustments Adjusted YTD Balance % Realized 12001 Receivables 0.00 0.00 0.00 0.00 0.00 nan 12000 Totals 0.00 0.00 0.00 0.00 0.00 nan 0001 Totals 0.00 0.00 0.00 0.00 0.00 nan

10000 Assets Totals	0.00	0.00	0.00	0.00	0.00	Item 6.
40000 Revenues						
0001 No Department						
47000 Intergovernmental Grants (Distributions)	Original	Adjustments	Adjusted	YTD	Balance	% Realized
47300 State Legislative Appropriations	1,369,000.00	25,000.00	1,394,000.00	595,986.86	798,013.14	42.75
47000 Totals	1,369,000.00	25,000.00	1,394,000.00	595,986.86	798,013.14	42.75
0001 Totals	1,369,000.00	25,000.00	1,394,000.00	595,986.86	798,013.14	42.75
40000 Revenues Totals	1,369,000.00	25,000.00	1,394,000.00	595,986.86	798,013.14	42.75
50000 Expenditures						
2002 General Administration						
55000 Contractual Services	Original	Adjustments	Adjusted	YTD	Balance	% Realized
55030 Contract - Professional Services	0.00	0.00	0.00	84,150.68	(84,150.68)	inf
55000 Totals	0.00	0.00	0.00	84,150.68	(84,150.68)	inf
56000 Supplies	Original	Adjustments	Adjusted	YTD	Balance	% Realized
56040 Supplies - Furniture/Fixtures/Equipment (Non-Capital)	0.00	0.00	0.00	10,129.36	(10,129.36)	inf
56000 Totals	0.00	0.00	0.00	10,129.36	(10,129.36)	inf
58000 Capital Purchases	Original	Adjustments	Adjusted	YTD	Balance	% Realized
58010 Buildings & Structures	625,000.00	0.00	625,000.00	0.00	625,000.00	0.00
58020 Equipment & Machinery	0.00	0.00	0.00	10,231.68	(10,231.68)	inf
58030 Furniture & Fixtures	0.00	0.00	0.00	13,519.87	(13,519.87)	inf
58040 Infrastructure	60,000.00	0.00	60,000.00	0.00	60,000.00	0.00
58070 Library/Museum Acquisition	10,000.00	0.00	10,000.00	0.00	10,000.00	0.00
58080 Vehicles	424,000.00	0.00	424,000.00	424,000.00	0.00	100.00
58999 Other Capital Purchases	250,000.00	0.00	250,000.00	50,124.10	199,875.90	20.05
58000 Totals	1,369,000.00	0.00	1,369,000.00	497,875.65	871,124.35	36.37
2002 Totals	1,369,000.00	0.00	1,369,000.00	592,155.69	776,844.31	43.25
50000 Expenditures Totals	1,369,000.00	0.00	1,369,000.00	592,155.69	776,844.31	43.25
60000 Other Financing Sources						
0001 No Department						
61000 Transfers	Original	Adjustments	Adjusted	YTD	Balance	% Realized
61100 Transfers In	0.00	83,703.00	83,703.00	82,026.30	1,676.70	98.00
61200 Transfers Out	0.00	(100,000.00)	(100,000.00)	(85,857.47)	(14,142.53)	85.86
61000 Totals	0.00	(16,297.00)	(16,297.00)	(3,831.17)	(12,465.83)	23.51
0001 Totals	0.00	(16,297.00)	(16,297.00)	(3,831.17)	(12,465.83)	23.51
60000 Other Financing Sources Totals	0.00	(16,297.00)	(16,297.00)	(3,831.17)	(12,465.83)	23.51
30400 Road/Street Projects						
40000 Revenues						
0001 No Department						
47000 Intergovernmental Grants (Distributions)	Original	Adjustments	Adjusted	YTD	Balance	% Realized
47050 State - Co-op (DOT)	504,909.00	0.00	504,909.00	205,492.99	299,416.01	40.70
47000 Totals	504,909.00	0.00	504,909.00	205,492.99	299,416.01	40.70
0001 Totals	504,909.00	0.00	504,909.00	205,492.99	299,416.01	40.70
40000 Revenues Totals	504,909.00	0.00	504,909.00	205,492.99	299,416.01	40.70
50000 Expenditures				,	,	
2002 General Administration						
58000 Capital Purchases	Original	Adjustments	Adjusted	YTD	Balance	% Realized
58090 Roadways/Bridges	604,424.00	0.00	604,424.00	249,467.95	354,956.05	41.27
58000 Totals	604,424.00	0.00	604,424.00	249,467.95	354,956.05	41.27
2002 Totals	604,424.00	0.00	604,424.00	249,467.95	354,956.05	41.27
50000 Expenditures Totals	604,424.00	0.00	604,424.00	249,467.95	354,956.05	41.27
60000 Other Financing Sources			, .=	-,	,	
0001 No Department						
61000 Transfers	Original	Adjustments	Adjusted	YTD	Balance	% Realized
	g	,				

61100 Transfers In	99,516.00	0.00	99,516.00	43,974.96	55,541.04	Item 6.
61000 Totals	99,516.00	0.00	99,516.00	43,974.96	55,541.04	44.19
0001 Totals	99,516.00	0.00	99,516.00	43,974.96	55,541.04	44.19
60000 Other Financing Sources Totals	99,516.00	0.00	99,516.00	43,974.96	55,541.04	44.19
39900 Other Capital Projects						
10000 Assets						
0001 No Department 12000 Receivables	Original	Adjustments	Adjusted	YTD	Balance	% Realized
12000 Receivables	Original	Adjustments	Adjusted 0.00	0.00	0.00	nan
12001 Receivables	0.00	0.00 0.00	0.00	0.00	0.00 0.00	nan
0001 Totals	0.00	0.00	0.00	0.00	0.00	nan
10000 Assets Totals	0.00	0.00	0.00	0.00	0.00	nan
40000 Revenues						
0001 No Department						
46000 Miscellaneous Revenues	Original	Adjustments	Adjusted	YTD	Balance	% Realized
46300 Loan Proceeds	300,000.00	0.00	300,000.00	300,000.00	0.00	100.00
46000 Totals	300,000.00	0.00	300,000.00	300,000.00	0.00	100.00
47000 Intergovernmental Grants (Distributions)	Original	Adjustments	Adjusted	YTD	Balance	% Realized
47399 Other State Distributions (restricted)	0.00	300,000.00	300,000.00	0.00	300,000.00	0.00
47000 Totals	0.00	300,000.00	300,000.00	0.00	300,000.00	0.00
0001 Totals	300,000.00	300,000.00	600,000.00	300,000.00	300,000.00	50.00
40000 Revenues Totals	300,000.00	300,000.00	600,000.00	300,000.00	300,000.00	50.00
50000 Expenditures						
2002 General Administration						
54000 Purchased Property Services	Original	Adjustments	Adjusted	YTD	Balance	% Realized
54010 Maintenance & Repairs - Building/Structure	0.00	0.00	0.00	720.00	(720.00)	inf
54000 Totals	0.00	0.00	0.00	720.00	(720.00)	inf
55000 Contractual Services	Original	Adjustments	Adjusted	YTD	Balance	% Realized
55030 Contract - Professional Services	95,000.00	0.00	95,000.00	30,282.42	64,717.58	31.88
55000 Totals	95,000.00	0.00	95,000.00	30,282.42	64,717.58	31.88
56000 Supplies	Original	Adjustments	Adjusted	YTD	Balance	% Realized
56020 Supplies - General Office	0.00	0.00	0.00	122.39	(122.39)	inf
56040 Supplies - Furniture/Fixtures/Equipment (Non-Capital)	0.00	0.00	0.00	10,512.20	(10,512.20)	inf
56000 Totals	0.00 Original	0.00	0.00	10,634.59 YTD	(10,634.59) Balance	inf % Realized
57130 Rent of Equipment/Machinery	Original 0.00	Adjustments 0.00	Adjusted 0.00	13,856.83	Balance (13,856.83)	% Realized
57130 Kent of Equipment Machinery	0.00	0.00 0.00	0.00	13,856.83	(13,856.83)	inf
58000 Capital Purchases	Original	Adjustments	Adjusted	13,030.05 YTD	Balance	% Realized
58010 Buildings & Structures	158,382.00	0.00	158,382.00	31,218.65	127,163.35	19.71
58020 Equipment & Machinery	0.00	0.00	0.00	16,146.45	(16,146.45)	inf
58030 Furniture & Fixtures	0.00	0.00	0.00	32,077.72	(32,077.72)	inf
58040 Infrastructure	60,000.00	40,000.00	100,000.00	81,395.46	18,604.54	81.40
58050 Land Acquisition	0.00	0.00	0.00	92,364.53	(92,364.53)	inf
58080 Vehicles	30,000.00	0.00	30,000.00	59,446.00	(29,446.00)	198.15
58090 Roadways/Bridges	0.00	400,000.00	400,000.00	0.00	400,000.00	0.00
58100 Street Lighting/Traffic Signals/Signs	0.00	30,000.00	30,000.00	11,966.67	18,033.33	39.89
58000 Totals	248,382.00	470,000.00	718,382.00	324,615.48	393,766.52	45.19
2002 Totals	343,382.00	470,000.00	813,382.00	380,109.32	433,272.68	46.73
50000 Expenditures Totals	343,382.00	470,000.00	813,382.00	380,109.32	433,272.68	46.73
60000 Other Financing Sources						
0001 No Department						
61000 Transfers	Original	Adjustments	Adjusted	YTD	Balance	% Realized
61100 Transfers In	343,382.00	170,000.00	513,382.00	380,109.32	133,272.68	74.04

61200 Transfers Out	(300,000.00)	0.00	(300,000.00)	(300,000.00)	0.00	ltem 6.
61000 Totals	43,382.00	170,000.00	213,382.00	80,109.32	133,272.68	37.34
0001 Totals	43,382.00	170,000.00	213,382.00	80,109.32	133,272.68	37.54
60000 Other Financing Sources Totals	43,382.00	170,000.00	213,382.00	80,109.32	133,272.68	37.54
40400 NMFA Loan Debt Service						
10000 Assets						
0001 No Department						
10100 Cash Assets	Original	Adjustments	Adjusted	YTD	Balance	% Realized
10102 Restricted Cash	18.00	0.00	18.00	18.00	0.00	100.00
10100 Totals	18.00	0.00	18.00	18.00	0.00	100.00
0001 Totals	18.00	0.00	18.00	18.00	0.00	100.00
10000 Assets Totals	18.00	0.00	18.00	18.00	0.00	100.00
20000 Liabilities						
0001 No Department						
21000 Payables	Original	Adjustments	Adjusted	YTD	Balance	% Realized
21001 Payables	0.00	0.00	0.00	0.38	(0.38)	inf
21000 Totals	0.00	0.00	0.00	0.38	(0.38)	inf
0001 Totals	0.00	0.00	0.00	0.38	(0.38)	inf
20000 Liabilities Totals	0.00	0.00	0.00	0.38	(0.38)	inf
40000 Revenues						
0001 No Department	0.1.1.1	• •	• 11		D ata and	
46000 Miscellaneous Revenues	Original	Adjustments	Adjusted	YTD	Balance	% Realized
46030 Interest Income	1,000.00	0.00	1,000.00	75.12	924.88	7.51
46000 Totals	1,000.00	0.00	1,000.00	75.12	924.88	7.51
0001 Totals	1,000.00	0.00	1,000.00	75.12	924.88	7.51
40000 Revenues Totals 50000 Expenditures	1,000.00	0.00	1,000.00	75.12	924.88	7.51
2002 General Administration						
59000 Debt Service	Original	Adjustments	Adjusted	YTD	Balance	% Realized
59010 Debt Service - Principal Payments	54,464.00	0.00	54,464.00	54,464.00	0.00	100.00
59020 Debt Service - Enterest Payments	1,090.00	0.00	1,090.00	1,034.82	55.18	94.94
59050 Commitments and Other Fees	1,000.00	0.00	1,000.00	75.94	924.06	7.59
59000 Totals	56,554.00	0.00	56,554.00	55,574.76	979.24	98.27
2002 Totals	56,554.00	0.00	56,554.00	55,574.76	979.24	98.27
50000 Expenditures Totals	56,554.00	0.00	56,554.00	55,574.76	979.24	98.27
60000 Other Financing Sources	00,004100	0.00	00,004.00	00,01 411 0	010124	00.27
0001 No Department						
61000 Transfers	Original	Adjustments	Adjusted	YTD	Balance	% Realized
61100 Transfers In	55,554.00	0.00	55,554.00	55,537.00	17.00	99.97
61000 Totals	55,554.00	0.00	55,554.00	55,537.00	17.00	99.97
0001 Totals	55,554.00	0.00	55,554.00	55,537.00	17.00	99.97
60000 Other Financing Sources Totals	55,554.00	0.00	55,554.00	55,537.00	17.00	99.97
ALL FUNDS	Original	Adjustments	Adjusted	YTD	Balance	% Realized
10000 Assets	3,412,540.17	27,887.50	3,440,427.67	2,698,273.39	742,154.28	78.43

Original	Aujustinentis	Aujusteu	110	Dalance	/0 Iteanzeu
3,412,540.17	27,887.50	3,440,427.67	2,698,273.39	742,154.28	78.43
0.00	0.00	0.00	2,919.61	(2,919.61)	inf
4,351,245.00	1,206,567.00	5,557,812.00	4,110,350.06	1,447,461.94	73.96
4,659,231.00	1,135,506.00	5,794,737.00	3,194,447.27	2,600,289.73	55.13
0.00	0.00	0.00	(0.00)	0.00	(inf)
	3,412,540.17 0.00 4,351,245.00 4,659,231.00	3,412,540.17 27,887.50 0.00 0.00 4,351,245.00 1,206,567.00 4,659,231.00 1,135,506.00	3,412,540.17 27,887.50 3,440,427.67 0.00 0.00 0.00 4,351,245.00 1,206,567.00 5,557,812.00 4,659,231.00 1,135,506.00 5,794,737.00	3,412,540.17 27,887.50 3,440,427.67 2,698,273.39 0.00 0.00 0.00 2,919.61 4,351,245.00 1,206,567.00 5,557,812.00 4,110,350.06 4,659,231.00 1,135,506.00 5,794,737.00 3,194,447.27	3,412,540.17 27,887.50 3,440,427.67 2,698,273.39 742,154.28 0.00 0.00 0.00 2,919.61 (2,919.61) 4,351,245.00 1,206,567.00 5,557,812.00 4,110,350.06 1,447,461.94 4,659,231.00 1,135,506.00 5,794,737.00 3,194,447.27 2,600,289.73



Pooled Cash Report

Rio Communities, NM

For the Period Ending 6/30/2022

ACCOUNT #	ACCOUNT	AME	BEGINNI BALANC		CURRENT ACTIVITY	CURRENT BALANCE
CLAIM ON CASH						
11000-0001-10199	Claim on Cash	- Pooled Cash	2,447,7	732 34	(63,351.55)	2,384,380.79
20100-0001-10199		- Pooled Cash		80.00	31.00	7,111.00
20200-0001-10199		- Pooled Cash	,	763.98	(5,720.84)	21,043.14
20600-0001-10199		- Pooled Cash	,	27.87	(85.76)	2,042.11
20900-0001-10199	Claim on Cash	- Pooled Cash	,	796.34	(94,693.99)	11,102.35
21100-0001-10199	Claim on Cash	- Pooled Cash	,	0.00	0.00	0.00
21600-0001-10199	Claim on Cash	- Pooled Cash	20,2	232.73	1,096.22	21,328.95
26000-0001-10199	Claim on Cash	I	561,0	96.50	0.00	561,096.50
29500-0001-10199	Claim on Cash	I	326,3	322.52	0.00	326,322.52
<u>29600-0001-10199</u>	Claim on Cash	- Pooled Cash	11,0)39.05	3,780.09	14,819.14
<u>29700-0001-10199</u>	Claim on Cash	- Pooled Cash	157,2	289.77	914.91	158,204.68
<u>29800-0001-10199</u>	Claim on Cash	- Pooled Cash		0.00	0.00	0.00
<u>29900-0001-10199</u>	Claim on Cash	- Pooled Cash		0.00	0.00	0.00
<u>30300-0001-10199</u>	Claim on Cash	- Pooled Cash	60,8	357.47	(60,857.47)	0.00
<u>30400-0001-10199</u>	Claim on Cash	- Pooled Cash		0.00	0.00	0.00
<u>39900-0001-10199</u>	Claim on Cash	- Pooled Cash	(59,4	84.22)	59,484.22	0.00
40400-0001-10199	Claim on Cash	- Pooled Cash		0.00	0.00	0.00
TOTAL CLAIM ON CAS	SH		3,666,8	354.35	(159,403.17)	3,507,451.18
CASH IN BANK						
Cash in Bank						
<u>99000-0001-10101</u>	Unrestricted (Cash	3,666,8	354.35	(159,403.17)	3,507,451.18
TOTAL: Cash in Bank			3,666,8	354.35	(159,403.17)	3,507,451.18
TOTAL CASH IN BANK	(3,666,8	354.35	(159,403.17)	3,507,451.18
DUE TO OTHER FUNDS						
<u>99000-0001-10902</u>	Due From Oth	er Funds - Pooled Cash		(9.00)	9.00	0.00
99000-0001-21199	Due To Other	Funds - Pooled Cash	3,666,8	354.35	(159,403.17)	3,507,451.18
TOTAL DUE TO OTHE	R FUNDS		3,666,8	345.35	(159,394.17)	3,507,451.18
Claim on Cash	3,507,451.18	Claim on Cash	3,507,451.18	Cash	ı in Bank	3,507,451.18
Cash in Bank	3,507,451.18	Due To Other Funds	3,507,451.18	Due	To Other Funds	3,507,451.18
Difference	0.00	Difference	0.00	Diffe	erence	0.00

ACCOUNT #	ACCOUNT NAME		BEGINNI BALANC		CURRENT ACTIVITY	CURRI BALAN	Item 6.
			BALANC		ACTIVITY	DALAI	
ACCOUNTS PAYABLE PEND	ING						
<u>11000-0001-21399</u>	AP Pending - Pooled	Cash	15,5	512.41	(15,512.41)		0.00
20100-0001-21399	AP Pending - Pooled	Cash		9.00	(9.00)		0.00
<u>20200-0001-21399</u>	AP Pending - Pooled	Cash		0.00	0.00		0.00
20600-0001-21399	AP Pending - Pooled	Cash		0.00	0.00		0.00
20900-0001-21399	AP Pending - Pooled	Cash	2,2	291.62	(2,291.62)		0.00
21100-0001-21399	AP Pending - Pooled	Cash		0.00	0.00		0.00
21600-0001-21399	AP Pending - Pooled	Cash		0.00	0.00		0.00
26000-0001-21399	AP Pending - Pooled	Cash		0.00	0.00		0.00
<u>29500-0001-21399</u>	AP Pending - Pooled	Cash		0.00	0.00		0.00
29600-0001-21399	AP Pending - Pooled	Cash		0.00	0.00		0.00
<u>29700-0001-21399</u>	AP Pending - Pooled	Cash		(14.07)		0.00	
<u>29800-0001-21399</u>	AP Pending - Pooled	Cash		0.00	0.00		0.00
<u>29900-0001-21399</u>	AP Pending - Pooled	Cash		0.00	0.00		0.00
<u>30300-0001-21399</u>	AP Pending - Pooled	Cash		0.00	0.00		0.00
30400-0001-21399	AP Pending - Pooled	Cash		0.00	0.00		0.00
<u>39900-0001-21399</u>	AP Pending - Pooled	Cash		0.00	0.00		0.00
<u>40400-0001-21399</u>	AP Pending - Pooled	Cash		0.00	0.00		0.00
TOTAL ACCOUNTS PAYAE		17,8	327.10	(17,827.10)		0.00	
DUE FROM OTHER FUNDS							
	Due Frenz Other Fre		(45.5	12 44)	15,512.41		0.00
<u>99000-0001-10901</u>	Due From Other Fur		(15,5	(15,512.41)			0.00
<u>99000-0001-10903</u>	Due From Other Fur			0.00	0.00		0.00
<u>99000-0001-10904</u>	Due From Other Fur		(2.2	0.00	0.00		0.00
<u>99000-0001-10905</u>	Due From Other Fur		(2,2	91.62)	2,291.62		0.00
<u>99000-0001-10906</u>	Due From Other Fur			0.00	0.00		0.00
<u>99000-0001-10907</u>	Due From Other Fur			0.00	0.00		0.00
<u>99000-0001-10908</u>	Due From Other Fur		,	0.00	0.00		0.00
<u>99000-0001-10909</u>	Due From Other Fur		(14.07)	14.07		0.00
<u>99000-0001-10910</u>	Due From Other Fur			0.00	0.00		0.00
<u>99000-0001-10911</u>	Due From Other Fur			0.00	0.00		0.00
99000-0001-10912	Due From Other Fur			0.00	0.00		0.00
<u>99000-0001-10913</u>	Due From Other Fur			0.00	0.00		0.00
99000-0001-10914	Due From Other Fur			0.00	0.00		0.00
99000-0001-10915	Due From Other Fur			0.00	0.00		0.00
<u>99000-0001-10916</u>		ther Funds - Pooled Cash		0.00	0.00		0.00
TOTAL DUE FROM OTHEF	R FUNDS		(17,8	18.10)	17,818.10		0.00
ACCOUNTS PAYABLE							
<u>99000-0001-21001</u>	99000-0001-21001 Accounts Payables - Pooled		4,8	391.60	(4,891.60)		0.00
TOTAL ACCOUNTS PAYABLE			4,8	391.60	(4,891.60)		0.00
	0.00		0.00	D. 5	out other 5		0.00
AP Pending	0.00	AP Pending	0.00		om Other Funds		0.00
Due From Other Funds	0.00	Accounts Payable	0.00	Accour		0.00	
Difference	0.00	Difference	0.00	Differe	ence		0.00



Rio Communities, NM

Non Pooled Cash

Account Summary

Date Range: 07/01/2021 - 06/30/2022

	Beginning Balance	Bank Drafts	Checks	Deposits	EFTs	SVC Charges	Interest	Misc / None	Net Change	Ending Balance	Avg Daily Bal
11000 - General Operating Fund											
11000-0001-10109	36.45	0.00	0.00	0.00	0.00	0.00	0.00	0.00	0.00	36.45	36.45
11000-0001-10110	40.00	0.00	0.00	0.00	0.00	0.00	0.00	0.00	0.00	40.00	40.00
Fund 11000 Total:	76.45	0.00	0.00	0.00	0.00	0.00	0.00	0.00	0.00	76.45	
40400 - NMFA Loan Debt Service	- 3629-PP										
40400-0001-10103	17.62	0.00	0.00	55,537.19	0.00	0.00	19.95	-55,574.76	-17.62	0.00	38,699.68
Fund 40400 Total:	17.62	0.00	0.00	55,537.19	0.00	0.00	19.95	-55,574.76	-17.62	0.00	
40401 - NMFA Loan Debt Service	- PPRF-5599										
40401-0001-10103	0.00	0.00	0.00	0.00	0.00	0.00	54.98	0.00	54.98	54.98	37.89
Fund 40401 Total:	0.00	0.00	0.00	0.00	0.00	0.00	54.98	0.00	54.98	54.98	

F

Fund Summary

Fund	Beginning Balance	Bank Drafts	Checks	Deposits	EFTs	SVC Charges	Interest	Misc / None	Net Change	Ending Balance
11000	76.45	0.00	0.00	0.00	0.00	0.00	0.00	0.00	0.00	76.45
40400	17.62	0.00	0.00	55,537.19	0.00	0.00	19.95	-55,574.76	-17.62	0.00
40401	0.00	0.00	0.00	0.00	0.00	0.00	54.98	0.00	54.98	54.98
Report Total:	94.07	0.00	0.00	55,537.19	0.00	0.00	74.93	-55,574.76	37.36	131.43

F



Rio Communities, NM

Revenue & Expense

Account Summary

For Fiscal: 2021-2022 Period Ending: 06/30/2022

		Original Total Budget	Current Total Budget	Period Activity	Fiscal Activity	Variance Favorable (Unfavorable)	Percent Used
Fund: 11000 - General Op	erating Fund						
Department: 0001 - No	Department						
<u>11000-0001-41100</u>	Franchise Tax	185,000.00	185,000.00	11,734.87	198,422.09	13,422.09	107.26 %
<u>11000-0001-41250</u>	Gross Receipts Tax-Municipal Local O	206,000.00	300,000.00	26,469.51	316,591.21	16,591.21	105.53 %
<u>11000-0001-41251</u>	Gross Receipts Tax - Municipal Infrast	21,744.00	21,744.00	1,812.00	21,444.00	-300.00	98.62 %
<u>11000-0001-41259</u>	Compensating Tax	0.00	2,100.00	265.63	1,762.78	-337.22	83.94 %
<u>11000-0001-41260</u>	Interstate Telecom Gross Receipts	0.00	315.00	9.79	328.85	13.85	104.40 %
<u>11000-0001-41500</u>	Property Tax - Current	234,179.00	234,179.00	64,823.20	235,273.81	1,094.81	100.47 %
<u>11000-0001-41510</u>	Property Tax - Prior Year	4,000.00	8,000.00	552.86	8,251.59	251.59	103.14 %
<u>11000-0001-42401</u>	GRT Shared - Municipal Equivalent Di	206,000.00	292,500.00	24,927.77	305,216.08	12,716.08	104.35 %
<u>11000-0001-42600</u>	Motor Vehicle Excise Tax	22,400.00	22,400.00	0.00	19,210.74	-3,189.26	85.76 %
<u>11000-0001-42900</u>	Other State Shared Taxes	17,120.00	47,120.00	0.00	17,120.50	-29,999.50	36.33 %
<u>11000-0001-43100</u>	Animal Licenses	500.00	500.00	20.00	140.00	-360.00	28.00 %
<u>11000-0001-43300</u>	Building Permit	2,500.00	2,500.00	225.00	1,125.00	-1,375.00	45.00 %
<u>11000-0001-43400</u>	Business Licenses/Registration	3,000.00	3,000.00	0.00	0.00	-3,000.00	0.00 %
<u>11000-0001-43800</u>	Zoning Permits	150.00	450.00	0.00	225.00	-225.00	50.00 %
<u>11000-0001-43900</u>	Other Licenses and Permits	6,500.00	6,500.00	145.00	1,201.00	-5,299.00	18.48 %
<u>11000-0001-44030</u>	Animal Pound Fees	0.00	500.00	0.00	225.00	-275.00	45.00 %
<u>11000-0001-45020</u>	Court Fines	1,200.00	1,200.00	0.00	456.00	-744.00	38.00 %
<u>11000-0001-46020</u>	Insurance Recoveries	0.00	33,130.00	0.00	33,129.62	-0.38	100.00 %
<u>11000-0001-46030</u>	Interest Income	0.00	1,500.00	826.79	2,090.42	590.42	139.36 %
<u>11000-0001-46060</u>	Reimbursements/Refunds	0.00	4,250.00	935.35	8,070.38	3,820.38	189.89 %
11000-0001-46091	Sale of Fixed Assets	0.00	0.00	2,475.00	6,060.35	6,060.35	0.00 %
<u>11000-0001-46099</u>	Sales - Other	0.00	0.00	0.00	5.00	5.00	0.00 %
<u>11000-0001-47060</u>	State-Emergency/Disaster Relief(Ho	0.00	81,500.00	0.00	0.00	-81,500.00	0.00 %
11000-0001-47140	Small Cities Assistance (TRD)	175,000.00	385,911.00	0.00	385,910.68	-0.32	100.00 %
11000-0001-47398	Other State Distributions (operational)	6,000.00	6,000.00	0.00	0.00	-6,000.00	0.00 %
<u>11000-0001-47499</u>	Other State Grants	0.00	0.00	0.00	3,639.31	3,639.31	0.00 %
	Department: 0001 - No Department Total:	1,091,293.00	1,640,299.00	135,222.77	1,565,899.41	-74,399.59	95.46 %
Department: 1001 - Gov	verning Body						
<u>11000-1001-53010</u>	Travel - Elected Officials	500.00	500.00	0.00	1,269.20	-769.20	253.84 %
11000-1001-56020	Supplies - General Office	0.00	250.00	0.00	157.30	92.70	62.92 %
<u>11000-1001-57050</u>	Employee Training	500.00	500.00	0.00	830.00	-330.00	166.00 %
<u>11000-1001-57070</u>	Insurance - General Liability/Property	0.00	1,900.00	0.00	1,898.14	1.86	99.90 %
<u>11000-1001-57071</u>	Surety Bonding	250.00	250.00	0.00	0.00	250.00	0.00 %
	Department: 1001 - Governing Body Total:	1,250.00	3,400.00	0.00	4,154.64	-754.64	122.20 %
Department: 1009 - Mu	nicipal Court						
<u>11000-1009-51010</u>	Salaries - Elected Officials	3,600.00	3,600.00	300.00	3,600.00	0.00	100.00 %
<u>11000-1009-51030</u>	Salaries - Term Position	150.00	150.00	0.00	0.00	150.00	0.00 %
<u>11000-1009-51040</u>	Salaries - Part-Time Positions	4,000.00	4,000.00	276.84	2,143.26	1,856.74	53.58 %
<u>11000-1009-51050</u>	Salaries - Temporary Positions	1,000.00	1,000.00	0.00	0.00	1,000.00	0.00 %
<u>11000-1009-52010</u>	FICA - Regular	550.00	550.00	36.45	357.90	192.10	65.07 %
<u>11000-1009-52011</u>	FICA - Medicare	135.00	135.00	8.52	83.70	51.30	62.00 %
<u>11000-1009-52020</u>	Retirement	306.00	306.00	19.48	150.98	155.02	49.34 %
<u>11000-1009-52090</u>	Unemployment Compensation	110.00	110.00	0.91	7.24	102.76	6.58 %
<u>11000-1009-52110</u>	Workers' Compensation Employer's F	20.00	20.00	0.14	0.46	19.54	2.30 %
<u>11000-1009-52120</u>	Workers' Compensation (Self Insured)	150.00	150.00	0.00	0.00	150.00	0.00 %
<u>11000-1009-53010</u>	Travel - Elected Officials	500.00	500.00	370.86	370.86	129.14	74.17 %
<u>11000-1009-53030</u>	Travel - Employees	500.00	500.00	334.12	334.12	165.88	66.82 %
<u>11000-1009-56010</u>	Software	1,878.00	1,878.00	0.00	0.00	1,878.00	0.00 %
<u>11000-1009-56020</u>	Supplies - General Office	500.00	500.00	73.34	289.07	210.93	57.81 %
11000-1009-56040	Supplies-Furniture/Fixtures/Equipme	1,000.00	1,000.00	0.00	1,235.51	-235.51	123.55 %

58

For Fiscal: 2021-2022 Period Ending

ltem 6.	
---------	--

2

Employee Training Surety Bonding Postage Subscriptions & Dues partment: 1009 - Municipal Court Total: Datation of the Wages FICA - Regular FICA - Medicare Retirement Health and Medical Premiums Life Insurance Premiums Vision Insurance Medical Premiums Unemployment Compensation Workers' Compensation Employer's F Workers' Compensation Self Insured) Travel - Employees Maintenance & Repairs - Vehicles Software Supplies - General Office Supplies - Vehicle Fuel Employee Training Surety Bonding Printing/Publishing/Advertising	Original Total Budget 1,500.00 500.00 150.00 300.00 300.00 1550.00 2,400.00 5,555.00 1,300.00 6,670.00 15,216.00 165.00 5550.00 1,500.00 0,000 5,550.00 1,500.00 1,500.00 0,000 2,500.00 0,000 2,500.00 0,000	Current Total Budget 8,000.00 500.00 150.00 300.00 23,349.00 23,349.00 23,349.00 23,349.00 23,349.00 23,349.00 150.00 2,400.00 5,555.00 1,300.00 6,670.00 15,216.00 935.00 165.00 550.00 1,000.00 0,000 0,000 2,50.00 500.00 0,000	Period Activity 0.00 0.00 0.00 1,420.66 10,433.72 0.00 604.77 141.44 852.25 2,538.20 8.84 155.08 22,538.20 8.84 155.08 26.64 -63.91 4.60 0.00 63.81 0.00 63.81 0.00 0.00 0.33.00	Fiscal Activity 6,368.79 0.00 111.48 285.00 15,338.37 98,737.81 0.00 5,826.87 1,362.72 7,351.23 18,594.78 61.88 1,085.56 186.48 56.07 11.50 644.00 605.77 155.00 28.84 159.62	Variance Favorable (Unfavorable) 1,631.21 500.00 38.52 15.00 8,010.63 7.00 8,010.63 7.00 8,010.63 7.00 8,010.63 7.00 7.00 7.00 7.00 7.00 7.00 7.00 7.0	Percent Used 79.61 % 0.00 % 74.32 % 95.00 % 65.69 % 113.33 % 0.00 % 104.89 % 104.82 % 110.21 % 122.21 % 112.51 % 116.10 % 113.02 % 115.00 % 10.19 % 60.58 % 0.00 % 0.00 % 63.85 %
Surety Bonding Postage Subscriptions & Dues Deartment: 1009 - Municipal Court Total: Salaries - Full-Time Positions Salaries - Other Wages FICA - Regular FICA - Medicare Retirement Health and Medical Premiums Life Insurance Premiums Dental Insurance Premiums Vision Insurance Medical Premiums Unemployment Compensation Workers' Compensation Employer's F Workers' Compensation (Self Insured) Travel - Employees Maintenance & Repairs - Vehicles Software Supplies - General Office Supplies - General Office Supplies - Vehicle Fuel Employee Training Surety Bonding	500.00 150.00 300.00 16,849.00 2,400.00 2,400.00 5,555.00 1,300.00 6,670.00 15,216.00 15,216.00 15,200 165.00 165.00 10,00 0.00 0.00 250.00 1,000.00 0.00 0.00 1,000.00 0.00	500.00 150.00 300.00 23,349.00 87,125.00 2,400.00 5,555.00 1,300.00 6,670.00 15,216.00 55.00 935.00 165.00 550.00 10.00 550.00 1,000.00 0.00 250.00 500.00	0.00 0.00 1,420.66 10,433.72 0.00 604.77 141.44 852.25 2,538.20 8.84 155.08 26.64 -63.91 4.60 0.00 63.81 0.00 63.81 0.00 0.00	0.00 111.48 285.00 15,338.37 98,737.81 0.00 5,826.87 1,362.72 7,351.23 18,594.78 61.88 1,085.56 186.48 56.07 11.50 644.00 605.77 155.00 28.84 159.62	500.00 38.52 15.00 8,010.63 -11,612.81 2,400.00 -271.87 -62.72 -681.23 -681.23 -681.23 -68.88 -150.56 -21.48 493.93 -1.50 -94.00 394.23 -94.00	0.00 % 74.32 % 95.00 % 65.69 % 113.33 % 0.00 % 104.89 % 104.82 % 110.21 % 122.21 % 112.51 % 112.51 % 113.02 % 10.19 % 115.00 % 117.09 % 60.58 % 0.00 %
Postage Subscriptions & Dues Dartment: 1009 - Municipal Court Total: Salaries - Full-Time Positions Salaries - Other Wages FICA - Regular FICA - Medicare Retirement Health and Medical Premiums Life Insurance Premiums Dental Insurance Premiums Vision Insurance Medical Premiums Unemployment Compensation Workers' Compensation Employer's F Workers' Compensation (Self Insured) Travel - Employees Maintenance & Repairs - Vehicles Software Supplies - General Office Supplies - General Office Supplies - Vehicle Fuel Employee Training Surety Bonding	150.00 300.00 16,849.00 2,400.00 5,555.00 1,300.00 6,670.00 15,216.00 935.00 935.00 165.00 165.00 165.00 10.00 550.00 1,000.00 0.00 250.00 500.00 0.00 0.00 1,000.00	150.00 300.00 23,349.00 87,125.00 2,400.00 5,555.00 1,300.00 6,670.00 15,216.00 550.00 165.00 165.00 165.00 10.00 550.00 1,000.00 0.00 250.00	0.00 0.00 1,420.66 10,433.72 0.00 604.77 141.44 852.25 2,538.20 8.84 155.08 26.64 -63.91 4.60 0.00 63.81 0.00 63.81 0.00 0.00 33.00	111.48 285.00 15,338.37 98,737.81 0.00 5,826.87 1,362.72 7,351.23 18,594.78 61.88 1,085.56 186.48 56.07 11.50 644.00 605.77 155.00 28.84 159.62	38.52 15.00 8,010.63 -11,612.81 2,400.00 -271.87 -62.72 -681.23 -681.23 -3,378.78 -6.88 -150.56 -21.48 493.93 -1.50 -94.00 394.23 -94.00 394.23 -155.00	74.32 % 95.00 % 65.69 % 113.33 % 0.00 % 104.89 % 104.82 % 110.21 % 122.21 % 112.51 % 112.51 % 112.51 % 113.02 % 10.19 % 115.00 % 117.09 % 60.58 % 0.00 %
Subscriptions & Dues partment: 1009 - Municipal Court Total: Salaries - Full-Time Positions Salaries - Other Wages FICA - Regular FICA - Medicare Retirement Health and Medical Premiums Life Insurance Premiums Dental Insurance Premiums Vision Insurance Medical Premiums Unemployment Compensation Workers' Compensation Employer's F Workers' Compensation Employer's F Workers' Compensation Self Insured) Travel - Employees Maintenance & Repairs - Vehicles Software Supplies - General Office Supplies - Vehicle Fuel Employee Training Surety Bonding	300.00 16,849.00 2,400.00 5,555.00 1,300.00 6,670.00 15,216.00 935.00 935.00 165.00 165.00 165.00 10,000 0,000 0,000 250.00 0,000 0,	300.00 23,349.00 87,125.00 2,400.00 5,555.00 1,300.00 6,670.00 15,216.00 935.00 935.00 165.00 165.00 10.00 550.00 1,000.00 0.00 250.00 500.00	0.00 1,420.66 10,433.72 0.00 604.77 141.44 852.25 2,538.20 8.84 155.08 26.64 -63.91 4.60 0.00 63.81 0.00 63.81 0.00 0.00 33.00 0.00	285.00 15,338.37 98,737.81 0.00 5,826.87 1,362.72 7,351.23 18,594.78 61.88 1,085.56 186.48 56.07 11.50 644.00 605.77 155.00 28.84 159.62	15.00 8,010.63 -11,612.81 2,400.00 -271.87 -62.72 -681.23 -681.23 -3,378.78 -6.88 -150.56 -21.48 493.93 -1.50 -94.00 394.23 -155.00 -28.84	95.00 % 65.69 % 113.33 % 0.00 % 104.89 % 104.82 % 110.21 % 122.21 % 112.51 % 112.51 % 115.00 % 115.00 % 117.09 % 60.58 % 0.00 %
Salaries - Full-Time Positions Salaries - Other Wages FICA - Regular FICA - Regular FICA - Medicare Retirement Health and Medical Premiums Life Insurance Premiums Dental Insurance Premiums Vision Insurance Medical Premiums Unemployment Compensation Workers' Compensation Employer's F Workers' Compensation Self Insured) Travel - Employees Maintenance & Repairs - Vehicles Software Supplies - General Office Supplies - General Office Supplies - Vehicle Fuel Employee Training Surety Bonding	16,849.00 87,125.00 2,400.00 5,555.00 1,300.00 6,670.00 15,216.00 935.00 935.00 165.00 165.00 10.00 550.00 1,000.00 0.00 250.00 500.00 0.00 0.00 1,000.00	23,349.00 87,125.00 2,400.00 5,555.00 1,300.00 6,670.00 15,216.00 935.00 165.00 165.00 10.00 550.00 1,000.00 0.00 250.00 500.00	1,420.66 10,433.72 0.00 604.77 141.44 852.25 2,538.20 8.84 155.08 26.64 -63.91 4.60 0.00 63.81 0.00 0.00 33.00 0.00	15,338.37 98,737.81 0.00 5,826.87 1,362.72 7,351.23 18,594.78 61.88 1,085.56 186.48 56.07 11.50 644.00 605.77 155.00 28.84 159.62	8,010.63 -11,612.81 2,400.00 -271.87 -62.72 -681.23 -3,378.78 -6.88 -150.56 -21.48 493.93 -1.50 -94.00 394.23 -155.00 -28.84	65.69 % 113.33 % 0.00 % 104.89 % 104.82 % 110.21 % 122.21 % 112.51 % 112.51 % 115.00 % 117.09 % 60.58 % 0.00 %
Salaries - Full-Time Positions Salaries - Other Wages FICA - Regular FICA - Regular FICA - Medicare Retirement Health and Medical Premiums Life Insurance Premiums Dental Insurance Premiums Unemployment Compensation Workers' Compensation Employer's F Unemployment Compensation Workers' Compensation Employer's F Workers' Compensation Self Insured) Travel - Employees Maintenance & Repairs - Vehicles Software Supplies - General Office Supplies - Vehicle Fuel Employee Training Surety Bonding	87,125.00 2,400.00 5,555.00 1,300.00 6,670.00 15,216.00 935.00 935.00 165.00 165.00 165.00 10,00 550.00 1,000.00 0.00 250.00 250.00 500.00 0.00 0.	87,125.00 2,400.00 5,555.00 1,300.00 6,670.00 15,216.00 935.00 935.00 165.00 165.00 550.00 1,000 550.00 1,000.00 0.00 250.00	10,433.72 0.00 604.77 141.44 852.25 2,538.20 8.84 155.08 26.64 -63.91 4.60 0.00 63.81 0.00 63.81 0.00 0.00 33.00	98,737.81 0.00 5,826.87 1,362.72 7,351.23 18,594.78 61.88 1,085.56 186.48 56.07 11.50 644.00 605.77 155.00 28.84 159.62	-11,612.81 2,400.00 -271.87 -62.72 -681.23 -3,378.78 -6.88 -150.56 -21.48 493.93 -1.50 -94.00 394.23 -94.00 394.23 -155.00 -28.84	113.33 % 0.00 % 104.89 % 104.82 % 110.21 % 122.21 % 112.51 % 116.10 % 113.02 % 10.19 % 115.00 % 117.09 % 60.58 % 0.00 %
Salaries - Other Wages FICA - Regular FICA - Medicare Retirement Health and Medical Premiums Life Insurance Premiums Dental Insurance Premiums Unemployment Compensation Workers' Compensation Employer's F Workers' Compensation Self Insured) Travel - Employees Maintenance & Repairs - Vehicles Software Supplies - General Office Supplies - General Office Supplies - Vehicle Fuel Employee Training Surety Bonding	2,400.00 5,555.00 1,300.00 6,670.00 15,216.00 935.00 165.00 165.00 10.00 550.00 1,000.00 0.00 0.00 250.00 500.00 0.00 0.00	2,400.00 5,555.00 1,300.00 6,670.00 15,216.00 935.00 935.00 165.00 550.00 10.00 550.00 1,000.00 0.00 250.00	0.00 604.77 141.44 852.25 2,538.20 8.84 155.08 26.64 -63.91 4.60 0.00 63.81 0.00 63.81 0.00 33.00	0.00 5,826.87 1,362.72 7,351.23 18,594.78 61.88 1,085.56 186.48 56.07 11.50 644.00 605.77 155.00 28.84 159.62	2,400.00 -271.87 -62.72 -681.23 -3,378.78 -6.88 -150.56 -21.48 493.93 -1.50 -94.00 394.23 -155.00 -28.84	0.00 % 104.89 % 104.82 % 110.21 % 122.21 % 112.51 % 116.10 % 113.02 % 10.19 % 115.00 % 117.09 % 60.58 % 0.00 %
Salaries - Other Wages FICA - Regular FICA - Medicare Retirement Health and Medical Premiums Life Insurance Premiums Dental Insurance Premiums Unemployment Compensation Workers' Compensation Employer's F Workers' Compensation Self Insured) Travel - Employees Maintenance & Repairs - Vehicles Software Supplies - General Office Supplies - General Office Supplies - Vehicle Fuel Employee Training Surety Bonding	2,400.00 5,555.00 1,300.00 6,670.00 15,216.00 935.00 165.00 165.00 10.00 550.00 1,000.00 0.00 0.00 250.00 500.00 0.00 0.00	2,400.00 5,555.00 1,300.00 6,670.00 15,216.00 935.00 935.00 165.00 550.00 10.00 550.00 1,000.00 0.00 250.00	0.00 604.77 141.44 852.25 2,538.20 8.84 155.08 26.64 -63.91 4.60 0.00 63.81 0.00 63.81 0.00 33.00	0.00 5,826.87 1,362.72 7,351.23 18,594.78 61.88 1,085.56 186.48 56.07 11.50 644.00 605.77 155.00 28.84 159.62	2,400.00 -271.87 -62.72 -681.23 -3,378.78 -6.88 -150.56 -21.48 493.93 -1.50 -94.00 394.23 -155.00 -28.84	0.00 % 104.89 % 104.82 % 110.21 % 122.21 % 112.51 % 116.10 % 113.02 % 10.19 % 115.00 % 117.09 % 60.58 % 0.00 %
FICA - RegularFICA - MedicareRetirementHealth and Medical PremiumsLife Insurance PremiumsDental Insurance PremiumsVision Insurance Medical PremiumsUnemployment CompensationWorkers' Compensation Employer's FWorkers' Compensation (Self Insured)Travel - EmployeesMaintenance & Repairs - VehiclesSoftwareSupplies - General OfficeSupplies - Vehicle FuelEmployee TrainingSurety Bonding	2,400.00 5,555.00 1,300.00 6,670.00 15,216.00 935.00 165.00 165.00 10.00 550.00 1,000.00 0.00 0.00 250.00 500.00 0.00 0.00	2,400.00 5,555.00 1,300.00 6,670.00 15,216.00 935.00 935.00 165.00 550.00 10.00 550.00 1,000.00 0.00 250.00	0.00 604.77 141.44 852.25 2,538.20 8.84 155.08 26.64 -63.91 4.60 0.00 63.81 0.00 63.81 0.00 33.00	5,826.87 1,362.72 7,351.23 18,594.78 61.88 1,085.56 186.48 56.07 11.50 644.00 605.77 155.00 28.84 159.62	2,400.00 -271.87 -62.72 -681.23 -3,378.78 -6.88 -150.56 -21.48 493.93 -1.50 -94.00 394.23 -155.00 -28.84	104.89 % 104.82 % 110.21 % 122.21 % 112.51 % 116.10 % 113.02 % 10.19 % 115.00 % 117.09 % 60.58 % 0.00 %
FICA - RegularFICA - MedicareRetirementHealth and Medical PremiumsLife Insurance PremiumsDental Insurance PremiumsVision Insurance Medical PremiumsUnemployment CompensationWorkers' Compensation Employer's FWorkers' Compensation (Self Insured)Travel - EmployeesMaintenance & Repairs - VehiclesSoftwareSupplies - General OfficeSupplies - Vehicle FuelEmployee TrainingSurety Bonding	5,555.00 1,300.00 6,670.00 15,216.00 935.00 165.00 10.00 550.00 1,000 0.00 0.00 250.00 250.00 500.00 0.00	5,555.00 1,300.00 6,670.00 15,216.00 935.00 165.00 550.00 10.00 550.00 1,000.00 0.00 250.00 500.00	141.44 852.25 2,538.20 8.84 155.08 26.64 -63.91 4.60 0.00 63.81 0.00 63.81 0.00 33.00 0.00	1,362.72 7,351.23 18,594.78 61.88 1,085.56 186.48 56.07 11.50 644.00 605.77 155.00 28.84 159.62	-62.72 -681.23 -3,378.78 -6.88 -150.56 -21.48 493.93 -1.50 -94.00 394.23 -155.00 -28.84	104.82 % 110.21 % 122.21 % 112.51 % 116.10 % 113.02 % 10.19 % 115.00 % 117.09 % 60.58 % 0.00 %
RetirementHealth and Medical PremiumsLife Insurance PremiumsDental Insurance PremiumsVision Insurance Medical PremiumsUnemployment CompensationWorkers' Compensation Employer's FWorkers' Compensation (Self Insured)Travel - EmployeesMaintenance & Repairs - VehiclesSoftwareSupplies - General OfficeSupplies - Vehicle FuelEmployee TrainingSurety Bonding	6,670.00 15,216.00 935.00 165.00 550.00 10.00 550.00 1,000.00 0.00 250.00 250.00 500.00 0.00 0.	6,670.00 15,216.00 935.00 165.00 550.00 10.00 550.00 1,000.00 0.00 250.00 500.00	852.25 2,538.20 8.84 155.08 26.64 -63.91 4.60 0.00 63.81 0.00 6.381 0.00 33.00 0.00	7,351.23 18,594.78 61.88 1,085.56 186.48 56.07 11.50 644.00 605.77 155.00 28.84 159.62	-681.23 -3,378.78 -6.88 -150.56 -21.48 493.93 -1.50 -94.00 394.23 -155.00 -28.84	110.21 % 122.21 % 112.51 % 116.10 % 113.02 % 10.19 % 115.00 % 117.09 % 60.58 % 0.00 %
Health and Medical PremiumsLife Insurance PremiumsDental Insurance PremiumsVision Insurance Medical PremiumsUnemployment CompensationWorkers' Compensation Employer's FWorkers' Compensation (Self Insured)Travel - EmployeesMaintenance & Repairs - VehiclesSoftwareSupplies - General OfficeSupplies - Vehicle FuelEmployee TrainingSurety Bonding	15,216.00 55.00 935.00 165.00 10.00 550.00 1,000.00 0.00 250.00 500.00 0.00 0.00 1,000.00	15,216.00 55.00 935.00 165.00 550.00 10.00 550.00 1,000.00 0.00 250.00 500.00	2,538.20 8.84 155.08 26.64 -63.91 4.60 0.00 63.81 0.00 0.00 33.00 0.00	18,594.78 61.88 1,085.56 186.48 56.07 11.50 644.00 605.77 155.00 28.84 159.62	-3,378.78 -6.88 -150.56 -21.48 493.93 -1.50 -94.00 394.23 -155.00 -28.84	122.21 % 112.51 % 116.10 % 113.02 % 10.19 % 115.00 % 117.09 % 60.58 % 0.00 %
Life Insurance Premiums Dental Insurance Premiums Vision Insurance Medical Premiums Unemployment Compensation Workers' Compensation Employer's F Workers' Compensation (Self Insured) Travel - Employees Maintenance & Repairs - Vehicles Software Supplies - General Office Supplies - General Office Supplies - Vehicle Fuel Employee Training Surety Bonding	55.00 935.00 165.00 550.00 10.00 550.00 0.00 0.00 250.00 500.00 0.00	55.00 935.00 165.00 550.00 10.00 550.00 1,000.00 0.00 250.00 500.00	8.84 155.08 26.64 -63.91 4.60 0.00 63.81 0.00 0.00 33.00 0.00	61.88 1,085.56 186.48 56.07 11.50 644.00 605.77 155.00 28.84 159.62	-6.88 -150.56 -21.48 493.93 -1.50 -94.00 394.23 -155.00 -28.84	112.51 % 116.10 % 113.02 % 10.19 % 115.00 % 117.09 % 60.58 % 0.00 %
Dental Insurance PremiumsVision Insurance Medical PremiumsUnemployment CompensationWorkers' Compensation Employer's FWorkers' Compensation (Self Insured)Travel - EmployeesMaintenance & Repairs - VehiclesSoftwareSupplies - General OfficeSupplies - Furniture/Fixtures/EquipmeSupplies - Vehicle FuelEmployee TrainingSurety Bonding	935.00 165.00 550.00 550.00 1,000.00 0.00 0.00 250.00 500.00 0.00 0.00	935.00 165.00 550.00 10.00 550.00 1,000.00 0.00 250.00 500.00	155.08 26.64 -63.91 4.60 0.00 63.81 0.00 0.00 33.00 0.00	1,085.56 186.48 56.07 11.50 644.00 605.77 155.00 28.84 159.62	-150.56 -21.48 493.93 -1.50 -94.00 394.23 -155.00 -28.84	116.10 % 113.02 % 10.19 % 115.00 % 117.09 % 60.58 % 0.00 %
Vision Insurance Medical Premiums Unemployment Compensation Workers' Compensation Employer's F Workers' Compensation (Self Insured) Travel - Employees Maintenance & Repairs - Vehicles Software Supplies - General Office Supplies - General Office Supplies - Vehicle Fuel Employee Training Surety Bonding	165.00 550.00 10.00 550.00 0.00 0.00 250.00 500.00 0.00	165.00 550.00 10.00 550.00 1,000.00 0.00 250.00 500.00	26.64 -63.91 4.60 0.00 63.81 0.00 0.00 33.00 0.00	186.48 56.07 11.50 644.00 605.77 155.00 28.84 159.62	-21.48 493.93 -1.50 -94.00 394.23 -155.00 -28.84	113.02 % 10.19 % 115.00 % 117.09 % 60.58 % 0.00 %
Unemployment Compensation Workers' Compensation Employer's F Workers' Compensation (Self Insured) Travel - Employees Maintenance & Repairs - Vehicles Software Supplies - General Office Supplies - General Office Supplies - Vehicle Fuel Employee Training Surety Bonding	550.00 10.00 550.00 0.00 0.00 250.00 500.00 0.00	550.00 10.00 550.00 1,000.00 0.00 250.00 500.00	-63.91 4.60 0.00 63.81 0.00 0.00 33.00 0.00	56.07 11.50 644.00 605.77 155.00 28.84 159.62	493.93 -1.50 -94.00 394.23 -155.00 -28.84	10.19 % 115.00 % 117.09 % 60.58 % 0.00 %
Workers' Compensation Employer's F (Workers' Compensation (Self Insured) Travel - Employees Maintenance & Repairs - Vehicles Software Supplies - General Office Supplies - General Office Supplies - Vehicle Fuel Employee Training Surety Bonding	10.00 550.00 1,000.00 0.00 250.00 500.00 0.00 1,000.00	10.00 550.00 1,000.00 0.00 250.00 500.00	4.60 0.00 63.81 0.00 0.00 33.00 0.00	11.50 644.00 605.77 155.00 28.84 159.62	-1.50 -94.00 394.23 -155.00 -28.84	115.00 % 117.09 % 60.58 % 0.00 %
Workers' Compensation Employer's F (Workers' Compensation (Self Insured) Travel - Employees Maintenance & Repairs - Vehicles Software Supplies - General Office Supplies - General Office Supplies - Vehicle Fuel Employee Training Surety Bonding	10.00 550.00 1,000.00 0.00 250.00 500.00 0.00 1,000.00	10.00 550.00 1,000.00 0.00 250.00 500.00	4.60 0.00 63.81 0.00 0.00 33.00 0.00	11.50 644.00 605.77 155.00 28.84 159.62	-1.50 -94.00 394.23 -155.00 -28.84	115.00 % 117.09 % 60.58 % 0.00 %
Workers' Compensation (Self Insured) Travel - Employees Maintenance & Repairs - Vehicles Software Supplies - General Office Supplies - Furniture/Fixtures/Equipme Supplies - Vehicle Fuel Employee Training Surety Bonding	550.00 1,000.00 0.00 250.00 500.00 0.00 1,000.00	550.00 1,000.00 0.00 250.00 500.00	0.00 63.81 0.00 0.00 33.00 0.00	644.00 605.77 155.00 28.84 159.62	-94.00 394.23 -155.00 -28.84	117.09 % 60.58 % 0.00 % 0.00 %
Travel - Employees Maintenance & Repairs - Vehicles Software Supplies - General Office Supplies - Furniture/Fixtures/Equipme Supplies - Vehicle Fuel Employee Training Surety Bonding	1,000.00 0.00 250.00 500.00 0.00 1,000.00	1,000.00 0.00 250.00 500.00	63.81 0.00 0.00 33.00 0.00	605.77 155.00 28.84 159.62	394.23 -155.00 -28.84	60.58 % 0.00 % 0.00 %
Maintenance & Repairs - Vehicles Software Supplies - General Office Supplies-Furniture/Fixtures/Equipme Supplies - Vehicle Fuel Employee Training Surety Bonding	0.00 0.00 250.00 500.00 0.00 1,000.00	0.00 0.00 250.00 500.00	0.00 0.00 33.00 0.00	155.00 28.84 159.62	-28.84	0.00 %
Software Supplies - General Office Supplies-Furniture/Fixtures/Equipme Supplies - Vehicle Fuel Employee Training Surety Bonding	0.00 250.00 500.00 0.00 1,000.00	0.00 250.00 500.00	0.00 33.00 0.00	28.84 159.62	-28.84	0.00 %
Supplies - General Office Supplies-Furniture/Fixtures/Equipme Supplies - Vehicle Fuel Employee Training Surety Bonding	250.00 500.00 0.00 1,000.00	250.00 500.00	33.00 0.00	159.62		
Supplies-Furniture/Fixtures/Equipme Supplies - Vehicle Fuel Employee Training Surety Bonding	500.00 0.00 1,000.00	500.00	0.00			
Supplies - Vehicle Fuel Employee Training Surety Bonding	0.00 1,000.00			444.29	55.71	88.86 %
Employee Training Surety Bonding	1,000.00	0.00	38.20	132.70	-132.70	0.00 %
Surety Bonding	•	1,000.00	100.00	530.00	470.00	53.00 %
		225.00	0.00	0.00	225.00	0.00 %
	0.00	0.00	0.00	102.83	-102.83	0.00 %
Subscriptions & Dues	1,200.00	1,200.00	0.00	1,132.62	67.38	94.39 %
Telecommunications	720.00	720.00	286.44	1,788.66	-1,068.66	248.43 %
Department: 2001 - Manager Total:	125,426.00	125,426.00	15,223.08	138,999.23	-13,573.23	110.82 %
Iministration						
Maintenance & Repairs - Building/Str	5,000.00	12,000.00	668.81	10,990.25	1,009.75	91.59 %
Maintenance & Repairs - Contracts	10,000.00	10,000.00	0.00	0.00	10,000.00	0.00 %
Maintenance & Repairs - Grounds/Ro	0.00	0.00	600.00	600.00	-600.00	0.00 %
Maintenance & Repair - Furniture/Fix	0.00	5,500.00	887.64	2,965.20	2,534.80	53.91 %
Maintenance Supplies	100.00	700.00	146.93	352.76	347.24	50.39 %
Other Maintenance	500.00	500.00	0.00	0.00	500.00	0.00 %
Contract - Audit	22,088.00	22,088.00	0.00	22,087.41	0.59	100.00 %
	32,000.00	42,000.00	7,099.65			117.89 %
	15,000.00	15,000.00	570.00			54.84 %
Contract - Other Services						105.86 %
Software	35,000.00	35,000.00			-	136.56 %
Supplies - General Office	1,000.00	1,000.00	1,580.84	3,294.68	-2,294.68	329.47 %
	•			-	-	305.46 %
						4.88 %
						131.02 %
						79.52 %
••	•					97.66 %
						49.23 %
	•					94.78 %
-						115.11 %
						94.01 %
						0.00 %
					-	90.45 %
•						90.43 % 157.87 %
	5,000.00	5,000.00	1,209.25	6,297.40	-1,297.40	125.95 %
UTILITIES - Electricity		11,750.00	209.24	8,173.92	3,576.08	69.57 %
Utilities - Electricity Utilities - Natural Gas	3,500.00			0,175.52	3,570.08	05.57 /0
	Iministration Maintenance & Repairs - Building/Str Maintenance & Repairs - Contracts Maintenance & Repairs - Grounds/Ro Maintenance & Repair - Furniture/Fix Maintenance & Repair - Furniture/Fix Maintenance Supplies Other Maintenance Contract - Audit Contract - Audit Contract - Audit Contract - Autorney Fees Contract - Other Services Contract - Other Services Contract - Other Services Software Supplies - General Office Supplies - General Office Supplies - Safety Supplies - Other Employee Training Insurance - General Liability/Property Postage Printing/Publishing/Advertising Rent of Equipment/Machinery Rent of Land/Building Subscriptions & Dues Telecommunications	IministrationMaintenance & Repairs - Building/Str5,000.00Maintenance & Repairs - Contracts10,000.00Maintenance & Repairs - Grounds/Ro0.00Maintenance & Repair - Furniture/Fix0.00Maintenance & Repair - Furniture/Fix0.00Other Maintenance500.00Contract - Audit22,088.00Contract - Audit22,088.00Contract - Attorney Fees32,000.00Contract - Professional Services15,000.00Contract - Other Services10,000.00Software35,000.00Supplies - General Office1,000.00Supplies - Janitorial/Maintenance1,500.00Supplies - Safety500.00Supplies - Other3,000.00Employee Training0.00Insurance - General Liability/Property10,000.00Postage400.00Printing/Publishing/Advertising1,000.00Rent of Equipment/Machinery35,000.00Subscriptions & Dues1,500.00Felecommunications6,000.00	Iministration S,000.00 12,000.00 Maintenance & Repairs - Contracts 10,000.00 10,000.00 Maintenance & Repairs - Grounds/Ro 0.00 0.00 Maintenance & Repair - Furniture/Fix 0.00 5,500.00 Maintenance Supplies 100.00 700.00 Other Maintenance 500.00 500.00 Contract - Audit 22,088.00 22,088.00 Contract - Audit 22,088.00 22,088.00 Contract - Audit 22,080.00 42,000.00 Contract - Audit 22,080.00 15,000.00 Contract - Other Services 10,000.00 18,000.00 Software 35,000.00 35,000.00 Supplies - General Office 1,000.00 1,000.00 Supplies - Furniture/Fixtures/Equipme 2,000.00 2,000.00 Supplies - Safety 500.00 500.00 Supplies - Other 3,000.00 3,000.00 Insurance - General Liability/Property 10,000.00 1,000.00 Printing/Publishing/Advertising 1,000.00 3,000.00 Rent o	Imministration S,000.00 12,000.00 668.81 Maintenance & Repairs - Contracts 10,000.00 10,000.00 0.00 Maintenance & Repairs - Grounds/Ro 0.00 0.00 660.00 Maintenance & Repairs - Grounds/Ro 0.00 5,500.00 887.64 Maintenance & Repair - Furniture/Fix 0.00 5,500.00 887.64 Maintenance Supplies 100.00 700.00 146.93 Other Maintenance 500.00 500.00 0.00 Contract - Audit 22,088.00 22,088.00 0.00 Contract - Attorney Fees 15,000.00 15,000.00 7,099.65 Contract - Other Services 10,000.00 18,800.00 0.00 Software 35,000.00 15,000.00 1,894.87 Supplies - General Office 1,000.00 1,000.00 1,884.84 Supplies - Furniture/Fixtures/Equipme 2,000.00 2,000.00 422.92 Supplies - Safety 500.00 500.00 422.92 Supplies - Other 3,000.00 1,500.00 0.00	IministrationMaintenance & Repairs - Building/Str5,000.0012,000.00668.8110,990.25Maintenance & Repairs - Contracts10,000.000.000.00Maintenance & Repairs - Grounds/Ro0.005,500.00887.642,965.20Maintenance & Repair - Furniture/Fix0.00700.00146.93352.76Other Maintenance500.00500.000.000.00Contract - Audit22,088.0022,088.000.0022,087.41Contract - Audit22,088.0022,088.007,099.6549,512.38Contract - Audit22,080.0015,000.00700.008,225.85Contract - Other Services10,000.0015,000.0010,055.33Software35,000.0011,894.8747,796.63Supplies - General Office1,000.001,000.001,580.843,294.68Supplies - Safety500.00500.0013,80.843,294.68Supplies - Safety500.00500.001,333.032,385.72Employee Training0.00500.001,333.032,385.72Employee Training0.00500.006.686488.28Insurance - General Liability/Property10,000.001,000.001,042.328,057.67Rent of Equipment/Machinery35,000.003,382.662,903.62Rent of Equipment/Machinery35,000.003,383.263,290.587Rent of Land/Building0.000.000.001,340.58Subscriptions & Dues1,500.006,000.00 <td>IministrationMaintenance & Repairs - Building/Str5,000.0012,000.00668.8110,990.251,009.75Maintenance & Repairs - Contracts10,000.0010,000.000.000.0010,000.00Maintenance & Repairs - Grounds/Ro0.005,000.00887.642,965.202,534.80Maintenance & Repair - Furniture/Fix0.00700.00146.93352.76347.24Other Maintenance500.00500.000.000.00500.00Contract - Audit22,088.0022,088.000.0022,087.410.59Contract - Audit22,088.0022,088.000.0022,087.410.59Contract - Attorney Fees32,000.0015,000.00570.008,225.856,774.15Contract - Other Services10,000.0015,000.0011,894.8747,796.63-12,796.63Supplies - General Office1,000.001,500.0013,848.83,294.68-2,294.68Supplies - General Office1,000.001,500.000.006,109.14-4,109.14Supplies - Safety500.00500.00422.92655.12-155.12Supplies - Safety500.00500.001,333.332,385.7611,276Insurance - General Liability/Property10,000.001,000.001,333.332,385.7611,274Postage400.002,900.000.004,923.295,076.71151.24Printing/Publishing/Advertising1,000.001,000.000.003,382.6332,903.622,096.3</td>	IministrationMaintenance & Repairs - Building/Str5,000.0012,000.00668.8110,990.251,009.75Maintenance & Repairs - Contracts10,000.0010,000.000.000.0010,000.00Maintenance & Repairs - Grounds/Ro0.005,000.00887.642,965.202,534.80Maintenance & Repair - Furniture/Fix0.00700.00146.93352.76347.24Other Maintenance500.00500.000.000.00500.00Contract - Audit22,088.0022,088.000.0022,087.410.59Contract - Audit22,088.0022,088.000.0022,087.410.59Contract - Attorney Fees32,000.0015,000.00570.008,225.856,774.15Contract - Other Services10,000.0015,000.0011,894.8747,796.63-12,796.63Supplies - General Office1,000.001,500.0013,848.83,294.68-2,294.68Supplies - General Office1,000.001,500.000.006,109.14-4,109.14Supplies - Safety500.00500.00422.92655.12-155.12Supplies - Safety500.00500.001,333.332,385.7611,276Insurance - General Liability/Property10,000.001,000.001,333.332,385.7611,274Postage400.002,900.000.004,923.295,076.71151.24Printing/Publishing/Advertising1,000.001,000.000.003,382.6332,903.622,096.3

59

For	Fiscal:	2021-2022	Period	Ending

Item	6.

		Original Total Budget	Current Total Budget	Period Activity	Fiscal Activity	Variance Favorable (Unfavorable)	Percent Used
<u>11000-2002-57800</u>	GRT Administrative Fee	0.00	10,000.00	863.19	10,257.29	-257.29	102.57 %
<u>11000-2002-57999</u>	Other Operating Costs	0.00	0.00	0.00	-270.56	270.56	0.00 %
Departn	nent: 2002 - General Administration Total:	203,588.00	264,938.00	33,814.75	266,375.85	-1,437.85	100.54 %
Department: 2004 - Finance	/Budget/Accounting						
<u>11000-2004-51020</u>	Salaries - Full-Time Positions	100,335.00	115,407.00	10,356.76	119,712.20	-4,305.20	103.73 %
11000-2004-52010	FICA - Regular	6,225.00	7,175.00	586.92	6,886.14	288.86	95.97 %
<u>11000-2004-52011</u>	FICA - Medicare	1,455.00	1,705.00	137.26	1,610.45	94.55	94.45 %
<u>11000-2004-52020</u>	Retirement	7,700.00	8,860.00	757.88	8,814.93	45.07	99.49 %
11000-2004-52030	Health and Medical Premiums	24,505.00	34,015.00	3,313.00	32,141.40	1,873.60	94.49 %
11000-2004-52040	Life Insurance Premiums	110.00	140.00	13.26	132.60	7.40	94.71 %
11000-2004-52050	Dental Insurance Premiums	1,700.00	2,300.00	214.54	2,109.24	190.76	91.71 %
11000-2004-52060	Vision Insurance Medical Premiums	300.00	400.00	37.16	366.00	34.00	91.50 %
11000-2004-52090	Unemployment Compensation	700.00	826.00	23.43	308.42	517.58	37.34 %
11000-2004-52110	Workers' Compensation Employer's F	20.00	27.00	6.90	25.30	1.70	93.70 %
11000-2004-52120	Workers' Compensation (Self Insured)	550.00	550.00	0.00	525.00	25.00	95.45 %
11000-2004-53030	Travel - Employees	1,000.00	2,500.00	0.00	2,296.28	203.72	91.85 %
11000-2004-54999	Other Maintenance	0.00	0.00	14.56	14.56	-14.56	0.00 %
<u>11000-2004-55999</u>	Contract - Other Services	0.00	0.00	0.00	48.50	-48.50	0.00 %
11000-2004-56010	Software	0.00	500.00	0.00	262.68	237.32	52.54 %
<u>11000-2004-56020</u>	Supplies - General Office	1,500.00	3,000.00	49.50	2,703.52	296.48	90.12 %
<u>11000-2004-56040</u>	Supplies-Furniture/Fixtures/Equipme	2,500.00	5,000.00	0.00	4,961.18	38.82	99.22 %
<u>11000-2004-56999</u>	Supplies - Other	500.00	500.00	0.00	91.42	408.58	18.28 %
<u>11000-2004-57050</u>	Employee Training	1,000.00	2,000.00	0.00	2,050.00	-50.00	102.50 %
<u>11000-2004-57071</u>	Surety Bonding	600.00	600.00	0.00	410.00	190.00	68.33 %
<u>11000-2004-57080</u>	Postage	100.00	300.00	161.70	373.88	-73.88	124.63 %
<u>11000-2004-57090</u>	Printing/Publishing/Advertising	350.00	350.00	0.00 0.00	81.17	268.83	23.19 % 76.67 %
<u>11000-2004-57150</u>	Subscriptions & Dues	600.00	600.00	160.35	460.00	140.00	92.70 %
<u>11000-2004-57160</u>	Telecommunications	2,000.00 153,750.00	2,000.00	15,833.22	1,853.95 188,238.82	146.05 516.18	92.70 % 99.73 %
		155,750.00	188,755.00	15,055.22	100,250.02	510.18	33.73 %
Department: 2008 - Municip			74 000 00			. =00.00	00.05.0/
<u>11000-2008-51020</u>	Salaries - Full-Time Positions	71,036.00	71,036.00	3,319.74	66,238.00	4,798.00	93.25 %
<u>11000-2008-51040</u>	Salaries - Part-Time Positions	17,550.00	17,550.00	1,554.00	9,406.65	8,143.35	53.60 %
Budget Notes							
Subject Part Time Assistant Clerk	Description 25 hours/Week \$13.50/Hour 1300 hours/Year						
<u>11000-2008-52010</u>	FICA - Regular	5,500.00	5,500.00	320.09	4,710.00	790.00	85.64 %
<u>11000-2008-52011</u>	FICA - Medicare	1,290.00	1,290.00	74.86	1,101.54	188.46	85.39 %
<u>11000-2008-52020</u>	Retirement	5,975.00	5,975.00	351.58	5,724.24	250.76	95.80 %
11000-2008-52030	Health and Medical Premiums	18,816.00	18,816.00	300.00	16,441.00	2,375.00	87.38 %
11000-2008-52040	Life Insurance Premiums	110.00	110.00	0.00	44.20	65.80	40.18 %
11000-2008-52050	Dental Insurance Premiums	960.00	960.00	0.00	775.40	184.60	80.77 %
11000-2008-52060	Vision Insurance Medical Premiums	165.00	165.00	0.00	133.20	31.80	80.73 %
11000-2008-52090	Unemployment Compensation	575.00	575.00	15.10	299.95	275.05	52.17 %
11000-2008-52110	Workers' Compensation Employer's F	20.00	20.00	4.46	22.54	-2.54	112.70 %
11000-2008-52120	Workers' Compensation (Self Insured)	400.00	400.00	0.00	525.00	-125.00	131.25 %
<u>11000-2008-53030</u>	Travel - Employees	1,000.00	1,000.00	63.81	1,861.24	-861.24	186.12 %
<u>11000-2008-55999</u>	Contract - Other Services	0.00	0.00	0.00	45.50	-45.50	0.00 %
<u>11000-2008-56010</u>	Software	5,000.00	5,000.00	0.00	448.89	4,551.11	8.98 %
11000-2008-56020	Supplies - General Office	1,000.00	2,300.00	510.44	2,782.41	-482.41	120.97 %
11000-2008-56040	Supplies-Furniture/Fixtures/Equipme	2,000.00	3,500.00	2,063.49	5,455.05	-1,955.05	155.86 %
<u>11000-2008-57050</u>	Employee Training	500.00	500.00	0.00	855.00	-355.00	171.00 %
<u>11000-2008-57080</u>	Postage	220.00	220.00	0.00	87.89	132.11	39.95 %
<u>11000-2008-57090</u>	Printing/Publishing/Advertising	0.00	0.00	0.00	190.66	-190.66	0.00 %
<u>11000-2008-57150</u>	Subscriptions & Dues	400.00	400.00	0.00	410.00	-10.00	102.50 %

60

9

2

		Original Total Budget	Current Total Budget	Period Activity	Fiscal Activity	Variance Favorable (Unfavorable)	Percent Used
<u>11000-2008-57160</u>	Telecommunications Department: 2008 - Municipal Clerk Total:	1,500.00 134,017.00	1,500.00 136,817.00	0.00 8,577.57	1,050.05 118,608.41	449.95 18,208.59	70.00 % 86.69 %
Department: 2012 - Pla		134,017.00	130,817.00	6,577.57	110,000.41	18,208.55	80.05 /8
11000-2012-51030	Salaries - Term Position	3,500.00	3,500.00	540.00	2,850.00	650.00	81.43 %
11000-2012-55999	Contract - Other Services	0.00	300.00	0.00	300.00	0.00	100.00 %
11000-2012-56010	Software	0.00	250.00	0.00	179.88	70.12	71.95 %
11000-2012-57050	Employee Training	500.00	500.00	0.00	0.00	500.00	0.00 %
11000-2012-57080	Postage	0.00	0.00	0.00	63.00	-63.00	0.00 %
11000-2012-57150	Subscriptions & Dues	50.00	50.00	0.00	35.00	15.00	70.00 %
	Department: 2012 - Planning & Zoning Total:	4,050.00	4,600.00	540.00	3,427.88	1,172.12	74.52 %
Department: 2014 - Eco	onomic Development						
<u>11000-2014-51030</u>	Salaries - Term Position	2,500.00	2,500.00	0.00	810.00	1,690.00	32.40 %
<u>11000-2014-55030</u>	Contract - Professional Services	1,000.00	56,000.00	2,516.05	18,139.13	37,860.87	32.39 %
<u>11000-2014-55999</u>	Contract - Other Services	1,000.00	1,000.00	323.62	1,941.72	-941.72	194.17 %
11000-2014-56010	Software	900.00	900.00	0.00	19.99	880.01	2.22 %
11000-2014-57050	Employee Training	500.00	500.00	0.00	0.00	500.00	0.00 %
<u>11000-2014-57080</u>	Postage	0.00	0.00	0.00	287.82	-287.82	0.00 %
<u>11000-2014-57150</u>	Subscriptions & Dues	0.00	0.00	0.00	3,000.00	-3,000.00	0.00 %
Dej	partment: 2014 - Economic Development Total:	5,900.00	60,900.00	2,839.67	24,198.66	36,701.34	39.74 %
Department: 3001 - Lav	w Enforcement						
<u>11000-3001-51040</u> Budget Notes	Salaries - Part-Time Positions	15,600.00	27,144.00	0.00	5,989.32	21,154.68	22.06 %
Subject	Description						
Part Time Code Enfor	rcer \$15/Hour 20 Hours/Week 1040 Hours/Year						
<u>11000-3001-52010</u>	FICA - Regular	975.00	1,695.00	0.00	371.34	1,323.66	21.91 %
<u>11000-3001-52011</u>	FICA - Medicare	230.00	400.00	0.00	86.85	313.15	21.71 %
11000-3001-52020	Retirement	1,195.00	2,080.00	0.00	435.14	1,644.86	20.92 %
11000-3001-52040	Life Insurance Premiums	110.00	110.00	0.00	0.00	110.00	0.00 %
<u>11000-3001-52090</u>	Unemployment Compensation	225.00	225.00	0.00	49.72	175.28	22.10 %
<u>11000-3001-52110</u>	Workers' Compensation Employer's F	10.00	10.00	0.00	2.30	7.70	23.00 %
11000-3001-52120	Workers' Compensation (Self Insured)	300.00	300.00	0.00	525.00	-225.00	175.00 %
11000-3001-54040	Maintenance & Repairs - Vehicles	700.00	700.00	0.00	0.00	700.00	0.00 %
<u>11000-3001-55030</u> 11000-3001-55999	Contract - Professional Services Contract - Other Services	130,000.00 0.00	130,000.00 0.00	0.00	112,785.36 33.50	17,214.64 -33.50	86.76 % 0.00 %
11000-3001-56010	Software	0.00	0.00	0.00	186.20	-186.20	0.00 %
11000-3001-56020	Supplies - General Office	800.00	800.00	0.00	306.81	493.19	38.35 %
11000-3001-56030	Supplies - Field Supplies	300.00	300.00	0.00	0.00	300.00	0.00 %
11000-3001-56040	Supplies Furniture/Fixtures/Equipme	0.00	0.00	0.00	1,593.30	-1,593.30	0.00 %
11000-3001-56120	Supplies - Vehicle Fuel	800.00	800.00	0.00	438.02	361.98	54.75 %
11000-3001-56122	Supplies - Vehicle Tires	1,000.00	1,000.00	0.00	0.00	1,000.00	0.00 %
11000-3001-57050	Employee Training	500.00	500.00	0.00	0.00	500.00	0.00 %
11000-3001-57070	Insurance - General Liability/Property	0.00	0.00	0.00	330.74	-330.74	0.00 %
<u>11000-3001-57080</u>	Postage	300.00	300.00	0.00	112.97	187.03	37.66 %
11000-3001-57150	Subscriptions & Dues	150.00	150.00	0.00	0.00	150.00	0.00 %
<u>11000-3001-57160</u>	Telecommunications	1,000.00	1,000.00	98.44	917.86	82.14	91.79 %
	Department: 3001 - Law Enforcement Total:	154,195.00	167,514.00	98.44	124,164.43	43,349.57	74.12 %
Department: 3002 - Fire	e Protection						
<u>11000-3002-51020</u>	Salaries - Full-Time Positions	60,000.00	60,000.00	2,693.08	11,069.25	48,930.75	18.45 %
<u>11000-3002-51040</u>	Salaries - Part-Time Positions	0.00	0.00	-1,335.00	0.00	0.00	0.00 %
<u>11000-3002-51050</u>	Salaries - Temporary Positions	0.00	0.00	5,190.00	5,190.00	-5,190.00	0.00 %
11000-3002-52010	FICA - Regular	3,720.00	3,720.00	398.85	993.82	2,726.18	26.72 %
<u>11000-3002-52011</u>	FICA - Medicare	870.00	870.00	93.28	232.42	637.58	26.71 %
11000-3002-52020	Retirement	6,990.00	6,990.00	313.74	941.30	6,048.70	13.47 %
<u>11000-3002-52030</u>	Health and Medical Premiums	15,220.00	15,220.00	430.94	861.88	14,358.12	5.66 %

61

ltem	6.

2

		Original Total Budget	Current Total Budget	Period Activity	Fiscal Activity	Variance Favorable (Unfavorable)	Percen Useo
11000-3002-52040	Life Insurance Premiums	55.00	55.00	4.42	8.84	46.16	16.07 %
1000-3002-52050	Dental Insurance Premiums	960.00	960.00	25.86	51.72	908.28	5.39 %
1000-3002-52060	Vision Insurance Medical Premiums	165.00	165.00	4.80	9.60	155.40	5.82 9
1000-3002-52090	Unemployment Compensation	225.00	225.00	0.00	19.16	205.84	8.52 %
1000-3002-52110	Workers' Compensation Employer's F	10.00	10.00	2.30	2.30	7.70	23.00 9
<u>1000-3002-52120</u>	Workers' Compensation (Self Insured)	550.00	550.00	0.00	525.00	25.00	95.45 %
<u>1000-3002-53999</u>	Other Travel	0.00	0.00	0.00	650.00	-650.00	0.00 %
1000-3002-55030	Contract - Professional Services	0.00	0.00	0.00	8,062.50	-8,062.50	0.00 %
1000-3002-55999	Contract - Other Services	0.00	0.00	0.00	63.50	-63.50	0.00 9
1000-3002-56999	Supplies - Other	0.00	0.00	0.00	78.37	-78.37	0.00 9
	Department: 3002 - Fire Protection Total:	88,765.00	88,765.00	7,822.27	28,759.66	60,005.34	32.40 9
Department: 3004 - Anima	I Control						
<u>1000-3004-55999</u>	Contract - Other Services	12,000.00	17,000.00	103.50	17,531.30	-531.30	103.13 9
	Department: 3004 - Animal Control Total:	12,000.00	17,000.00	103.50	17,531.30	-531.30	103.13
Department: 3005 - Dispat	ch/E911						
<u>1000-3005-55999</u>	Contract - Other Services	42,000.00	42,000.00	7,741.50	30,966.00	11,034.00	73.73 9
	Department: 3005 - Dispatch/E911 Total:	42,000.00	42,000.00	7,741.50	30,966.00	11,034.00	73.73 9
Department: 3101 - Emerg	ency Services/Disasters						
1000-3101-51050	Salaries - Temporary Positions	0.00	7,930.00	0.00	7,930.00	0.00	100.00 9
1000-3101-52010	FICA - Regular	0.00	500.00	0.00	491.67	8.33	98.33 9
<u>1000-3101-52011</u>	FICA - Medicare	0.00	115.00	0.00	115.00	0.00	100.00 9
1000-3101-54010	Maintenance & Repairs - Building/Str	0.00	29,600.00	0.00	29,512.62	87.38	99.70
1000-3101-54030	Maintenance & Repairs - Grounds/Ro	0.00	29,600.00	0.00	29,576.80	23.20	99.92
<u>1000-3101-55030</u>	Contract - Professional Services	0.00	32,768.00	0.00	16,367.33	16,400.67	49.95
<u>1000-3101-55999</u>	Contract - Other Services	0.00	475.00	0.00	1,044.91	-569.91	219.98
Department: 4003 - Parks 1000-4003-55999 1000-4003-57999 Budgat Natas	Contract - Other Services Other Operating Costs	0.00 5,000.00	0.00 5,000.00	3,000.00 0.00	3,000.00 0.00	-3,000.00 5,000.00	0.00 9
Budget Notes Subject Summer Youth Program Willie Chavez Park	Description \$3,000.00 for Summer Youth Program \$2,000.00 for Willie Chavez Park						
De							
Demonstrate toot 1"	epartment: 4003 - Parks & Recreation Total:	5,000.00	5,000.00	3,000.00	3,000.00	2,000.00	60.00 %
Department: 4004 - Library		5,000.00	5,000.00	3,000.00	3,000.00	2,000.00	60.00 9
•		5,000.00 0.00	5,000.00 4,200.00	3,000.00 0.00	3,000.00 0.00	2,000.00 4,200.00	
1000-4004-51040	y	·	-,	·	·	,	0.00 9
1000-4004-51040 1000-4004-52010 1000-4004-52011	y Salaries - Part-Time Positions	0.00	4,200.00	0.00	0.00	4,200.00	0.00 9
1000-4004-51040 1000-4004-52010 1000-4004-52011 1000-4004-52020	y Salaries - Part-Time Positions FICA - Regular FICA - Medicare Retirement	0.00 0.00 0.00 0.00	4,200.00 265.00 65.00 350.00	0.00 0.00 0.00 0.00	0.00 0.00 0.00 0.00	4,200.00 265.00 65.00 350.00	0.00 9 0.00 9 0.00 9 0.00 9
1000-4004-51040 1000-4004-52010 1000-4004-52011 1000-4004-52020 1000-4004-52090	y Salaries - Part-Time Positions FICA - Regular FICA - Medicare Retirement Unemployment Compensation	0.00 0.00 0.00 0.00 0.00	4,200.00 265.00 65.00 350.00 25.00	0.00 0.00 0.00 0.00 0.00	0.00 0.00 0.00 0.00 0.00 0.00	4,200.00 265.00 65.00 350.00 25.00	0.00 9 0.00 9 0.00 9 0.00 9
1000-4004-51040 1000-4004-52010 1000-4004-52011 1000-4004-52020 1000-4004-52090 1000-4004-52110	Salaries - Part-Time Positions FICA - Regular FICA - Medicare Retirement Unemployment Compensation Workers' Compensation Employer's F	0.00 0.00 0.00 0.00 0.00 0.00	4,200.00 265.00 65.00 350.00 25.00 3.00	0.00 0.00 0.00 0.00 0.00 0.00	0.00 0.00 0.00 0.00 0.00 0.00 0.00	4,200.00 265.00 65.00 350.00 25.00 3.00	0.00 9 0.00 9 0.00 9 0.00 9 0.00 9
1000-4004-51040 1000-4004-52010 1000-4004-52011 1000-4004-52020 1000-4004-52090 1000-4004-52110 1000-4004-52120	y Salaries - Part-Time Positions FICA - Regular FICA - Medicare Retirement Unemployment Compensation Workers' Compensation Employer's F Workers' Compensation (Self Insured)	0.00 0.00 0.00 0.00 0.00 0.00 0.00	4,200.00 265.00 65.00 350.00 25.00 3.00 100.00	0.00 0.00 0.00 0.00 0.00 0.00 0.00	0.00 0.00 0.00 0.00 0.00 0.00 0.00	4,200.00 265.00 65.00 350.00 25.00 3.00 100.00	0.00 9 0.00 9 0.00 9 0.00 9 0.00 9 0.00 9
1000-4004-51040 1000-4004-52010 1000-4004-52011 1000-4004-52020 1000-4004-52090 1000-4004-52110 1000-4004-52120 1000-4004-54010	y Salaries - Part-Time Positions FICA - Regular FICA - Medicare Retirement Unemployment Compensation Workers' Compensation Employer's F Workers' Compensation (Self Insured) Maintenance & Repairs - Building/Str	0.00 0.00 0.00 0.00 0.00 0.00 0.00 0.0	4,200.00 265.00 65.00 350.00 25.00 3.00 100.00 0.00	0.00 0.00 0.00 0.00 0.00 0.00 0.00 768.00	0.00 0.00 0.00 0.00 0.00 0.00 0.00 1,842.10	4,200.00 265.00 65.00 350.00 25.00 3.00 100.00 -1,842.10	0.00 9 0.00 9 0.00 9 0.00 9 0.00 9 0.00 9
1000-4004-51040 1000-4004-52010 1000-4004-52011 1000-4004-52020 1000-4004-52090 1000-4004-52110 1000-4004-52120 1000-4004-54010 1000-4004-54060	Y Salaries - Part-Time Positions FICA - Regular FICA - Medicare Retirement Unemployment Compensation Workers' Compensation Employer's F Workers' Compensation (Self Insured) Maintenance & Repairs - Building/Str Maintenance Supplies	0.00 0.00 0.00 0.00 0.00 0.00 0.00 0.0	4,200.00 265.00 65.00 350.00 25.00 3.00 100.00 0.00 0.00	0.00 0.00 0.00 0.00 0.00 0.00 0.00 768.00 70.87	0.00 0.00 0.00 0.00 0.00 0.00 0.00 1,842.10 250.85	4,200.00 265.00 65.00 350.00 25.00 3.00 100.00 -1,842.10 -250.85	0.00 0.00 0.00 0.00 0.00 0.00 0.00 0.0
1000-4004-51040 1000-4004-52010 1000-4004-52011 1000-4004-52020 1000-4004-52090 1000-4004-52110 1000-4004-52120 1000-4004-54010 1000-4004-56010	Salaries - Part-Time Positions FICA - Regular FICA - Medicare Retirement Unemployment Compensation Workers' Compensation Employer's F Workers' Compensation (Self Insured) Maintenance & Repairs - Building/Str Maintenance Supplies Software	0.00 0.00 0.00 0.00 0.00 0.00 0.00 0.0	4,200.00 265.00 65.00 350.00 25.00 3.00 100.00 0.00 0.00 5,000.00	0.00 0.00 0.00 0.00 0.00 0.00 768.00 70.87 0.00	0.00 0.00 0.00 0.00 0.00 0.00 1,842.10 250.85 1,512.20	4,200.00 265.00 65.00 350.00 25.00 3.00 100.00 -1,842.10 -250.85 3,487.80	0.00 9 0.00 9 0.00 9 0.00 9 0.00 9 0.00 9 0.00 9 0.00 9 30.24 9
1000-4004-51040 1000-4004-52010 1000-4004-52020 1000-4004-52090 1000-4004-52110 1000-4004-52120 1000-4004-54010 1000-4004-54060 1000-4004-56010 1000-4004-56020	Salaries - Part-Time Positions FICA - Regular FICA - Medicare Retirement Unemployment Compensation Workers' Compensation Employer's F Workers' Compensation (Self Insured) Maintenance & Repairs - Building/Str Maintenance Supplies Software Supplies - General Office	0.00 0.00 0.00 0.00 0.00 0.00 0.00 0.0	4,200.00 265.00 65.00 350.00 25.00 3.00 100.00 0.00 0.00 5,000.00	0.00 0.00 0.00 0.00 0.00 0.00 768.00 70.87 0.00 0.00	0.00 0.00 0.00 0.00 0.00 0.00 1,842.10 250.85 1,512.20 632.99	4,200.00 265.00 65.00 25.00 25.00 100.00 -1,842.10 -250.85 3,487.80 -132.99	0.00 0.00 0.00 0.00 0.00 0.00 0.00 0.00 0.00 0.00 0.00 126.60
1000-4004-51040 1000-4004-52010 1000-4004-52011 1000-4004-52020 1000-4004-52090 1000-4004-5210 1000-4004-52120 1000-4004-54010 1000-4004-54060 1000-4004-56010 1000-4004-56020	Salaries - Part-Time Positions FICA - Regular FICA - Medicare Retirement Unemployment Compensation Workers' Compensation Employer's F Workers' Compensation (Self Insured) Maintenance & Repairs - Building/Str Maintenance Supplies Software Supplies - General Office Supplies-Furniture/Fixtures/Equipme	0.00 0.00 0.00 0.00 0.00 0.00 0.00 0.0	4,200.00 265.00 65.00 350.00 25.00 3.00 100.00 0.00 5,000.00 500.00 0.00	0.00 0.00 0.00 0.00 0.00 0.00 768.00 70.87 0.00 0.00 0.00	0.00 0.00 0.00 0.00 0.00 0.00 1,842.10 250.85 1,512.20 632.99 609.88	4,200.00 265.00 65.00 25.00 3.00 100.00 -1,842.10 -250.85 3,487.80 -132.99 -609.88	0.00 0.00 0.00 0.00 0.00 0.00 0.00 30.24 126.60 0.00
1000-4004-51040 1000-4004-52010 1000-4004-52020 1000-4004-52090 1000-4004-52100 1000-4004-52120 1000-4004-54010 1000-4004-54060 1000-4004-56010 1000-4004-56020 1000-4004-56099	Salaries - Part-Time Positions FICA - Regular FICA - Medicare Retirement Unemployment Compensation Workers' Compensation Employer's F Workers' Compensation (Self Insured) Maintenance & Repairs - Building/Str Maintenance & Repairs - Building/Str Maintenance Supplies Software Supplies - General Office Supplies - General Office Supplies - Furniture/Fixtures/Equipme Supplies - Other	0.00 0.00 0.00 0.00 0.00 0.00 0.00 5,000.00 5,000.00 0.00	4,200.00 265.00 65.00 350.00 25.00 3.00 100.00 0.00 5,000.00 5,000.00 0.00 500.00	0.00 0.00 0.00 0.00 0.00 0.00 768.00 70.87 0.00 0.00 0.00 0.00	0.00 0.00 0.00 0.00 0.00 0.00 1,842.10 250.85 1,512.20 632.99 609.88 0.00	4,200.00 265.00 65.00 25.00 3.00 100.00 -1,842.10 -250.85 3,487.80 -132.99 -609.88 500.00	0.00 9 0.00 9 0.00 9 0.00 9 0.00 9 0.00 9 30.24 9 126.60 9 0.00 9
1000-4004-51040 1000-4004-52010 1000-4004-52011 1000-4004-52020 1000-4004-52090 1000-4004-52090 1000-4004-5210 1000-4004-52120 1000-4004-54010 1000-4004-54060 1000-4004-56010 1000-4004-56020 1000-4004-56040 1000-4004-56999 1000-4004-57050	Salaries - Part-Time Positions FICA - Regular FICA - Medicare Retirement Unemployment Compensation Workers' Compensation Employer's F Workers' Compensation (Self Insured) Maintenance & Repairs - Building/Str Maintenance Supplies Software Supplies - General Office Supplies - General Office Supplies - Other Employee Training	0.00 0.00 0.00 0.00 0.00 0.00 0.00 5,000.00 5,000.00 0.00	4,200.00 265.00 65.00 350.00 25.00 3.00 100.00 0.00 5,000.00 5,000.00 0.00 500.00 500.00 0.00	0.00 0.00 0.00 0.00 0.00 0.00 768.00 70.87 0.00 0.00 0.00 0.00 0.00	0.00 0.00 0.00 0.00 0.00 0.00 1,842.10 250.85 1,512.20 632.99 609.88 0.00	4,200.00 265.00 65.00 25.00 3.00 100.00 -1,842.10 -250.85 3,487.80 -132.99 -609.88 500.00	0.00 9 0.00 9 0.00 9 0.00 9 0.00 9 0.00 9 30.24 9 126.60 9 0.00 9 0.00 9
1000-4004-51040 1000-4004-52010 1000-4004-52020 1000-4004-52090 1000-4004-52100 1000-4004-52100 1000-4004-52100 1000-4004-54010 1000-4004-56010 1000-4004-56020 1000-4004-56099 1000-4004-57050	Salaries - Part-Time Positions FICA - Regular FICA - Medicare Retirement Unemployment Compensation Workers' Compensation Employer's F Workers' Compensation (Self Insured) Maintenance & Repairs - Building/Str Maintenance Supplies Software Supplies - General Office Supplies - General Office Supplies - Other Employee Training Postage	0.00 0.00 0.00 0.00 0.00 0.00 0.00 5,000.00 5,000.00 500.00 0.00	4,200.00 265.00 65.00 350.00 25.00 3.00 100.00 0.00 5,000.00 5,000.00 500.00 500.00 0.00	0.00 0.00 0.00 0.00 0.00 0.00 768.00 70.87 0.00 0.00 0.00 0.00 0.00 0.00	0.00 0.00 0.00 0.00 0.00 0.00 1,842.10 250.85 1,512.20 632.99 609.88 0.00 595.00 48.95	4,200.00 265.00 65.00 25.00 3.00 100.00 -1,842.10 -250.85 3,487.80 -132.99 -609.88 500.00 -595.00	0.00 9 0.00 9 0.00 9 0.00 9 0.00 9 0.00 9 0.00 9 126.60 9 0.00 9 0.00 9 0.00 9 0.00 9 0.00 9 0.00 9 0.00 9
1000-4004-51040 1000-4004-52010 1000-4004-52011 1000-4004-52020 1000-4004-52090 1000-4004-52090 1000-4004-52110 1000-4004-52120 1000-4004-54010 1000-4004-54010 1000-4004-56010 1000-4004-56010 1000-4004-56020 1000-4004-56040 1000-4004-57050 1000-4004-57080	Salaries - Part-Time Positions FICA - Regular FICA - Medicare Retirement Unemployment Compensation Workers' Compensation Employer's F Workers' Compensation Employer's F Workers' Compensation (Self Insured) Maintenance & Repairs - Building/Str Maintenance & Repairs - Building/Str Maintenance Supplies Software Supplies - General Office Supplies - General Office Supplies - General Office Supplies - Other Employee Training Postage Department: 4004 - Library Total:	0.00 0.00 0.00 0.00 0.00 0.00 0.00 5,000.00 5,000.00 0.00	4,200.00 265.00 65.00 350.00 25.00 3.00 100.00 0.00 5,000.00 5,000.00 0.00 500.00 500.00 0.00	0.00 0.00 0.00 0.00 0.00 0.00 768.00 70.87 0.00 0.00 0.00 0.00 0.00	0.00 0.00 0.00 0.00 0.00 0.00 1,842.10 250.85 1,512.20 632.99 609.88 0.00	4,200.00 265.00 65.00 25.00 3.00 100.00 -1,842.10 -250.85 3,487.80 -132.99 -609.88 500.00	0.00 9 0.00 9 0.00 9 0.00 9 0.00 9 0.00 9 0.00 9 126.60 9 0.00 9 0.00 9 0.00 9 0.00 9 0.00 9 0.00 9
1000-4004-51040 1000-4004-52010 1000-4004-52011 1000-4004-52090 1000-4004-52090 1000-4004-52110 1000-4004-52120 1000-4004-54010 1000-4004-56010 1000-4004-56010 1000-4004-56099 1000-4004-57050 1000-4004-57080 Department: 5101 - Public	y Salaries - Part-Time Positions FICA - Regular FICA - Medicare Retirement Unemployment Compensation Workers' Compensation Employer's F Workers' Compensation Employer's F Workers' Compensation (Self Insured) Maintenance & Repairs - Building/Str Maintenance & Repairs - Building/Str Maintenance & Repairs - Building/Str Maintenance Supplies Software Supplies - General Office Supplies - General Office Supplies - General Office Supplies - Other Employee Training Postage Department: 4004 - Library Total: Works	0.00 0.00 0.00 0.00 0.00 0.00 0.00 5,000.00 5,000.00 500.00 0.00	4,200.00 265.00 65.00 350.00 25.00 3.00 100.00 0.00 5,000.00 5,000.00 5,000.00 5,000.00 5,000.00 2,500.00 11,258.00	0.00 0.00 0.00 0.00 0.00 0.00 768.00 70.87 0.00 0.00 0.00 0.00 0.00 0.00	0.00 0.00 0.00 0.00 0.00 0.00 1,842.10 250.85 1,512.20 632.99 609.88 0.00 595.00 48.95 5,491.97	4,200.00 265.00 350.00 25.00 3.00 100.00 -1,842.10 -250.85 3,487.80 -132.99 -609.88 500.00 -595.00 201.05 5,766.03	0.00 9 0.00 9 0.00 9 0.00 9 0.00 9 0.00 9 0.00 9 126.60 9 0.00 9 0.00 9 19.58 9
1000-4004-51040 1000-4004-52010 1000-4004-52011 1000-4004-52090 1000-4004-52090 1000-4004-52110 1000-4004-52120 1000-4004-54010 1000-4004-56010 1000-4004-56020 1000-4004-56099 1000-4004-57050 1000-4004-57080 Department: 5101 - Public 1000-5101-51020	Y Salaries - Part-Time Positions FICA - Regular FICA - Medicare Retirement Unemployment Compensation Workers' Compensation Employer's F Workers' Compensation Employer's F Workers' Compensation (Self Insured) Maintenance & Repairs - Building/Str Maintenance Supplies Software Supplies - General Office Supplies - General Office Supplies - Other Employee Training Postage Department: 4004 - Library Total: Works Salaries - Full-Time Positions	0.00 0.00 0.00 0.00 0.00 0.00 0.00 5,000.00 5,000.00 5,00.00 0.00	4,200.00 265.00 65.00 350.00 25.00 3.00 100.00 0.00 5,000.00 500.00 500.00 0.00 500.00 11,258.00 72,887.00	0.00 0.00 0.00 0.00 0.00 0.00 768.00 70.87 0.00 0.00 0.00 0.00 0.00 0.00	0.00 0.00 0.00 0.00 0.00 0.00 1,842.10 250.85 1,512.20 632.99 609.88 0.00 595.00 48.95 5,491.97	4,200.00 265.00 65.00 350.00 25.00 3.00 100.00 -1,842.10 -250.85 3,487.80 -132.99 -609.88 500.00 -595.00 201.05 5,766.03	0.00 9 0.00 9 0.00 9 0.00 9 0.00 9 0.00 9 0.00 9 126.60 9 0.00 9 0.00 9 0.00 9 0.00 9 0.00 9 48.78 9
1000-4004-51040 1000-4004-52010 1000-4004-52011 1000-4004-52020 1000-4004-52090 1000-4004-5210 1000-4004-5210 1000-4004-54010 1000-4004-56010 1000-4004-56020 1000-4004-56040 1000-4004-56099 1000-4004-57050 1000-4004-57080 Department: 5101 - Public 1000-5101-51020 1000-5101-51040	y Salaries - Part-Time Positions FICA - Regular FICA - Medicare Retirement Unemployment Compensation Workers' Compensation Employer's F Workers' Compensation Employer's F Workers' Compensation (Self Insured) Maintenance & Repairs - Building/Str Maintenance & Repairs - Building/Str Maintenance Supplies Software Supplies - General Office Supplies - General Office Supplies - General Office Supplies - Other Employee Training Postage Department: 4004 - Library Total: Works Salaries - Full-Time Positions Salaries - Part-Time Positions	0.00 0.00 0.00 0.00 0.00 0.00 0.00 5,000.00 5,000.00 5,00.00 500.00 0.00	4,200.00 265.00 65.00 350.00 25.00 3.00 100.00 0.00 5,000.00 5,000.00 500.00 0.00 500.00 11,258.00 72,887.00 14,040.00	0.00 0.00 0.00 0.00 0.00 0.00 768.00 70.87 0.00 0.00 0.00 0.00 0.00 0.00	0.00 0.00 0.00 0.00 0.00 0.00 1,842.10 250.85 1,512.20 632.99 609.88 0.00 595.00 48.95 5,491.97 62,321.06 1,038.45	4,200.00 265.00 65.00 350.00 25.00 3.00 100.00 -1,842.10 -250.85 3,487.80 -132.99 -609.88 500.00 201.05 5,766.03 10,565.94 13,001.55	0.00 9 0.00 9 0.00 9 0.00 9 0.00 9 0.00 9 0.00 9 0.00 9 126.60 9 0.00 9 0.00 9 0.00 9 0.00 9 0.00 9 48.78 9 48.78 9
1000-4004-51040 1000-4004-52010 1000-4004-52011 1000-4004-52090 1000-4004-52100 1000-4004-52100 1000-4004-52120 1000-4004-54010 1000-4004-54010 1000-4004-54060 1000-4004-56010 1000-4004-56020 1000-4004-56020 1000-4004-56040 1000-4004-56050 1000-4004-56040 1000-4004-57050 1000-4004-57080	Y Salaries - Part-Time Positions FICA - Regular FICA - Medicare Retirement Unemployment Compensation Workers' Compensation Employer's F Workers' Compensation Employer's F Workers' Compensation (Self Insured) Maintenance & Repairs - Building/Str Maintenance Supplies Software Supplies - General Office Supplies - General Office Supplies - Other Employee Training Postage Department: 4004 - Library Total: Works Salaries - Full-Time Positions	0.00 0.00 0.00 0.00 0.00 0.00 0.00 5,000.00 5,000.00 5,00.00 0.00	4,200.00 265.00 65.00 350.00 25.00 3.00 100.00 0.00 5,000.00 500.00 500.00 0.00 500.00 11,258.00 72,887.00	0.00 0.00 0.00 0.00 0.00 0.00 768.00 70.87 0.00 0.00 0.00 0.00 0.00 0.00	0.00 0.00 0.00 0.00 0.00 0.00 1,842.10 250.85 1,512.20 632.99 609.88 0.00 595.00 48.95 5,491.97	4,200.00 265.00 65.00 350.00 25.00 3.00 100.00 -1,842.10 -250.85 3,487.80 -132.99 -609.88 500.00 -595.00 201.05 5,766.03	60.00 % 0.00 % 0.00 % 0.00 % 0.00 % 0.00 % 0.00 % 0.00 % 126.60 % 0.00 % 126.60 % 0.00 % 19.58 % 48.78 % 48.78 % 7.40 % 0.58 %

For Fiscal: 2021-2022 Period Ending

2

						Variance	
		Original Total Budget	Current Total Budget	Period Activity	Fiscal Activity	Favorable (Unfavorable)	Percent Used
<u>11000-5101-52011</u>	FICA - Medicare	1,265.00	1,665.00	138.32	946.05	718.95	56.82 %
<u>11000-5101-52020</u>	Retirement	6,650.00	6,650.00	680.31	4,607.44	2,042.56	69.28 %
<u>11000-5101-52030</u>	Health and Medical Premiums	10,800.00	10,800.00	1,269.34	5,688.68	5,111.32	52.67 %
<u>11000-5101-52040</u>	Life Insurance Premiums	300.00	300.00	8.84	61.88	238.12	20.63 %
<u>11000-5101-52050</u>	Dental Insurance Premiums	500.00	500.00	77.56	155.12	344.88	31.02 %
11000-5101-52060	Vision Insurance Medical Premiums	200.00	200.00	13.86	27.72	172.28	13.86 %
<u>11000-5101-52090</u>	Unemployment Compensation	500.00	500.00	24.00	143.92	356.08	28.78 %
11000-5101-52110	Workers' Compensation Employer's F	60.00	60.00	9.20	16.10	43.90	26.83 %
11000-5101-52120	Workers' Compensation (Self Insured)	1,000.00	1,000.00	0.00	525.00	475.00	52.50 %
11000-5101-53030	Travel - Employees	500.00	500.00	0.00	0.00	500.00	0.00 %
<u>11000-5101-54010</u>	Maintenance & Repairs - Building/Str	0.00	0.00	0.00	465.48	-465.48	0.00 %
11000-5101-54030	Maintenance & Repairs - Grounds/Ro	0.00	0.00	0.00	3,212.12	-3,212.12	0.00 %
11000-5101-54040	Maintenance & Repairs - Vehicles	500.00	500.00	0.00	2,223.94	-1,723.94	444.79 %
11000-5101-54050	Maintenance & Repair - Furniture/Fix	700.00	700.00	0.00	0.00	700.00	0.00 %
11000-5101-54060	Maintenance Supplies	0.00	0.00	19.00	1,199.09	-1,199.09	0.00 %
11000-5101-55030	Contract - Professional Services	0.00	0.00	3,573.72	5,711.22	-5,711.22	0.00 %
<u>11000-5101-55999</u>	Contract - Other Services	1,000.00	1,000.00	2,920.97	12,518.47	-	1,251.85 %
<u>11000-5101-56010</u>	Software	0.00	0.00	0.00	186.17	-186.17	0.00 %
<u>11000-5101-56020</u>	Supplies - General Office	200.00	200.00	545.01	836.28	-636.28	418.14 %
<u>11000-5101-56030</u>	Supplies - Field Supplies	800.00	800.00	8,983.73	14,490.89		1,811.36 %
<u>11000-5101-56040</u>	Supplies-Furniture/Fixtures/Equipme	2,500.00	2,500.00	1,506.37	17,075.04	-14,575.04	683.00 %
<u>11000-5101-56050</u> 11000-5101-56090	Supplies - Janitorial/Maintenance Supplies - Safety	0.00 2,400.00	0.00 2,400.00	0.00	166.00 0.00	-166.00 2,400.00	0.00 % 0.00 %
11000-5101-56110	Supplies - Uniforms/Linen	350.00	350.00	658.00	658.00	-308.00	188.00 %
11000-5101-56120	Supplies - Vehicle Fuel	800.00	800.00	1,096.74	2,807.86	-2,007.86	350.98 %
11000-5101-56121	Supplies - Vehicle Lubricants/Anti-Fre	500.00	500.00	0.00	0.00	500.00	0.00 %
11000-5101-56122	Supplies - Vehicle Tires	0.00	0.00	882.75	882.75	-882.75	0.00 %
11000-5101-56999	Supplies - Other	800.00	800.00	0.00	58.99	741.01	7.37 %
11000-5101-57050	Employee Training	1,500.00	1,500.00	0.00	0.00	1,500.00	0.00 %
11000-5101-57070	Insurance - General Liability/Property	0.00	0.00	0.00	424.59	-424.59	0.00 %
11000-5101-57130	Rent of Equipment/Machinery	1,000.00	1,000.00	0.00	423.67	576.33	42.37 %
11000-5101-57160	Telecommunications	0.00	0.00	1,033.22	2,435.81	-2,435.81	0.00 %
11000-5101-58020	Equipment & Machinery	0.00	0.00	0.00	775.31	-775.31	0.00 %
11000-5101-58999	Other Capital Purchases	0.00	0.00	6,927.94	8,211.83	-8,211.83	0.00 %
	Department: 5101 - Public Works Total:	127,142.00	156,122.00	40,463.42	154,496.15	1,625.85	98.96 %
Department: 5104 - Highv	ways and Streets						
11000-5104-54030	Maintenance & Repairs - Grounds/Ro	0.00	10,000.00	2,193.51	3,117.60	6,882.40	31.18 %
11000-5104-54050	Maintenance & Repair - Furniture/Fix	0.00	0.00	346.28	3,341.12	-3,341.12	0.00 %
11000-5104-54060	Maintenance Supplies	0.00	0.00	0.00	231.69	-231.69	0.00 %
<u>11000-5104-55030</u>	Contract - Professional Services	0.00	0.00	0.00	11,128.96	-11,128.96	0.00 %
<u>11000-5104-55999</u>	Contract - Other Services	0.00	3,000.00	292.25	3,785.83	-785.83	126.19 %
<u>11000-5104-56030</u>	Supplies - Field Supplies	0.00	0.00	0.00	2,087.88	-2,087.88	0.00 %
<u>11000-5104-56040</u>	Supplies-Furniture/Fixtures/Equipme	0.00	0.00	0.00	254.10	-254.10	0.00 %
11000-5104-57170	Utilities - Electricity	9,000.00	14,000.00	1,607.40	11,350.61	2,649.39	81.08 %
-	partment: 5104 - Highways and Streets Total:	9,000.00	27,000.00	4,439.44	35,297.79	-8,297.79	130.73 %
Department: 9999 - Trans 11000-9999-61100	Transfers In	-300,000.00	-400,000.00	-60,857.47	-385,857.47	-14,142.53	96.46 %
Budget Notes		-300,000.00	-400,000.00	-00,857.47	-363,637.47	-14,142.33	50.40 /0
	Description						
0		purchase of Fire Tru	ick in FY 2021				
Subject Fire Truck Reimburseme							
Subject Fire Truck Reimburseme		442.897.60	696.599.78	101.167.07	506.110.58	190.489.20	72.65 %
Subject Fire Truck Reimburseme 11000-9999-61200	Transfers Out	442,897.60	696,599.78	101,167.07	506,110.58	190,489.20	72.65 %
Subject Fire Truck Reimburseme 11000-9999-61200 Budget Notes		442,897.60	696,599.78	101,167.07	506,110.58	190,489.20	72.65 %
Subject Fire Truck Reimburseme 11000-9999-61200	Transfers Out	442,897.60	696,599.78	101,167.07	506,110.58	190,489.20	72.65 %
Subject Fire Truck Reimburseme <u>11000-9999-61200</u> Budget Notes Subject	Transfers Out Description	442,897.60	696,599.78	101,167.07	506,110.58	190,489.20	72.65 %
Subject Fire Truck Reimburseme <u>11000-9999-61200</u> Budget Notes Subject Admin Vehicle	Transfers Out Description \$30,000 for admin vehicle. SF	442,897.60	696,599.78	101,167.07	506,110.58	190,489.20	72.65 %

ltem 6.

2

		Original Total Budget	Current Total Budget	Period Activity	Fiscal Activity	Variance Favorable (Unfavorable)	Percent Used
Enginnering Costs	\$15,000.00 - NMDOT Engineering Cos	sts					
NMDOT Grant #D18581	\$40,000.00 - 25% City Share of NMDC	DT Grant #D18581					
NMDOT Grant Match	NMDOT - Country Club Lane Grant M \$12,897.60	atch					
NMDOT Grant Match	\$46,618.00 - NMDOT Grant Match						
	Department: 9999 - Transfers Total:	142,897.60	296,599.78	40,309.60	120,253.11	176,346.67	40.54 %
Fund: 11000 - G	eneral Operating Fund Surplus (Deficit):	-140,786.60	-80,132.78	-47,843.22	201,558.81	281,691.59	-251.53 %

Revenue & Expense	Report			For Fis	cal: 2021-2022 F	Period Ending	tem 6. 2
		Original Total Budget	Current Total Budget	Period Activity	Fiscal Activity	Variance Favorable (Unfavorable)	Percent Used
Fund: 20100 - Correcti	ons						
Department: 0001 -	No Department						
20100-0001-45010	Correction Fees	1,500.00	1,500.00	40.00	508.00	-992.00	33.87 %
	Department: 0001 - No Department Total:	1,500.00	1,500.00	40.00	508.00	-992.00	33.87 %
Department: 8003 -	General Corrections						
20100-8003-57010	Care of Prisoners	1,500.00	1,500.00	0.00	0.00	1,500.00	0.00 %
	Department: 8003 - General Corrections Total:	1,500.00	1,500.00	0.00	0.00	1,500.00	0.00 %
	Fund: 20100 - Corrections Surplus (Deficit):	0.00	0.00	40.00	508.00	508.00	0.00 %

Pag

Item 6.

2

		Original Total Budget	Current Total Budget	Period Activity	Fiscal Activity	Variance Favorable (Unfavorable)	Percent Used
Fund: 20200 - Environn	nental	-	-			. ,	
Department: 0001 - I	No Department						
20200-0001-41253	Gross Receipts Tax - Municipal Enviro	10,860.00	10,860.00	905.00	10,860.00	0.00	100.00 %
	Department: 0001 - No Department Total:	10,860.00	10,860.00	905.00	10,860.00	0.00	100.00 %
Department: 5009 - I	Environmental						
20200-5009-55030	Contract - Professional Services	0.00	0.00	1,165.05	1,165.05	-1,165.05	0.00 %
20200-5009-55999	Contract - Other Services	10,000.00	10,000.00	5,460.79	10,671.84	-671.84	106.72 %
	Department: 5009 - Environmental Total:	10,000.00	10,000.00	6,625.84	11,836.89	-1,836.89	118.37 %
	Fund: 20200 - Environmental Surplus (Deficit):	860.00	860.00	-5,720.84	-976.89	-1,836.89	-113.59 %

For Fiscal: 2021-2022 Period Ending

ltem 6.

2

						Variance	
		Original	Current	Period	Fiscal	Favorable	Percent
		Total Budget	Total Budget	Activity	Activity	(Unfavorable)	Used
Fund: 20600 - Emergency	Medical Services						
Department: 0001 - No	Department						
20600-0001-47090	State - EMS Grant (DOH)	8,000.00	8,000.00	0.00	0.00	-8,000.00	0.00 %
	Department: 0001 - No Department Total:	8,000.00	8,000.00	0.00	0.00	-8,000.00	0.00 %
Department: 3003 - En	nergency Services/Ambulance						
20600-3003-55030	Contract - Professional Services	3,781.99	3,781.99	79.78	319.03	3,462.96	8.44 %
<u>20600-3003-55999</u>	Contract - Other Services	0.00	0.00	0.00	60.00	-60.00	0.00 %
20600-3003-56070	Supplies - Medical	8,000.00	8,000.00	5.98	5,260.85	2,739.15	65.76 %
20600-3003-56090	Supplies - Safety	1,500.00	1,500.00	0.00	0.00	1,500.00	0.00 %
<u>20600-3003-57050</u>	Employee Training	2,500.00	2,500.00	0.00	100.00	2,400.00	4.00 %
Departmen	t: 3003 - Emergency Services/Ambulance Total:	15,781.99	15,781.99	85.76	5,739.88	10,042.11	36.37 %
Fund: 20600	- Emergency Medical Services Surplus (Deficit):	-7,781.99	-7,781.99	-85.76	-5,739.88	2,042.11	73.76 %

		Original	Current	Period	Fiscal	Variance Favorable	Percent
		Total Budget	Total Budget	Activity	Activity	(Unfavorable)	Used
Fund: 20900 - Fire Prot	tection						
Department: 0001 -	No Department						
20900-0001-46010	Contributions/Donations	0.00	0.00	0.00	100.00	100.00	0.00 %
20900-0001-46060	Reimbursements/Refunds	0.00	1,705.00	0.00	1,702.90	-2.10	99.88 %
20900-0001-47100	State - Fire Marshall Allotment	293,586.00	293,586.00	0.00	283,245.00	-10,341.00	96.48 %
	Department: 0001 - No Department Total:	293,586.00	295,291.00	0.00	285,047.90	-10,243.10	96.53 %
Department: 3002 -	Fire Protection						
20900-3002-53030	Travel - Employees	1,500.00	1,500.00	170.10	579.04	920.96	38.60 %
20900-3002-54010	Maintenance & Repairs - Building/Str	5,000.00	5,000.00	0.00	2,958.25	2,041.75	59.17 %
20900-3002-54020	Maintenance & Repairs - Contracts	2,500.00	2,500.00	0.00	2,580.47	-80.47	103.22 %
20900-3002-54040	Maintenance & Repairs - Vehicles	50,000.00	50,000.00	10,960.42	36,209.42	13,790.58	72.42 %
20900-3002-54050	Maintenance & Repair - Furniture/Fix	0.00	0.00	1,109.61	11,084.49	-11,084.49	0.00 %
20900-3002-54060	Maintenance Supplies	0.00	0.00	1,402.02	3,855.25	-3,855.25	0.00 %
20900-3002-55030	Contract - Professional Services	2,000.00	2,000.00	0.00	1,450.77	549.23	72.54 %
20900-3002-55999	Contract - Other Services	3,000.00	3,000.00	2,136.55	6,605.53	-3,605.53	220.18 %
20900-3002-56010	Software	0.00	0.00	686.72	961.10	-961.10	0.00 %
20900-3002-56020	Supplies - General Office	250.00	250.00	675.99	3,208.84		1,283.54 %
20900-3002-56030	Supplies - Field Supplies	1,500.00	1,500.00	15,579.67	56,742.20		3,782.81 %
20900-3002-56040	Supplies-Furniture/Fixtures/Equipme	2,500.00	2,500.00	6,627.02	17,977.74	-15,477.74	719.11 %
20900-3002-56050	Supplies - Janitorial/Maintenance	500.00	500.00	123.88	156.81	343.19	31.36 %
20900-3002-56070	Supplies - Medical	0.00	0.00	538.45	5,542.63	-5,542.63	0.00 %
20900-3002-56110	Supplies - Uniforms/Linen	5,000.00	5,000.00	4,206.92	14,192.33	-9,192.33	283.85 %
20900-3002-56120	Supplies - Vehicle Fuel	7,000.00	7,000.00	1,950.42	13,510.55	-6,510.55	193.01 %
20900-3002-56121	Supplies - Vehicle Lubricants/Anti-Fre	3,000.00	3,000.00	0.00	4,296.92	-1,296.92	143.23 %
20900-3002-56122	Supplies - Vehicle Tires	5,000.00	5,000.00	15,519.44	15,519.44	-10,519.44	310.39 %
20900-3002-56999	Supplies - Other	500.00	500.00	476.33	706.11	-206.11	141.22 %
20900-3002-57050	Employee Training	0.00	0.00	0.00	1,880.00	-1,880.00	0.00 %
20900-3002-57070	Insurance - General Liability/Property	39,000.00	39,000.00	0.00	20,574.68	18,425.32	52.76 %
20900-3002-57080	Postage	0.00	0.00	0.00	37.66	-37.66	0.00 %
20900-3002-57090	Printing/Publishing/Advertising	0.00	0.00	10.24	49.47	-49.47	0.00 %
20900-3002-57130	Rent of Equipment/Machinery	0.00	0.00	0.00	386.18	-386.18	0.00 %
20900-3002-57160	Telecommunications	6,000.00	6,000.00	658.21	8,323.94	-2,323.94	138.73 %
20900-3002-57170	Utilities - Electricity	10,000.00	10,000.00	2,591.85	16,605.91	-6,605.91	166.06 %
20900-3002-57171	Utilities - Natural Gas	3,000.00	3,000.00	86.53	4,820.70	-1,820.70	160.69 %
<u>20900-3002-57172</u>	Utilities - Propane/Butane	3,000.00	3,000.00	0.00	2,227.68	772.32	74.26 %
<u>20900-3002-57173</u>	Utilities - Water	3,000.00	3,000.00	77.44	888.93	2,111.07	29.63 %
<u>20900-3002-57999</u>	Other Operating Costs	783.00	783.00	0.00	0.00	783.00	0.00 %
<u>20900-3002-58010</u>	Buildings & Structures	0.00	0.00	0.00	6,965.00	-6,965.00	0.00 %
<u>20900-3002-58020</u>	Equipment & Machinery	84,000.00	84,000.00	15,141.00	55,651.02	28,348.98	66.25 %
<u>20900-3002-58080</u>	Vehicles	100,000.00	100,000.00	11,673.56	19,173.56	80,826.44	19.17 %
	Department: 3002 - Fire Protection Total:	338,033.00	338,033.00	92,402.37	335,722.62	2,310.38	99.32 %
Department: 9999 -	Transfers						
20900-9999-61200	Transfers Out	55,553.28	55,553.28	0.00	55,537.00	16.28	99.97 %
	Department: 9999 - Transfers Total:	55,553.28	55,553.28	0.00	55,537.00	16.28	99.97 %
	Fund: 20900 - Fire Protection Surplus (Deficit):	-100,000.28	-98,295.28	-92,402.37	-106,211.72	-7,916.44	108.05 %

Item 6.

2

		Original Total Budget	Current Total Budget	Period Activity	Fiscal Activity	Variance Favorable (Unfavorable)	Percent Used
Fund: 21100 - Law Enford	ement Protection						
Department: 0001 - No	Department						
21100-0001-47110	State - Law Enforcement Protection (20,000.00	20,000.00	0.00	20,000.00	0.00	100.00 %
	Department: 0001 - No Department Total:	20,000.00	20,000.00	0.00	20,000.00	0.00	100.00 %
Department: 3001 - La	w Enforcement						
<u>21100-3001-55030</u>	Contract - Professional Services	37,214.64	37,214.64	0.00	37,214.64	0.00	100.00 %
	Department: 3001 - Law Enforcement Total:	37,214.64	37,214.64	0.00	37,214.64	0.00	100.00 %
Fund: 21100	- Law Enforcement Protection Surplus (Deficit):	-17,214.64	-17,214.64	0.00	-17,214.64	0.00	100.00 %

Item 6.

2

				Variance			
		Original	Current	Period	Fiscal	Favorable	Percent
		Total Budget	Total Budget	Activity	Activity	(Unfavorable)	Used
Fund: 21600 - Munici	pal Street						
Department: 0001	- No Department						
21600-0001-42300	Gas Tax for General Purposes	35,000.00	35,000.00	1,096.22	26,219.20	-8,780.80	74.91 %
	Department: 0001 - No Department Total:	35,000.00	35,000.00	1,096.22	26,219.20	-8,780.80	74.91 %
Department: 5002	- Municipal Streets						
21600-5002-54030	Maintenance & Repairs - Grounds/Ro	15,000.00	15,000.00	0.00	10,503.71	4,496.29	70.02 %
21600-5002-55030	Contract - Professional Services	20,000.00	20,000.00	0.00	0.00	20,000.00	0.00 %
21600-5002-55999	Contract - Other Services	0.00	0.00	0.00	24,286.87	-24,286.87	0.00 %
	Department: 5002 - Municipal Streets Total:	35,000.00	35,000.00	0.00	34,790.58	209.42	99.40 %
	Fund: 21600 - Municipal Street Surplus (Deficit):	0.00	0.00	1,096.22	-8,571.38	-8,571.38	0.00 %

Pag

ltem 6.

2

Fund: 26000 - Americ Department: 0001		Original Total Budget	Current Total Budget	Period Activity	Fiscal Activity	Variance Favorable (Unfavorable)	Percent Used
26000-0001-47700	Federal - American Rescue Plan	1,122,193.00	1,122,193.00	0.00	561,096.50	-561,096.50	50.00 %
	Department: 0001 - No Department Total:	1,122,193.00	1,122,193.00	0.00	561,096.50	-561,096.50	50.00 %
Department: 2002	- General Administration						
<u>26000-2002-55030</u>	Contract - Professional Services	200,000.00	200,000.00	0.00	0.00	200,000.00	0.00 %
26000-2002-58010	Buildings & Structures	25,000.00	25,000.00	0.00	0.00	25,000.00	0.00 %
26000-2002-58020	Equipment & Machinery	25,000.00	25,000.00	0.00	0.00	25,000.00	0.00 %
<u>26000-2002-58040</u>	Infrastructure	400,000.00	400,000.00	0.00	0.00	400,000.00	0.00 %
	Department: 2002 - General Administration Total:	650,000.00	650,000.00	0.00	0.00	650,000.00	0.00 %
Fund:	26000 - American Rescue Plan Act Surplus (Deficit):	472,193.00	472,193.00	0.00	561,096.50	88,903.50	118.83 %

For Fiscal: 2021-2022 Period Ending

ltem 6.

2

Fund: 20500 - Bill Brown	- Parks & Rec/Public Works Donation	Original Total Budget	Current Total Budget	Period Activity	Fiscal Activity	Variance Favorable (Unfavorable)	Percent Used
Department: 0001 - N							
•	•	0.00	220.055.76	0.00	224 442 52	FFC 70	100 17 0/
<u>29500-0001-46010</u>	Contributions/Donations	0.00	330,855.76	0.00	331,412.52	556.76	100.17 %
	Department: 0001 - No Department Total:	0.00	330,855.76	0.00	331,412.52	556.76	100.17 %
Department: 2002 - G	eneral Administration						
29500-2002-55030	Contract - Professional Services	0.00	50,000.00	0.00	0.00	50,000.00	0.00 %
<u>29500-2002-58010</u>	Buildings & Structures	0.00	100,000.00	0.00	0.00	100,000.00	0.00 %
<u>29500-2002-58020</u>	Equipment & Machinery	0.00	80,855.76	0.00	5,090.00	75,765.76	6.30 %
29500-2002-58050	Land Acquisition	0.00	100,000.00	0.00	0.00	100,000.00	0.00 %
De	epartment: 2002 - General Administration Total:	0.00	330,855.76	0.00	5,090.00	325,765.76	1.54 %
Fund: 29500 - Bill Brow	n - Parks & Rec/Public Works Donation Surplus	0.00	0.00	0.00	326,322.52	326,322.52	0.00 %

Pag

Revenue & Expen	se Report			For F	tem 6 2		
		Original Total Budget	Current Total Budget	Period Activity	Fiscal Activity	Variance Favorable (Unfavorable)	Percent Used
Fund: 29600 - Count	ty Fire Excise GRT						
Department: 0001	1 - No Department						
29600-0001-41259	Compensating Tax	0.00	0.00	72.38	323.21	323.21	0.00 %
<u>29600-0001-47800</u>	Local - Grants from Counties to Munic	35,000.00	35,000.00	3,595.82	45,415.08	10,415.08	129.76 %
	Department: 0001 - No Department Total:	35,000.00	35,000.00	3,668.20	45,738.29	10,738.29	130.68 %
Department: 3002	2 - Fire Protection						
29600-3002-51030	Salaries - Term Position	27,000.00	27,000.00	0.00	40,074.94	-13,074.94	148.43 %
29600-3002-52010	FICA - Regular	1,675.00	1,675.00	0.00	2,484.64	-809.64	148.34 %
29600-3002-52011	FICA - Medicare	400.00	400.00	0.00	581.12	-181.12	145.28 %
29600-3002-52020	Retirement	0.00	0.00	-111.89	0.00	0.00	0.00 %
	Department: 3002 - Fire Protection Total:	29,075.00	29,075.00	-111.89	43,140.70	-14,065.70	148.38 %
Fu	und: 29600 - County Fire Excise GRT Surplus (Deficit):	5,925.00	5,925.00	3,780.09	2,597.59	-3,327.41	43.84 %

Revenue & Expens	se Report			For Fiscal: 2021-2022 Period Ending				
		Original Total Budget	Current Total Budget	Period Activity	Fiscal Activity	Variance Favorable (Unfavorable)	Percent Used	
Fund: 29700 - Count	y EMS GRT							
Department: 0001	l - No Department							
29700-0001-41259	Compensating Tax	0.00	0.00	273.73	1,222.28	1,222.28	0.00 %	
29700-0001-47800	Local - Grants from Counties to Munic	120,000.00	120,000.00	12,911.29	160,790.99	40,790.99	133.99 %	
	Department: 0001 - No Department Total:	120,000.00	120,000.00	13,185.02	162,013.27	42,013.27	135.01 %	
Department: 2002	2 - General Administration							
29700-2002-51020	Salaries - Full-Time Positions	72,800.00	72,800.00	6,428.18	60,047.84	12,752.16	82.48 %	
Budget Notes								
Subject	Description							
FT EMT's	2 Full Time EMT's \$17.50/Hour 40 Hours/Week 2080 Hours/Year							
29700-2002-51060	Salaries - Overtime	0.00	0.00	0.00	3,459.50	-3,459.50	0.00 %	
29700-2002-52010	FICA - Regular	4,525.00	4,525.00	378.34	3,755.63	769.37	83.00 %	
29700-2002-52011	FICA - Medicare	1,075.00	1,075.00	88.49	878.33	196.67	81.71 %	
29700-2002-52020	Retirement	8,481.20	8,481.20	773.61	6,638.53	1,842.67	78.27 %	
29700-2002-52030	Health and Medical Premiums	30,432.00	30,432.00	1,205.74	10,851.66	19,580.34	35.66 %	
29700-2002-52040	Life Insurance Premiums	110.00	110.00	8.84	79.56	30.44	72.33 %	
29700-2002-52050	Dental Insurance Premiums	1,865.00	1,865.00	85.32	767.88	1,097.12	41.17 %	
29700-2002-52060	Vision Insurance Medical Premiums	320.00	320.00	15.32	132.86	187.14	41.52 %	
29700-2002-52070	Disability Insurance Premiums	0.00	0.00	0.00	4.94	-4.94	0.00 %	
29700-2002-52090	Unemployment Compensation	500.00	500.00	18.76	287.81	212.19	57.56 %	
29700-2002-52110	Workers' Compensation Employer's F	20.00	20.00	4.60	18.40	1.60	92.00 %	
29700-2002-52120	Workers' Compensation (Self Insured)	1,200.00	1,200.00	0.00	3,268.96	-2,068.96	272.41 %	
29700-2002-54040	Maintenance & Repairs - Vehicles	0.00	0.00	0.00	882.02	-882.02	0.00 %	
29700-2002-55030	Contract - Professional Services	3,000.00	3,000.00	0.00	0.00	3,000.00	0.00 %	
29700-2002-55999	Contract - Other Services	2,000.00	2,000.00	0.00	3,007.38	-1,007.38	150.37 %	
29700-2002-56010	Software	1,500.00	1,500.00	0.00	372.40	1,127.60	24.83 %	
29700-2002-56020	Supplies - General Office	500.00	500.00	0.00	66.50	433.50	13.30 %	
<u>29700-2002-56030</u>	Supplies - Field Supplies	4,000.00	4,000.00	0.00	0.00	4,000.00	0.00 %	
<u>29700-2002-56040</u>	Supplies-Furniture/Fixtures/Equipme	8,000.00	8,000.00	0.00	1,499.98	6,500.02	18.75 %	
<u>29700-2002-56070</u>	Supplies - Medical	10,000.00	10,000.00	2,313.46	4,467.79	5,532.21	44.68 %	
29700-2002-56090	Supplies - Safety	5,000.00	5,000.00	0.00	0.00	5,000.00	0.00 %	
29700-2002-56100	Supplies - Training	0.00	0.00	0.00	321.30	-321.30	0.00 %	
29700-2002-56110	Supplies - Uniforms/Linen	0.00	0.00	0.00	2,625.95	-2,625.95	0.00 %	
29700-2002-56120	Supplies - Vehicle Fuel	3,000.00	3,000.00	396.14	2,313.69	686.31	77.12 %	
29700-2002-56121	Supplies - Vehicle Lubricants/Anti-Fre	500.00	500.00	0.00	14.07	485.93	2.81 %	
29700-2002-56122	Supplies - Vehicle Tires	3,000.00	3,000.00	0.00	0.00	3,000.00	0.00 %	
29700-2002-57050	Employee Training	5,000.00	5,000.00	0.00	1,950.00	3,050.00	39.00 %	
29700-2002-57070	Insurance - General Liability/Property	0.00	0.00	0.00	3,697.90	-3,697.90	0.00 %	
29700-2002-57150	Subscriptions & Dues	0.00	0.00	40.00	2,407.00	-2,407.00	0.00 %	
29700-2002-57160	Telecommunications	2,400.00	2,400.00	499.24	6,557.87	-4,157.87	273.24 %	
29700-2002-58080	Vehicles	0.00	0.00	0.00	79,141.00	-79,141.00	0.00 %	
	Department: 2002 - General Administration Total:	169,228.20	169,228.20	12,256.04	199,516.75	-30,288.55	117.90 %	
	Fund: 29700 - County EMS GRT Surplus (Deficit):	-49,228.20	-49,228.20	928.98	-37,503.48	11,724.72	76.18 %	

Revenue & Expense Rep	ort				cal: 2021-2022 F	erioa Enaing	10/11 0.
		Original Total Budget	Current Total Budget	Period Activity	Fiscal Activity	Variance Favorable (Unfavorable)	Percen
und: 30300 - State Legislat Department: 0001 - No D							
<u>80300-0001-47300</u>	State Legislative Appropriations	1,369,000.00	1,394,000.00	0.00	595,986.86	-798,013.14	42.75 %
Budget Notes							
Subject	Description						
City Hall Complex	\$325,000.00 - City Hall Complex						
City Hall Complex	\$300,000.00 - City Hall Complex						
Fire Apparatus	\$220,000.00 Fire Apparatus						
Fire Truck Purchase	\$204,000.00 Fire Truck Purchase						
Library Information Tec	hnology \$10,000.00 Library Information Tech	nology					
Parks & Trails	\$250,000.00 Parks & Trails						
Street Lighting	\$60,000.00 - Street Lighting						
	Department: 0001 - No Department Total:	1,369,000.00	1,394,000.00	0.00	595,986.86	-798,013.14	42.75 %
Department: 2002 - Gene	ral Administration						
80300-2002-55030	Contract - Professional Services	0.00	0.00	0.00	84,150.68	-84,150.68	0.00 %
0300-2002-56040	Supplies-Furniture/Fixtures/Equipme	0.00	0.00	0.00	10,129.36	-10,129.36	0.00 %
0300-2002-58010	Buildings & Structures	625,000.00	625,000.00	0.00	0.00	625,000.00	0.00 %
Budget Notes							
Subject	Description						
City Hall Complex	City Hall Complex						
0300-2002-58020	Equipment & Machinery	0.00	0.00	0.00	10,231.68	-10,231.68	0.00 %
0300-2002-58030	Furniture & Fixtures	0.00	0.00	0.00	13,519.87	-13,519.87	0.00 %
0300-2002-58040	Infrastructure	60,000.00	60,000.00	0.00	0.00	60,000.00	0.00 %
Budget Notes							
Subject	Description						
Street Lighting	Street Lighting						
0300-2002-58070	Library/Museum Acquisition	10,000.00	10,000.00	0.00	0.00	10,000.00	0.00 %
Budget Notes							
Subject	Description						
Library Information Tec	hnology Library Information Technology						
0300-2002-58080	Vehicles	424,000.00	424,000.00	0.00	424,000.00	0.00	100.00 %
Budget Notes							
Subject Fire Apparatus	Description Fire Apparatus						
<u>0300-2002-58999</u>	Other Capital Purchases	250,000.00	250,000.00	0.00	50,124.10	199,875.90	20.05 %
Budget Notes							
Subject	Description						
Parks & Trails	Parks & Trails						
Depa	rtment: 2002 - General Administration Total:	1,369,000.00	1,369,000.00	0.00	592,155.69	776,844.31	43.25 %
Department: 9999 - Trans							
<u>0300-9999-61100</u>	Transfers In	0.00	-83,702.18	0.00	-82,026.30	-1,675.88	98.00 %
0300-9999-61200	Transfers Out	0.00	100,000.00	60,857.47	85,857.47	14,142.53	85.86 %
	Department: 9999 - Transfers Total:	0.00	16,297.82	60,857.47	3,831.17	12,466.65	23.51 %
							0.00 %

Revenue & Expense R	eport			For Fiscal: 2021-2022 Period Ending			em 62
		Original Total Budget	Current Total Budget	Period Activity	Fiscal Activity	Variance Favorable (Unfavorable)	Percent Used
Fund: 30400 - Road/Stre	et Projects						
Department: 0001 - N	Department						
30400-0001-47050	State - Co-op (DOT)	504,908.40	504,908.40	0.00	205,492.99	-299,415.41	40.70 %
	Department: 0001 - No Department To	tal: 504,908.40	504,908.40	0.00	205,492.99	-299,415.41	40.70 %
Department: 2002 - G	eneral Administration						
30400-2002-58090	Roadways/Bridges	604,424.00	604,424.00	0.00	249,467.95	354,956.05	41.27 %
De	partment: 2002 - General Administration To	tal: 604,424.00	604,424.00	0.00	249,467.95	354,956.05	41.27 %
Department: 9999 - Ti	ansfers						
30400-9999-61100	Transfers In	-99,515.60	-99,515.60	0.00	-43,974.96	-55,540.64	44.19 %
Budget Notes							
Subject	Description						
City Match - NMDO	Grant City Match for Country Club La \$12,897.60	ane Grant					
City Match - NMDO	Grant City Match for NMDOT Grant						
NMDOT Grant #D18	\$40,000.00 - 25% City Match f	for Grant #D18581					
	Department: 9999 - Transfers To	tal: -99,515.60	-99,515.60	0.00	-43,974.96	-55,540.64	44.19 %
Fund	: 30400 - Road/Street Projects Surplus (Defic	cit): 0.00	0.00	0.00	0.00	0.00	0.00 %

Revenue & Expense Report				For Fig	scal: 2021-2022 F	Period Ending	tem 6.
		Original Total Budget	Current Total Budget	Period Activity	Fiscal Activity	Variance Favorable (Unfavorable)	Percent Usec
und: 39900 - Other Capital Pro	iects						
Department: 0001 - No Depar	tment						
39900-0001-46300	Loan Proceeds	300,000.00	300,000.00	0.00	300,000.00	0.00	100.00 %
Budget Notes							
Subject	Description						
Loan - Fire Truck	Loan reimbursement for Fire Truck p	ourchased in FY 21					
<u>39900-0001-47499</u>	Other State Grants	0.00	300,000.00	0.00	0.00	-300,000.00	0.00 %
D	epartment: 0001 - No Department Total:	300,000.00	600,000.00	0.00	300,000.00	-300,000.00	50.00 %
Department: 2002 - General A	Administration						
39900-2002-54010	Maintenance & Repairs - Building/Str	0.00	0.00	0.00	720.00	-720.00	0.00 %
39900-2002-55030	Contract - Professional Services	95,000.00	95,000.00	1,732.47	30,282.42	64,717.58	31.88 %
Budget Notes							
Subject	Description						
Annexation	\$80,000.00						
Engineering NMDOT Project	\$15,000.00						
39900-2002-56020	Supplies - General Office	0.00	0.00	0.00	122.39	-122.39	0.00 %
39900-2002-56040	Supplies-Furniture/Fixtures/Equipme	0.00	0.00	4,800.00	10,512.20	-10,512.20	0.00 %
39900-2002-57130	Rent of Equipment/Machinery	0.00	0.00	13,856.83	13,856.83	-13,856.83	0.00 %
39900-2002-58010	Buildings & Structures	158,382.00	158,382.00	3,515.23	31,218.65	127,163.35	19.71 %
Budget Notes							
Subject	Description						
City Hall Remodel	\$158,382.00						
<u>39900-2002-58020</u>	Equipment & Machinery	0.00	0.00	1,237.45	16,146.45	-16,146.45	0.00 %
39900-2002-58030	Furniture & Fixtures	0.00	0.00	8,827.87	32,077.72	-32,077.72	0.00 %
39900-2002-58040	Infrastructure	60,000.00	100,000.00	7,713.00	81,395.46	18,604.54	81.40 %
Budget Notes							
Subject	Description						
Electric Sign	\$60,000.00						
<u>39900-2002-58050</u>	Land Acquisition	0.00	0.00	0.00	92,364.53	-92,364.53	0.00 %
<u>39900-2002-58080</u>	Vehicles	30,000.00	30,000.00	0.00	59,446.00	-29,446.00	198.15 %
Budget Notes							
Subject	Description						
Admin Vehicle	\$30,000.00						
<u>39900-2002-58090</u>	Roadways/Bridges	0.00	400,000.00	0.00	0.00	400,000.00	0.00 %
39900-2002-58100	Street Lighting/Traffic Signals/Signs	0.00	30,000.00	0.00	11,966.67	18,033.33	39.89 %
Departme	ent: 2002 - General Administration Total:	343,382.00	813,382.00	41,682.85	380,109.32	433,272.68	46.73 %
Department: 9999 - Transfers							
39900-9999-61100	Transfers In	-343,382.00	-513,382.00	-101,167.07	-380,109.32	-133,272.68	74.04 %
Budget Notes		343,302.00	515,502.00	101,107.07	500,105.52	155,272.00	74.04 //
Subject	Description						
Admin Vehicle	\$30,000 - Admin Vehicle						
Annexation Costs	\$80,000.00 - Annexation Costs						
City Hall Renovation	\$158,382.00 - City Hall Renovation						
Electric Sign	\$60,000.00 - Electric Sign						
Engineering Costs	\$15,000.00 - Engineering Costs for R	oad Projects					
39900-9999-61200	Transfers Out	300,000.00	300,000.00	0.00	300,000.00	0.00	100.00 %
Budget Notes	Hansiers Out	300,000.00	500,000.00	0.00	300,000.00	0.00	100.00 %
Subject	Description						
JUNICLI	•						
Fire Truck Loan	\$300,000.00 - Pav General Fund bac	k for Fire Truck loan	proceeds.				
•	\$300,000.00 - Pay General Fund bac 	k for Fire Truck loan -43,382.00	proceeds. -213,382.00	-101,167.07	-80,109.32	-133,272.68	37.54 %

Page 77

For Fiscal: 2021-2022 Period Ending

ltem 6.

2

		Original	Current	Period	Fiscal	Variance Favorable	Percent
		Total Budget	Total Budget	Activity	Activity	(Unfavorable)	Used
Fund: 40400 - NMFA Loan	Debt Service - 3629-PP						
Department: 0001 - No	Department						
40400-0001-46030	Interest Income	1,000.00	1,000.00	0.00	20.14	-979.86	2.01 %
	Department: 0001 - No Department Total:	1,000.00	1,000.00	0.00	20.14	-979.86	2.01 %
Department: 2004 - Fin	ance/Budget/Accounting						
40400-2004-59010	Debt Service - Principal Payments	54,464.00	54,464.00	0.00	54,464.00	0.00	100.00 %
40400-2004-59020	Debt Service - Interest Payments	1,090.00	1,090.00	0.00	1,034.82	55.18	94.94 %
40400-2004-59050	Admin Fee	1,000.00	1,000.00	0.00	75.94	924.06	7.59 %
Departr	nent: 2004 - Finance/Budget/Accounting Total:	56,554.00	56,554.00	0.00	55,574.76	979.24	98.27 %
Department: 9999 - Tra	Insfers						
40400-9999-61100	Transfers In	-55,553.28	-55,553.28	0.00	-55,537.00	-16.28	99.97 %
	Department: 9999 - Transfers Total:	-55,553.28	-55,553.28	0.00	-55,537.00	-16.28	99.97 %
Fund: 40400 - NMF	A Loan Debt Service - 3629-PP Surplus (Deficit):	-0.72	-0.72	0.00	-17.62	-16.90	2,447.22 %

For Fiscal: 2021-2022 Period Ending

Item 6.

2

		Original Total Budget	Current Total Budget	Period Activity	Fiscal Activity	Variance Favorable (Unfavorable)	Percent Used
Fund: 40401 - NMFA Loa	n Debt Service - PPRF-5599						
Department: 0001 - No	Department						
40401-0001-46030	Interest Income	0.00	0.00	0.04	54.98	54.98	0.00 %
	Department: 0001 - No Department Total:	0.00	0.00	0.04	54.98	54.98	0.00 %
Fund: 404	01 - NMFA Loan Debt Service - PPRF-5599 Total:	0.00	0.00	0.04	54.98	54.98	0.00 %
	Report Surplus (Deficit):	163,965.57	235,026.57	-141,580.11	915,902.79	680,876.22	389.70 %

Group Summary

2

					Variance	
	Original	Current	Period	Fiscal	Favorable	Percent
Departmen	Total Budget	Total Budget	Activity	Activity	(Unfavorable)	Used
Fund: 11000 - General Operating Fund						
0001 - No Department	1,091,293.00	1,640,299.00	135,222.77	1,565,899.41	-74,399.59	95.46 %
1001 - Governing Body	1,250.00	3,400.00	0.00	4,154.64	-754.64	122.20 %
1009 - Municipal Court	16,849.00	23,349.00	1,420.66	15,338.37	8,010.63	65.69 %
2001 - Manager	125,426.00	125,426.00	15,223.08	138,999.23	-13,573.23	110.82 %
2002 - General Administration	203,588.00	264,938.00	33,814.75	266,375.85	-1,437.85	100.54 %
2004 - Finance/Budget/Accounting	153,750.00	188,755.00	15,833.22	188,238.82	516.18	99.73 %
2008 - Municipal Clerk	134,017.00	136,817.00	8,577.57	118,608.41	18,208.59	86.69 %
2012 - Planning & Zoning	4,050.00	4,600.00	540.00	3,427.88	1,172.12	74.52 %
2014 - Economic Development	5,900.00	60,900.00	2,839.67	24,198.66	36,701.34	39.74 %
3001 - Law Enforcement	154,195.00	167,514.00	98.44	124,164.43	43,349.57	74.12 %
3002 - Fire Protection	88,765.00	88,765.00	7,822.27	28,759.66	60,005.34	32.40 %
3004 - Animal Control	12,000.00	17,000.00	103.50	17,531.30	-531.30	103.13 %
3005 - Dispatch/E911	42,000.00	42,000.00	7,741.50	30,966.00	11,034.00	73.73 %
3101 - Emergency Services/Disasters	0.00	100,988.00	0.00	85,038.33	15,949.67	84.21 %
4003 - Parks & Recreation	5,000.00	5,000.00	3,000.00	3,000.00	2,000.00	60.00 %
4004 - Library	6,250.00	11,258.00	838.87	5,491.97	5,766.03	48.78 %
5101 - Public Works	127,142.00	156,122.00	40,463.42	154,496.15	1,625.85	98.96 %
5104 - Highways and Streets	9,000.00	27,000.00	4,439.44	35,297.79	-8,297.79	130.73 %
9999 - Transfers	142,897.60	296,599.78	40,309.60	120,253.11	176,346.67	40.54 %
Fund: 11000 - General Operating Fund Surplus (Deficit):	-140,786.60	-80,132.78	-47,843.22	201,558.81	281,691.59	-251.53 %

For Fiscal: 2021-2022 Period Ending	Item 6.	
For Fiscal: 2021-2022 Period Ending		

2

Departmen		Original Total Budget	Current Total Budget	Period Activity	Fiscal Activity	Variance Favorable (Unfavorable)	Percent Used
Fund: 20100 - Corrections							
0001 - No Department		1,500.00	1,500.00	40.00	508.00	-992.00	33.87 %
8003 - General Correction	S	1,500.00	1,500.00	0.00	0.00	1,500.00	0.00 %
	Fund: 20100 - Corrections Surplus (Deficit):	0.00	0.00	40.00	508.00	508.00	0.00 %

For Fiscal: 2021-2022 Period Ending

2

Departmen		Original Total Budget	Current Total Budget	Period Activity	Fiscal Activity	Variance Favorable (Unfavorable)	Percent Used
Fund: 20200 - Environme	ental						
0001 - No Department		10,860.00	10,860.00	905.00	10,860.00	0.00	100.00 %
5009 - Environmental		10,000.00	10,000.00	6,625.84	11,836.89	-1,836.89	118.37 %
	Fund: 20200 - Environmental Surplus (Deficit):	860.00	860.00	-5,720.84	-976.89	-1,836.89	-113.59 %

For Fiscal: 2021-2022 Period Ending

2

Departmen	Original Total Budget	Current Total Budget	Period Activity	Fiscal Activity	Variance Favorable (Unfavorable)	Percent Used
Fund: 20600 - Emergency Medical Services						
0001 - No Department	8,000.00	8,000.00	0.00	0.00	-8,000.00	0.00 %
3003 - Emergency Services/Ambulance	15,781.99	15,781.99	85.76	5,739.88	10,042.11	36.37 %
Fund: 20600 - Emergency Medical Services Surplus (Deficit):	-7,781.99	-7,781.99	-85.76	-5,739.88	2,042.11	73.76 %

For Fiscal: 2021-2022 Period Ending

2

Departmen		Original Total Budget	Current Total Budget	Period Activity	Fiscal Activity	Variance Favorable (Unfavorable)	Percent Used
Fund: 20900 - Fire Prote	ction						
0001 - No Department		293,586.00	295,291.00	0.00	285,047.90	-10,243.10	96.53 %
3002 - Fire Protection		338,033.00	338,033.00	92,402.37	335,722.62	2,310.38	99.32 %
9999 - Transfers		55,553.28	55,553.28	0.00	55,537.00	16.28	99.97 %
	Fund: 20900 - Fire Protection Surplus (Deficit):	-100,000.28	-98,295.28	-92,402.37	-106,211.72	-7,916.44	108.05 %

For Fiscal: 2021-2022 Period Ending

2

Departmen	Original Total Budget	Current Total Budget	Period Activity	Fiscal Activity	Variance Favorable (Unfavorable)	Percent Used
Fund: 21100 - Law Enforcement Protection						
0001 - No Department	20,000.00	20,000.00	0.00	20,000.00	0.00	100.00 %
3001 - Law Enforcement	37,214.64	37,214.64	0.00	37,214.64	0.00	100.00 %
Fund: 21100 - Law Enforcement Protection Surplus (Deficit):	-17,214.64	-17,214.64	0.00	-17,214.64	0.00	100.00 %

For Fiscal: 2021-2022 Period Ending

2

Departmen	Original Total Budget	Current Total Budget	Period Activity	Fiscal Activity	Variance Favorable (Unfavorable)	Percent Used
Fund: 21600 - Municipal Street						
0001 - No Department	35,000.00	35,000.00	1,096.22	26,219.20	-8,780.80	74.91 %
5002 - Municipal Streets	35,000.00	35,000.00	0.00	34,790.58	209.42	99.40 %
Fund: 21600 - Municipal Street Surplus (Deficit):	0.00	0.00	1,096.22	-8,571.38	-8,571.38	0.00 %

For Fiscal: 2021-2022 Period Ending

2

Departmen	Original Total Budget	Current Total Budget	Period Activity	Fiscal Activity	Variance Favorable (Unfavorable)	Percent Used
Fund: 26000 - American Rescue Plan Act						
0001 - No Department	1,122,193.00	1,122,193.00	0.00	561,096.50	-561,096.50	50.00 %
2002 - General Administration	650,000.00	650,000.00	0.00	0.00	650,000.00	0.00 %
Fund: 26000 - American Rescue Plan Act Surplus (Deficit):	472,193.00	472,193.00	0.00	561,096.50	88,903.50	118.83 %

For Fiscal: 2021-2022 Period Ending	ltem 6.
-------------------------------------	---------

Departmen	Original Total Budget	Current Total Budget	Period Activity	Fiscal Activity	Variance Favorable (Unfavorable)	Percent Used
Fund: 29500 - Bill Brown - Parks & Rec/Public Works Donation						
0001 - No Department	0.00	330,855.76	0.00	331,412.52	556.76	100.17 %
2002 - General Administration	0.00	330,855.76	0.00	5,090.00	325,765.76	1.54 %
Fund: 29500 - Bill Brown - Parks & Rec/Public Works Donation Surplus	0.00	0.00	0.00	326,322.52	326,322.52	0.00 %

For Fiscal: 2021-2022 Period Ending

2

Departmen	Original Total Budget	Current Total Budget	Period Activity	Fiscal Activity	Variance Favorable (Unfavorable)	Percent Used
Fund: 29600 - County Fire Excise GRT						
0001 - No Department	35,000.00	35,000.00	3,668.20	45,738.29	10,738.29	130.68 %
3002 - Fire Protection	29,075.00	29,075.00	-111.89	43,140.70	-14,065.70	148.38 %
Fund: 29600 - County Fire Excise GRT Surplus (Deficit):	5,925.00	5,925.00	3,780.09	2,597.59	-3,327.41	43.84 %

For Fiscal: 2021-2022 Period Ending

2

Departmen	Original Total Budget	Current Total Budget	Period Activity	Fiscal Activity	Variance Favorable (Unfavorable)	Percent Used
Fund: 29700 - County EMS GRT						
0001 - No Department	120,000.00	120,000.00	13,185.02	162,013.27	42,013.27	135.01 %
2002 - General Administration	169,228.20	169,228.20	12,256.04	199,516.75	-30,288.55	117.90 %
Fund: 29700 - County EMS GRT Surplus (Deficit):	-49,228.20	-49,228.20	928.98	-37,503.48	11,724.72	76.18 %

For Fiscal: 2021-2022 Period Ending

ltem 6.

2

Departmen	Original Total Budget	Current Total Budget	Period Activity	Fiscal Activity	Variance Favorable (Unfavorable)	Percent Used
Fund: 30300 - State Legislative Appropriation Project						
0001 - No Department	1,369,000.00	1,394,000.00	0.00	595,986.86	-798,013.14	42.75 %
2002 - General Administration	1,369,000.00	1,369,000.00	0.00	592,155.69	776,844.31	43.25 %
9999 - Transfers	0.00	16,297.82	60,857.47	3,831.17	12,466.65	23.51 %
Fund: 30300 - State Legislative Appropriation Project Surplus (Deficit):	0.00	8,702.18	-60,857.47	0.00	-8,702.18	0.00 %

For Fiscal: 2021-2022 Period Ending

2

Original Total Budget	Current Total Budget	Period Activity	Fiscal Activity	Variance Favorable (Unfavorable)	Percent Used
504,908.40	504,908.40	0.00	205,492.99	-299,415.41	40.70 %
604,424.00	604,424.00	0.00	249,467.95	354,956.05	41.27 %
-99,515.60	-99,515.60	0.00	-43,974.96	-55,540.64	44.19 %
0.00	0.00	0.00	0.00	0.00	0.00 %
	Total Budget 504,908.40 604,424.00 -99,515.60	Total Budget Total Budget 504,908.40 504,908.40 604,424.00 604,424.00 -99,515.60 -99,515.60	Total Budget Total Budget Activity 504,908.40 504,908.40 0.00 604,424.00 604,424.00 0.00 -99,515.60 -99,515.60 0.00	Total Budget Total Budget Activity Activity 504,908.40 504,908.40 0.00 205,492.99 604,424.00 604,424.00 0.00 249,467.95 -99,515.60 -99,515.60 0.00 -43,974.96	Original Total Budget Current Total Budget Period Activity Fiscal Activity Favorable (Unfavorable) 504,908.40 504,908.40 0.00 205,492.99 -299,415.41 604,424.00 604,424.00 0.00 249,467.95 354,956.05 -99,515.60 -99,515.60 0.00 -43,974.96 -55,540.64

For Fiscal: 2021-2022 Period Ending

2

Departmen	Original Total Budget	Current Total Budget	Period Activity	Fiscal Activity	Variance Favorable (Unfavorable)	Percent Used
Fund: 39900 - Other Capital Projects						
0001 - No Department	300,000.00	600,000.00	0.00	300,000.00	-300,000.00	50.00 %
2002 - General Administration	343,382.00	813,382.00	41,682.85	380,109.32	433,272.68	46.73 %
9999 - Transfers	-43,382.00	-213,382.00	-101,167.07	-80,109.32	-133,272.68	37.54 %
Fund: 39900 - Other Capital Projects Surplus (Deficit):	0.00	0.00	59,484.22	0.00	0.00	0.00 %

For Fiscal: 2021-2022 Period Ending

ltem 6.

2

Departmen	Original Total Budget	Current Total Budget	Period Activity	Fiscal Activity	Variance Favorable (Unfavorable)	Percent Used
Fund: 40400 - NMFA Loan Debt Service - 3629-PP						
0001 - No Department	1,000.00	1,000.00	0.00	20.14	-979.86	2.01 %
2004 - Finance/Budget/Accounting	56,554.00	56,554.00	0.00	55,574.76	979.24	98.27 %
9999 - Transfers	-55,553.28	-55,553.28	0.00	-55,537.00	-16.28	99.97 %
Fund: 40400 - NMFA Loan Debt Service - 3629-PP Surplus (Deficit):	-0.72	-0.72	0.00	-17.62	-16.90	2,447.22 %

Revenue & Expense Report For Fiscal: 2021-2022 Period Ending						tem 6. 2
Departmen	Original Total Budget	Current Total Budget	Period Activity	Fiscal Activity	Variance Favorable (Unfavorable)	Percent Used
Fund: 40401 - NMFA Loan Debt Service - PPRF-5599						
0001 - No Department	0.00	0.00	0.04	54.98	54.98	0.00 %
Fund: 40401 - NMFA Loan Debt Service - PPRF-5599 Total:	0.00	0.00	0.04	54.98	54.98	0.00 %
Report Surplus (Deficit):	163,965.57	235,026.57	-141,580.11	915,902.79	680,876.22	389.70 %

Pag

г

Fund Summary

Item 6.

2

Fund	Original Total Budget	Current Total Budget	Period Activity	Fiscal Activity	Variance Favorable (Unfavorable)
11000 - General Operating Fund	-140,786.60	-80,132.78	-47,843.22	201,558.81	281,691.59
20100 - Corrections	0.00	0.00	40.00	508.00	508.00
20200 - Environmental	860.00	860.00	-5,720.84	-976.89	-1,836.89
20600 - Emergency Medical Service:	-7,781.99	-7,781.99	-85.76	-5,739.88	2,042.11
20900 - Fire Protection	-100,000.28	-98,295.28	-92,402.37	-106,211.72	-7,916.44
21100 - Law Enforcement Protection	-17,214.64	-17,214.64	0.00	-17,214.64	0.00
21600 - Municipal Street	0.00	0.00	1,096.22	-8,571.38	-8,571.38
26000 - American Rescue Plan Act	472,193.00	472,193.00	0.00	561,096.50	88,903.50
29500 - Bill Brown - Parks & Rec/Pul	0.00	0.00	0.00	326,322.52	326,322.52
29600 - County Fire Excise GRT	5,925.00	5,925.00	3,780.09	2,597.59	-3,327.41
29700 - County EMS GRT	-49,228.20	-49,228.20	928.98	-37,503.48	11,724.72
30300 - State Legislative Appropriat	0.00	8,702.18	-60,857.47	0.00	-8,702.18
30400 - Road/Street Projects	0.00	0.00	0.00	0.00	0.00
39900 - Other Capital Projects	0.00	0.00	59,484.22	0.00	0.00
40400 - NMFA Loan Debt Service - 3	-0.72	-0.72	0.00	-17.62	-16.90
40401 - NMFA Loan Debt Service - P	0.00	0.00	0.04	54.98	54.98
Report Surplus (Deficit):	163,965.57	235,026.57	-141,580.11	915,902.79	680,876.22

STATE OF NEW MEXICO CITY OF RIO COMMUNITIES RESOLUTION NUMBER: 2022 – (18)

A RESOLUTION

RESCINDING RESOLUTION 2018 - 123, AND INCREASING THE OPERATING MILL LEVY PROPERTY TAX WITHIN THE MUNICIPAL BOUNDARIES OF THE CITY OF RIO COMMUNITIES TO MAINTAIN THE CURRENT LEVEL OF PROPERTY TAX REVENUE.

- WHEREAS, the Governing body in and for the City of Rio Communities, State of New Mexico has developed a budget for fiscal year 2022-2023, and:
- WHEREAS, said budget was developed based on need and through cooperation with all user departments, elected officials and department supervisors, and:
- WHEREAS, it is the goal of the Governing Body of the City of Rio Communities, NM to increase the current property taxes, including the imposed operating mill rate 2.75 and DFA calculated debt service mill rate; and:
- WHEREAS, the governing body determines that the proposed budget does not meet the requirements currently determined in the 2022-2023 fiscal year and:
- WHEREAS, Section 7-37-7 NMSA 1978 permits municipalities to levy property taxes on the properties located with the boundaries of the municipality: and the official meetings for the review of said documents were duly advertised in compliance with the State Open Meetings act, and Resolution 2022-03, and
- **WHEREAS,** the Governing Body determines that a property mill levy tax of 2.75 be increase by 3.50 to be imposed on all residential property to meet budgeted needs.

NOW THEREFORE, BE IT HEREBY RESOLVED that the Governing Body of the City of Rio Communities, State of New Mexico that Resolution 2018-123 is rescinded, and:

BE IT FURTHER RESOLVED THAT, the operating mill rate for residential properties be increased by 3.50 mills and that the new imposed property tax operating mill rate be 6.25 mills and respectfully requests approval from the Local Government Division of the Department of Finance and Administration.

PASSED, APPROVED AND ADOPTED THIS 25th DAY OF JULY 2022 BY THE GOVERNING BODY OF THE CITY OF RIO COMMUNITIES, NEW MEXICO.

City of Rio Communities Governing Body

Joshua Ramsell, Mayor

Margaret R. Gutjahr, Councilor Mayor Pro-tem

Arthur Apodaca, Councilor

Lawrence R. Gordon, Councilor

Jimmie Winters, Councilor

ATTEST:

PARTICIPATION IN LOCAL GOVERNMENT ROAD FUND PROGRAM ADMINISTERED BY NEW MEXICO DEPARTMENT OF TRANSPORTATION

- WHEREAS, the City of Rio Communities and the New Mexico Department of Transportation have entered into a joint and coordinated effort.
- WHEREAS, the total cost of the project will be \$ \$296,263.00 to be funded in proportional share by the parties hereto as follows:
 - a. New Mexico Department of Transportation's share shall be 75% or \$222,197.00
 - b. The City of Rio Communities' proportional matching share shall be 25% or \$74,066.00.

TOTAL PROJECT COST IS \$296,263.00.

The City of Rio Communities shall pay all costs, which exceed the total amount of \$296.263.00.

Now therefore, be it resolved in official session that the City of Rio Communities determines, resolves, and orders as follows:

That the project for this Municipal Arterial Program agreement is adopted and has a priority standing.

The agreement terminates on June 30, 2024 and the City of Rio Communities incorporates all the agreements, covenants, and understandings between the parties hereto concerning the subject matter hereof, and all such covenants, agreements and understandings have been merged into the written agreement.

NOW therefore, be it resolved by the City or Rio Communities to enter into Municipal Arterial Program agreement Project Number Control HW2-L300332 with the New Mexico Department of Transportation for LGRF Project for fiscal year 2023 'Planning, Design, Construction, Reconstruction, Pavement Rehabilitation, Construction Management, Drainage and Misc. Improvements-Horner Street and Hillandale Avenue Reconstruction Project' within the control of the Governing Body in the City of Rio Communities, Valencia County, New Mexico.

PASSED, APPROVED AND ADOPTED THIS 25th DAY OF JULY 2022 BY THE GOVERNING BODY OF THE CITY OF RIO COMMUNITIES, NEW MEXICO.

Joshua Ramsell, Mayor

Margaret R. Gutjahr, Mayor Pro-tem/Councilor

Arthur Apodaca, Councilor

Lawrence R. Gordon, Councilor

Jimmie Winters, Councilor

Item 9.

ATTEST:



May 23, 2022

Mr. Martin Moore, PhD, City Manager City of Rio Communities 360 Rio Communities Boulevard City of Rio Communities, New Mexico 87002

Dear Mr. Martin Moore, PhD:

We are pleased to inform you that your application for Municipal Arterial Program (MAP) funds for the project scope: 'Planning, Design, Construction, Reconstruction, Pavement Rehabilitation, Construction Management, Drainage and Misc. Improvements-Horner Street and Hillandale Avenue Reconstruction Project' was approved by the State Transportation Commission on May 19, 2022, and will be included in the New Mexico Department of Transportation's FY23 LGRF Program.

Your project has been assigned Control No. L300332. Please be sure to reference this number in all communications with the New Mexico Department of Transportation regarding this project.

The total estimated cost for your project is **\$296,263.00** the Department has allocated **\$222,197.00** in MAP funds, with a local match requirement of **\$74,066.00**.

The Project Oversight Division will develop a project agreement and forward to you for signature. If you have any questions or comments, please contact me at (505) 699-9946.

Sincerely,

Clarissa Martinez Project Oversight Division, State Grants Manager

C: Peter Kubiak, LGRF Coordinator Mr. Justin Gibson, District 3 Engineer Michelle Lujan Grisham Governor

Justin Reese Acting Cabinet Secretary

Commissioners

Jennifer Sandoval Commissioner, Vice-Chairman District 1

Bruce Ellis Commissioner District 2

Hilma E. Chynoweth Commissioner District 3

Walter G. Adams Commissioner, Chairman District 4

Thomas C. Taylor Commissioner District 5

Charles Lundstrom Commissioner, Secretary District 6

87504

Contract No. Vendor No. 000000110108 Control No. HW2L300332

MUNICIPAL ARTERIAL PROGRAM COOPERATIVE AGREEMENT

This Agreement is between the **New Mexico Department of Transportation** (Department) and City of Rio Communities (Public Entity), collectively referred to as the "parties." This Agreement is effective as of the date of the last party to sign it on the signature page below.

Pursuant to NMSA 1978, Sections 67-3-28 and 67-3-28.2 and the State Transportation Commission Policy No. 44, the parties agree as follows:

1. Purpose.

The purpose of this Agreement is to provide Local Government Road Funds to the Public Entity for the Planning, Design, Construction, Reconstruction, Pavement Rehabilitation, Construction Management, Drainage and Misc. Improvements. This Project will be referred to interchangeably as "Project" or "Project Control No. L300332." The Project is a joint and coordinated effort for which Department and the Public Entity each have authority or jurisdiction. This Agreement specifies and delineates the rights and duties of the parties.

2. Project Funding.

- a. For purpose stated above, the estimated total cost for the Project is Two Hundred Ninety Six Thousand Two Hundred Sixty Three Dollars and No Cents (\$296,263) to be funded in proportional share by the parties as follows:
 - 1. Department's share shall be 75%:\$222,197

Planning, Design, Construction, Reconstruction, Pavement Rehabilitation, Construction Management, Drainage and Misc. Improvements

- 2. Public Entity's required proportional matching share shall be 25%: \$74,066
- 3. Total Project Cost:
- b. The Public Entity shall pay all Project costs, which exceed the total amount of Two Hundred Ninety Six Thousand Two Hundred Sixty Three Dollars and No Cents (**\$296,263**).
- c. Any costs incurred by the Public Entity prior to this Agreement are not eligible for reimbursement and are not included in the amount listed in this Section 2.

\$296,263

3. The Department Shall:

Pay project funds as identified in Section 2, Paragraph a1, to the Public Entity in a single lump sum payment after:

- a. Receipt of a cover letter requesting funds;
- b. Receipt of a Notice of Award (or Work Order) and Notice to Proceed;
- c. Receipt of Estimated Summary of Costs and Quantities;
- d. Verification of available Local Government Road Funds and Public Entity's local matching funds identified in Section 2, Paragraph a2; and
- e. All required documents must include Department Project and Control Number.

4. The Public Entity Shall:

- a. Act in the capacity of lead agency for the purpose as described in Section 1.
- b. Pay all costs, perform all labor and supply all material, except as provided in Section 2, for the purpose as described in Section 1 and the construction work specified in the Project's plans.
- c. Adopt a written Resolution of support for the Project, including an assumption of ownership, liability, and maintenance responsibility for the scope, or related amenities and required funding to support the Project, which is attached as **Exhibit C**.
- d. Initiate the preliminary engineering, survey, and all design activities, and coordinate Project construction.
- e. Consider provisions for pedestrian, bicycle and equestrian facilities in the Project design in accordance with NMSA 1978, Section 67-3-62.
- f. In accordance with project parameters, assume the lead planning and implementation role and sole responsibility for providing local matching funds; environmental, archaeological, utility clearances; railroad and Intelligent Transportation System (ITS) clearances; right-ofway acquisition; project development and design; and project construction and management.
- g. Initiate and cause to be prepared the necessary Plans, Specifications, and Estimates (PS&E) for this Project.
- h. Cause all designs and PS&Es to be performed under the direct supervision of a Registered New Mexico Professional Engineer.
- i. Design the Project in accordance with **Exhibit A**, "Minimum Design Standards", which is incorporated into this Agreement.
- j. Adhere to **Exhibit B**, "Minimum Survey and Right of Way Acquisition Requirements", which is incorporated into this Agreement.
- k. Comply with **Exhibit C**, "Construction Phase Duties and Obligations", which is incorporated into this Agreement.
- 1. Make no changes in design or scope of work, unless for safety reasons and with documented approval of the Department.
- m. Prior to Project construction, furnish the Department's District 3 Office the "**Certification of the Pre-Construction Contract Phase**" form, which is attached as Certification No. 1.
- n. Within thirty (30) calendar days of completion, furnish the Department's District 3 Office the "Certification of Construction Phase" form, which is attached as Certification No. 2.
- o. Within thirty (30) calendar days of completion, furnish the Department's District 3 Office

the "AS BUILT Summary of Costs and Quantities" form, which is attached as Certification No. 3. The report should reflect the total cost of project as stated in "Certification of Construction Phase" form.

- p. Failure to timely provide Certification Nos. 1, 2 and 3, listed above, will be considered a material breach of this Agreement and Public Entity shall reimburse to the Department all funds disbursed in accordance with this Agreement.
- q. Obtain all required written agreements or permits relating to any realignment of Public Entity's roads, when applicable, from all public and private entities.
- r. Advertise, let, and supervise the construction of the Project.
- s. Procure and award any contract in accordance with applicable procurement law, rules, regulations and ordinances.
- t. Allow the Department to perform a final inspection of the Project to determining if the Project was constructed in accordance with the provisions of this Agreement. Disclosures of any failure to meet requirements and standards as determined by the Department will result in termination of this Agreement, for default, including without limitation its costs for funding, labor, equipment, and materials.
- u. Upon completion, maintain all the Public Entity's facilities constructed or reconstructed under this Agreement.

5. Both Parties Agree:

- a. Upon termination of this Agreement any remaining property, materials, or equipment belonging to the Department will be accounted for and disposed of by the Public Entity as directed by the Department.
- b. Any unexpended or unencumbered balance from the Local Government Road Fund appropriated for this project reverts to the Department. These balances, if any, must be reimbursed to the Department within thirty (30) calendar days of project completion or expiration of this Agreement, whichever occurs first.
- c. This Project is not being incorporated into the State Highway System and the Department is not assuming maintenance responsibility or liability.
- d. Pursuant to NMSA 1978, Section 67-3-28.2, Local Government Road Funds granted under this provision cannot be used by the Public Entity to meet a required match under any other program.
- e. The provisions of the Local Government Road Fund Project Handbook (Current Edition), are incorporated by reference and control the contractual rights and obligations of the parties unless in conflict with the specific terms expressed in this Agreement or any amendments.

6. Term.

This Agreement becomes effective upon signature of all Parties. The effective date is the date when the last party signed the Agreement on the signature page below. This Agreement terminates on **June 30, 2024**. In the event an extension to the term is needed, the Public Entity shall provide written notice along with detailed justification to the Department sixty (60) calendar days prior to the expiration date to ensure timely processing of an Amendment.

7. Termination.

a. If the Public Entity fails to comply with any provision of this Agreement, the Department may terminate this Agreement, by providing thirty (30) calendar days written notice.

- b. The Department may terminate this Agreement if the funds identified in Section 2 have not been contractually committed within one year from the effective date of this agreement.
- c. If sufficient appropriations and authorizations are not made by the Legislature, this Agreement may terminate immediately upon written notice of the Department to the Public Entity.
- d. Neither party has any obligation after termination, except as stated in Sections 4u and 5.

8. Third Party Beneficiary.

It is not intended by any of the provisions of any part of this Agreement to create in the public or any member of the public a third party beneficiary or to authorize anyone not a party to the Agreement to maintain a suit(s) for wrongful death(s), bodily and/or personal injury(ies) to person(s), damage(s) to property(ies), and/or any other claim(s) whatsoever pursuant to the provisions of this Agreement.

9. Liability.

As between the Department and Public Entity, neither party shall be responsible for liability incurred as a result of the other party's acts or omissions in connection with this Agreement. Any liability incurred in connection with this Agreement is subject to the immunities and limitations of the New Mexico Tort Claims Act, NMSA 1978, Section 41-4-1, *et seq.*, and any other applicable law.

10. Contractors Insurance Requirements.

The Public Entity shall require contractors and subcontractors hired for the Project to have a general liability insurance policy, with limits of liability of at least \$1,000,000 per occurrence. The Department is to be named as an additional insured on the contractors and subcontractor's policy and a certificate of insurance and endorsements listing the Department as an additional insured must be provided to the Department and it must state that coverage provided under the policy is primary over any other valid insurance.

To the fullest extent permitted by law, the Public Entity shall require the contractor and subcontractors to defend, indemnify and hold harmless the Department from and against any liability, claims, damages, losses or expenses (including but not limited to attorney's fees, court costs, and the cost of appellate proceedings) arising out of or resulting from the negligence, act, error, or omission of the contractor and subcontractor in the performance of the Project, or anyone directly or indirectly employed by the contractor or anyone for whose acts they are liable in the performance of the Project.

11. Scope of Agreement.

This Agreement incorporates all the agreements, covenants, and understandings between the parties concerning the subject matter. All such covenants, agreements, and understandings have been merged into this written Agreement. No prior Agreement or understandings, verbal or otherwise, of the parties or their agents will be valid or enforceable unless included in this Agreement.

12. Terms of this Agreement.

The terms of this Agreement are lawful; performance of all duties and obligations must conform with and not contravene any state, local, or federal statutes, regulations, rules, or ordinances.

13. Legal Compliance.

The Public Entity shall comply with all applicable federal, state, local, and Department laws, regulations and policies in the performance of this Agreement, including, but not limited to laws governing civil rights, equal opportunity compliance, environmental issues, workplace safety, employer-employee relations and all other laws governing operations of the workplace. The Public Entity shall include the requirements of this Section 13 in each contract and subcontract at all tiers.

14. Equal Opportunity Compliance.

The parties agree to abide by all federal and state laws and rules and regulations, and executive orders of the Governor of the State of New Mexico, pertaining to equal employment opportunity. In accordance with all such laws and rules and regulations, and executive orders of the Governor of the State of New Mexico, the parties agree to assure that no person in the United States will, on the grounds of race, color, national origin, ancestry, sex, sexual preference, age, disability, or other protected class, be excluded from employment with, or participation in, any program or activity performed under this Agreement. If the Public Entity is found to not be in compliance with these requirements during the term of this Agreement, the parties agree to take appropriate steps to correct these deficiencies, subject to Section 7 above.

15. Appropriations and Authorizations.

The terms of this Agreement are contingent upon sufficient appropriations and authorizations being made by the governing board of the Public Entity, the Legislature of New Mexico, or the Congress of the United States if federal funds are involved, for performance of the Agreement. If sufficient appropriations and authorizations are not made by the Public Entity, Legislature or the Congress of the United States if federal funds are involved, this Agreement will terminate upon written notice being given by one party to the other. The Department and Public Entity are expressly not committed to expenditure of any funds until such time as they are programmed, budgeted, encumbered, and approved for expenditure.

16. Accountability of Receipts and Disbursements.

There shall be strict accountability for all receipts and disbursements relating to this Agreement. The Public Entity shall maintain all records and documents relative to the Project for a minimum of five years after completion of the Project. The Public Entity shall furnish the Department and State Auditor, upon demand, any and all such records relevant to this Agreement. If documentation is insufficient to support an audit by customarily accepted accounting practices, the expense supported by such insufficient documentation must be reimbursed to the Department within thirty (30) calendar days. If an audit finding determines that specific funding was inappropriate or not related to the Project, the Public Entity shall reimburse that portion to the Department within thirty (30) calendar days of written notification.

17. Severability.

In the event that any portion of this Agreement is determined to be void, unconstitutional or otherwise unenforceable, the remainder of this Agreement will remain in full force and effect.

18. Applicable Law.

The laws of the State of New Mexico shall govern this Agreement, without giving effect to its choice of law provisions. Venue is proper in a New Mexico Court of competent jurisdiction in accordance with NMSA 1978, Section 38-3-1(G).

19. Amendment.

This Agreement may be altered, modified, or amended by an instrument in writing executed by the parties.

<<Add below sentence if page is quarter or more blank>> The remainder of this page is intentionally left blank. **In witness whereof**, each party is signing this Agreement on the date stated opposite that party's signature.

NEW MEXICO DEPARTMENT OF TRANSPORTATION

By:	Date:
By:Cabinet Secretary or Designee	
Recommended By District 3	
By: District Engineer	Date:
Approved as to form and legal suffic Office of General Counsel	ciency by the New Mexico Department of Transportation's
By: Assistant General Counsel	Date:
City of Rio Communities	
By:	Date:
Title: <u>Joshua Ramsell, Mayor</u>	
Attest:	

Elizabeth F. Adair Municipal Clerk

EXHIBIT A Minimum Design Standards

- 1. The design shall provide for all facilities as required by law (ADA compliance, bicycle paths, etc.).
- 2. The pavement shall be designed for a 20-year life as a minimum for new construction or reconstruction, or for a 10-year life as a minimum for rehabilitation.
- 3. The following documents shall be used as a minimum in the design of this Project:
 - a. FHWA Manual of Uniform Traffic Control Devices, Current Edition as amended;
 - b. AASHTO <u>A Policy on Geometric Design of Highways and Streets</u>, Current Edition ("Green Book");
 - c. AASHTO Guide for the Development of Bicycle Facilities, Current Edition;
 - d. **DEPARTMENT**'s <u>Regulations for Driveway and Median Opening on Non-Access</u> <u>Controlled Highways</u>, Current Update;
 - e. DEPARTMENT'S Urban Drainage Design Criteria;
 - f. DEPARTMENT'S Geotechnical Manual, Current Update;
 - g. **DEPARTMENT'S** <u>Action Plan;</u>
 - h. DEPARTMENT'S Local Government Road Fund Project Handbook; Current Edition;
 - i. DEPARTMENT'S Handbook of Hazardous Waste Management, Current Edition;
 - j. DEPARTMENT'S Location Study Procedures;
 - k. AASHTO Guide to Design of Pavement Structures, Current Edition, and;
 - Other design publications as outlined in the DEPARTMENT'S Local Government Road Fund Project Handbook.
 - m. The **Public Entity** may use **Public Entity** established local design standards if approved by the District Engineer, for each Project.

EXHIBIT B

Minimum Survey and Right of Way Acquisition Requirements

- 1. Establish and permanently reference stations and monuments.
- Determine and record sufficient topography to assure all relevant landmarks are shown. Include items such as buildings, sidewalks, driveways, walls, trees, etc.
- 3. Obtain and plot existing profile grade and cross-sections where necessary. Plot curb profiles as needed.
- 4. All utilities above and below ground and their owners shall be shown.
- 5. The surveyor shall verify, ascertain, and certify the right-of-way design plans.
- All surveying and right-of-way mapping is to be performed in accordance with the DEPARTMENT'S <u>Surveying Requirements</u>, Current Edition, and <u>Minimum Standards for</u> <u>Surveying</u>, NMSA 1978, Sections 61-23-1 to 61-23-32.
- 7. All DEPARTMENT Right of Way Handbooks, particularly <u>Right of Way Handbook (Current Edition, Local Public Agencies</u>, shall be adhered to for all R/W operations, including Title Search, Property Survey, Right of Way Mapping, Appraisal, Appraisal Review, Acquisition (including donations), Relocation, and Right of Way Certification. Only qualified personnel may undertake Right of Way functions. Public Entity staff or consultants may not be used to perform any R/W functions unless the Public Entity certifies that each individual is qualified to perform each individual right of way activity, such as Title search, property survey, mapping, appraisal, etc. Right of Way operations shall conform to State statutes and Federal regulations. Future Federal funding for Project shall be jeopardized if right of way operations do not conform to State statutes and Federal regulations.
- 8. Obtain and prepare Title Reports that meet **DEPARTMENT** format and standards, for all affected R/W parcels.
- Right of Way mapping shall be done in accordance with the "Attachment 2" checklist of the DEPARTMENT'S <u>Right of Way Mapping Development Procedures</u> Current Update. The surveyor shall verify and certify the checklist and the Right of Way maps.
- 10. Appraisals shall not begin until the **Public Entity** has 100% complete R/W maps. **Public Entity** or contracted (fee) appraisers shall not be used unless fully qualified.
- 11. Appraisal Reports shall be prepared in conformance with Federal and Statutes and regulations. In

no event shall the appraisal review function be contracted to a consultant. One purpose of appraisal review is to assure that the appraisal meets **DEPARTMENT** requirements prior to the initiation of acquisition.

- 12. Public Entity or contracted (fee) negotiators shall not be used unless fully qualified.
- 13. The **Public Entity** shall maintain all records and documents relating to the Right of Way acquisition for a minimum of five (5) years, and shall record all transfer of ownership documents with the County Clerk. **DEPARTMENT** personnel shall be provided access to Project R/W files upon reasonable notice.
- 14. The **Public Entity** shall furnish the **DEPARTMENT** with a written certification (R/W Certification) stating that Right of Way acquisition (and relocations, if applicable) has been performed in compliance with Federal and State laws and regulations.

EXHIBIT C

Construction Phase Duties and Obligations

- 1. The **Public Entity** shall be responsible for all construction engineering, including Project supervision, surveying, inspection and testing when surveying and testing are not contracting items.
- 2. The **Public Entity's** general conditions, standard drawings and specifications may be used if approved by the **DEPARTMENT'S** District Engineer.

CERTIFICATION NO. 1

CERTIFICATION OF THE PRE-CONSTRUCTION CONTRACT PHASE

Control No. L300332

I, _______, in my capacity as _______ of do hereby certify with reference to the aforementioned Project

Control Number as follows:

- 1. That the **Public Entity** has complied with the terms and conditions of the pre-construction phase requirements set forth in this Agreement.
- 2. That the design for this Project is in compliance with all state laws, rules, regulations, and local ordinances and in the rules and regulations of the **DEPARTMENT**.
- 3. The Public Entity (including, but not limited to, Temporary Construction Permits and Construction Maintenance Easements) has acquired that all necessary right(s)-of -way for the construction or reconstruction of this Project in compliance with the DEPARTMENT'S <u>Right of Way Handbook (Current Edition)] Local Public Agencies,</u> and Exhibit B.
- 4. That all utilities within the location of this construction Project (check one or both of the following conditions):
 - ____a. have been relocated
 - b. are scheduled for relocation prior to or concurrent with construction of this Project and have been coordinated with the appropriate utility.
- 5. That the **Public Entity** has encumbered the necessary funds to complete the Project.
- 6. That the **Public Entity** has fully complied with the requirements of NMSA 67-3-62.
- That roadway(s) and intersection(s) shall operate at a minimum Level of Service of C or D (LOS C or D) for the Projected 20 year design traffic volumes as specified in <u>A Policy on</u> <u>Geometric Design of Highways and Streets</u>, (Current Edition).
- 8. That traffic data collection, traffic projections, and traffic impact studies on this Project have been developed in conformance with the **DEPARTMENT'S** <u>New Mexico Traffic Survey</u> <u>and Standards</u> (Current Edition).
- 9. That no angle parking has been provided in this Project.
- 10. That the **Public Entity** has completed a (check, which of the following conditions exists):

- a. 20 year pavement design; or
- b. 10 year pavement design with provision for extending the pavement life to 20 years, and has incorporated it in the plans and specifications for this Project.
- 11. That the **Public Entity** has completed a Project drainage report, which meets the **DEPARTMENT'S** minimum drainage criteria as referenced in the **DEPARTMENT'S** <u>Drainage Manual</u>.
- 12. All drainage costs have been prorated between the **DEPARTMENT** and the **Public Entity** if applicable, according to the **DEPARTMENT'S** <u>Drainage Policy and Administrative</u> <u>Memorandum (Current Update) and prorated calculations have been approved in writing by the **DEPARTMENT'S** Drainage Section.</u>
- That the Public Entity has completed all required Environmental Documentation and clearances for this Project using guidance contained in the DEPARTMENT'S Action <u>Plan</u>,(Current Edition).
- That the Public Entity has completed all required Archaeological Documentation and clearances for this Project using guidance contained in the DEPARTMENT'S <u>Action Plan</u>, (Current Edition).
- 15. That the following attached Agreement(s) have been executed, when required, for construction or reconstruction of this Project (attach copies to this certification):
 - a. Lighting;
 - b. signalization;
 - c. storm sewer and lift station;
 - d. landscape;
 - e. road exchange; and
 - f. any other applicable agreements.
- 16. That the **Public Entity** has complied with and certifies compliance with all applicable provisions of Exhibit A.
- 17. That this certification procedure has been executed prior to advertisements for contract bids or commencement of this Project.

IN WITNESS WHEREOF,		in his/her
capacity as	of	does hereby
certify that the aforementioned matters stated	d herein are true to hi	s/her knowledge and belief and
does hereby set his/her hand and seal this day	y and year specified b	elow:

City of Rio Communities

By:	Date:
Mayor	
ATTEST:	
By:	Date:
Public Entity Clerk	
When completed, send Certific	cation No. 1 to:

District LGRF Coordinator Department of Transportation

CERTIFICATION NO. 2

CERTIFICATION OF THE CONSTRUCTION PHASE

Control No. L300332

I, _		, in my capacity as		of
		do hereby certify with	reference to the afo	prementioned Project
Co	ontrol Number as follows:			
1.	That the Public Entity has con	mplied with the terms an	d conditions of the	e construction phase
	requirements under this Agreen	ment.		
2.	That the Public Entity has cor	nplied with and certifies	that the Project pla	an complies with all
	publications identified in Exhibit	bit A.		
3.	That all work in Control No. L	300332 was performed i	n accordance with	the Agreement.
4.	That the total Project cost of	·	_, with New Mex	xico Department of
	Transportation "DEPARTME	ENT " 75% share of		and the Public
	Entity share of	(as submitted i	n attached "As Bui	lt Summary of Costs
	and Quantities") is accurate, le	gitimate, and appropriate	e for the Project.	
5.	That the construction of the Pro-	oject was completed on	of	, 20[#]
	IN WITNESS WHEREOF, _			in his/her
caj	pacity as	of		does hereby
cei	rtify the aforementioned matters	stated herein are true to	his/her knowledge	and belief and does
he	reby set his/her hand and seal th	is day and year specified	l below:	
Ci	ty of Rio Communities			
By	/:	Date:		
	Mayor			
A	ITEST:			
By	/:	Date:		
	Public Entity Clerk			

When completed, send Certification No. 2 to:

District LGRF Coordinator, Department of Transportation

EXHIBIT B

AS BUILT SUMMARY OF COSTS AND QUANTITIES CONTRACT

ENTITY:	 _ No.:	_ CN:
PROJECT No.:	 -	
TERMINI:		
SCOPE OF		
WORK:		

ITEM	ITEM DESCRIPTION	UNIT	ESTIMATED	FINAL	UNIT	FINAL
NO.			QUANTITY	QUANTITY	COST	COST

STATE OF NEW MEXICO CITY OF RIO COMMUNITIES RESOLUTION 2022 - XX

FISCAL YEAR 2023 OPERATING BUDGET ADOPTION

- WHEREAS, the Governing Board in and for the City of Rio Communities, State of New Mexico has developed a budget for fiscal year 2022 2023; and
- WHEREAS, said budget was developed on the basis of need and through cooperation with all user departments, elected officials and other department supervisors, and
- WHEREAS, the official meetings for the review of said documents were duly advertised in compliance with the State Open Meetings act, and
- **WHEREAS,** it is the majority opinion of the Board that the proposed budget meets the requirements as currently determined for the fiscal year 2023.
- **NOW THEREFORE, BE IT HEREBY RESOLVED** that the Governing Body of the City of Rio Communities, State of New Mexico hereby adopts the budget hereinabove described and respectfully requests approval from the Local Government Division of the Department of Finance and Administration.

PASSED, APPROVED AND ADOPTED THIS 25th DAY OF JULY 2022 BY THE GOVERNING BODY OF THE CITY OF RIO COMMUNITIES, NEW MEXICO.

City of Rio Communities Governing Body


Joshua Ramsell, Mayor

Margaret R. Gutjahr, Mayor Pro-tem/Councilor Arthur Apodaca, Councilor

Lawrence R. Gordon, Councilor Jimmie Winters, Councilor

ATTEST:





CITY OF RIO COMMUNITIES

FISCAL YEAR 2022-2023 FINAL BUDGET

ELECTED OFFICIALS



JOSHUA RAMSELL - MAYOR

MARGARET GUTJAHR – MAYOR PRO-TEMPORE/COUNCILOR

ARTHUR APODACA- COUNCILOR

LAWRENCE GORDON-COUNCILOR

JIMMIE WINTERS – COUNCILOR

HOLLY NOELLE CHAVEZ – MUNICIPAL JUDGE

118

ADMINISTRATIVE STAFF



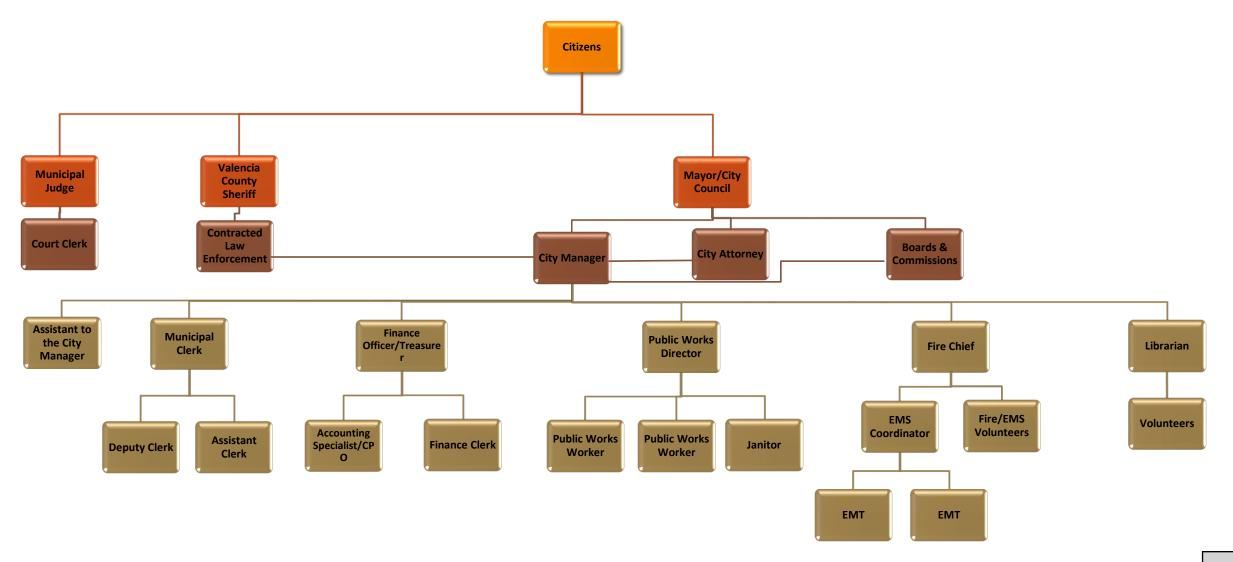
MARTIN D. MOORE, Ph.D. – CITY MANAGER

ELIZABETH "LISA" ADAIR – MUNICIPAL CLERK

STEPHANIE E. FINCH – FINANCE OFFICER/TREASURER

GORDON REEVES – PUBLIC WORKS DIRECTOR

CITY ORGANIZATIONAL CHART



DEPARTMENTAL/FUND RELATIONSHIP

General Governmental	Administrative Services	Public Works	Public Safety
City Council	Finance	Public Works Admin.	Code Enforcement
City Manager	Department of Admin.	City Facilities	Police
Legal	City Clerk	Maintenance	Fire
Contingency	Personnel	Street Maintenance	
Community Development	Elections	Public Works Yard	
Economic Development	Information Systems	Storm Water	
Planning & Zoning		Street Cleaning	

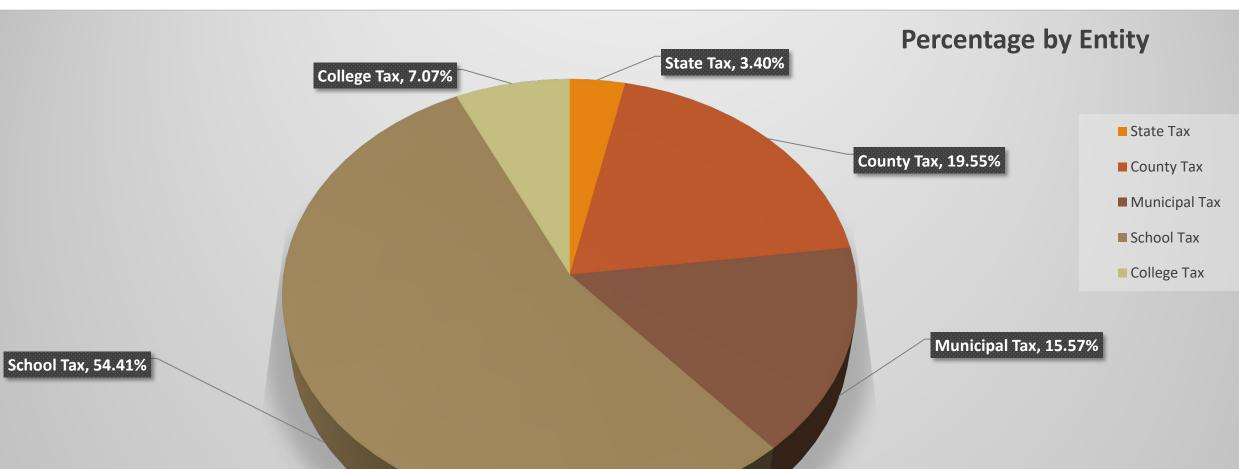
SERVICES CURRENTLY PROVIDED TO PUBLIC WITH GROSS RECEIPTS TAX & PROPERTY TAX

- * Office for public to receive permits and licenses
- * Municipal Court
- * Administration Office
- * Law Enforcement
- * Fire Protection
- * Code Enforcement
- * Economic Development
- * Planning & Zoning
- * Public Library
- * Animal Protection
- * 911 Dispatch
- * Public Works Street Maintenance & Repair, Trash Clean-Up, Maintenance of City Buildings, Street Lighting

PROPERTY TAX BREAKDOWN

Calcu	lation	Tax Bill Breakdown							
Net Property Value	Taxable Value (1/3 of Total Net Value)	State Tax	County Tax	Municipal Tax (New Mil Levy Rate)	School Tax	College Tax	Grand Total		
\$150,000	\$50,000	\$68.00	\$392.15	<mark>\$312.50</mark>	\$1,091.50	\$141.85	\$2,006.00		
\$200,000	\$66,667	\$90.67	\$522.87	<mark>\$416.67</mark>	\$1,455.33	\$189.13	\$2,674.67		
\$250 <i>,</i> 000	\$83,333	\$113.33	\$653.58	<mark>\$520.83</mark>	\$1,819.17	\$236.42	\$3,343.33		
\$300,000	\$100,000	\$136.00	\$784.30	<mark>\$625.00</mark>	\$2,183.00	\$283.70	\$4,012.00		
\$350,000	\$116,667	\$158.67	\$915.02	<mark>\$729.17</mark>	\$2,546.83	\$330.98	\$4,680.67		
\$400,000	\$133,333	\$181.33	\$1,045.73	<mark>\$833.33</mark>	\$2,910.67	\$378.27	\$5,349.33		

PROPERTY TAX BY PERCENTAGE



Additional Revenue Plan

* Annexation

- * Business Attraction & Retention
- * Housing Development
- * Unrealized GRT
- * Unrealized Property Tax
- * Negotiate New & Existing Franchise Agreements
- * Restructuring of City Fees
- * Zip Code / Postal Service Presence
- * Sale of Excess City Properties

City of Rio Communities Budget Recap FY 2022-2023										
		Audited								
	B	eginning Cash	Budgeted Budgeted			Budgeted	٦	Transfers In	Pro	ojected Ending
		7/1/2022		Revenue		Expenditures		(Out)	Ca	ish 6/30/2023
General Fund										
General Operating Fund	\$	1,654,447.24	\$	1,570,822.00	\$	1,527,718.00	Ş	(714,066.00)	\$	983,485.24
Locally Imposed Reserve	\$	730,010.00	\$	-	\$	-	Ş	-	\$	730,010.00
General Fund Total	Ş	2,384,457.24	\$	1,570,822.00	\$	1,527,718.00	\$	(714,066.00)	\$	1,713,495.24
Special Revenue Funds										
Corrections	¢	7,111.00	¢	1,000.00	c	1,000.00	c	_	c	7,111.00
Envinronmental		21,043.14				10,860.00		-	ş	21,043.14
Emergency Medical	Ş	21,043.14	Ş	10,800.00	Ş	10,000.00	Ş	-	Ş	21,043.14
Services	c	2 042 11	¢		c	2 042 11	0		c	
Fire Protection		2,042.11		217 ECE 00	Ş	2,042.11		(20.259.06)	ş	11 102 25
	Ş	11,102.35	Ş	317,565.00	Ş	287,306.04	Ş	(30,258.96)	ş	11,102.35
Law Enforcement	~		~	45 000 00	~	45 000 00	~		~	
Protection		-	\$	45,000.00		45,000.00		-	Ş	-
Municipal Street	Ş	21,328.95	Ş	18,000.00	Ş	28,000.00	ş	-	\$	11,328.95
American Rescue Plan Act	\$	561,096.50	\$	561,096.50	\$	1,122,193.00	Ş	-	\$	-
Bill Brown Memorial Fund	s	326,322.52	s	-	s	326,322.52	s	-	Ş	-
Fire Excise GRT		14,819.14		45,000.00		32,310.00		-	ŝ	27,509.14
EMS GRT	ŝ	158,204.68		155,000.00		241,278.00		-	\$	71,926.68
Wildland Fire			ŝ		ŝ		ŝ	-	ŝ	-
Special Revenue Funds	<u> </u>		+		*		÷		Ŧ	
-		1,123,070.39	\$	1,153,521.50	\$	2,096,311.67	\$	(30,258.96)	\$	150,021.26
	-									
Capital Projects Funds										
State Legislative										
Appropriation Project	\$	-	\$	1,750,000.00	Ş	1,750,000.00	\$	-	\$	-
Road/Street Projects	\$	-	\$	222,197.00	\$	296,263.00	\$	74,066.00	\$	-
Other Capital Projects	\$	-	\$	-	\$	640,000.00	Ş	640,000.00	\$	-
Capital Projects Funds	-				-	-				
Total	Ş	-	\$	1,972,197.00	\$	2,686,263.00	\$	714,066.00	\$	-
Debt Service Funds										
Debt Service Funds										
NMFA Loan Debt Service	\$	54.98	\$	1,000.00	\$	30,258.96	\$	30,258.96	\$	1,054.98
Debt Service Funds Total	s	54.98	\$	1,000.00	\$	30,258.96	s	30,258.96	\$	1,054.98
	Ý	54.50	Ý	2,000.00	Ý	00,200,00	Ý	00,200,00	Ý	2,004.90
Total All Funds	Ş	3,507,582.61	\$	4,697,540.50	\$	6,340,551.63	\$	0.00	\$	1,864,571.48

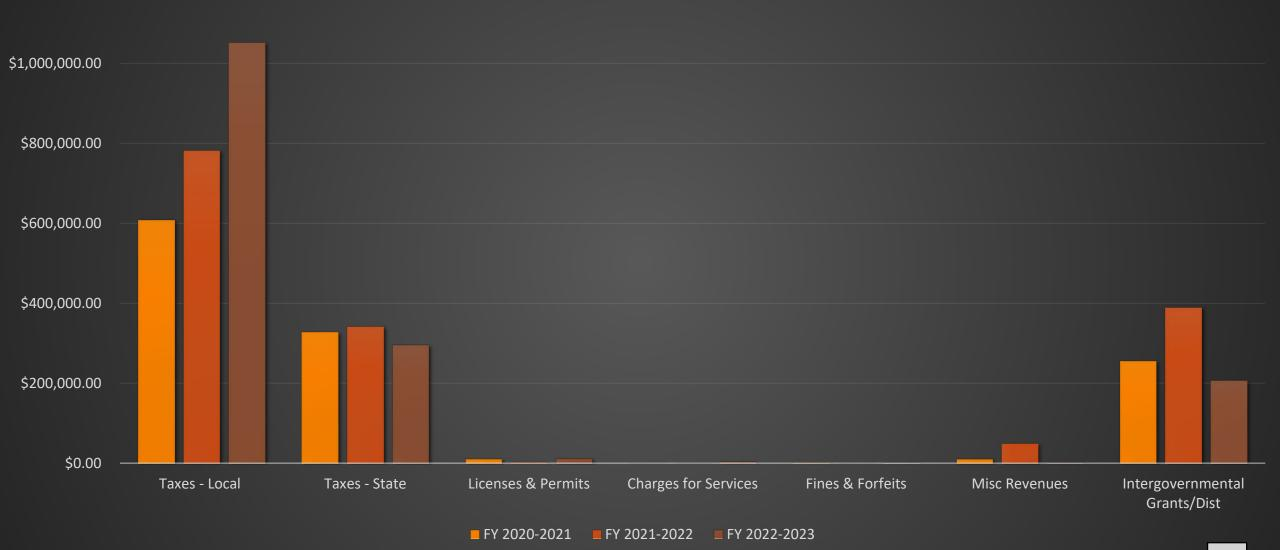
General Operating Fund

Budget in Brief - Revenue Summary for General Fund

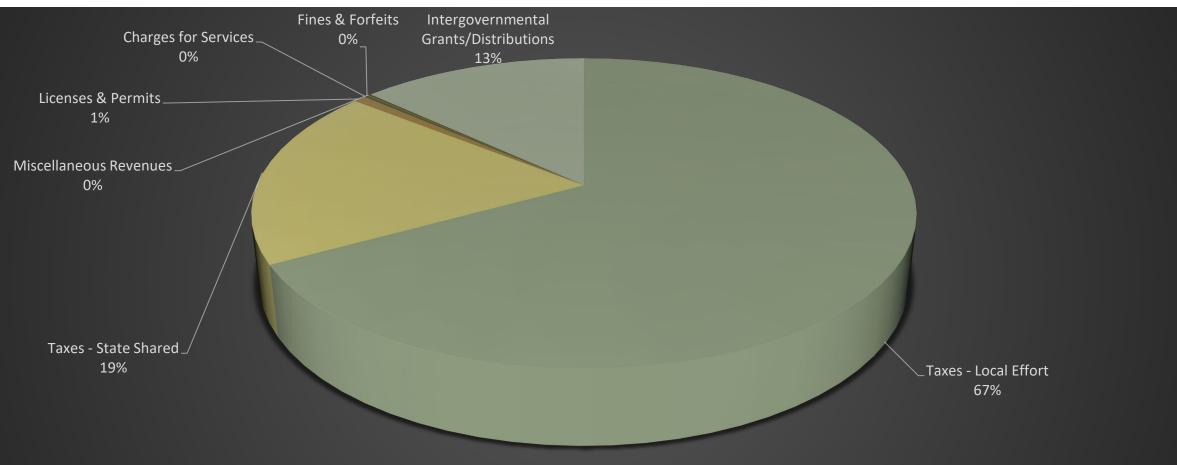
CATEGORY	DESCRIPTION	AMOUNT
Taxes – Local Effort	Franchise Tax, GRT – Local , Property Tax	\$1,052,022.00
Taxes – State Shared	GRT – Municipal Equivalent, Motor Vehicle Excise Tax, Other State Shared Taxes	\$295,000.00
Licenses & Permits	Animal Licenses, Building Permits, Business Licenses, Zoning Permits, Road Cut Permits	\$11,150.00
Charges for Services	Animal Pound Fees, Printing & Copying, Rental Fees, Other Charges for Services	\$3,400.00
Fines & Forfeits	Court Fines	\$1,350.00
Miscellaneous Revenues	Interest Income	\$1,900.00
Intergovernmental Grants/Distributions	Small Cities Assistance, Other State Distributions	\$206,000.00
	Revenue Total	\$1,570,822.00

Budget in Brief – Revenues for 3 Fiscal Years





Budgeted General Fund Revenue by Category



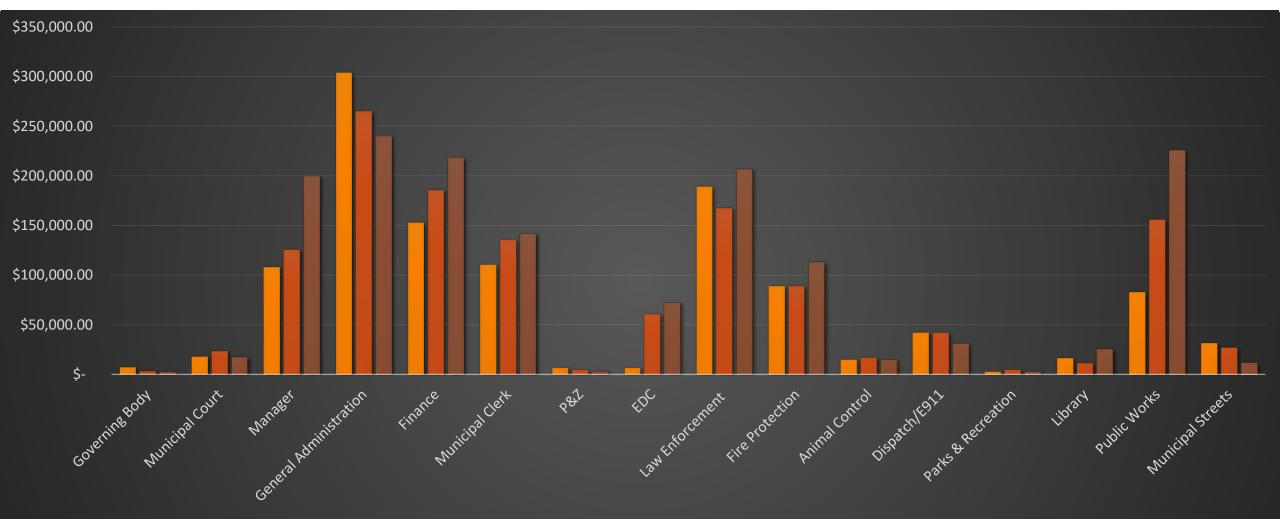
Taxes - Local Effort Taxes - State Shared Licenses & Permits Charges for Services Fines & Forfeits Miscellaneous Revenues Intergovernmental Grants/Distributions

Budget in Brief - Expenditure Summary for General Fund

CATEGORY	DESCRIPTION	AMOUNT
Salary & Wages	Salary & Wages for paid Elected Officials, Commissions, On-Call Employees & Full & Part Time Employees (Includes increases for certain employees)	\$727,598.00
Employee Benefits	Social Security, Medicare, Retirement, Workers Comp, SUTA, Health, Dental & Vision Benefits	\$272,686.00
Travel Costs	Travel cost for all Elected Officials, Commissions, On-Call Employees & Full & Part Time Employees	\$5,800.00
Purchased Property Services	Maintenance & Repairs of Buildings & Vehicles	\$14,250.00
Contractual Services	Contracts for the Audit, Attorney Fees, Engineering Fees, Contractor Fees	\$328,562.00
Supplies	Software, Office Supplies, Safety Supplies, Janitorial Supplies, Equipment Supplies	\$48,850.00
Operating Costs	Employee Training, Surety Bonding, Subscriptions & Dues, Printing/Publishing/Advertising, Postage, Telecommunications, Utilities, Rent of Equipment/Machinery	\$129,972.00
	Expenditure Total	\$1,527,718.00

Budget in Brief - Expenditures by Department (General								
Fund)								
	F	Y 2021-2022	F	Y 2022-2023				
		Budget		Budget	Change in Budge			
General Fund								
Governing Body	\$	3,400.00	Ş	2,900.00	\$	(500.00)		
Municipal Court	Ş	23,349.00	Ş	17,365.00	\$	(5,984.00)		
City Manager	Ş	125,426.00	Ş	199,450.00	\$	74,024.00		
General Administration	Ş	264,938.00	Ş	239,712.00	\$	(25,226.00)		
Finance	Ş	185,755.00	Ş	218,354.00	\$	32,599.00		
Municipal Clerk	Ş	135,817.00	Ş	141,818.00	\$	6,001.00		
Planning & Zoning	Ş	4,600.00	Ş	3,500.00	\$	(1,100.00)		
Economic Development	Ş	60,900.00	Ş	72,500.00	\$	11,600.00		
Law Enforcement	Ş	167,514.00	Ş	206,863.00	\$	39,349.00		
Fire Protection	\$	88,765.00	Ş	113,200.00	\$	24,435.00		
Animal Control	\$	17,000.00	Ş	15,000.00	\$	(2,000.00)		
Dispatch/E911	\$	42,000.00	Ş	31,000.00	\$	(11,000.00)		
Emergency Services/Disaster	\$	100,988.00	Ş	-	\$	(100,988.00)		
Parks & Recreation	\$	5,000.00	Ş	3,000.00	\$	(2,000.00)		
Library	Ş	11,258.00	Ş	25,326.00	Ş	14,068.00		
Public Works	\$	156,122.00	Ş	225,730.00	\$	69,608.00		
Municipal Streets	\$	27,000.00	Ş	12,000.00	\$	(15,000.00)		
General Fund Department								
Total	Ş	1,419,832.00	Ş	1,527,718.00	Ş	107,886.00		

Budget in Brief – Expenditures by Department (General Fund)



■ FY 20-21 ■ FY 21-22 ■ FY 22-23

One Time, Non-Capital Expenditures

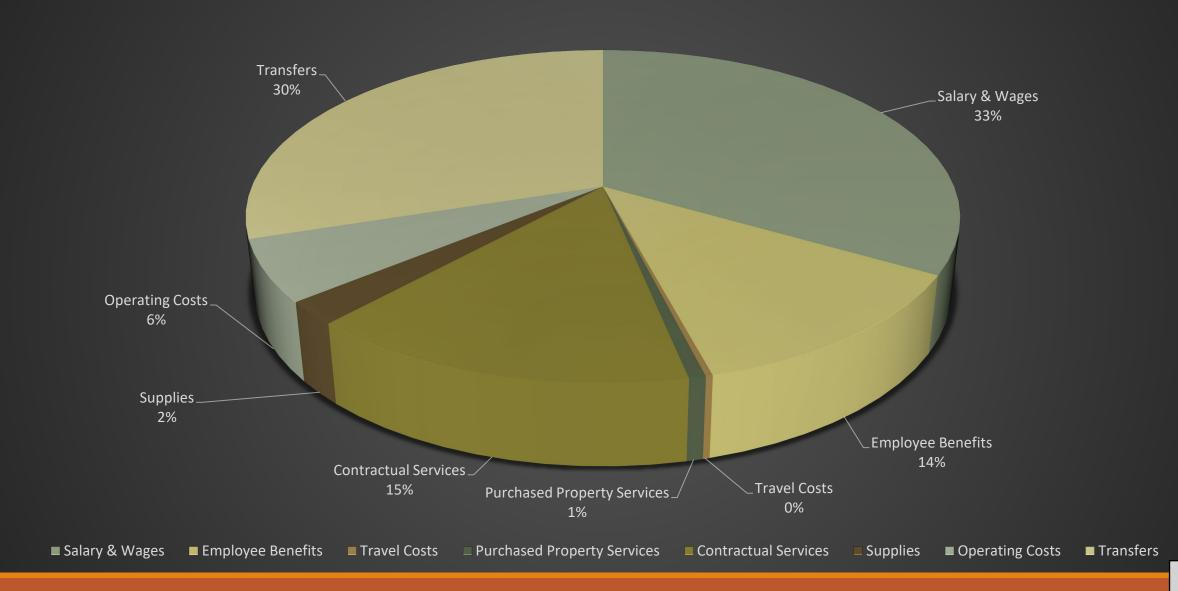
Project Name	DESCRIPTION	AMOUNT
Palmetto L.L.C. (Ralph Mims)	Economic Development Consultant	\$60,000.00
Sunny 505	Ongoing Strategic Public Relations & Media Relations Outreach	\$10,000.00
Special Code Enforcement Operation	Fire, Nuisance, Zoning & Other Municipal Code Violations	\$118,784.00
Grant Writer	Contracted Grant Writing Services	\$25,000.00
	Expenditure Total	\$213,784.00

Budget in Brief – Transfers for Capital Projects

Project Name	DESCRIPTION	AMOUNT	
Annexation	Costs associated with Annexation	\$80,000.00	
City Hall Improvements	Costs to improve City Hall Interior	\$50,000.00	
Engineering/Architectural (On-Call Services)	Engineering & Architectural Services	\$100,000.00	
MAP Grant	Grant Match for NMDOT MAP Grant	\$74,066.00	
Police Department	Start-Up Costs to include remodel of Police Department in Municipal Complex, purchase of equipment, machinery, office furniture, etc.	\$350,000.00	
	Expenditure Total	\$654,066.00	135

FY 22/23 Budgeted General Fund Expenditures by Category





Special Revenue Funds

* CORRECTIONS FUND * ENVIRONMENTAL GRT FUND

* FIRE PROTECTION FUND * LAW ENFORCEMENT PROTECTION FUND

* MUNICIPAL STREET FUND * AMERICAN RESCUE PLAN ACT FUND

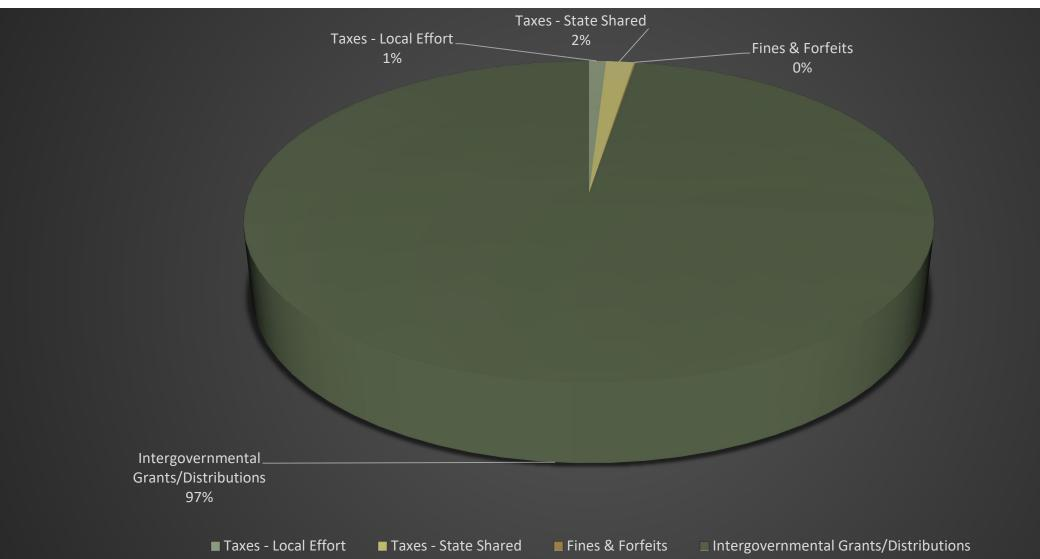
* BILL BROWN – PARKS & REV/PUBLIC WORKS FUND

* COUNTY FIRE EXCISE GRT FUND * COUNTY EMS GRT FUND

Budget in Brief - Revenue Summary for Special Rever Funds

CATEGORY	DESCRIPTION	AMOUNT
Taxes – Local Effort	Environmental GRT	\$10,860.00
Taxes – State Shared	Gasoline Tax	\$18,000.00
Fines & Forfeits	Correction Fees	\$1,000.00
Intergovernmental Grants/Distributions	Fire Protection Fund, Law Enforcement Protection Fund, American Recovery Plan Act, County Fire Excise GRT, County EMS GRT	\$1,123,661.50
	Revenue Total	\$1,153,661.50

Budget in Brief - Revenue for Special Revenue Funds

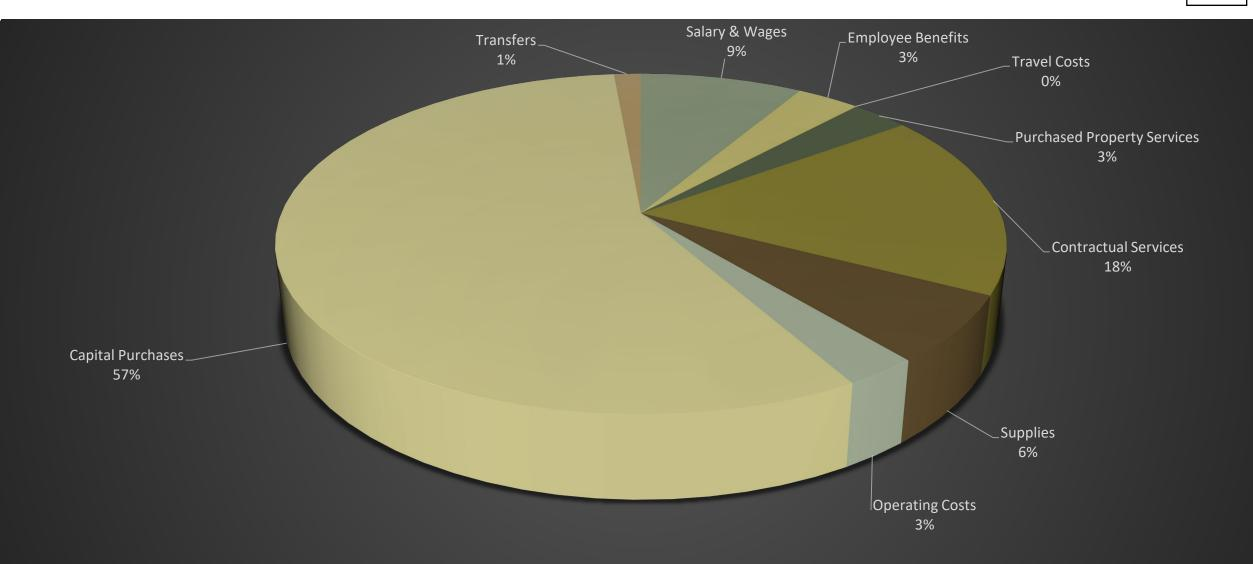


ltem 11.

Budget in Brief - Expenditure Summary for Special Revenue Fu

CATEGORY	DESCRIPTION	AMOUNT
Salary & Wages	Stipends for Fire/EMS Volunteers, 2 Full Time EMT's, 1 Full Time EMS Coordinator, Temporary On-Call EMT's (2080 hours @ \$15/hr)	\$181,580.00
Employee Benefits	Social Security & Medicare, Retirement, Workman's Comp, SUTA, Health, Dental & Vision	\$70,508.00
Travel Costs	Travel cost for Fire/EMS Volunteers	\$1,000.00
Purchased Property Services	Maintenance & Repairs of Buildings & Vehicles	\$64,000.00
Contractual Services	Contracts for the Audit, Attorney Fees, Engineering Fees, Contractor Fees	\$375,360.00
Supplies	Software, Office Supplies, Safety Supplies, Janitorial Supplies, Equipment Supplies	\$135,932.65
Operating Costs	Employee Training, Surety Bonding, Subscriptions & Dues, Printing/Publishing/Advertising, Postage, Telecommunications, Utilities, Rent of Equipment/Machinery	\$59,512.00
Capital Purchases	Equipment & Machinery for Fire Department	\$1,208,419.02
Transfers	Transfers In/Out (Payment on Fire Truck)	\$30,258.96
	Expenditure Total	\$2,126,570.63

FY 22/23 Budgeted Special Revenue Fund Expenditures by Category



Salary & Wages Employee Benefits Travel Costs Purchased Property Services Contractual Services Supplies Operating Costs Capital Purchases Transfers

Capital Project Funds

* STATE LEGISLATIVE APPROPRIATION PROJECTS

* ROAD/STREET PROJECTS

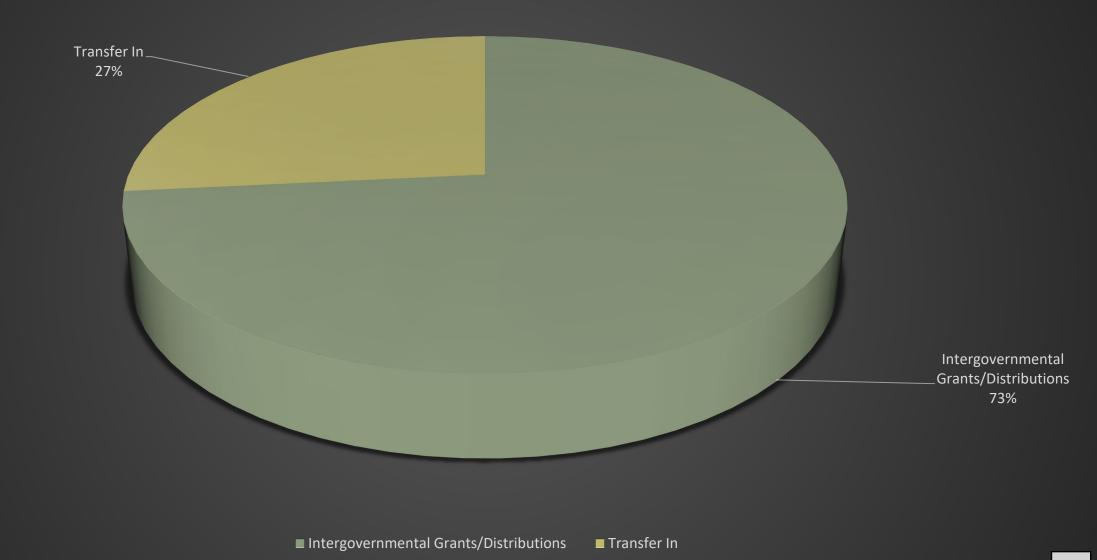
* OTHER CAPITAL PROJECTS

Budget in Brief - Revenue Summary for Capital Project Ful

CATEGORY	DESCRIPTION	AMOUNT	
Intergovernmental Grants/Distributions	Legislative Appropriations, NMDOT Grants	\$1,972,197.00	
Transfers	Transfer In for Capital Projects	\$714,066.00	
	Revenue Total	\$2,686,263.00	143

FY 21/22 Budgeted Capital Project Funds Revenue by Category



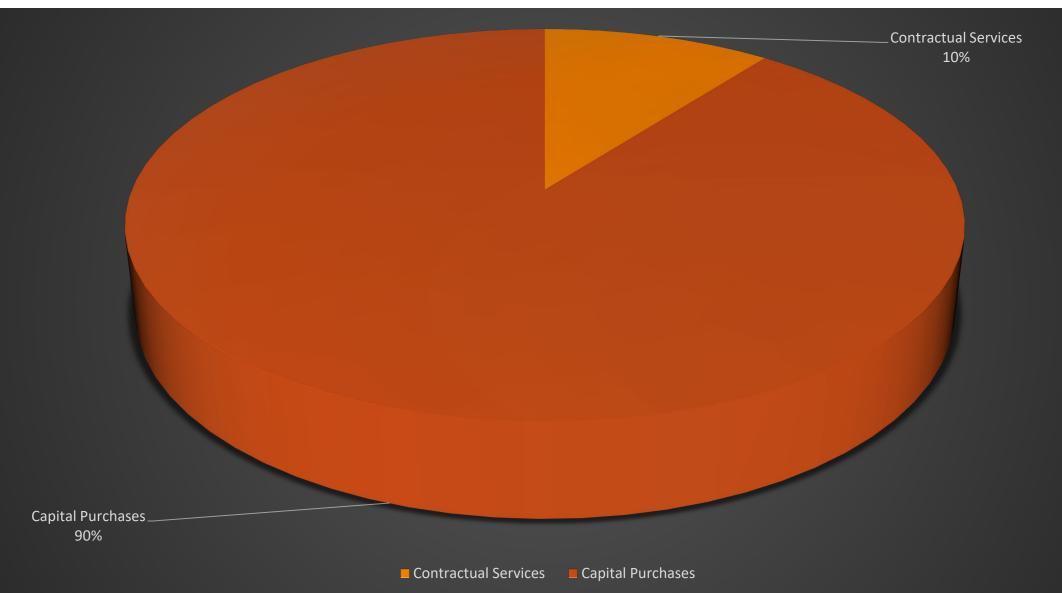


Budget in Brief - Expenditure Summary for Capital Project Fund

CATEGORY	DESCRIPTION	AMOUNT
Contractual Services	Annexation Fees & Engineering Costs for NMDOT Grant	\$280,000.00
Capital Purchases	City Hall/Multi Purpose Complex Renovations, Parks & Trails, Public Works	\$2,406,263.00
	Expenditure Total	\$2,686,263.00 145

Budget in Brief - Expenditures for Capital Project Funds





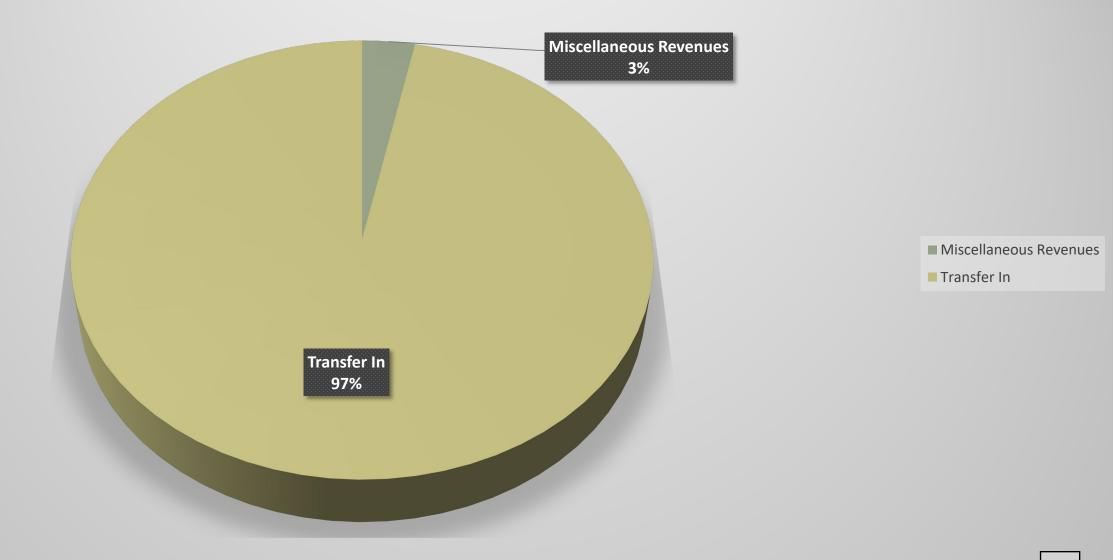
Debt Service Fund

* NMFA LOAN FOR FIRE TRUCK

Budget in Brief - Revenue Summary for Debt Service Funds

CATEGORY	DESCRIPTION	AMOUNT
Miscellaneous Revenues	Interest Income – NMFA Loan	\$1,000.00
Transfers	Transfer In for NMFA Loan Debt Service	\$30,258.96
	Revenue Total	\$31,258.96 148

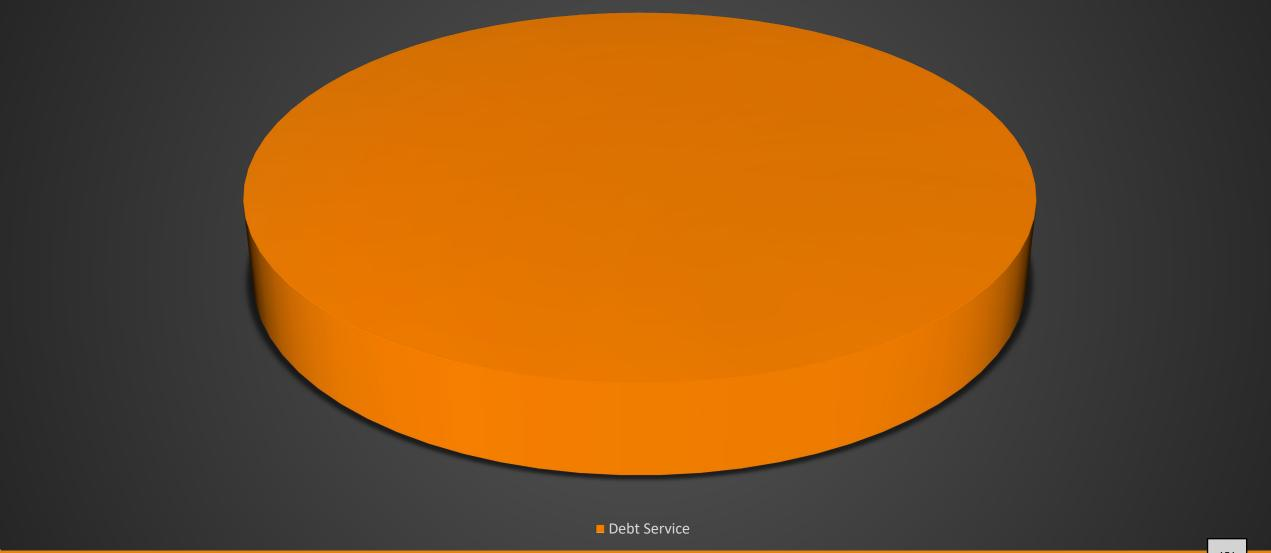
FY 22/23 Budgeted Debt Service Funds Revenue by Category



Budget in Brief - Expenditure Summary for Debt Service Funds

CATEGORY	DESCRIPTION	AMOUNT
Debt Service	NMFA Loan – Debt Service Payment	\$30,258.96
	Expenditure Total	\$30,258.96

Budget in Brief - Expenditures for Debt Service Funds



City	of	Rio Comm	าน	nities Budg	get	Recap FY 2	02	22-2023		
		Audited								
	B	eginning Cash		Budgeted		Budgeted		Transfers In	Pre	ojected Ending
		7/1/2022		Revenue		Expenditures		(Out)	Ca	ash 6/30/2023
General Fund										
General Operating Fund	\$	1,654,447.24	\$	1,570,822.00	\$	1,527,718.00	\$	(714,066.00)	\$	983,485.24
Locally Imposed Reserve General Fund Total			<u> </u>	-	\$ \$	-	Ş	-	\$	730,010.00
General Fund Total	Ş	2,384,457.24	Ş	1,570,822.00	Ş	1,527,718.00	Ş	(714,066.00)	Ş	1,713,495.24
Special Revenue Funds										
Corrections	s	7,111.00	s	1,000.00	s	1,000.00	s	-	\$	7,111.00
Envinronmental		21,043.14		10,860.00		10,860.00			ŝ	21,043.14
Emergency Medical	Ŷ	22,010.24	Υ	10,000.00	Ŷ	20,000.00	Ŷ		Ť	22,010.24
Services	s	2,042.11	s	-	s	2,042.11	S	-	s	-
Fire Protection		11,102.35		317,565.00				(30,258.96)		11,102.35
Law Enforcement	Ŷ	12,102.00	Ψ	027,000.00	÷	201,000.04	Ŷ	(00,200.00)	Υ.	22,202.00
Protection	s	-	s	45,000.00	S	45,000.00	s	-	\$	-
Municipal Street		21,328.95		18,000.00		28,000.00		-	ŝ	11.328.95
Wunicipal Street	Ŷ	21,320.93	Ŷ	10,000.00	Ŷ	20,000.00	Ŷ	_	Ŷ	11,320.93
American Rescue Plan Act	\$	561,096.50	\$	561,096.50	\$	1,122,193.00	Ş	-	\$	-
Bill Brown Memorial Fund		326,322.52		45 000 00	Ş	326,322.52		-	Ş	-
Fire Excise GRT		14,819.14		45,000.00		32,310.00		-	Ş	27,509.14
EMS GRT		158,204.68		155,000.00	-	241,278.00		-	ş	71,926.68
Wildland Fire	Ş	-	\$	-	\$	-	Ş	-	\$	-
Special Revenue Funds										
Total	Ş	1,123,070.39	Ş	1,153,521.50	Ş	2,096,311.67	Ş	(30,258.96)	Ş	150,021.26
Capital Projects Funds										
State Legislative										
Appropriation Project	S	-	S	1,750,000.00	S	1,750,000.00	S	-	s	-
Road/Street Projects		-	ş		ŝ	296,263.00				-
Other Capital Projects		-	ş	222,137.00	ŝ	640,000.00		-		_
Capital Projects Funds	Ş	-	Ş	-	ş	040,000.00	Ş	040,000.00	Ş	-
Total	c	-	¢	1,972,197.00	¢	2,686,263.00	c	714 066 00	¢	-
	Ŷ	-	Ŷ	1,572,157.00	4	2,000,203.00	Ŷ	714,000.00	Ŷ	
Debt Service Funds										
NMFA Loan Debt Service	s	54.98	s	1,000.00	s	30,258.96	S	30,258.96	s	1,054.98
Real Peor Service	4	54.56	4	1,000.00	Ŷ	30,230.90	Ŷ	30,230.30	Ŷ	1,004.90
Debt Service Funds Total	Ş	54.98	\$	1,000.00	\$	30,258.96	\$	30,258.96	\$	1,054.98
Table III Tare I	_		_		~		_		-	
Total All Funds	Ş	3,507,582.61	Ş	4,697,540.50	\$	6,340,551.63	Ş	0.00	Ş	1,864,571.48

STATE OF NEW MEXICO CITY OF RIO COMMUNITIES RESOLUTION 2022 – (21)

The City Council of the City of Rio Communities ("City"), upon the report and recommendation of the City's Code Compliance Officer, does hereby find and determine:

- 1. That a dangerous building located at 86 Horizon Vista Blvd., Rio Communities, New Mexico (hereinafter "Subject Property") has excessive debris, refuse, trash, and other items that constitute a safety and health hazard.
- 2. That the safety and health and debris located within the Subject Property is a menace to the public comfort, health, safety, and wellness of the City of Rio Communities and its citizens.

NOW, THEREFORE, BE IT RESOLVED BY THE GOVERNING BODY OF THE CITY OF RIO COMMUNITIES:

- A. The City will remove such ruins, rubbish, wreckage, or debris within the Subject Property at the cost and expense of the Property Owner. The cost of such removal shall be payable in full. Failure to pay within 30 days of billing shall result in a lien against the Subject Property that shall be subject to foreclosure in the manner provided by law.
- B. Should the Property Owner object to the City's removal of such rubbish, wreckage or debris within the Subject Property, the Property Owner shall file a written objection within ten (10) days of the positing and publishing of this resolution to the Municipal Clerk requesting a hearing upon this resolution before the City Council of the City of Rio Communities.
- C. If the Property Owner or his/her agents in charge of the Subject Property file a written objection with the City Council within the time frame described above, the City shall fix a date for hearing upon this resolution and all objections thereto presented by the Subject Property Owner or his/her agents and at such hearing shall determine if the resolution should be enforced or rescinded.
- D. The City's Compliance Officer is hereby directed to serve a copy of this resolution upon the owners, occupants, or agents in charge of the Subject Property. In the event the owners, occupants, or agents in charge of the Subject Property cannot be served personally within the municipality, the City's Compliance Officer shall post a copy of this resolution upon the premise of the Subject Property and publish a copy of this resolution one time in a newspaper of general circulation in the City of Rio Communities.

PASSED, APPROVED AND ADOPTED THIS 25th DAY OF JULY 2022 BY THE GOVERNING BODY OF THE CITY OF RIO COMMUNITIES, NEW MEXICO.

Ci	ity of Rio Communities Gove	rning Body	
	Joshua Ramsell, Mayor		
Margaret R. Gutjahr, Mayor Pro-tem		Arthur Apodaca, Councilor	
Lawrence R. Gordon, Councilor		Jimmie Winters, Councilor	
ATTEST:			
Elizabeth F. Adair, Municipal Clerk			