

#### REGULAR PORT COMMISSION MEETING

Tuesday, June 21, 2022 at 10:00 AM City Council Chambers | 202 N. Virginia Street, Port Lavaca TX 77979

#### PUBLIC NOTICE OF MEETING

The following item will be addressed at this or any other meeting of the Port Commission upon the request of the chairman, any member(s) of Port Commission and/or the City Attorney:

Announcement by the Chairman that Port Commission will retire into closed session for consultation with City Attorney on matters in which the duty of the attorney to the Port Commission under the Texas disciplinary rules of professional conduct of the state bar of Texas clearly conflicts with the open meetings act (title 5, chapter 551, section 551.071(2) of the Texas government code).

(All matters listed under the Consent Agenda item are routine by the Port Commission and will be enacted by one motion. There will not be separate discussion of these items. If discussion is desired, that item will be removed from the Consent Agenda and will be considered separately.)

#### **AGENDA**

Port Commission will consider/discuss the following items and take any action deemed necessary.

#### **COVID-19 MEETING PROCEDURE**

Public notice is hereby given that the Port Commission of the City of Port Lavaca, Texas, will hold a meeting TUESDAY, JUNE 21, 2022 beginning at 10:00 a.m., at the regular meeting place in Council Chambers at City Hall, 202 North Virginia Street, Port Lavaca, Texas to consider the following items of business:

Due to COVID-19 concerns, social distancing guidelines will be encouraged for in-person attendance. The meeting will also be available via the video conferencing application "ZOOM".

Join Zoom Meeting:

https://us02web.zoom.us/j/82182482989?pwd=NVNDbi9HZVlHVUlBZTcvTVJvbzdTZz09

Meeting ID: 821 8248 2989

Passcode: 912619

One Tap Mobile

+13462487799,,82182482989#,,,,\*912619# US (Houston)

Dial by your location

+1 346 248 7799 US (Houston)

#### **CALL TO ORDER**

**COMMENTS FROM THE PUBLIC** - Limited to 3 minutes per individual unless permission to speak longer is received in advance. You may make public comments as you would at a meeting on Zoom by logging on with your computer and/or smart phone as described in the zoom invitation below or on Facebook Live through the comment section, which will be monitored and answered. As appropriate.

#### **CONSENT AGENDA**

- 1. APPROVAL OF MINUTES
  - a) MINUTES OF MAY 17TH, 2022 REGULAR MEETING.
  - B) MINUTES OF JUNE 7TH, 2022 SPECIAL MEETING.
- 2. RECEIVE HARBOR MASTER'S INSPECTION / MAINTENANCE REPORT

#### **REPORTS**

- 3. RECEIVE FINANCIAL REPORTS OF PORT REVENUE FUND
  - a) Tariff Report
  - b) Account Aging Report
  - c) Payment Report
  - d) Revenue and Expenditure Report
  - e) Balance Sheet
  - f) Profit and Loss Cash Flow Report

#### **ACTION ITEM - RECEIVE STATUS REPORTS**

- 4. ACTION ITEM RECEIVE STATUS REPORTS
  - a) Renovations to Nautical Landing Marina Breakwater Presenter Jim Rudellat
  - b) CDBG-MIT Coastal Resilience Project / Restore Grant Presenter Jody Weaver
- 5. ACTION ITEM RECEIVE STATUS REPORTS ON SPECIAL PROJECTS
  - a) Status report of Restoration of Harbor of Refuge Tract 16 Presenter Jody Weaver
  - b) CRG Limited Phase II Environmental Site Assessment of Harbor of Refuge Tracts 16, 17, and 17A **Presenter Jody Weaver**
- 6. ACTION ITEM RECEIVE HARBOR MASTER'S OPERATIONS, PROMOTION/DEVELOPMENT ACTIVITY REPORT
  - a) City Harbor
  - b) Nautical Landings Building
  - c) Nautical Landings Marina
  - d) Smith Harbor
  - e) Harbor of Refuge

#### **ACTION ITEM - RECEIVE STATUS REPORTS**

- 7. ACTION ITEMS CONSIDER RENTAL RATES & TERMS FOR LEASES.
  - a) Rental Track 9 & 10 Presenter Jody Weaver

#### **CLOSED SESSION**

- 8. ANNOUNCEMENT BY THE CHAIRMAN THAT THE PORT COMMISSION WILL RETIRE TO CLOSED SESSION FOR CONSULTATION WITH CITY ATTORNEY ON A MATTER IN WHICH THE DUTY OF THE ATTORNEY TO THE PORT COMMISSION, UNDER THE TEXAS DISCIPLINARY RULES OF PROFESSIONAL CONDUCT OF THE STATE BAR OF TEXAS, CLEARLY CONFLICTS WITH THE OPEN MEETINGS ACT, IN ACCORDANCE WITH TITLE 5, CHAPTER 551, SECTION 551.071(2) OF THE TEXAS GOVERNMENT CODE
- 9. RETURN TO OPEN SESSION AND TAKE ANY ACTION NECESSARY ON ITEM DICUSSED IN CLOSED SESSION

#### **COMMENTS**

10. COMMENTS FROM THE COMMISSIONERS.

#### **ADJOURNMENT**

#### **CERTIFICATION OF POSTING NOTICE**

This is to certify that the above notice of a regular meeting of The Port Commission of The City of Port Lavaca, scheduled for **Tuesday**, **June 21**, **2022**, beginning at 10:00 a.m., was posted at city hall, easily accessible to the public, as of **10:00 a.m. Friday**, **June 13**, **2022**.

/c/	Rachel	Garza	

Rachel Garza, Administrative Assistant

#### **ADA NOTICE**

The Port Lavaca City Hall and Council Chambers are wheelchair accessible. Access to the building is available at the primary north entrance facing Mahan Street. Special parking spaces are located in the Mahan Street parking area. In compliance with the Americans with Disabilities Act, the City of Port Lavaca will provide for reasonable accommodations for persons attending meetings. To better serve you, requests should be received 24 hours prior to the meetings. Please contact City Secretary Mandy Grant at (361) 552-9793 Ext. 230 for assistance.

### **COMMUNICATION**

SUBJECT: APPROVAL OF MINUTES

#### **INFORMATION:**

- a) MINUTES OF MAY 17TH, 2022 REGULAR MEETING.
- B) MINUTES OF JUNE 7TH, 2022 SPECIAL MEETING.



#### REGULAR PORT COMMISSION MEETING

Tuesday, May 17, 2022, at 10:00 AM City Council Chambers | 202 N. Virginia Street, Port Lavaca TX 77979

#### **MINUTES**

STATE OF TEXAS §
COUNTY OF CALHOUN §
CITY OF PORT LAVACA §

On this the 17<sup>th</sup> day of May 2022, the Port Commission of the City of Port Lavaca, Texas, convened in regular session at 10:03 a.m. in the regular meeting place in City Council Chambers at City Hall, 202 North Virginia Street, Port Lavaca, Texas, with the following Commissioners in attendance:

#### **ROLL CALL:**

Alex Davila Chairman
David Roberts Commissioner
Mike McGuire Commissioner
Sue Traylor Commissioner
Mickael Kovarek Commissioner
Jamie O'Neil Commissioner
Larry Nichols Commissioner

#### CALL TO ORDER:

Chairman Davila called the meeting to order and presided at 10:03 a.m.

COMMENTS FROM THE PUBLIC - Limited to 3 minutes per individual unless permission to speak longer is received in advance. You may make public comments as you would at a meeting on Zoom by logging on with your computer and/or smart phone as described in the zoom invitation below or on Facebook Live through the comment section, which will be monitored and answered. As appropriate.

• No Comments from the Public.

#### **CONSENT AGENDA**

#### 1. APPROVAL OF MINUTES

#### a) MINUTES OF APRIL 19TH, 2022 - REGULAR MEETING.

Motion made by Commissioner Traylor

NOW THEREFORE, LET IT BE RESOLVED BY THE PORT COMMISSION OF THE CITY OF PORT LAVACA, TEXAS:

THAT, the minutes of the Port Commission regular meeting held on April 19, 2022, are hereby approved.

Seconded by Commissioner Roberts Motion passed by the following vote:

Voting Aye:

Alex Davila, David Roberts, Mike McGuire, Sue Traylor, Mickael Kovarek, Larry Nichols, Jamie O'Neil.

Voting Nay: None

#### 2. RECEIVE HARBOR MASTER'S INSPECTION / MAINTENANCE REPORT

• A copy of these reports, in their entirety, can be found in the Port Commission's meeting packet.

Agenda item discussed.

No Action necessary and none taken.

#### **REPORTS**

#### 3. RECEIVE FINANCIAL REORTS OF PORT REVENUE FUND

- a) Tariff Report
- b) Account Aging Report
- c) Payment Report
- d) Revenue and Expenditure Report
- e) Balance Sheet
- f) Profit and Loss Cash Flow Report
- A copy of these reports, in their entirety, can be found in the Port Commission's meeting packet.

Motion made by Commissioner McGuire

NOW THEREFORE, LET IT BE RESOLVED BY THE PORT COMMISSION OF THE CITY OF PORT LAVACA, TEXAS:

THAT, in accordance with recommendation by Port Commission hereby request that the names of the Account Holder be restored to the Account Aging Report.

Seconded by Commissioner Roberts

Motion passed by the following vote:

Voting Aye: Alex Davila, David Roberts, Mike McGuire, Sue Traylor, Mickael Kovarek.

Voting Nay: Jamie O'Neil, Larry Nichols

#### **ACTION ITEMS: RECEIVE STATUS REPORTS**

#### 4. <u>ACTION ITEM - RECEIVE STATUS REPORTS</u>

#### a) Repair of hill at Scully's - Presenter Jim Rudellat

Comments from Jim Rudellat, project was completed on April 24, 2022.

#### b) Renovations to Nautical Landing Marina Breakwater - Presenter Matt Glaze

Comments from Matt Glaze, nothing to report. Waiting on contract.

#### <u>C) CDBG-MIT Coastal Resilience Project / Restore Grant - Presenter Jody</u> Weaver

• Interim City Manager Weaver advised Commissioners, there is no new information to report except that the engineering contract with Mott McDonald has been executed for the CDBG-MIT project. We are awaiting the date for a kick-off meeting with the engineer.

#### 5. ACTION ITEM - RECEIVE STATUS REPORTS ON SPECIAL PROJECTS

#### a) Voluntary Restoration of Harbor of Refuge Tract 16 - Presenter Jody Weaver

Interim City Manager Weaver advised Commissioners; Lester Contracting has completed the restoration project. I also received a call from the Corps of Engineers that they changed their minds, and they will NOT require us to plant any Spartina grass. Matt Glaze and I are working to submit the proper documentation to TCEQ to close this project out.

# b) CRG Limited Phase II Environmental Site Assessment of Harbor of Refuge Tracts 16, 17, and 17A - Presenter Jody Weaver

• Interim City Manager Weaver advised Commissioners; there is no new information to report except that the CRG invoice of \$27,704.00 for the additional work has been paid. This was slightly under their proposal amount, as they didn't need all the analytical time that had been budgeted. We now await TCEQ's response.

# 6. <u>ACTION ITEM - RECEIVE HARBOR MASTER'S OPERATIONS, PROMOTION/DEVELOPMENT ACTIVITY REPORT</u>

#### a) City Harbor

Marvelous Gardens completed laying sod behind Scully's April 24<sup>th</sup>.

#### b) Nautical Landings Building

• G&W Engineering is working on scope for electrical upgrade.

#### c) Nautical Landings Marina

- In the process of auctioning Dominic Diodato sailboat.
- Matt Estes City Attorney awaiting probate.
- Abandon boat No updates
- Horizon Environmental has been onsite five (5) times since last PC meeting.

#### d) Smith Harbor

Dredge spoils waiting for it to dry out before moving.

#### e) Harbor of Refuge

- Need council approval before cleaning up trash on Track 16.
- Alcoa should start hauling mulch in 3 to 4 weeks.
- Contracted Gonzales Contracting to make repairs to the gun range road, should start the week of 16<sup>th</sup> May 2022.

#### 7. ACTION ITEMS - CONSIDER RENTAL RATES & TERMS FOR LEASES

#### a) Rental Track 9 & 10 - Presenter Jim Rudellat

- Interim City Manager Weaver advised Commissioners Tract 9 is ready to bid.
- Tract 10, City Attorney is gathering information to identify the boundaries, once received both Tracts 9 & 10 can go out for bid together.

#### b) Workshop for Leases - Presenter Jim Rudellat

 Chairman Alex Davila announced that Port Commission would like to schedule a Special Meeting the second week of June 2022.

#### **CLOSED SESSION**

# 8. ANNOUNCEMENT BY THE CHAIRMAN THAT THE PORT COMMISSION WILL RETIRE TO CLOSED SESSION

Chairman Alex Davila, announced that Port Commission would "Pass" on closed session No Action necessary and none taken.

# 9. RETURN TO OPEN SESSION AND TAKE ANY ACTION NECESSARY ON ITEM DICUSSED IN CLOSED SESSION

Chairman Alex Davila announced that there would be no action taken. No Action necessary and none taken.

#### 10. <u>COMMENTS FROM COMMISSIONERS</u>

Agenda item discussed.

No Action necessary and none taken.

#### **ADJOURNMENT**

Commissioner Nichols made a motion to adjourn the meeting.	
Commissioner Roberts seconded this motion.	
Motion passed by the following vote:	
Voting Aye: Alex Davila, David Roberts, Mike McGuire, Sue Traylor, Jamie O'	Neil, Larry Nichols
Voting Nay: None	
Meeting adjourned at 11:09 a.m.	
These minutes were approved on June 21, 2022	
ATTEST:	
Alex Davi	la, Chairman
Rachel Garza, Admin. Assistant	
·	



#### PORT COMMISSION SPECIAL MEETING

Tuesday, June 07, 2022, at 10:00 AM City Council Chambers | 202 N. Virginia Street, Port Lavaca TX 77979

#### **MINUTES**

STATE OF TEXAS §
COUNTY OF CALHOUN §
CITY OF PORT LAVACA §

On this the 7<sup>th</sup> day of June 2022, the Port Commission of the City of Port Lavaca, Texas, convened in regular session at 10:13 a.m. in the regular meeting place in City Council Chambers at City Hall, 202 North Virginia Street, Port Lavaca, Texas, with the following Commissioners in attendance:

#### **ROLL CALL:**

Alex Davila Chairman
David Roberts Commissioner
Mike McGuire Commissioner
Sue Traylor Commissioner
Mickael Kovarek Commissioner
Larry Nichols Commissioner

And with the following Commissioner(s) absent:

Jamie O'Neil Commissioner

#### CALL TO ORDER:

Chairman Davila called the meeting to order and presided at 10:13 a.m.

COMMENTS FROM THE PUBLIC - Limited to 3 minutes per individual unless permission to speak longer is received in advance. You may make public comments as you would at a meeting on Zoom by logging on with your computer and/or smart phone as described in the zoom invitation below or on Facebook Live through the comment section, which will be monitored and answered. As appropriate.

• No Comments from the Public.

#### **CONSENT AGENDA**

1. <u>ADMINISTER OATH OF OFFICE TO RE-APPOINTED COMMISSIONER.</u>

Commissioner Sue Traylor was re-appointed as a Port Commission Member.

#### 2. <u>DISCUSS AND REVIEW NAUTICAL LANDINGS MARINA BOAT SLIP LEASES</u> AND RATES: PRESENTER JIM RUDELLAT

- o N/L MARINA SLIP RATES 2021-2022
- o \$6.30 Dollars per linear foot of dock space per month
- o \$52.50 Dollars for 110v. 30-amp electrical connection per month
- o \$105.00 Dollars for 220v. 50-amp electrical connection per month

Motion made by Commissioner Traylor

NOW THEREFORE, LET IT BE RESOLVED BY THE PORT COMMISSION OF THE CITY OF PORT LAVACA, TEXAS:

THAT in accordance with recommendation of staff, Port Commission maintain the current Nautical Landings Marina Boat Slip Leases and Rates.

Seconded by Commissioner Kovarek

Motion passed by the following vote:

Voting Aye:

Alex Davila, David Roberts, Sue Traylor, Mickael Kovarek, Larry Nichols.

Voting Nay: Mike McGuire

# 3. <u>DISCUSS AND REVIEW 5-YEAR CAPITAL IMPROVEMENT PLAN: PRESENTER JODY WEAVER</u>

CAPITAL IMPROVEMENT PLAN	2020/21			2021/22	2022/23	2023/24	2024/25	2025/26
TARGET TOTAL FOR CIP projects using reserves	\$371,030 for Cli	+ 92,000 (already incuded	in the \$717,000 in CIP) =	\$ 463,030				

#### **PORT REVENUE**

Nautical Landings	2020/21	Spe	ACTUAL nt/encumbered to date		Remaining	2021/22	2022/23	2023/24	2024/25	2025/26
TPWL Breakwater Match	\$ 125,000	\$		\$	125,000	\$ 42,000				
Facelift to Building and replace doors	\$ 80,000	\$	11,365	\$	68,635	carry over				
Parking Lot Improvements						\$ 110,000				
Dredge NL Marina									\$ 80,000	
Smith Harbor	2020/21						2022/23	2023/24	2024/25	2025/26
Dredging of Smith Harbor	\$ 450,000	\$	345,500	\$	104,500					
Hire Consultant to develop Master Plan	\$ 50,000	\$		\$	50,000	carry over				
Improvements Smith Harbor						\$ 110,000	MANUFACTURE TO SERVICE			
Improvements to Smith Harbor							375000	\$ 375,000		
City Harbor	2020/21						2022/23	2023/24	2024/25	2025/26
Construct new bulkhead near Scully's/finger pier improvements	\$ 180,000									
Replace Lower Dock (N.I.C. portion for FEMA reimbursement)	\$ 360,000	\$	234,361	80000						
Repairs to Evelyn's Seafood Dock									\$ 220,000	
Harbor of Refuge	2020/21				6'	2021/22	2022/23	2023/24	2024/25	2025/26
Shoreline Protection along east side of Tracts 16, 17, 17A						\$ 200,000			ar jeur La	1 = 7 1 1
Bulkhead at Harbor of Refuge										

Motion made by Commissioner Nichols

NOW THEREFORE, LET IT BE RESOLVED BY THE PORT COMMISSION OF THE CITY OF PORT LAVACA, TEXAS:

THAT Chairman Davila appointed Urban Engineering to prepare a scope of work for the front parking lot and sidewalk for Nautical Landings Building.

Seconded by Commissioner Roberts

Motion passed by the following vote:

Voting Aye:

Alex Davila, David Roberts, Mike McGuire, Sue Traylor, Mickael Kovarek, Larry Nichols.

Voting Nay: None

#### **ADJOURNMENT**

Commissioner Roberts made a motion to adjourn the meeting.

Commissioner McGuire seconded this motion.

Motion passed by the following vote:

Voting Aye:

Alex Davila, David Roberts, Mike McGuire, Sue Traylor, Jamie O'Neil, Larry Nichols

Voting Nay: None

Meeting adjourned at 10:57 a.m.

These minutes were approved on June 21, 2022

ATTEST:	
	Alex Davila, Chairman

Rachel Garza, Admin. Assistant

ltem	#∩

## **COMMUNICATION**

SUBJECT: RECEIVE HARBOR MASTER'S INSPECTION / MAINTENANCE REPORT

**INFORMATION:** 

# Port Lavaca Port Commission Monthly Inspection

Month: 21 JUNE 2022 Location: City Harbor

#### 1. Fueling Area

Condition: Satisfactory Unsatisfactory Not Applicable

Comments:

#### 2. Decking

Condition: Satisfactory Unsatisfactory Not Applicable

Comments:

#### 3. Main Frame & Floats

Condition: Satisfactory Unsatisfactory Not Applicable

Comments:

#### 4. Dock Boxes

Condition: Satisfactory Unsatisfactory Not Applicable

Comments:

#### 5. Water Lines, Valves, Etc.

Condition: Satisfactory Unsatisfactory Not Applicable

Comments:

#### 6. Electrical & Lights

Condition: Satisfactory Unsatisfactory Not Applicable

Comments:

#### 7. Pilings, Guides & Rollers

Condition: Satisfactory Unsatisfactory Not Applicable

Comments:

#### 8. Rub Rails & Fenders

Condition: Satisfactory Unsatisfactory Not Applicable

Comments:

#### 9. Cleats & Kevels

Condition: Satisfactory Unsatisfactory Not Applicable

Comments:

#### 10. Gates & Locks

Condition: Satisfactory Unsatisfactory Not Applicable

Comments:

#### 11. Railing

Condition: Satisfactory Unsatisfactory Not Applicable

Comments:

#### 12. Cement Slab

Condition: Satisfactory Unsatisfactory Not Applicable

Comments: May 31 2022 Coastal Bend Demolition Inc started

Demo of the freezer plant slab.

#### 13. Bulkhead

Condition: Satisfactory Unsatisfactory Not Applicable

Comments:

ltom	#2

Harbor Master: \_\_\_\_\_

## Port Lavaca Port Commission Monthly Inspection

Month: 21 JUNE 2022 Location: Harbor of Refuge

#### 1. Road

Condition: Satisfactory Unsatisfactory Not Applicable

Comments: May 24 2022 Gonzalez Contracting filled bad spots with

Crushed concrete bladed gun range road.

#### 2. Railspur

Condition: Satisfactory Unsatisfactory Not Applicable

Comments:

#### 3. Main Frame & Floats

Condition: Satisfactory Unsatisfactory Not Applicable

Comments:

#### 4. Environmental

Condition: Satisfactory Unsatisfactory Not Applicable

Comments: June 8 2022 Encore removed all oil drums and

Used oil.

#### 5. Water Lines, Valves, Etc.

Condition: Satisfactory Unsatisfactory Not Applicable

Comments:

#### 6. Electrical & Lights

Condition: Satisfactory Unsatisfactory Not Applicable

Comments:

#### 7. PERMIT

Condition: Satisfactory Unsatisfactory Not Applicable

Comments:

#### 8. Rub Rails & Fenders

Condition: Satisfactory Unsatisfactory Not Applicable

Comments: 5 APRIL 2021 FOUND SOME DAMMAGE TO THE VERTICAL

TIMBER AT THE OFFSET IN BULKHEAD "DESIGN PROBLEM" DAMMAGE WAS

DONE BEFORE INSTALLING FENDERS.

#### 9. Cleats & Kevels

Condition: Satisfactory Unsatisfactory Not Applicable

Comments:

#### 10. Gates & Locks

Condition: Satisfactory Unsatisfactory Not Applicable

Comments:

#### 11. Railing

Condition: Satisfactory Unsatisfactory Not Applicable

Comments:

#### 12. Cement Cap

Condition: Satisfactory Unsatisfactory Not Applicable

Comments:

#### 13. Bulkhead

Condition: Satisfactory Unsatisfactory Not Applicable

Comments:

#### 14. Mulch Piles

Condition: 13 APRIL 2022 REXCO HAULED 6 LOADS MULCH FOR ALCOA TO THE MUD PITS IN POINT COMFORT. ALCOA SHOULD START HAULING THE REMAINDER OF THE MULCH THE WEEK OF 16<sup>TH</sup> MAY.

JUNE 14 2022 ALCOA COMMENCED HAULING MULCH.

larbor Master:	
----------------	--

# Port Lavaca Port Commission Monthly Inspection

Month: 21 JUNE 2022 Location: NLM / Smith Harbor

#### 1. Gangway

Condition: Satisfactory Unsatisfactory Not Applicable

Comments:

#### 2. Decking

Condition: Satisfactory Unsatisfactory Not Applicable

Comments:

#### 3. Main Frame & Floats

Condition: Satisfactory Unsatisfactory Not Applicable

Comments:

#### 4. Dock Boxes

Condition: Satisfactory Unsatisfactory Not Applicable

Comments: Dock A there are six dock boxes with broken hinges and

Three boxes missing.

#### 5. Water Lines, Valves, Etc.

Condition: Satisfactory Unsatisfactory Not Applicable

Comments:

#### 6. Electrical & Lights

Condition: Satisfactory Unsatisfactory Not Applicable

Comments:

#### 7. Pilings, Guides & Rollers

Condition: Satisfactory Unsatisfactory Not Applicable

Comments:

#### 8. Rub Rails & Fenders

Condition: Satisfactory Unsatisfactory Not Applicable

Comments: Dock A there are two 6' sections of rub rail damaged.

#### 9. Cleats & Kevels

Condition: Satisfactory Unsatisfactory Not Applicable Comments: Dock A 15 broken cleats. Dock B 2 broken cleats.

#### 10. Gates & Locks

Condition: Satisfactory Unsatisfactory Not Applicable

Comments:

#### 11. Dredging

Condition: Satisfactory Unsatisfactory Not Applicable

Comments:

#### 12. Cement Cap

Condition: Satisfactory Unsatisfactory Not Applicable

	$\overline{}$	m	m	or	nts:
$\overline{}$	$\cup$	IIII	111	$\Box$	115.

#### 13. Bulkhead

Condition: Satisfactory Unsatisfactory Not Applicable

Com

Harbor Master: \_\_\_\_\_

# Port Lavaca Port Commission Monthly Building Inspection

Month: 21 JUNE 2022 Location: NLB

1. Doors:

Condition: Satisfactory Unsatisfactory Not Applicable

Comments:

2. Decking:

Condition: Satisfactory Unsatisfactory Not Applicable

Comments:

3. Flooring:

Condition: Satisfactory Unsatisfactory Not Applicable

Comments:

4. Windows:

Condition: Satisfactory Unsatisfactory Not Applicable

Comments:

5. Water Lines, Valves, Etc.

Condition: Satisfactory Unsatisfactory Not Applicable

6. Electrical & Lights

Condition: Satisfactory Unsatisfactory Not Applicable

#### Comments:

#### 7. HVAC

Condition: Satisfactory Unsatisfactory Not Applicable

Comments:

#### 8. Roof:

Condition: Satisfactory Unsatisfactory Not Applicable

Comments: 28 JANUARY 2022 ROOF LEAK APPEARED OVER SUITE 2.

#### 9. Parking:

Condition: Satisfactory Unsatisfactory Not Applicable

Comments: MAY 13 2022 MET WTH MATT GLAZE FOR PLAN & DESIGN OF THE

FRONT PARKING LOT AND SIDEWALK.

#### 10. Fire Extinguishers:

Condition: Satisfactory Unsatisfactory Not Applicable

Comments:

#### 11. Hand Railing:

Condition: Satisfactory Unsatisfactory Not Applicable

Comments:

#### 12. Stairs & Steps

Condition: Satisfactory Unsatisfactory Not Applicable

Comments:

ltem	#2.

Harbor Master: \_\_\_\_\_

### **COMMUNICATION**

SUBJECT: RECEIVE FINANCIAL REPORTS OF PORT REVENUE FUND

#### **INFORMATION:**

a) Tariff Report b) Account Aging Reportc) Payment Reportd) Revenue and Expenditure Report e) Balance Sheet f) Profit and Loss Cash Flow Report

# HELENA CHEMICAL

TARIFF REPORT FY 2020-2021

PAID @ \$0.65	TARIFF AMOUNT

	22	09/20			HEI ENA CHEMICAI		
		08/2022			HELENA CHEMICAL		
	22	07/20			HELENA CHEMICAL		
PENDING PMT FOR JUNE 2022		06/20			HELENA CHEMICAL		
\$4,959.01	7,629.245	05/2022 7,6	0	7629.245	HELENA CHEMICAL	26820	6/3/2022
\$3,060.08	4,707.816	04/2022	0	4707.816	HELENA CHEMICAL	1133628	4/26/2022
\$5,497.72	8,458.038	03/2022	2245.603	6212.435	HELENA CHEMICAL	1130371	3/29/2022
\$11,928.92	22 18,352.179	02/2022	2265.794	16086.385	HELENA CHEMICAL	1128015	3/7/2022
\$3,614.24	5,560.362	01/2022	758.62	4801.742	HELENA CHEMICAL	1124789	2/9/2022
\$2,016.64	3,102.521	12/2021	0	3102.521	HELENA CHEMICAL	1119494	12/28/2021
\$3,455.82	5,316.641	11/2021	742.95	4573.691	HELENA CHEMICAL	1122686	1/24/2022
\$3,541.61	21 5,457.180	10/2021	743.575	4713.605	HELENA CHEMICAL	1111695	10/21/2021
PER TON		REPORTING MONTH	RAIL	BARGE	Description	Reference	Date Received
PAID @ \$0.65	FERTILIZER						

2021-2022 - TOTA	)21-2022 - TOTAL	-2022 -	-2022 -
ï	ï	ī	ī
TOTA	TOTAL	TOTAL	TOTAL
		_	-

	1
	1
	4
	1
'n	
$\sim$	
	ı
	1
$\neg$	•
_	

Reference	Description	RAIL	REPORTING MONTH	PAID
CK 3523717	MONTHLY RAIL FEE	\$833.00	10/2021	PAID
CK 3532985	MONTHLY RAIL FEE	\$833.00	11/2021	PAID
CK 3543882	MONTHLY RAIL FEE	\$833.00	12/2021	PAID
CK 3554856	MONTHLY RAIL FEE	\$833.00	01/2022	PAID
CK 3561730	MONTHLY RAIL FEE	\$833.00	02/2022	PAID
CK 3570991	MONTHLY RAIL FEE	\$833.00	03/2022	PAID
CK 3582043	MONTHLY RAIL FEE	\$833.00	04/2022	PAID
ACH	MONTHLY RAIL FEE	\$833.00	05/2022	PAID
ACH	MONTHLY RAIL FEE	\$833.00	06/2022	PAID
	,		07/2022	
			08/2022	
			09/2022	

10/29/2021 12/3/2021 1/10/2022 2/1/2022 3/3/2022 4/7/2022 4/27/2022 5/27/2022

Date Received

10/1/2021

#### MONTHLY TARIFF REPORT

DATE:		May 23, 2021	Management of the Control of the Con
REPORTING PERIOD:	May		2022
	(MONTH)	Sementario constante de Calacción de de Sentido de Calacción de Calacc	(YEAR)
COMPANY NAME:	HELENA AC	RI-ENTERPRIS	ES, LLC
MAILING ADDRESS:		PO BOX 419  Box Number or Street)	
	PORT LAVACA	TX (State)	77979 (Zip Code)
7,629.245 Tons of Fertiliz	(Name	arge : Product) : Product)	@ 0.65¢ per ton
0	F	Rail	@ 0.65¢ per ton
Subject to the tariff adopted by the above-named company durin the amount of \$\$4,959.0 with above rate.  I hereby certify that this report adopted by the City of Port Lav correct and complete.	ng the period covered he  is attached hereto re  t is submitted in compl	ereby and payment epresenting tariff of the control	at in due in accordance equirements of the tariff
WITNESS MY HAND this	day of	May	,
Terminal Manager (Title)	and the second s	Trey Fran (Printed Nam	A STATE OF THE PROPERTY OF THE
		(Duly Author yed S	isnature)
Port Commission's Main Office Phone Number: Port Commission's Main Mailing Address:	(361) 552-9793 Ext. 242 r City of Port Lavaca Port Commis	garza@portlavaca.org sion 202 N. Virginia St	Fax No.: (361) 552-6062 Port Lavaca, TX 77979

	7	7
	dy	7
•	~	٥
	ć	Ş
	1	נ

											RAIL CARS	IN075141 V	BUNGE14525B	CC2206 √	AGS189 ✓	CC 1186B	BARGES
											MATERIAL / REF #	UREAG2	UREAG2	MICROES001	UREAG2	UREAG2	MATERIAL / REF #
						не на принципа					DATE	5/19/2022	5/18/2022	5/6/2022	5/4/2022	4/22/2022	DATE
HELENA / Tons								A CONTRACTOR OF THE PROPERTY O			HELENA / Tons	1,448.255	1,572.894	1,451.165	1,519.782	1,637.149	HELENA / Tons
								To be a second or more a control of the second of the seco			LIQUID / DRY	DRY	DRY	DRY	DRY	DRY	LIQUID / DRY

Barge 7,629.245 \$4,959.01 Rail 0.000



March 20-30, 2022 Artco Stevedoring Destrehan, LA Ref. No. 22-1124

Item #3.

#### DRAFT SURVEY BY DISPLACEMENT

CC 1186 B

Barge Type: BOX

Depth = 13.000 ft Length of Box = 200.000 ft Beam = 35.000 ft Bilge Radius = 0.500 ft

Spec Grv = 0.9990 (LIGHT Condition) Spec Grv = 0.9990 (LOADED Condition)

#### <u>LIGHT FREEBOARDS</u> <u>LOADED FREEBOARDS</u>

Fwd Port =	11	ft	5.250	in	Fwd Port =	4	ft	0.000	in
Fwd Stbd =	11	ft	6.000	in	Fwd Stbd =	3	ft	9.500	in
Mid Port =	11	ft	5.000	in	Mid Port =	3	ft	11.500	in
Mid Stbd =	11	ft	5.750	in	Mid Stbd =	3	ft	10.500	in
Aft Port =	11	ft	5.000	in	Aft Port =	4	ft	2.000	in
Aft Stbd =	11	ft	5.750	in	Aft Stbd =	3	ft	11.250	in

**Full Load:** 

Mean Draft = 9 ft 0.542 in Volume (Cu. Ft.) = 63,292.634

**Light Barge:** 

Mean Draft = 1 ft 6.542 in Volume (Cu. Ft.) = 10,792.634

**Cargo Deadweight:** 

Pounds = 3,274,298

Short Tons = 1,637.149

Metric Tons = 1,485.198

Long Tons = 1,461.740

Marine Technical Surveyors, Inc.

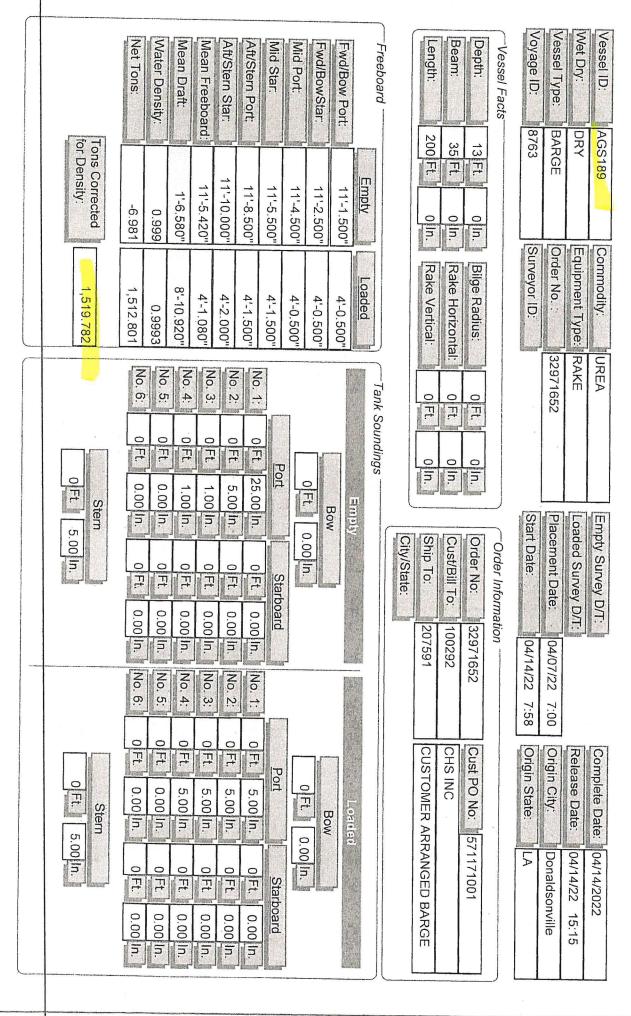
Tommy L. Prejean, Operations

MARINE TECHNICAL SURVEYORS, INC. P.O. BOX 509 \* DONALDSONVILLE, LA 70346 \* (225) 473-1700 \* FAX (225) 473-8020

# **BARGE SURVEY**

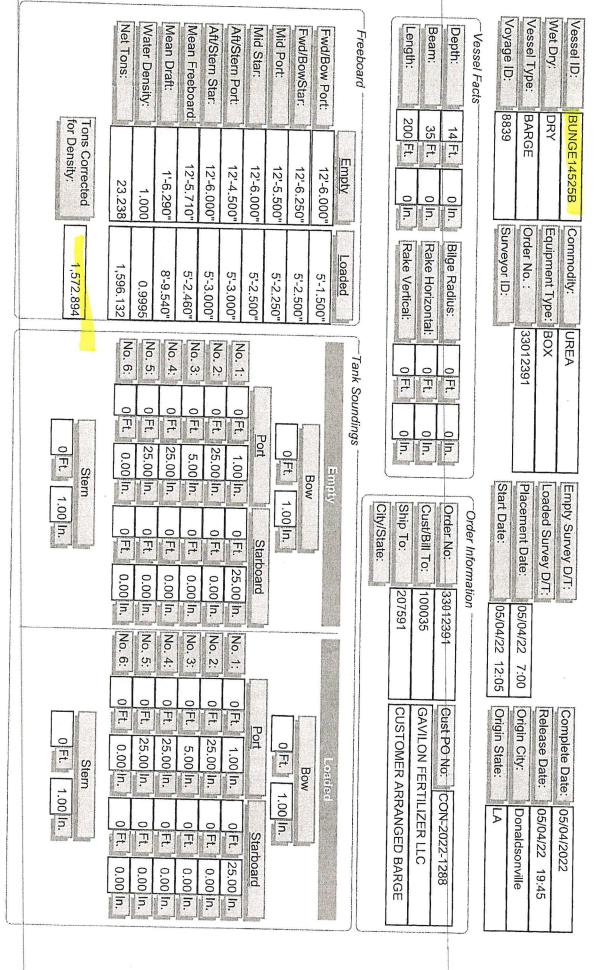
Published: 04/18/22 14:29:

Page 31



# BARGE SURVEY

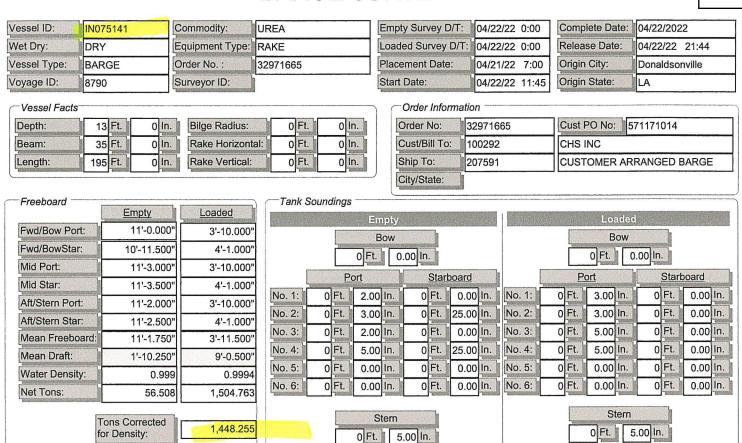
Published: 05/05/22 14:25:00



#### **BARGE SURVEY**

Published: 04/25/22

Item #3.



Barge Survey Published: 04/25/22 14:23:55

# **DUALIZER / GULF MARK**

	7	
1111		

23.540 \$2,012.35 67.370 \$2,516.74 79.070 PENDING PMT 62.600 \$6,646.26 PENDING PMT FOR MAY 2022	20,123.540 25,167.370 25,379.070 66,462.600 PENDING	01/2022 02/2022 03/2022 03/2022 04/2022 05/2022 06/2022 07/2022 08/2022 09/2022		01L 01L 01L 01L 01L 01L 01L	EQUALIZER, INC.  EQUALIZER, INC.	1128013 1129740 1136699	3/7/2022 3/21/2022 5/16/2022
\$4,017.76 \$3,193.65	40,177.560 31,936.470	11/2021		010	EQUALIZER, INC.	1123461	12/21/2021
\$2,975.58	29,755.850	10/2021		01L	EQUALIZER, INC.	1115189	11/18/2021
PAID @ \$0.10 PER BARREL	BARRELS OF CRUDE OIL	REPORTING MONTH	_	CRUDE OIL	Description	Reference	Date Received

FY 2021-2022 - TOTAL \$21,362.34

TARIFF
AMOUNT
REPORTING BARRELS OF PAID @ \$0.10
MONTH CRUDE OIL PER BARREL

03/2022 28,379.070 PENDING PMT

6/20/2022

Sent email to Mary Miller. Office Mgr for Equalizer, checking status on this payment.

Item #3.

# CITY OF PORT LAVACA PORT COMMISSION

#### MONTHLY TARIFF REPORT

	DATE:		2,12,2,1,444,444	04/30/202	22	
REPORTIN	G PERIOD:		APRIL (MONTH)			2022 (YEAR)
COMPANY	NAME:		EQ	UALIZER I	NC	
MAILING A	ADDRESS:			BOX 1545		
			(P. O	. Box Number or S	street)	
			WACO (City)		TX State)	76715 (Zip Code)
	Tons of Fertiliz	 ær	BA	RGE	(a)	0.65¢ per ton
				Product)	_	r r
66,462.60	Barrels of Crud	le Oil		DE OIL Product)	@ 0	.010¢ per barrel
	Sacks of Oyste	rs			@ 0	.10¢ per sack
the amount of with above rand I hereby certification adopted by the correct and co	fy that this report e City of Port Lava	is attacl	hed hereto repeted in complishmmission an	presenting ta ance with the d the inform	riff due in	ements of the tariforted hereby is true  ,
CO	MPTROLLER (Title)				MILLER d Name)  Mile Signature	ke (c)
Port Commission's I	Main Office Phone Number:	(361) 552-9793	3 Ext. 242 <u>rg</u>	arza@portlavaca.or	g Fax No	.: (361) 552-6062
Port Commission's	Main Mailing Address:	City of Port La	avaca Port Commissi	on 202 N. Virgi	inia St Po	rt Lavaca, TX 77979

TIGE OYSTER

					REPORTING		PAID @ \$0.30
Date Received	Reference	Description	OYSTERS	TONS	MONTH	SACKS OF OYSTERS	PER SACK
11/8/2021	NONF	PRESTIGE OYSTER	NONE		10/2021	0,000	0.00\$
		PRESTIGE OYSTER	NONE	_	11/2021	PENDING PMT FO	PENDING PMT FOR NOVEMBER 2021
1/21/2022	NONE	PRESTIGE OYSTER	NONE	/	12/2021	0.000	\$0.00
3/2/2022	NONE	PRESTIGE OYSTER	NONE	/	01/2022	0.000	\$0.00
3/7/2022	NONE	PRESTIGE OYSTER	NONE	/	02/2022	0.000	\$0.00
4/7/2022	NONE	PRESTIGE OYSTER	NONE	/	03/2022	0.000	\$0.00
5/9/2022	NONE	PRESTIGE OYSTER	NONE	/	04/2022	0.000	\$0.00
6/13/2022	NONE	PRESTIGE OYSTER	NONE	/	05/2022	0.000	\$0.00
**************************************		PRESTIGE OYSTER	NONE	/	06/2022	PENDING F	PENDING PMT FOR JUNE 2022
	***************************************	PRESTIGE OYSTER	NONE	/	07/2022	ория применя п	Навывания полительной применти полительной политель
		PRESTIGE OYSTER	NONE	/	08/2022	режения применения применения применения применения применения применения применения применения применения при	The state of the s
		PRESTIGE OYSTER	NONE	_	09/2022	n nerajus	ann stardary

FY 2021-2022 - TOTAL \$0.0

## CITY OF PORT LAVACA MONTHLY TARIFF REPORT

	DATE:		6/8/	2022	*		
REPORTIN	G PERIOD:	ma	(MONTH)		2022 (YEAR)		
COMPANY	NAME:	Pre	Stige Ou	sters,	Inc		
MAILING A	DDRESS:	- JD	BOX O. Box Nur	mber or Street)			
		_Ba	CUAP (City)	(State)	77518 (Zip Code)		
Tons	Tons of Fertili BARGE / RAIL	zer _	(Name of Product)	(	@ 0.65¢ per ton		
Tons	Barrels of Cru	de Oil	CRUDE OIL		0.10¢ per barrel		
Tons	Sacks of Oyste	rs _	OYSTERS (Name of Product)	(	a 0.30¢ per sack		
Tons	Barrels of Oys	ters _	OYSTERS (Name of Product)	<u>@</u>	0.90¢ per barrel		
Tons	Tons of Shrim	_	SHRIMP (Name of Product)		② \$8.00 per ton		
Subject to the tariff adopted by the City of Port Lavaca Port Commission are hereby reported by the above-named company during the period covered hereby and payment in the amount of \$\\$\\$\\$\ is attached hereto representing tariff due in accordance with above rate.  I hereby certify that this report is submitted in compliance with the requirements of the tariff adopted by the City of Port Lavaca Port Commission and the information reported hereby is true, correct and complete.							
WITNESS N	MY HAND this  (Title)	8th	day of July A	Printed Name) Authorized Signature	. 2022 ile		
Port Commission's Main Port Commission's Main	Office Phone Number: Mailing Address:	(361) 552-9793 Ext. City of Port Lavaca	D		o.: (361) 552-6062 ort Lavaca, TX 77979		

## CITY OF PORT LAVACA ACCOUNT AGING REPORT AS OF 6/17/22

ACCOUNT NO#	LAST PAY	ST	CURRENT	+1 MONTHS	+2 MONTHS	+3 MONTHS	+4 MONTHS	BALANCE
99-1303-01	6/6/2022							-
99-1415-00	6/13/2022	Α	6,051.67CR					6,051.67CR
99-1583-05	6/2/2022	Α	1,870.00					1,870.00
99-1733-02	6/21/2021	Α	579.99CR					579.99CR
99-1734-00	5/31/2022	Α						_
99-1745-00	4/6/2021	Α	1,485.00	1,485.00	1,485.00	1,350.00	13,500.00	19,305.00
99-1746-00	4/6/2021	Α	4,649.72	4,649.72	4,649.72	4,227.02	42,270.20	60,446.38
99-1783-00	6/6/2022	Α	,	,	•	,	,	, -
99-1800-01	6/1/2022	Α						_
99-1801-01	5/10/2022	Α	330.00					330.00
99-1810-00	5/27/2022	Α						_
99-1883-00	6/6/2022	Α	388.44CR					388.44CR
99-1893-00	6/13/2022	Α	280.55					280.55
99-1909-01	5/31/2022	Α	579.58CR					579.58CR
99-1913-02	6/10/2022	Α	373.333					-
99-1923-06	5/23/2022	A						_
99-1930-01	6/1/2022	A						_
99-1931-07	6/6/2022	A	400.00CR					400.00CR
99-1932-06	6/6/2022	A	400.00CR					400.00CR
99-1933-03	6/1/2022	A	200.00CR					200.00CR
99-1963-04	6/2/2022	A	200.0001					200.00CN
99-1973-06	6/3/2022	A	317.10CR					317.10CR
99-1983-09	6/15/2022	A	317.10CK					317.10CK
99-1993-04	6/15/2022							-
99-2003-04	5/26/2022	A						-
99-2013-09	5/27/2022	A A	291.06	291.06	291.06	264.60		- 1,137.78
99-2043-07	6/1/2022	A	291.00	291.00	291.00	204.00		1,137.76
99-2053-10	5/20/2022		332.20	E4.40				386.60
		A		54.40				
99-2063-09	5/10/2022	A	404.25					404.25
99-2093-07	6/7/2022	A						-
99-2103-07	6/8/2022	A						-
99-2153-04	6/6/2022	A						-
99-2193-07	6/13/2022	A						-
99-2213-04	6/1/2022	A	202.0660					-
99-2223-10	6/8/2022	A	292.96CR					292.96CR
99-2233-07	6/8/2022	A	254 72	254 72	20.40			-
99-2253-07	5/2/2022	A	251.79	251.79	38.49			542.07
99-2293-14	5/16/2022	A	251.79					251.79
99-2421-07	6/1/2022	A						-
99-2443-05	6/8/2022	A						-
99-2453-08	5/20/2022	A	279.30CR					279.30CR
99-2481-05	5/20/2022	A	321.09					321.09
99-2543-09	6/1/2022	Α						-
99-2589-05	4/22/2022	Α	258.72	258.72				517.44
099 TOTAL ACCOUN	TS: 44		1,237.13	6,990.69	6,464.27	5,841.62	55,770.20	76,303.91

NDOR NAME	ITEM #	G/L ACCOUNT	NAME	DESCRIPTION	CHECK #	AMOUNT
101258 ACE HARDWARE	I-164099	504 51000542.03	R & M- BU	ILDING: KEYS	60105	\$19.45
			VENDOR T	OTALS		\$19.45
103271 AMERICAN CONSTRUCTION	I-1714	504 51000533.14	CONTRACT	ED SERVICES: REPAIR TO INDOOR FAN	60107	\$710.00
			VENDOR T	OTALS		\$710.00
104071 ENTERPRISE FM TRUST	I-FBN4451449	504 51000544.55	R & M- VE	HICLE: PORT COMMISSION	60034	\$6.00
			VENDOR T	OTALS		\$6.00
101535 EDWARDS PLUMBING INC.	I-64954	504 51000542.03		ILDING: METER SERVICES	60035	\$145.00
101535 EDWARDS PLUMBING INC.	I-64971	504 51000542.03	R & M- BU	ILDING: BACK FLOW - LABOR	60125	\$435.00
			VENDOR T	OTALS		\$580.00
102882 FRONTIER SOUTHWEST INC.	I-18830907065/052022	504 51000536.02	TELEPHON	E: PHONE CHARGES MAY 2022	60129	\$101.00
			VENDOR T	OTALS		\$101.00
102645 GEXA ENERGY, LP	I-33062321-4	504 51000536.01	ELECTRICIT	Y: ELECTRICITY SERVICES APRIL 2022	60042	\$2,010.84
			AC/BAY LI	MITED		\$229.84
				LIMITED & AC/DAYROOM &HARBOR MASTER		\$52.15
						\$225.55
						\$262.24
						\$363.24
						\$50.44
			NL BOAT S			\$344.79
101535 EDWARDS PLUMBING INC.	I-64971 I-18830907065/052022	504 51000542.03 504 51000536.02	R & M- BU R & M- BU VENDOR T TELEPHON VENDOR T ELECTRICIT AC/BAY LII LIGHT/BAY SPIRETECH AC/EDWAI LIGHTS/DA SUB PANEI PL PLUMB NL MARIN	ILDING: METER SERVICES ILDING: BACK FLOW - LABOR  OTALS  E: PHONE CHARGES MAY 2022  OTALS  Y: ELECTRICITY SERVICES APRIL 2022  MITED  LIMITED & AC/DAYROOM &HARBOR MASTER  RD JONES & SOMETHING MORE LYROOM, HARBOR MASTER  L/EDWARD JONES  NG, G4S, & CONF. ROOM  A BUILDING FLOOD LIGHT	60125	\$145.0 \$435.0 \$580.0 \$101.0 \$2,010.8 \$229.8 \$52.5 \$225.9 \$363.3 \$278.5 \$50.4

VENDOR NAME	ITEM #	G/L ACCOUNT	NAME DESCRIPTION	CHECK #	AMOUNT
			HARBOR OF REFUGE HARBOR OF REFUGE FLOOD LIGHT CITY HARBOR		\$466.07 \$0.00
			VENDOR TOTALS		\$2,010.84
01-100526 GONZALES CONTRACTING	I-22-065	504 51000533.14	CONTRACTED SERVICES: GUN RANGE ROAD - GRAVEL	60130	\$4,500.00
			VENDOR TOTALS		\$4,500.00
01-101839 HARRISON,WALDROP	I-84605	504 51000532.01	AUDIT FEES: AUDIT FEES	60049	\$700.00
			VENDOR TOTALS		\$700.00
01-102016 MARVELOUS GARDENS INC.	I-7935	504 51000541.02	LANDSCAPING: INSTALLATION OF SPRINKLER	60144	\$375.00
			VENDOR TOTALS		\$375.00
01-100700 MCGREW, TERRI	I-TM-042022	504 51000523.03	CLEANING & JANITORIAL: CLEANING SUPPLIES	60147	\$600.00
			VENDOR TOTALS		\$600.00
01-101749 RICHARD A LEWIS	I-10904	504 51000542.03	R & M- BUILDING: PLUMBING REPAIRS TO NAUTICAL LANDING	60074	\$136.69
			VENDOR TOTALS		\$136.69
01-100335 PORT LAVACA, CITY OF	I-04/2022	504 51000536.03	WATER: WATER/SEWER APRIL 2022	60076	\$184.61
			VENDOR TOTALS		\$184.61
01-102309 REPUBLIC SERVICES #847	I-0847-001207883	504 51000533.14	CONTRACTED SERVICES: CONTAINER - PORT COMMISSION	60081	\$261.31
			VENDOR TOTALS		\$261.31

VENDOR NAME	ITEM #	G/L ACCOUNT	NAME DESCRIPTION	CHECK #	AMOUNT
01-100840 ROBERTS, ODEFEY, WITTE	I-1608-004M/49	504 51000532.07	LEGAL- REGULAR: PORT COMMISSION/SEPTEMBE	ER 2021 60159	\$3,423.00
			VENDOR TOTALS		\$3,423.00
01-102621 UNIFIRST HOLDINGS, INC.	I-815-0942299	504 51000523.03	CLEANING & JANITORIAL: CLEANING SUPPLIES	60168	\$49.57
01-102621 UNIFIRST HOLDINGS, INC.	I-815-0943708	504 51000523.03	CLEANING & JANITORIAL: CLEANING SUPPLIES	60168	\$75.43
01-102621 UNIFIRST HOLDINGS, INC.	I-815-0944394	504 51000523.03	CLEANING & JANITORIAL: CLEANING SUPPLIES	60168	\$52.57
01-102621 UNIFIRST HOLDINGS, INC.	I-815-0945092	504 51000523.03	CLEANING & JANITORIAL: CLEANING SUPPLIES	60168	\$185.02
			VENDOR TOTALS		\$362.59
				REPORT GRAND TOTAL:	\$13,970.49

TARGET:

66.67%

PAGE:

Page 42

REVENUE SUMMARY  USER & SERVICE CHARGES FINES & FORFEITURES OTHER REVENUE GRANT AND CONTRIBUTION R INTERGOVERNMENTAL REVENUE	ORIGINAL BUDGET 607,500 0 650 14,000,000	AMENDED BUDGET 607,500 0 50,650 14,000,000	ADJUSTMENT  0 0 0 0 0 0 0 0 0 0 0 0 0 0 0 0 0 0	CURRENT PERIOD  7,677.69 1,229.98 418.15 0.00 0.00	YEAR TO DATE ACTUAL 424,670.77 2,051.79 1,100.39 0.00		BUDEGT BALANCE 182,829.23 ( 2,051.79) 49,549.61 14,000,000.00	% OF BUDGET 69.90 0.00 2.17 0.00
USER & SERVICE CHARGES FINES & FORFEITURES OTHER REVENUE GRANT AND CONTRIBUTION R INTERGOVERNMENTAL REVENUE		607,500 0 50,650 14,000,000	( 50,000)	7,677.69 1,229.98 418.15 0.00 0.00	424,670.77 2,051.79 1,100.39 0.00 0.00		182,829.23 2,051.79) 49,549.61 14,000,000.00 0,00	69.90 0.00 2.17 0.00
TOTAL REVENUES	14,608,150	14,658,150 (	( 50,000)	9,325.82	427,822.95	0.00	14,230,327.05	2.92
EXPENDITURE SUMMARY								
TECHNOLOGY SERVICES CITY HARBOR HARBOR OF REFUGE SMITH HARBOR NAUTICAL LANDINGS MARINA OPERATIONS NON DEPARTMENTAL	1,500 27,000 36,000 51,000 15,000 14,730,507	1,500 27,000 71,893 51,000 15,000 14,730,507	( 35,893)	0.00 0.00 65,957.25 0.00 3,471.68 45,048.70 0.00	837.84 16,950.00 66,307.25 0.00 4,330.13 385,009.71 0.00	0.00 0.00 27,372.96 ( 0.00 5,048.34 0.00	662.16 10,050.00 ( 21,787.21) 51,000.00 10,669.87 14,340,448.95 0.00	55.86 62.78 130.31 0.00 28.87 2.65 0.00
TOTAL EXPENDITURES REVENUES OVER/(UNDER) EXPENDITURES	14,861,007 ( 252,857)	,861,007 14,896,900 ( 252,857) ( 238,750) (	( 35,893) ( 14,107)(	114,477.63 105,151.81)(	473,434.93 45,611.98)(	32,421.30 32,421.30)(	32,421.30 14,391,043.77 32,421.30) ( 160,716.72)	3.40 <b>3</b> 32.68

# RECAP: TO REMOVE LIVING SHORLINE GRANT

# RECALCULATED % OF BUDGET:

3 TOTAL EXPE	2 OPERATIONS	1 TOTAL REVENUE
EXPENDITURES PERCENTAGE	PERCENTAGE	NUE PERCENTAGE
56.40%	53.40%	65.00%

TOTAL REVENUES	INTERGOVERNMENTAL REVENUE 493.00.1 XFER IN- 1 TOTAL INTERGOVERNMENTAL	GRANT AND CONTRIBUTION R 481.00 CAPITAL 481.01 GENERAL 482.01 CAPITAL 482.02 GRANT RETOTAL GRANT AND CONTRI	OTHER REVENUE  451.01  455.01  459.10  459.11  459.12  459.71  459.90  459.90  MISCELL  459.92  TOTAL OTHER REVENUE	FINES & FORFEITURES 442.01 LATE TOTAL FINES & FORF	USER & SERVICE CHARGES 436.01 CITY HA 436.09 HOR - D 436.10 HOR - R 436.11 HOR - D 436.12 N L DOC 436.21 N L-DOC 436.21 N L-BL 436.23 N L -BL 436.23 N L -BL 436.24 SERVICE	
	L REVENUE XFER IN- FUND 001 ERNMENTAL REVENUE	CONTRIBUTIONS LAND OFFICE RE CONTRIBUTIONS VENUE	INTEREST INCOME OTHER FINANCING SOURCE 2018 C. O. PROCEEDS AUCTION PROCEEDS TML REIMBURSEMENTS WASHER-DRYER INCOME MISCELLANEOUS EQUITY BALANCE FORWARD_ VENUE	RES LATE PAYMENT PENALTIES_ FORFEITURES	HARGES CITY HARBOR-DOCK LEASE CITY HARBOR-DOCK RENTA HOR - DAILY DOCK RENTA HOR - DOCK LEASES TARIFFS N L DOCK RENT- TRANSIE N L-DOCK LEASE N L-BLDG LEASE N L -BLDG RENTAL SMITH HARBOR RENT ERVICE CHARGES	
	00	0 0 0 14,000,000 14,000,000	500 0 0 150 0 0 650	00	100,000 41,000 215,000 100,000 500 80,000 70,000 1,000 607,500	ORIGINAL BUDGET
	00	0 0 0 14,000,000	500 0 0 0 0 150 50,000 50,650	00	100,000 41,000 215,000 100,000 80,000 70,000 1,000 607,500	AMENDED BUDGET
10000	00	00000	0 0 0 0 0 0 0 0 0 0 0 0 0 0 0 0 0 0 0	00	0000000	BUDGET ADJUSTMENT
	0.00	0.00 0.00 0.00 0.00	346.90 0.00 0.00 0.00 0.00 71.25 0.00 0.00 418.15	1,229.98 1,229.98	0.00 800.00 0.00 0.00 6,646.26 0.00 231.43 0.00 0.00 0.00 7,677.69	CURRENT PERIOD
	0.00	0.00 0.00 0.00	822.14 0.00 0.00 0.00 0.00 0.00 278.25 0.00 0.00 1,100.39	2,051.79 2,051.79	55,389.12 3,400.00 11,456.16 185,752.08 54,477.37 0.00 52,646.54 48,674.50 75.00 12,800.00	YEAR TO DATE ACTUAL
,	0.00	0.00 0.00 0.00	000000000000000000000000000000000000000	0.00	0.000	TOTAL ENCUMBRANCE
	0.00	0.00 0.00 0.00 0.00 14,000,000.00	( 322.14) 0.00 0.00 0.00 0.00 0.00 ( 128.25) 50,000.00 49,549.61	( <u>2,051.79</u> ) ( <u>2,051.79</u> )	44,610.88 3,400.00) 29,543.84 29,247.92 45,522.63 500.00 27,353.46 21,325.50 925.00 (12,800.00)	BUDEGT BALANCE
2 92	0.00	0.00 0.00 0.00	164.43 0.00 0.00 0.00 185.50 0.00 0.00 2.17	0.00	55.39 0.00 27.94 86.40 54.48 0.00 65.81 7.50 0.00	% OF BUDGET

PAGE:

55.86	662.16	0.00	837.84	0.00	0	1,500	1,500	TOTAL TECHNOLOGY SERVICES
55.86 55.86	662.16 662.16	0.00	837.8 <u>4</u> 837.84	0.00	00	1,500 1,500	1,500 1,500	SERVICES 50070536.504 CABLE & INTERNET TOTAL SERVICES
% OF BUDGET	BUDEGT BALANCE	TOTAL	YEAR TO DATE ACTUAL	CURRENT	BUDGET	AMENDED	ORIGINAL BUDGET	DEPARTMENTAL EXPENDITURES
Page 44	PAGE:		(UNAUDITED)	CITY OF PORT LAVACA REVENUE AND EXPENDITURES REPORT (UNAUDITED) AS OF: MAY 31ST, 2022	CITY OF JE AND EXPEND AS OF:	REVEN		6. 3. 022 09:28 AM 50. Ite T & HARBORS FUND TE OGY SERVICES

DEPARTY	50 Item	ه #3.
MENTAL EXPENDITURES	T & HARBORS FUND	022 09:28 AM

PAGE:

SERVICES   SERVICES   CONTRACTED SERV-CITY H   25,000   25,000   0   0.00   16,950.00   0.00   8,050.00   67.80   50800533.20   R & M- INFRAS- CITY HAR   1,000   1,000   0   0.00   0	ORESTATEMENT TO THE PROPERTY OF THE PROPERTY O	ORIGINAL BUDGET	AMENDED BUDGET	BUDGET ADJUSTMENT	CURRENT PERIOD	YEAR TO DATE ACTUAL	TOTAL ENCUMBRANCE	BUDEGT BALANCE	% OF BUDGET
R & M- INFRAS- CITY HA 1,000 1,000 0 0.00 0.00 0.00 1,000.00 R & M- BLDG CITY HAR 1,000 1,000 0 0.00 0.00 0.00 0.00 0.00	VICES	25,000 25,000	25,000 25,000	00	0,00	16,950.00 16,950.00	0.00	8,050.00 8,050.00	67.80 67.80
27,000 27,000 0 0.00 16,950.00 0.00 10,050.00	TEN?	1,000 1,000 0 2,000	1,000 1,000 0 2,000	0000	0.00 0.00 0.00	0.00 0.00 0.00 0.00	0.00 0.00 0.00	1,000.00 1,000.00 0.00 2,000.00	0.00
		27,000	27,000	0	0.00	16,950.00	0.00	10,050.00	62.78

PAGE:

	TOTAL HARBOR OF REFUGE	MAINTENANCE 50820542.21 R & TOTAL MAINTENANCE	SERVICES 50820533.20 TOTAL SERVICES	
	OF REFUGE	R & M- INFRASTRUCTURE ENANCE	CONTRACTED SERV- HOR	
	36.000	11,000 11,000	25,000 25,000	ORIGINAL BUDGET
	71,893	11,000 11,000	60,893 60,893	AMENDED BUDGET
	( 35,893)	00	( <u>35,893)</u> (35,893)	BUDGET ADJUSTMENT
	65,957.25	0.00	65,957.25 65,957.25	CURRENT PERIOD
	66,307.25	0.00	66,307.25 66,307.25	YEAR TO DATE ACTUAL
	27,372.96 (	0.00	27,372.96 (	TOTAL ENCUMBRANCE
	( 21,787.21) 130.31	11,000.00 11,000.00	( <u>32,787.21</u> ) <u>153.84</u> ( <u>32,787.21</u> ) 153.84	BALANCE
	130.31	0.00	) <u>153.84</u> ) 153.84	% OF BUDGET

6- 32 02:28 AM

50. te T & HARBORS FUND
SM ARBOR
DEPARTMENTAL EXPENDITURES

# CITY OF PORT LAVACA REVENUE AND EXPENDITURES REPORT (UNAUDITED) AS OF: MAY 31ST, 2022

	ORIGINAL BUDGET	AMENDED BUDGET	BUDGET ADJUSTMENT	CURRENT	YEAR TO DATE ACTUAL	TOTAL	BUDEGT	% OF BUDGET
SERVICES 50840533.20 CONTRACTED SERV- SMITH TOTAL SERVICES	50,000 50,000	50,000 50,000	00	0.00	0.00	0.00	50,000.00 50,000.00	0.00
MAINTENANCE 50840542.21 R & M- INFRAS- SMITH H_ TOTAL MAINTENANCE	1,000	1,000 1,000	0	0.00	0.00	0.00	1,000.00 1,000.00	0.00
TOTAL SMITH HARBOR	51,000	51,000	0	0.00	0.00	0.00	51,000.00	0.00

PAGE:

# CITY OF PORT LAVACA REVENUE AND EXPENDITURES REPORT (UNAUDITED) AS OF: MAY 31ST, 2022

50860542.25       R & M-BUILD (NAUTICAL 1,000 1,000 0 0.00 50860543.26       R & M- INFRAS- NL MARI 1,000 1,000 0 0.00 0.00 0.00 0.00 0.00	SERVICES   CONTRACTED SERV- NL MA.
--	------------------------------------

PAGE:

50 E T & HARBORS FUND
ONS
DEPARTMENTAL EXPENDITURES

ORIGINAL BUDGET

AMENDED BUDGET

BUDGET ADJUSTMENT

CURRENT PERIOD

YEAR TO DATE ACTUAL

TOTAL ENCUMBRANCE

BUDEGT BALANCE

% OF BUDGET

თ

022 09:28 AM

Item #3.

CITY OF PORT LAVACA
REVENUE AND EXPENDITURES REPORT (UNAUDITED)
AS OF: MAY 31ST, 2022

MAINTENANCE 51000541.02 51000542.03 51000542.21 51000542.25 51000543.04 51000543.26 51000544.50 51000544.50	SERVICES 51000531.01 51000532.01 51000532.06 51000532.07 51000535.01 51000535.01 51000535.01 51000536.01 51000536.02 51000536.02 51000536.03 51000536.07 TOTAL SERVICES	MATERIALS & SUPPL 51000521.01 O 51000523.03 C 51000524.19 C 51000525.01 F 51000526.01 G 51000528.03 N 51000529.11 L TOTAL MATERIALS	PERSONNEL SERVICES 51000511.01 SA 51000511.06 SA 51000511.07 SA 51000512.05 EM 51000512.10 EM 51000512.10 GR 51000512.30 WO 51000512.31 UN 51000512.40 SA
LANDSCAPING  R & M- BUILDING  R & M- INFRAST. (HARBO  R & M- BUILD (NAUTICAL  R & M IMPROVEMENT OTB  R & M- IMPROVEMENTS (  R & M- BUILD (CITY HAR  R & M- FURNITURE & EQU  R & M- VEHICLES & TRAI	TRAVEL & TRAINING DUES, SUBSCR., & PUBLI AUDIT FEES HEALTH & FITNESS LEGAL- REGULAR CONTRACTED SERVICES GENERAL LIABILITY INSU WINDSTORM INS FLOOD INS FLOOD INS ELECTRICITY TELEPHONE WATER CABLE & INTERNET	SUPPLIES  OFFICE  CLEANING & JANITORIAL  COVID-19 EXPENDITURES  FUEL  GENERAL SAFETY & TOOLS  NON-CAPITALIZED ASSETS  LIGHTING & DECORATION  RIALS & SUPPLIES	ICES SALARIES & WAGES SALARIES & WAGES-TEMP SALARIES & WAGES-OVERT EMPLOYER-SOCIAL SECURI EMPLOYER-T.M.R.S. GROUP H/D INS PREMIUMS WORKER'S COMPENSATION UNEMPLOYMENT INSURANCE SAFETY PAY NEL SERVICES
15,000 0 11,000 2,500 1,000 6,000	500 3,000 5,000 4,292 3,000 1,500 25,000 3,300 3,300	1,200 3,500 1,000 1,000 300 2,000	74,703 0 4,514 4,460 10,946 1,800 0 500 96,923
15,000 0 11,000 2,500 1,000 6,000	5,000 5,000 4,292 3,000 1,500 25,000 3,300 3,300 72,292	1,200 3,500 1,000 1,000 2,000 8,000	74,703 0 4,514 4,460 10,946 1,800 0 500 96,923
00000000	00000000000	0000000	00000000
375.00 736.14 0.00 0.00 0.00 0.00 0.00 0.00	0.00 0.00 700.00 3,423.00 5,471.31 0.00 0.00 0.00 2,010.84 101.00 184.61 0.00 11,890.76	9.98 962.59 0.00 0.00 0.00 0.00 0.00 972.57	5,648.80 0.00 0.00 411.76 0.00 0.00 0.00 0.00 6,060.56
1,095.00 1,735.05 0.00 126.99 0.00 0.00 0.00 5,442.00 33.29	0.00 159.95 3,435.00 0.00 23,572.69 20,133.24 2,850.64 0.00 1,564.00 1,564.00 1,564.00 1,636.52 1,636.52 0.00 69,456.83	239.93 6,734.51 0.00 0.00 469.85 0.00 0.00 7,444.29	48,261.68 0.00 3,556.42 2,795.95 5,898.99 1,371.86 0.00 61,884.90
00000000	000000000000000000000000000000000000000	0.0000000000000000000000000000000000000	000000000000000000000000000000000000000
13,905.00 1,735.05) 0.00 10,873.01 2,500.00 1,000.00 558.00 466.71	500.00 540.05 435.00) 18,572.69) 3,806.76 1,441.36 3,000.00 64.00) 10,045.55 909.66 1,663.48 0.00 2,835.17	960.07 3,234.51) 0.00 1,000.00 169.85) 0.00 2,000.00 555.71	26,441.32 0.00 0.00 957.58 1,664.05 5,047.01 428.14 0.00 500.00 35,038.10
7.30 0.00 0.00 0.00 0.00 0.00 0.00 6.66	0.00 22.85 114.50 471.45 84.14 66.42 0.00 104.27 59.82 54.52 49.59 96.08	19.99 192.41 0.00 0.00 156.62 0.00 0.00 93.05	64.60 0.00 0.00 78.79 62.69 53.89 76.21 0.00 63.85

PAGE:

Item #3.

022 09:28 AM

PAGE:

Page 50

	TOTAL OPERATIONS	CAPITAL EXPENDITURES 51000561.02 CE- 51000562.03 CE- 51000563.05 CE- TOTAL CAPITAL EXPE	SUNDRY 51000552.02 51000552.03 51000552.15 51000552.25 51000553.01 51000553.05 51000553.60 51000553.65 51000554.81 51000554.81 51000554.81	51000544.65 R & 51000544.75 DRE TOTAL MAINTENANCE	50 te T & HAR OP ONS DEPARTMENTAL E
		TURES  CE- LAND & IMPROVEMENT  CE- BUILDING & IMPROV  CE- INFRASTRUCTURE  EXPENDITURES	PRI & INT EXPENSE BOND ISSUANCE COST- AM DEBT SERVICE- PRINCIP DEBT SERVICE- INTEREST XFER OUT- FD 310- '08 XFER OUT- FD 322- 201 XFER OUT- FD 165 HAZAR XFER OUT- FD 210 EDA G XFER OUT- FD 220 DEPRECIATION EXPENSE BAD DEBT EXPENSE	R & M- MACHINERY & EQU DREDGING NANCE	HARBORS FUND L EXPENDITURES
REC	14,730,507	0 0 14,217,000 14,217,000	123,395 134,326 0 0 0 0 0 0 0 0 0 0 0 0	200 0 36,200	ORIGINAL BUDGET
AP: TO REN	14,730,507	0 0 14,217,000 14,217,000	123,395 134,326 0 0 0 130,092	200 0 36,200	AMENDED BUDGET
RECAP: TO REMOVE LIVING SHORLI	0	000	0000000000	000	BUDGET
SHORLINE GRANT	45,048.70	0.00 0.00 0.00	0.00 0.00 0.00 0.00 3,530.92 11,193.83 0.00 0.00 0.00 0.00 0.00 0.00 0.00	0.00 0.00 1,117.14	CURRENT
RANT	385,009.71	0.00 36,740.00 0.00 36,740.00	0.00 0.00 0.00 0.00 28,247.36 82,263.36 89,550.64 0.00 0.00 0.00 0.00 0.00	0.00 990.00 9,422.33	TA YEAR TO DATE ACTUAL
	5,048.34	0.00 0.00 5,048.34 5,048.34	0.0000000000000000000000000000000000000	0.00	TARGET: 66.67%  TOTAL ENCUMBRANCE
	14,340,448.95	0.00 ( 36,740.00) 14,211,951.66 14,175,211.66	0.00 0.00 0.00 0.00 14,123.64 41,775.36 0.00 0.00 0.00 0.00 0.00 0.00 0.00 0	200.00 ( 990.00) 26,777.67	7% BUDEGT BALANCE
	2.65	0.00 0.00 0.04 0.29	0.00 0.00 0.00 0.00 66.67 66.67 0.00 0.00	0.00 0.00 26.03	% OF Pag

RECALCULATED % OF BUDGET:

1 TOTAL OPERATIONS PERCENTAGE

53.40%

PAGE:

	ORIGINAL BUDGET	AMENDED BUDGET	BUDGET ADJUSTMENT	CURRENT PERIOD	YEAR TO DATE ACTUAL	TOTAL	BUDEGT BALANCE	% OF BUDGET
PERSONNEL SERVICES								
59800512.03 GROUP H/D INS CLAIMS 59800512.05 EMPLOYER- SOCIAL SECUR	Ж 0	00	00	0.00	0.0	0.00	0.00	0. 0. 00
	0	0	0	0.00	0.00	0.00	0.00	0.00
	0	0	0	0.00	0.00	0.00	0,00	0.00
TOTAL PERSONNEL SERVICES	0	0	0	0.00	0.00	0.00	0.00	0.00
SUNDRY 59800551.203 GROUP H/D INS CLAIMS	0	0	0	0.00	0.00	0.00	0.00	0.00
🏋	0	0	0	0.00	0.00	0.00	0.00	0.00
TOTAL NON DEPARTMENTAL	0	0	0	0.00	0.00	0.00	0.00	0.00
TOTAL EXPENDITURES	14,861,007 14,896,900 (	14,896,900	( 35,893)	114,477.63	473,434.93	32,421.30	32,421.30 14,391,043.77	0.00
REVENUES OVER/ (UNDER) EXPENDITURES	( 252,857) ( 238,750) (	238,750)	( 14,107)(	105,151.81)(	45,611.98)(		32,421.30) ( 160,716.72)	32.68
*** END OF REPORT ***								

6-09-2022 09:18 AM

CITY OF PORT LAVACA

BALANCE SHEET - UNAUDITED

AS OF: MAY 31ST, 2022

PAGE:

504-PORT & HARBORS FUND

ACCOUNT#

TITLE

ASSETS =====

> 45,292.75 111.21 CLAIM ON CONS CASH 112.11.6001 INVESTMENTS-LOGIC ALLOWANCE FOR UNCOLLECT ( 14,575.43) 113.22 113.24 UNAPPLIED CREDITS 4,375.02) PTC ACCTS RECEIVABLE (UB 113.27 87,225.33 116.01.0001 PREPAID INSURANCE 6,469.59 151.01.1000 LAND 1,919,338.57 152.01.1000 BUILDINGS 1,313,990.38 152.02.2000 ACCUM DEPRECIATION-BUIL ( 820,911.24) IMPROVEMENTS OTHER THAN 2,050,980.24 153.01.1000 153.02.2000 ACCUM DEPR-IMPR OTHER T ( 1,665,930.54) 154.01.1000 MACHINERY & EQUIPMENT 43,140.00 154.02.2000 ACCUM DEPR-MACHINERY & ( 28,264.48) 155.01.1000 CONSTRUCTION IN PROGRESS 57,151.00 7,996,420.23 156.01.1000 INFRASTRUCTURE 156.02.2000 ACCUM DEPREC .- INFRASTR ( 2,663,670.65)

45,282.75 + 503,788.49 +

002

549,071.24 \*

 $0 \cdot C$ 

Item #3.

8,826,069.22

TOTAL ASSETS

8,826,069.22

LIABILITIES

CUSTOMER DEPOSIT	100.00
TMRS- PAYABLE	282.44
HEALTH INSURANCE	266.22
MCA (	4.35)
ACCRUED VACATION	4,885.92
BOND PREMIUM (SERIES '18	89,660.89
BONDS PAYABLE-CURRENT	175,000.00
BONDS PAYABLE NON-CURREN	1,925,000.00
	MRS- PAYABLE EALTH INSURANCE MCA ( CCRUED VACATION OND PREMIUM (SERIES '18 ONDS PAYABLE-CURRENT

2,195,191.12

TOTAL LIABILITIES

2,195,191.12

FUND EQUITY/BALANCE

165,709.89) 320.07 ENCUMBRANCES 320.08 RESERVE FOR ENCUMBRANCES 165,709.89 320.09 PRIOR YEAR ENCUMBRANCE 126,662.52

6-09-2022 09:18 AM

CITY OF PORT LAVACA

PAGE: 2

BALANCE SHEET - UNAUDITED AS OF: MAY 31ST, 2022

504-PORT & HARBORS FUND

ACCOUNT# TITLE

PRIOR YEAR RESERV/ENC ( 126,662.52) FUND BALANCE COMMITTED 90,552.00 320.10 320.60

320.65 NET INVEST. IN CAPITAL A 3,393,536.00 FUND BALANCE UNRESV 3,192,402.08 320.98

> TOTAL FUND EQUITY/BALANCE 6,676,490.08

TOTAL REVENUES 427,822.95 TOTAL EXPENSES 473,434.93

EXCESS REVENUES OVER EXPENDITURES ( 45,611.98)

TOTAL LIABILITIES & FUND EQUITY/BALANCE

8,826,069.22

Page 53

Item #3.

## **Port Commission Snapshot**

		March		April		May		FYTD
City Harbor								
Revenue	\$	13,847.28	\$	6,923.64	\$	320.00	\$	55,709.12
Expenses	\$	19,027.47	\$	2,109.01	\$	1,850.23	\$	33,340.07
Gain / (Loss)	\$	(5,180.19)	\$	4,814.63	\$	(1,530.23)	\$	22,369.05
Harbor of Refuge								
Revenue	\$	70,551.75	\$	28,613.73	\$	8,003.96	\$	256,201.01
Expenses	\$	9,882.36	\$	10,025.40	\$	74,809.24	\$	143,918.05
Expenses	Y	3,002.30	Y	10,023.40	Ą	74,003.24	Ą	143,510.03
Gain / (Loss)	\$	60,669.39	\$	18,588.33	\$	(66,805.28)	\$	112,282.96
								,
Nautical Landings								
Revenue	\$	24,984.30	\$	13,038.68	\$	624.96	\$	102,230.68
Expenses	\$	20,465.01	\$	15,361.78	\$	15,955.21	\$	83,211.68
Gain / (Loss)	\$	4,519.29	\$	(2,323.10)	\$	(15,330.25)	\$	19,019.00
Smith Harbor								
Revenue	\$	3,200.00	\$	1,630.00	\$	30.00	\$	12,860.00
Expenses	\$	433.63	\$	440.22	\$	386.20	\$	3,421.13
Gain / (Loss)	\$	2,766.37	\$	1,189.78	\$	(356.20)	\$	9,438.87
Total Gain / (Loss)	\$	62,774.86	\$	22,269.64	\$	(84,021.96)	\$	163,109.88

<sup>\*</sup> This report does not conform to GAAP and is unaudited.

## **Cash Profit and Loss Statement**

		March		April		May		FYTD
City Harbor								
Dock Lease	\$	13,847.28	\$	6,923.64	\$	_	\$	55,389.12
Oyster Tarrifs	\$		\$	-	\$	_	\$	-
Late Payment Penalties	\$	-	\$	_	\$	320.00	\$	320.00
, , , , , , , , , , , , , , , , , , , ,			,			525155	Τ.	0_0.00
Total City Harbor	\$	13,847.28	\$	6,923.64	\$	320.00	\$	55,709.12
Harbor of Refuge								
Tarrifs								
Oil	\$	4,529.09	\$	-	\$	6,646.26	\$	21,362.34
Fertilizer	\$	17,426.64	\$	3,060.08	\$	-	\$	33,115.03
Oyster	\$		\$	-	\$	_	\$	-
Rentals			τ.		7		~	
Daily Dock Rental	\$	200.00	\$	-	\$	800.00	\$	3,400.00
Dock Rentals	\$	2,864.04	\$	1,432.02	\$	-	\$	11,456.16
Dock Leases	\$	45,531.98	\$	23,563.93	\$	_	\$	185,752.08
Late Payment Penalties	\$	-3,331.30	\$	557.70	\$	557.70	\$	1,115.40
Late I dyment I charties	Y		Y	337.70	Y	337.70	Ų	1,113.40
Total Harbor of Refuge	\$	70,551.75	\$	28,613.73	\$	8,003.96	\$	256,201.01
Nautical Landings								
Dock Rent	\$	-	\$	-	\$	-	\$	_
Dock Lease	\$	12,874.30	\$	6,559.57	\$	231.43	\$	52,646.54
Building Lease	\$	12,050.00	\$	6,245.00	\$	-	\$	48,674.50
Building Rentals	\$	-	\$	-	\$	_	\$	75.00
Washer-Dryer	\$	60.00	\$	_	\$	71.25	\$	278.25
Miscellaneous	\$	-	\$	_	\$	-	\$	270.23
Late Payment Penalties	Y		\$	234.11	\$	322.28	\$	556.39
			т.		т.	VV	т.	
Total Nautical Landings	\$	24,984.30	\$	13,038.68	\$	624.96	\$	102,230.68
Smith Harbor								
Rent	\$	3,200.00	\$	1,600.00	ć		\$	12,800.00
Late Payment Penalties	Ą	3,200.00	\$	30.00	\$ \$	30.00	\$ \$	
Late Payment Penalties			Ş	30.00	Ş	50.00	Ş	60.00
Total Smith Harbor	\$	3,200.00	\$	1,630.00	\$	30.00	\$	12,860.00
Interest Income	\$	118.55	\$	195.52	\$	346.90	\$	822.14
Total Income	\$	112,701.88	\$	50,401.57	\$	9,325.82	\$	427,822.95

<sup>\*</sup> This report does not conform to GAAP and is unaudited.

## **Cash Profit and Loss Statement**

		March		April		May		FYTD
City Harbor								
Overhead Allocation	\$	2,077.47	\$	2,109.01	\$	1,850.23	\$	16,390.07
R&M Building	\$	-	\$	=	\$	-	\$	=
Contracted Services	\$	16,950.00	\$	=	\$	=	\$	16,950.00
Total City Harbor	\$	19,027.47	\$	2,109.01	\$	1,850.23	\$	33,340.07
Harbor of Refuge								
Overhead Allocation	\$	9,420.00	\$	9,563.04	\$	8,389.63	\$	74,318.68
Electricity	\$	462.36	\$	462.36	\$	462.36	\$	
R&M Infrastructure	\$	402.30	\$	402.30	\$	402.30	۶ \$	3,292.12
Contracted Services	۶ \$	-	۶ \$	-	\$ \$	- 65,957.25	\$	- 66,307.25
Contracted Services	Ş	-	Ş	-	Þ	05,957.25	Þ	00,307.25
Total Harbor of Refuge	\$	9,882.36	\$	10,025.40	\$	74,809.24	\$	143,918.05
Nautical Landings								
Overhead Allocation	\$	3,485.67	\$	3,538.60	\$	3,104.40	\$	27,500.04
Cable & Internet	\$	236.88	\$	118.44	\$	_	\$	837.84
R&M Building	\$	=	\$	1,144.44	\$	4,207.82	\$	5,666.19
R&M Infrastructure	\$	-	\$	525.98	\$	· -	\$	525.98
R&M Furniture & Equip	\$	-	\$	5,442.00	\$	-	\$	5,442.00
Cleaning & Janitorial	\$	942.43	\$	838.46	\$	962.59	\$	6,734.51
Lighting & Decoration	\$	-	\$	-	\$	-	\$	-
Contracted Services	\$	12,563.21	\$	-	\$	5,471.31	\$	19,456.93
Windstorm Insurance	\$	-	\$	-	\$	-	\$	-
Flood Insurance	\$	-	\$	1,564.00	\$	-	\$	1,564.00
Electricity	\$	1,892.04	\$	2,049.70	\$	1,548.48	\$	11,662.33
Telephone	\$	291.56	\$	140.16	\$	101.00	\$	1,090.34
Water	\$	333.22	\$	-	\$	184.61	\$	1,636.52
Landscaping	\$	720.00	\$	_	\$	375.00	\$	1,095.00
R&M Improvement OTB	\$	-	\$	=	\$	=	\$	-
•	•							
<b>Total Nautical Landings</b>	\$	20,465.01	\$	15,361.78	\$	15,955.21	\$	83,211.68
Smith Harbor								
Overhead Allocation	\$	433.63	\$	440.22	\$	386.20	\$	3,421.13
Contracted Services	\$	-	\$	-	\$	-	\$	-
contracted oct vices	7		7		7		7	
Total Smith Harbor	\$	433.63	\$	440.22	\$	386.20	\$	3,421.13
Total Expenses	\$	49,808.47	\$	27,936.41	\$	93,000.88	\$	263,890.93
Operating Cash Flow	\$	62,893.41	\$	22,465.16	\$	(83,675.06)	\$	163,932.02

CE - Buildings	\$ 9,185.00	\$ -	\$ -	\$ 36,740.00
CE - Infrastructure	\$ 	\$ _	\$ -	\$ -
Dredging		\$ 14,737.50		\$ 990.00
Transfer Out Fund 310	\$ 10,282.92	\$ 10,282.92	\$ 10,282.92	\$ 82,263.36
Transfer Out Fund 322	\$ 11,193.83	\$ 11,193.83	\$ 11,193.83	\$ 89,550.64
Net Cash Flow	\$ 32,231.66	\$ (13,749.09)	\$ (105,151.81)	\$ (45,611.98)

<sup>\*</sup> This report does not conform to GAAP and is unaudited.

Page 58

Item #3.

# **Enaing Cash Assets Fund 210 Port Projects Ending Cash** Debt Service Funds (310 & 322) Inventments Logic As of 03/31/2022 444,740.34 (162,700.00)503,268.07 107,119.36 (2,947.09)As of 04/30/2022 (162,700.00)472,724.79 503,441.59 113,453.54 18,529.66 As of 05/31/2022 (162,700.00) \*1 503,788.49 426.397.01 40,015.77 45,292.75

Cash, Encumbrances, Budgeted CIP, & Bond Payments

<b>Total Ending Cash Assets</b>	เร		ş	444,740.34	S	472,724.79	\$	426,397.01
<b>Current Encumbrances</b>			Ord	Ordered	Received	ived	Out	Outstanding
PO# Task Order	ler <u>Contractor</u>	Project Description						
01-10444	J & S Contractors, Inc	Low Docks	<b>ب</b>	204,641.91	\$	199,593.57	s	5,048.34
01-10511	Civilcorp, LLC	Aerial Photography	\$	2,438.62	\$	1,219.31	s	1,219.31
01-10530 #22	Victoria Engineering	Harbor of Refuge Restoration	Ş	25,000.00	\$	6,235.60	s	18,764.40
01-10755	<b>CRG TX Environment</b>	Soil Samples	\$	3,800.00			Ş	3,800.00
01-10787	Lester Contracting	<b>HOR Voluntary Restoration Cover</b>	Ş	35,892.50	\$	32,303.25	δ.	3,589.25
					Total		\$	32,421.30
<b>Budgeted Capital Improvement Projects</b>	vement Projects							
1 Texas Parks & Wildlife Match	ildlife Match						\$	167,000.00
2 Master Plan							Ş	50,000.00
					Total	_	\$	217,000.00
Remaining Bond Payments 1 FY 21/22 Remaining Bond Payments	nts ing Bond Payments						\$	85,907.00
					Total	_	\$	85,907.00

<sup>\*1</sup> This amount represents the negative fund balance in Fund 210 to be reimbursed by Fund 504. This amount includes Engineering for Breakwater for \$40,000 with \$10,000 already paid, and CDBG- MIT application of \$30,400 that has been fully paid. We are still pending reimbursement of \$120,000 for the EDA Grant which will significintly reduce the negative fund balance in Fund 210.

<sup>\*</sup> This report does not conform to GAAP and is unaudited.

## **COMMUNICATION**

SUBJECT: ACTION ITEM - RECEIVE HARBOR MASTER'S OPERATIONS, PROMOTION/DEVELOPMENT ACTIVITY REPORT

\_\_\_\_\_

## **INFORMATION:**

a) City Harborb) Nautical Landings Buildingc) Nautical Landings Marinad) Smith Harbore) Harbor of Refuge

### **AGENDA**

## A) City Harbor

1) Coastal Bend Demolition started demoing old freezer plant slab May 31 2022.

### **B) Nautical Landings Building**

1) Brown & Root has submitted a bid to make electrical upgrades and wood repairs to building.

## C) Nautical Landings Marina

- 1) Dominic Diodato sailboat sold at auction May 28 2022.
- 2) Matt Estes City Attorney awaiting probate.
- 3) Abandon boat, found owner city attorney in process of filing.
- 4) Horizon Environmental has been onsite 2 times since last PC meeting.

### D) Smith Harbor

1) Dredge spoils waiting for it to dry out before moving.

### E) Harbor of Refuge

- 1) Will need council approval before cleaning up trash on track 16.
- 2) Alcoa commenced hauling mulch June 14 2022.
- 3) Met with the TCEQ May 26 2022.