

CITY WORK SESSION COUNCIL AGENDA

Monday, July 10, 2023 at 6:30 PM

Council Chambers

1. CALL TO ORDER

2. PLANNING & DEVELOPMENT COMMITTEE REPORT

- <u>A.</u> **Case # R23-006** Syed F Hussian filed an application to rezone 1.417+/- acres located on 207 Walton Street Map/Parcel # LG060156, Walton County, Georgia. The property owner is Fouad Sher Badshah. The current zoning is R16. The requested zoning is RM-6 for the development of residential apartments.
- B. Updates / Reports

3. FINANCE / HUMAN RESOURCES COMMITTEE REPORT

- A. 2023 Millage Rate Resolution
- B. Updates / Reports

4. PUBLIC SAFETY COMMITTEE REPORT

- A. Purchase Three (3) Ford Pursuit Vehicles and Equipment One (1) totaling \$49,847.18 from Walton County Splost 2019 and two (2) totaling \$99,694.36 from general fund.
- B. Addition of School Zone and Speed Reduction Baker Carter Drive to Speed Detection Permit
- C. Updates / Reports

5. PUBLIC UTILITIES / TRANSPORTATION COMMITTEE REPORT

A. Updates / Reports

6. PUBLIC WORKS / FACILITIES COMMITTEE REPORT

A. Updates / Reports

7. ECONOMIC DEVELOPMENT COMMITTEE REPORT

A. Updates / Reports

8. CITY MANAGER'S REPORT

- A. LDA Vacancy
- B. Updates / Reports

9. CITY ATTORNEY'S UPDATES / REPORTS

- A. Donation Bin Ordinance
- B. Engagement Preston & Malcom, PC
- C. Updates / Reports

10. ITEMS FOR THURSDAY NIGHT

- A. Audit Presentation Ken Neil, McNair, McLemore, Middlebrooks & Co
- B. 06-08-2023 Council Meeting Minutes
- C. 06-15-2023 Called Council Meeting Minutes
- D. June Financial Report

11. ADJOURNMENT

*Denotes Non-Budgeted Items subject to Reserve Funds

The Mayor and Council may choose to go into executive session as needed in compliance with Georgia Law.

The City of Loganville reserves the right to make changes to the agenda as necessary. Any additions and/or corrections to the agenda will be posted immediately at City Hall.



CITY OF LOGANVILLE Section 2, Item A. **Department of Planning & Develo** P.O. Box 39 • 4303 Lawrenceville Road Loganville, GA 30052 770.466.2633 • 770.466.3240 • Fax 770.554.5556 planninge loganille-ga.gov

Date: <u>5/2/23</u>

Application # R 23-006

REQUEST FOR ZONING MAP AMENDMENT

A PETITION TO AMMEND THE OFFICIAL ZONING MAP OF THE CITY OF LOGANVILLE, GEORGIA

APPLICANT INFORMATION	PROPERTY OWNER INFORMATION*
NAME: SYED F HUSSAIN ADDRESS: 2793 LORAL PINES DR CITY: LAWRENCEVILLE STATE: GA Zip: 30044 PHONE: 470-269-0587	NAME:FOUADSHERBADSHAHADDRESS:685PPESSING DRCITY:ALPHARETTASTATE:GAZip:BOOGHPHONE:470-505-5767(*attach additional pages if necessary to list all owners)
Applicant is: Property Owner Contract Purchase	r Agent Attorney
CONTACT PERSON: <u>54ED</u> F. HUSSAN EMAIL: <u>5FAYYAZH@YAH@.com</u>	PHONE:470-269-0587 FAX:
PROPERTY IN	NFORMATION
MAP & PARCEL # LG060156 PRESENT ZONING ADDRESS: 207 WALTON ST PROPOSED DEVELOPMENT: RESIDENT; You must attach: Application Fee Letter of Intent Legal Description Plan Names/Address	COUNTY: Walton ACREAGE: 1.417 AL APARTMENTS
Pre-Application Conference Date:	DATE: FEE PAID: <u>\$500.00</u>
CHECK # RECEIPT # TAKEN BY: DATE OF LEGA	L NOTICE : NEWSPAPER: <u>THE WALTON TRIBUNE</u>
PLANNING COMMISSION RECOMMENDATION: Appro	ove Approve w/conditions Deny No Recommendation
Commission Chairman:	DATE:
CITY COUNCIL ACTION: Approved Approved w/o Referred Back to Planning Cou	
Mayor City Clerk	Date

Application # R_{23-006}

5/1/23

Applicant's Certification

The undersigned hereby certifies that they are authorized by the property owner(s) to make this application and that all information contained herein is complete and accurate, to the best of their knowledge.

Applicant's Signature

HUSSAIN

.......

Print Name and Title

54 ___ day of ______ 2023 Sworn to and subscribed before me this WENDI ORDONEZ (Seal) NOTARY PUBLIC **Gwinnett County** Signature of Notary Public State of Georgia My Comm. Expires May 2, 2025

Property Owner's Certification (complete a separate form for each owner)

The undersigned hereby certifies that they are: (check all that apply)

- a) _____ the owner of record of property contained in this application, and/or
- b) _____ the Chief Executive of a corporation or other business entity with ownership interest in the property and is duly authorized to make this application, and

that all information contained in this application is complete and accurate to the best of their knowledge. $\propto 0$

the	04-30-2023
Owner's Signature	Date
FOUAD SHER	BADSHAH
Print Name and Title	
Sworn to and subscribed before me this 30 day of	April, 20 93.
(Seal)	Avan
State of the second state	Signature of Notary Public
	Page 2 of 4

Application # R 23-006

<u>SYED</u> HussArN Print Name

DISCLOSURE OF CAMPAIGN CONTRIBUTIONS

The undersigned, making application for rezoning with the City of Loganville, Georgia, have complied with the Official Code of Georgia, Section 36-67A-1, et. seq., Conflict of Interest in Zoning Actions, and has submitted or attached the required information as requested below.

5/1/23

Applicant's Signature

Signature of Applicant's

Attorney or Agent

Print Name

Has the Applicant, attorney for applicant, or other agent, within the two years immediately preceding the filing of this application, made campaign contributions aggregating \$250.00 or more to the Mayor, Member of the City Council or member of the Planning Commission of the City of Loganville, Georgia?

	YES NO	
If YES, complete the following:		×
NAME OF INDIVIDUAL MAKING CO	ONTRIBUTION	
NAME & OFFICIAL POSITION OF GOVERNMENT OFFICIAL	CONTRIBUTIONS (List all aggregating to \$250 or more)	DATE OF CONTRIBUTION

Attach additional sheets as necessary to disclose and describe all contributions.

Date

Application $\# \mathbf{R}$ 23-006

APPLICANT'S RESPONSES TO EVALUATION CRITERIA

In the space provided or in a separate attachment, provide responses to the following questions:

, . . · ·

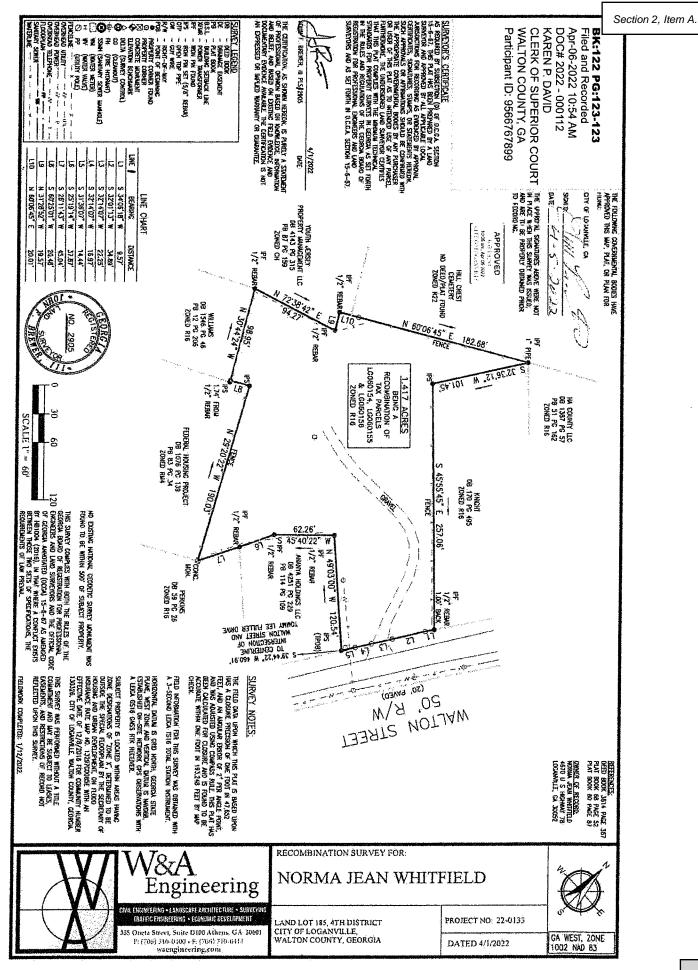
- 1. How does the proposed use impact the overall appearance of the City and aesthetic conditions of adjacent parcels?
- The proposed apartments will additional housing units and impour an understoped land. The proposal also will add a varie to the existing housing stock 2. How does the proposed use impact thoroughfare congestion and traffic safety?
- Not likely to increase traffic to the degree requiring roadway improvements
- 3. How does the proposed use impact population density and the potential for overcrowding and urban sprawl? The proposed development will be consistant with the neighborhood's existing residential and multipamily use
- 4. How does the proposed use impact the provision of water, sewerage, transportation and other urban infrastructure services; The proposed will alkow in fill that proposed existing
 - Water and seven lines. Will have mininal
- 5. How does the proposed zoning provide protection of property against blight and depreciation?

The proposed zome will be consistant with aroa development and add to the property appreciation

- 6. How is the proposed use and zoning consistent with the adopted Comprehensive Plan?
 - The proposal is consistent with zong and adopted Comprehensive Plan, will all value to the area.
- 7. In what way does the proposed zoning affect adjacent property owners if the request is approved?

TheAdjacent properties outer will be not be impacted negatively.

- 8. What is the impact upon adjacent property owners if the request zoning is not approved? The understoped piece of Land looks unconsistant
- 9. Describe any other factors affecting the health, safety, morals, aesthetics, convenience, order, prosperity, or the general welfare of the present and future inhabitants of the City of Loganville. The delopment will add to safely, astretic by adding value to the area,



Letter of Intent

RE: 207 Walton Street, Loganville GA 30052

Dear Sir/Madam:

ý 1.

Above referenced lot is currently zoned as R-16 (being a combination of three tax parcels LG060154, LG060155, LG060156) that we intent to get rezoned RM-6 for an 8 units apartments. The proposed buildings will be two apartment buildings of 4-residential units each (All 3 bed units).

Ground floor will have an office space, gym and a coffee area. Units will be built on 2nd and 3rd floor.

Syed F. Hussain 5-2-2023

All that tract or parcel of land, situate, lying and being in Land Lot 185, in the 4th District, City of Loganville, Walton County, Georgia, containing 1.417 acres, more or less, as shown on a plat title, "Recombination Survey for: Norma Jean Whitfield," dated 04/01/2022, prepared by W&A Engineering, certified by John F. Brewer, III, GRLS No. 2905, recorded in Plat Book 122, page 123, Walton County, Georgia records, said plat and the recording thereof are incorporated herein by reference.

LESS AND EXCEPT that certain strip of land running from the western right of way boundary line of Walton Street along the property line now or formerly of Ananya Holdings, LLC as follows: north 49 degrees 03 minutes 00 seconds west 120.54 feet to point; thence north 45 degrees 20 minutes 22 seconds east 15 feet to a point; thence south 49 degrees 03 minutes 00 seconds east 120.54 feet; thence along the right of way boundary line of Walton Street south 31 degrees 36 minutes 07 seconds west 15 feet to the point of beginning.

MAP/Parcel #LG060-00000-154-000,#LG060-00000-155-000 & #LG060-00000-156-000

Section 2, Item A.

Names and addresses of 207 Walton St, Loganville GA 30052 Neighbors

Jewel Perkins, 206 Walton Street; Gary Blane Knight, 171 Walton Street Hill Crest Cemetery Loganville Property Associates, 204 Walton Street

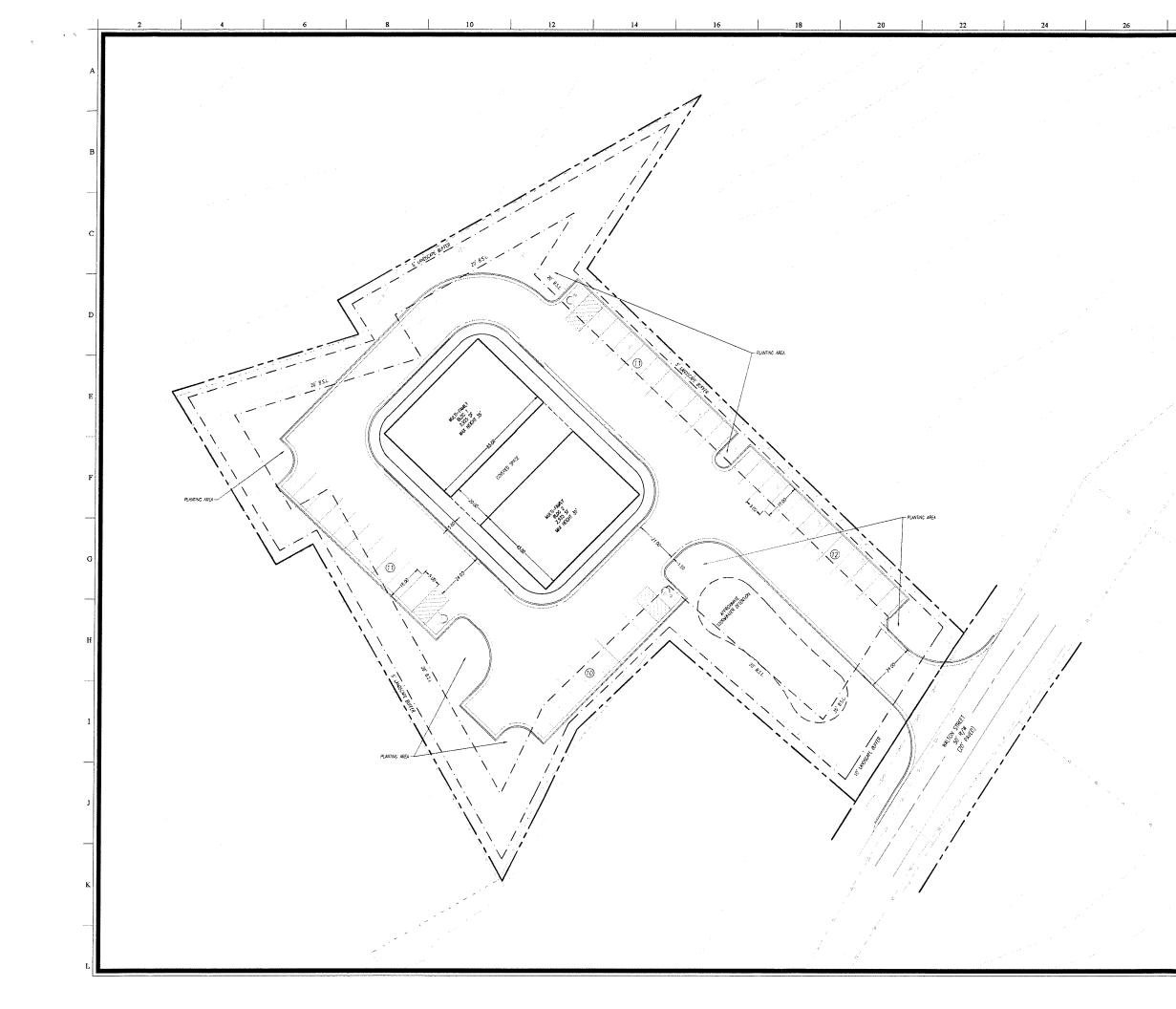
Blessed Hope Church, 171 Walton Street


Federal Housing,1 18 Tommy Lee Fuller Dr E Marable St #808, Monroe, GA 30655 Betty Little, 212 Walton Street;

Jane Williams, 220 Tommy Lee Fuller Dr;

Federal Housing, 1 18 Tommy Lee Fuller Dr









Planning & Development 4385 Pecan Street Loganville, GA 30052 Phone 770.466.2633 Fax: 770.554.5556

Case #: R23-006

Applicant: Syed F. Hussain

Property Owner: Fouad Sher Badshah

Property Location: 207 Walton St.

Tax Map/Parcel: LG060156

Property Size: 1.417

Current Zoning: R16

Proposed Zoning: RM6

Proposed Use: Apartments

Applicant's Request

The applicant is seeking to rezone the property to allow for two buildings each housing four threebedroom apartments for a total of eight units.

Existing Conditions

The property was created from the combination of three different parcels – two vacant lots and one residence that was torn down in 2022. The primary zoning in the area is R16, though the parcel does abut properties with RM4, CH and R22 designations.

Impact Analysis/Recommendation

What is the impact upon the overall appearance of the City and impacts upon aesthetic conditions of adjacent parcels? The proposed development would improve what is otherwise vacant land, though the addition of multi-family housing in what is a predominantly single-family residence area could potentially have a negative effect on the aesthetics of the immediate area.

What is the impact upon thoroughfare congestion and traffic safety? The most likely impact

would be additional cars on Walton Street, which is already utilized by residents in the area as a cut-through between Tommy Lee Fuller Drive and Highway 78. Overall the impact on congestion and traffic safety would likely be negligible.

What is the impact upon population density and the potential for overcrowding and urban sprawl? Any change from single-family to multi-family housing would result in increased population density.

What is the impact upon the provision of water, sewerage, transportation and other urban infrastructure services? Water and sewer service would need to be upgraded to accommodate the proposed project but the City has the capacity to service this site.

How does the proposed use provide protection of property against blight and depreciation? Any development on vacant property would affect property values in a given area and as a result, depreciation. As no structure currently exists on the property, there is no identifiable blight on the site.

Is the proposed use consistent with the adopted Comprehensive Plan? Two of the three parcels contained in this project were listed as vacant per the Comprehensive Plan map and the other was identified as residential (the Comprehensive Plan does not differntiate between single-family and multi-family housing). The plan does identify a need to create work/play/live/shop communities and this development would meet that goal but would also be at odds with the identified need of encouraging more owner-occupied housing.

What is the impact upon adjacent property owners if the request is approved? There is no clear evaluation on the potential impact of multi-family housing on nearby single-family housing in the City of Loganville.

What is the impact upon adjacent property owners if the request is not approved? Without rezoning, the site would maintain its R16 designation and likely not have an impact on adjacent property owners as there are seven other R16 homes being developed in the immediate area.

Are there any other factors effecting the health, safety, morals, aesthetics, convenience, order, prosperity, or the general welfare of the present and future inhabitants of the City of Loganville?

Recommended action: Staff recommendations are for the property to remain R16, though if a multi-family use is desired by the Council or Commission that the property be given the RM4 zoning to be more in line with existing conditions.

Planning Commission Recommended Conditions

City Council Conditions Conditions

Resolution No 7-13-2023

L

A RESOLUTION OF THE CITY OF LOGANVILLE, GEORGIA, TO SET THE MILLAGE RATE IN THE CITY OF LOGANVILLE, GEORGIA

WHEREAS, pursuant to the Charter of the City of Loganville and City of Loganville Ordinance Section 30-19, the Mayor and City Council may assess, levy and collect ad valorem tax on all real and personal property within the city limits of Loganville and the Mayor and Council are responsible for establishing the appropriate millage rate for said tax; and,

WHEREAS, prior to adoption of this resolution, the 2023 tax millage rate based on the Tax Digest and 5 Year History of Levy which will be used to levy property taxes for the City of Loganville, Georgia, was properly advertised as required by law; and,

WHEREAS, pursuant to City of Loganville Ordinance Section 30-20 said ad valorem taxes shall be due and payable by November 15 of each year in which they are levied;

NOW, THEREFORE, BE IT RESOLVED, that the Mayor and City Council of Loganville do hereby adopt the following resolutions:

Section 1- WALTON COUNTY MILLAGE RATE. For all real and personal property located in the City of Loganville and in Walton County, the calendar year 2023 gross millage for maintenance and operation shall be 14.502 mills, less the rollback for Local Option Sales Tax at 3.691 mills, less the rollback for reassessed value change at .726 mills, leaving the net millage for maintenance and operation purposes to be set at 10.085 mills. The 2023 Walton County Tax Digest and 5 Year History of Levy is attached hereto and incorporated herein by reference as Appendix A.

Section 2- GWINNETT COUNTY MILLAGE RATE. For all real and personal property located in the City of Loganville and in Gwinnett County, the calendar year 2023 gross millage for maintenance and operation shall be 9.789 mills, less the rollback for reassessed value change at .957 mills, leaving the net millage for maintenance and operation purposes to be set at 8.832 mills. The 2023 Gwinnett County Tax Digest and 5 Year History of Levy is attached hereto and incorporated herein by reference as Appendix B.

SO RESOLVED this 13th day of July, 2023.

CITY OF LOGANVILLE, GEORGIA

Approved: _____

Skip Baliles, Mayor

Attest:

Danny Roberts, City Manager

Appendix A

.

1 1		I 1		1	I	I	!			
			NOTICE							
The Cit	ty of loga	nville, hereby and	nounces that the r	nillage rate for 2	023 will be set at	the				
regular Council Meeting at 6:30 PM on July 13, 2023 in the Council Chambers.										
Therefore, the City of Loganville pursuant to the requirements of O.C.G.A. Section 48-5-32,										
	Sector of the	And and the second and the course of the second	splay the followin							
		-)		8 - 1 1						
CURRENT WALTO										
						,				
		2018	2019	2020	2021	2022	2023			
1										
Real & Personal		\$335,360,496.00	\$362,539,193.00	\$381,770,010.00	\$415,138,553.00	\$500,823,228.00	\$590,888,163.00			
Motor Vehicles		\$4,921,530.00	\$3,881,500.00	\$3,151,470.00	\$2,920,390.00	\$2,558,380.00	\$2,369,810.00			
Mobile Homes		\$810,674.00	\$708,550.00	\$705,160.00	\$729,240.00	\$709,616.00	\$690,388.00			
Timber - 100%	******	\$25,984.00	\$0.00	\$0.00	\$0.00	\$0.00	\$22,281.00			
Heavy Duty Equipment		\$4,555.00	\$0.00	\$0.00	\$0.00	\$0.00	\$0.00			
Gross Digest		\$341,123,239.00	\$367,129,243.00	\$385,626,640.00	\$418,788,183.00	\$504,091,224.00	\$593,970,642.00			
Less M&O Exemptions		\$5,992,716.00	\$7,229,718.00	\$7,923,364.00	\$8,825,601.00	\$10,157,762.00	\$12,041,761.00			
Net M&O Digest		\$335,130,523.00	\$359,899,525.00	\$377,703,276.00	\$409,962,582.00	\$493,933,462.00	\$581,928,881.00			
<u> </u>										
Gross M&O Millage		16.79	16.07	15.71	16.258	15.281	14.502			
Less Rollback (Local Option	n Sales Tax)	3.32	3.75	3.86	4.42	3.72	3.691			
Less Rollbacks		1.15	0.47	0.012	0.277	0.75	0.726			
Net M&O Millage		12.32	11.85	11.838	11.561	10.811	10.085			
<u> </u>										
Net Taxes Levied		\$4,128,808.00	\$4,264,809.00	\$4,471,251.00	\$4,739,577.00	\$5,339,914.00	\$5,868,752.00			
Net Taxes \$ Increase/De	crease	\$787,696.00	\$136,001.00	\$206,442.00	\$268,326.00	\$600,337.00	\$528,838.00			
Net Taxes % Increase/De	ecrease	0.24	0.04	0.05	0.07	0.14	0.105			
3 1				1	1	1	i			

۲

1

Appendix B

	· · · · · · · · · · · · · · · · · · ·	T	T	Γ	1	T				
		NOTICE								
The City of Lo	ganville, hereby a	nnounces that th	e millage rate for	2023 will be set :	at the					
regular Council Meeting at 6:30 PM on July 13, 2023 in the Council Chambers.										
Therefore, the City of Loganville pursuant to the requirements of O.C.G.A. Section 48-5-32,										
does hereby publish and display the following 5 year history.										
CURRENT GWINNETT COUNTY 2023 TAX DIGEST AND 5 YEAR HISTORY OF LEVY										
CURRENT GWINNETT COUNTY 2023 TAX DIGEST AND 5 YEAR HISTORY OF LEVY										
		[
	2018	2019	2020	2021	2022	2023				
Real & Personal	\$133,098,060.00		\$159,637,320.00	\$165,791,139.00	\$204,853,173.00	\$238,128,293.00				
Motor Vehicles	\$1,277,220.00	\$1,035,370.00	\$819,810.00	\$688,080.00	\$641,050.00	\$614,410.00				
Mobile Homes	\$6,640.00	\$6,280.00	\$6,280.00	\$6,280.00	\$2,920.00	\$2,920.00				
Timber - 100%	\$0.00	\$0.00	\$0.0 0	\$ 0. 00	\$0.00	\$0 . 00				
Heavy Duty Equipment	\$45,589.00	\$7,463.00	\$9,035.00	\$45,230.00	\$46,230.00	\$16,190.00				
Gross Digest	\$134,427,509.00	\$149,041,993.00	\$160,472,445.00	\$166,530,729.00	\$205,543,373.00	\$238,761,813.00				
Less M&O Exemptions	\$2,003,740.00	\$17,372,321.00	\$22,089,961.00	\$24,785,067.00	\$3,104,734.00	\$3,612,380.00				
Net M&O Digest	\$132,423,769.00	\$131,669,672.00	\$138,382,484.00	\$141,745,662.00	\$202,438,639.00	\$235,149,433.00				
Gross M&O Millage	13.47	12.32	11.85	11.83	11.838	9.789				
Less Rollbacks	1.15	0.47	0.012	0.27	2.049	0.726				
Net M&O Millage	12.32	11.85	11.838	11.561	9.789	8.832				
Net Taxes Levied	\$1,631,460.00	\$1,560,285.00	\$1,638,171.00	\$1,638,721.00	\$1,981,671.00	\$2,076,839.00				
Net Taxes \$ Increase/Decrease	\$527,144.00	-\$71,175.00	\$77,886.00	\$550.00	\$342,950.00	\$95,168.00				
Net Taxes % increase/Decrease	0.48	-0.052	0.052	0.0003	0.21	0.046				



Loganville Police Department 605 Tom Brewer Road Loganville, Georgia 30052

M.D. Lowry Chief of Police 770-466-8087 Phone 770-466-6679 Fax

MEMORANDUM

To:Mr. Danny RobertsFrom:Chief M.D. LowryRef:Purchase of Ford Explorer Pursuit Utility Vehicles & Emergency EquipmentDate:July 5, 2023

This request will be for three (3) 2023 Ford Explorer Pursuit Utility vehicles to replace vehicles in the Uniform Patrol Division (UPD). Two (2) of these vehicles and equipment will be purchased from budgeted funds, line item # 100-3200-542200, and one (1) vehicle and equipment will be purchased using the 2019 Walton County SPLOST.

The cost breakdown of the requested vehicles and equipment is as follows:

1. FY 23-24 Budget, 100-3200-542200:

a.	Two (2) 2023 Ford Explorer Pursuit Utility @ \$39,667.67	\$79,335.34
	Wade Ford (State Contract Vendor)	
b.	Two (2) sets of Emergency Equipment @ \$9,608.51	\$19,217.02
	Dana Safety Supply	
c.	Two (2) sets of vehicle lettering @ \$375.00	\$750.00
	AKO Signs	
d.	Two (2) sets window tinting @ \$196.00	\$392.00
	The Trim Company	
	TOTAL COST:	\$99,694.36

The City of Loganville is an Equal Employment Opportunity Employer

2.	2019	Walton County SPLOST	
	a.	One (1) 2023 Ford Explorer Pursuit Utility	\$39,667.67
		Wade Ford (State Contract Vendor)	
	b.	One (1) set of Emergency Equipment	\$9,608.51
		Dana Safety Supply	
	c.	One (1) set of vehicle lettering	\$375.00
		AKO Signs	
	d.	One (1) set window tinting	\$196.00
		The Trim Company	
		TOTAL COST:	\$49,847.18

The total expenditure for this request is \$149,541.54.

Attachments:	1.	Wade Ford Quotes
	2.	Dana Safety Supply Quotes
	3.	AKO Signs Quotes
	4.	The Trim Company Quotes



Prepared for: City of Loganville

605 Tom Brewer Rd Loganville, Ga 30052 Date: Monday, July 3, 2023 ID:

Account Manager: James Kyler Gillespie

VEHICLE				TRADE
Vehicle: 2023 Explorer K	8A		Vehicle:	
Stock #: PNA04729			VIN:	
VIN:			Miles:	
Miles: 20				
PURCHASE OP	TION		Actual Value:	
Vehicle Price:		\$39,667.67	Tires:	-
GPC			Mileage Adjustment:	-
Vehicle Selling Price:		\$39,667.67	Mechanical repairs:	-
Tag/Registration Fee (estimate):			Brakes:	-
		\$39,667.67	Scratches / Paint:	-
Trade- in Value			Body Damange / Dents:	
Customer Rebates	-		Extra Allowance:	+
Difference:		\$39,667.67	Allowance:	
			in the second	FLEETTAIL
Sales Tax (estimate):	+		Name:	
Trade Payoff	+		address:	
Down Payment:	-			
service contract	+		phone:	
State Lemon Law	+			
Balance Due (estimate):		\$39,667.67	email:	
			IOTES	
		PNA0472	29/PNA04780	
			= \$79,335.34	

DANA SAFETY SUPPLY, INC 4809 KOGER BLVD **GREENSBORO, NC 27407**

Telephone: 800-845-0405

Bill To

LOGANVILLE POLICE DEPT mdlowry@loganville-ga.gov gwarnack@loganville-ga.gov

Contact: CHIEF LOWRY Telephone: 770-466-8087

Printed By: MIKE WHITE

E-ma	il: mdlowry	aloga/	nville-ga.g	ov	E-mail:		
Quote Date	S	Ship V	ia	F.O.B.	Customer PO Num	oer Payme	nt Method
06/22/23		ND SH	IPMENT	PPAY & ADD TO INVOIO	DE PATROL	N	ET30
	ntered By			Salesperson	Ordered By	Resale	e Number
	KE WHITE			Mike White - Atlanta	Asst Chief Warnack		
Order Quantity	Approve Quantity	Tax		Item Number / De	scription	Unit Price	Extended Price
2	2	Y		0QHS-1ZF SE LIGHTBAR W/ B/W/B/A	A	1,275.0000	2,550.00
				Wareh	ouse: ATLA		
2	2	Y	PNFLBF	32		0.0000	0.00
			SOI STR	AP KIT FOR LIGHTBAR IN	ICLUDED		
				Wareh	ouse: ATLA		
2	2	Y	ENGSA5	200RSP		758.0000	1,516.00
			SOI 500 S	SERIES 200WATT DUAL TO	ONE BTNN SIREN		
				Wareh	ouse: ATLA		
2	2	Y	ENGLM	K008	308.0000	616.00	
			SOI BLU	EPRINT PIU LINK MICRO	KIT		
				Wareh	ouse: ATLA		
4	4	Y	ENGNDO	4102		158.0000	632.00
			SOI 10 O	UTPUT REMOTE NODE W	// MAGNETIC I.D.		
				Wareh	ouse: DROP		
4	4	Y	ENGHN	K02		48.0000	192.00
			SOI BLU	EPRINT REMOTE NODE H	IARNESS KIT		
				Wareh	ouse: ATLA		
2	2	Y	MISC		elivery Info: QSF012239	635.0000	1,270.00
			SOI EMP	TC014AR mpower® Traffic			
			100000000000000000000000000000000000000		ouse: DROP		
			DUO BLUE	C / WHIHTE			
Print D							
Print T		:07 PN	1				
Page	No. 1						

Sales Quote

Sales Quote No. 490995-C Customer No. LOGAN

Ship To

LOGANVILLE POLICE DEPT 4895 HIGHWAY 81 N. ATTN: PAUL HUNT LOGANVILLE, GA 30052

Contact: CHIEF MC HUGH Telephone: 770-466-8087

20

Telephone: 800-845-0405

Bill To

LOGANVILLE POLICE DEPT mdlowry@loganville-ga.gov gwarnack@loganville-ga.gov

Contact: CHIEF LOWRY Telephone: 770-466-8087

Printed By: MIKE WHITE

E-ma	il: mdlowry	/@loga	nville-ga.g	ov	E-mail:		
Quote Date	5	Ship V	ia	F.O.B.	Customer PO Numbe	r Payme	nt Method
06/22/23		ND SH	IPMENT	PPAY & ADD TO INVOIO	CE PATROL	N	ET30
	ntered By			Salesperson	Ordered By	Resale	e Number
-005000	KE WHITE			Mike White - Atlanta	Asst Chief Warnack		
Order Quantity	Approve Quantity	Tax		Item Number / De	scription	Unit Price	Extended Price
2	2	Y		RALITE 8-MOD INTR. DIR	/WARNING BAR BLUE ouse: ATLA	397.0000	794.00
4	4	Y	×	wer 3" Fascia Light w/ Stud N	Aount ouse: DROP	98.0000	392.00
4	4	Y	PMP1BK SOI 3" m	POWER 90 DEGREE MOU	NTING BRACKET, BLACK ouse: ATLA	8.0000	32.00
4	4	Y	ELUC3H SOI UNI Location: Ta	010E V UNDERCOVER LED INS Wareh	ERT, 5 WIRE BLUE/WHITE ouse: ATLA	74.0000	296.00
4	4	Y	ESLRL61 SOI 61" S	SL RUNNING LIGHT BLUE Wareh	E/WHITE ouse: ATLA	285.0000	1,140.00
4	4	Y	PSLVBK SOI MOU	JNT KIT FOR SL LIGHTS 2	020+ PIU ouse: ATLA	23.0000	92.00
Print D Print Ti Page	ime 01:45	/23 :07 PN	1				

21

Sales Quote

Sales Quote No. 490995-C Customer No. LOGAN

Ship To

LOGANVILLE POLICE DEPT 4895 HIGHWAY 81 N. ATTN: PAUL HUNT LOGANVILLE, GA 30052

Contact: CHIEF MC HUGH Telephone: 770-466-8087

DANA SAFETY SUPPLY, INC **4809 KOGER BLVD GREENSBORO, NC 27407**

DANA SAFETY SUPPLY, INC 4809 KOGER BLVD **GREENSBORO, NC 27407**

Telephone: 800-845-0405

Bill To

LOGANVILLE POLICE DEPT mdlowry@loganville-ga.gov gwarnack@loganville-ga.gov

Contact: CHIEF LOWRY Telephone: 770-466-8087

Printed By: MIKE WHITE

E-ma	il: mdlowry			ov	E-mail:		
Quote Date	5	Ship V	ia	F.O.B.	Customer PO Numb	er Payme	nt Method
06/22/23		ND SH	IPMENT	PPAY & ADD TO INVOIC	E PATROL	N	ET30
	ntered By			Salesperson	Ordered By	Resale	e Number
MI	KE WHITE			Mike White - Atlanta	Asst Chief Warnack		
Order	Approve	Tax		Item Number / Des	cription	Unit	Extended
Quantity	Quantity	141		item i uniber / Des	ici iption	Price	Price
8	8	Y	EMPS1Q	MS3E		98.0000	784.0
			SOI MPC	WER FASCIA 3" 8-LED QU	ICK MNT BLUE/WHITE		
				Wareho	ouse: DROP		
			Location: Si	de Of Push Bumper & Tag Lights			
2	2	Y	ETSS100	J		175.0000	350.0
			SOI 100J	SERIES COMPOSITE SPEA	AKER		
				1. · · · · · · · · · · · · · · · · · · ·	ouse: ATLA		
				composite speaker w/ universal bail l	orkt-100 watt		
2	2	Y	PK118517			725.0000	1,450.0
			SMC 10X	L C2 UNCOATED POLY W	/ SLOTTED WINDOW		
					ouse: DROP		
				Horizontal Sliding WindowUncoate			
			 manufation accounts 	ate Window Security ScreenXL Pane AR OF VEHICLE - 2023	l Partition TM (Tall Man)"		
			CONTRACTOR OF A DESCRIPTION OF A DESCRIPTION OF	***************************************	****		
2	2	Y	QK0635I	TU20		1,115.0000	2,230.0
			SMC Full	Replacement Transport Seat	TPO Plastic		
				Wareh	ouse: DROP		
			with Center	Pull Seat Belts & #12 Expanded Me	tal Cargo Partition		
2	2	Y	BK05351	TU20		395.0000	790.0
			SMC PB4	400 VS Bumper Steel			
				Wareho	ouse: DROP		
		L					
Print D							
Print Ti		:07 PN	1				
Page	. S						

Section 4, Item A.

Sales Quote No. 490995-C Customer No. LOGAN

Ship To

LOGANVILLE POLICE DEPT 4895 HIGHWAY 81 N. ATTN: PAUL HUNT LOGANVILLE, GA 30052

Contact: CHIEF MC HUGH

Telephone: 770-466-8087

Sales Quote No. 490995-C Customer No. LOGAN

Ship To

LOGANVILLE POLICE DEPT 4895 HIGHWAY 81 N. ATTN: PAUL HUNT LOGANVILLE, GA 30052

Contact: CHIEF MC HUGH Telephone: 770-466-8087

Contact: CHIEF LOWRY Telephone: 770-466-8087

Quote Date	5	Ship V	ia	F.O.B.	Customer PO Number	Paymer	nt Method
	06/22/23 GROUND SHIPMENT				NET30		
Entered By		Salesperson Ordered By		Resale Number			
	KE WHITE			Mike White - Atlanta	Asst Chief Warnack	Resarc	- Tumber
Order	Approve					Unit	Extended
Quantity	Quantity	Tax		Item Number / De	scription	Price	Price
2	2	Y	HK08091	ГU20		315.0000	630.0
			SMC PB8	Headlight Guard Steel Doul	ole Loop		
					ouse: DROP		
2	2	Y	WK0514I	TU20		235.0000	470.0
			SMC VEI	RTICALSTEEL WINDOW E	BARS FOR 2020+ PIUT		
				Wareh	ouse: DROP		
2	2	Y	C-VS-061	8-INUT		412.0000	824.0
			HAV 24"	CONSOLE - 2020 PIUT			
				Wareh	ouse: DROP		
			1. SOUND	OFF: ETSA481CSR			
2	2	Y	CUP2-10	01		43.0000	86.0
			HAV Self	Adjusting Double Cup Hold	er		
				Wareh	ouse: DROP		
2	2	Y	C-ARM-1	03		113.0000	226.0
			HAV FLI	P-UP ARMREST, ATTACHE	S TO CONSOLE		
				Wareh	ouse: DROP		
8	8	Y	EMPS1Q	MS3E		98.5500	788.4
			SOI MPO	WER FASCIA 3" 8-LED QU	JICK MNT BLUE/WHITE		
					ouse: ATLA		
			Location: R	ear D Pillar Vertical			

Page No. 4

Printed By: MIKE WHITE

Telephone: 800-845-0405

4809 KOGER BLVD

DANA SAFETY SUPPLY, INC

GREENSBORO, NC 27407

Bill To

LOGANVILLE POLICE DEPT mdlowry@loganville-ga.gov gwarnack@loganville-ga.gov

23

Sales Quote No.	490995 - C
Customer No.	LOGAN

Ship To

LOGANVILLE POLICE DEPT 4895 HIGHWAY 81 N. ATTN: PAUL HUNT LOGANVILLE, GA 30052

Contact: CHIEF MC HUGH Telephone: 770-466-8087

LOGANVILLE POLICE DEPT

DANA SAFETY SUPPLY, INC

mdlowry@loganville-ga.gov gwarnack@loganville-ga.gov

Contact: CHIEF LOWRY Telephone: 770-466-8087

E-ma	il: mdlowry	aloga/	nville-ga.go	v	E-mail:		
Quote Date	5	Ship V	ia	F.O.B.	Customer PO Numbe	r Payme	nt Method
06/22/23			PPAY & ADD TO INVOIO	CE PATROL	N	ET30	
	ntered By			Salesperson	Ordered By	Resale	Number
	KE WHITE		1	Mike White - Atlanta	Asst Chief Warnack		
Order Quantity	Approve Quantity	Tax		Item Number / De	scription	Unit Price	Extended Price
4	4	Y	EMPS1Q1			98.5500	394.20
			SOI MPO	WER FASCIA 3" 8-LED QU	The second se		
					ouse: ATLA		
2				ar D Pillar Vertical		100.00 (100.000)	
2	2	Y	PMP1BK			56.0000	112.00
			SOI D-PII	LARD WEDGE KIT FOR			
					ouse: ATLA		
2	2	Y	PACKAG			215.0000	430.00
			PACKAG	E DEAL - PANORAMA AN	These is Access		
				Wareh	ouse: DROP		
2	2	Y	GPSB			0.0000	0.00
			PANORA	MA MULTI-BAND GPS 20	3/3G/4G/WLAN ANTENNA		
2.42				Wareh	ouse: DROP		
2	2	Y	C23FP-5S	P-GNSS		0.0000	0.00
			PANORA	MA ANTENNA FME PLUC	G(M) TO SMA PLUG(M)		
				Wareh	ouse: DROP		
2	2	Y	C29SP-5S	J-CELL		0.0000	0.00
			ROK CS2	9 CABLE 5m SMA PLG TO	SMA JACK - YEL 2G/3G/4		
				Wareh	ouse: DROP		
2	2	Y	C32SP-5S	P-WIFI		0.0000	0.00
			ROK SMA	A(M) - SMA (M) 5 CS29 CA	BLE		
				Wareh	ouse: DROP		
Print D	ate 06/26	/23					
Print Ti	1	:07 PN	1				
Page	and a second second second						

Printed By: MIKE WHITE

Telephone: 800-845-0405

4809 KOGER BLVD **GREENSBORO, NC 27407**

Bill To

Payment Method

DANA SAFETY SUPPLY, INC 4809 KOGER BLVD **GREENSBORO, NC 27407**

Telephone: 800-845-0405

Bill To

LOGANVILLE POLICE DEPT mdlowry@loganville-ga.gov gwarnack@loganville-ga.gov

Contact: CHIEF LOWRY Telephone: 770-466-8087

Quote Date

E-mail: mdlowry@loganville-ga.gov

Ship Via

Quote Date		snip v	la	F.O.B.	Customer	PO Number	Paym	ent Method
06/22/23		VD SH	IPMENT	PPAY & ADD TO INVOICE	PAT	ROL	1	NET30
	ntered By			Salesperson Ordered By		ed By	Resa	le Number
MI	MIKE WHITE		N	Aike White - Atlanta	Asst Chief	Warnack		
Order Quantity	Approve Quantity	Tax		Item Number / Desc	ription		Unit Price	Extended Price
2	2	Y	C23F-5M FME(ftd)	MPL(ftd) 5m CS23 cable	DROR		15.0000	30.00
2	2	Y	AFM-835 PRE WIRI	E ANTENNA PARTS	ise: DROP		15.0000	30.00
2	2	Y	500-0222 WES PUB	LIC SAFETY TM&KM MOU	ise: DROP JNT FEET ise: DROP		35.2100	70.42
			Арр	roved By: Approve All I Quote Good for 30 I	-	ties		
Print D Print Ti Page	ime 01:45		ſ			Subto Frei	51.000 M2015	19,217.02 0.00
Printed By: N	IIKE WHIT	E				Order Te	otal	19,217.02

F.O.B.

Sales Quote No. 490995-C Customer No. LOGAN

Ship To

LOGANVILLE POLICE DEPT 4895 HIGHWAY 81 N. ATTN: PAUL HUNT LOGANVILLE, GA 30052

Contact: CHIEF MC HUGH Telephone: 770-466-8087

Customer PO Number

E-mail:



ACCOUNTS PAYABLE AKO Signs Inc. P.O. Box 80561 Athens GA 30608

Office: 706-548-5389 Fax: 706-548-5370 see website for more info

Estimate

ESTIMATE NO. 21-11944 DATE 6/22/2023

NAME / ADDRESS

City of Loganville 605 Tom Brewer Rd # 100 Loganville, GA 30052

	DERED BY	P.O. NO.	TERMS	REP	DUE DATE
	Paul Hunt		PO	LE	6/22/2023
ατγ	ITEM	DE	SCRIPTION	COST	TOTAL
2	Graphics INST	City of Loganville Police Vehicle: 2022 Interceptor SUV Sets: 2 Units - 2 Sides and Back Police Cut Vinyl: 3M Black 5100R Stripes Cut Vinyl: 3M Indigo and Sh Lettering Cut Vinyl: 3M Black 7125 Shield Printed Vinyl (Latex): 3M 180 Color: Full Color Overlaminate: 8518 - Gloss Contour: Yes Mask: Yes Finishing: Installed	adow Blue 7125	375.00	750.00
	Tha	nk you for the opportunity!	T	OTAL	\$750.00

SHIP TO

Customer acknowledges that any change, alteration or additional charges added to the order shall be subject to further charge as reasonable for the additional materials, labor and margin. Customer grants a security interest in the signage for payment of any amounts not paid upon delivery. Amounts not paid when due shall accrue interest at 19% per annum in addition to attorneys fees of 15% of the amount collected. Customer acknowledges that all payments hereunder shall be made out to AKO Signs, exclusively. Customer shall rely only upon official AKO proof documents, and shall not rely upon any representation or statement by salesperson in conflict therewith. This approval agreement comproses the entire agreement between and among the parties.

SIGNATURE

Estimate From: The Trim Company PO Box 833 Grayson Ga. 30017

Estimate To: Date 06/26/23 Loganville Police Dept. Attention: Paul Hunt Estimate project: tinting for(2) explorers.

To install window tint on all side windows and back window on (2) Ford Explorers

Total estimate price. \$392.00 No tax.



Prepared for: City of Loganville

ama:1.

605 Tom Brewer Rd Loganville, Ga 30052 Date: Monday, July 3, 2023 ID:

Account Manager: James Kyler Gillespie

VEHI	CLE		TRADE		
Vehicle: 2023 Explore	er K8A		Vehicle:		
Stock #: PNA03640			VIN:		
VIN: 1FM5K8AW2F	NA03640		Miles:		
Miles: 20					
PURCHASE	OPTION		Actual Value:		
Vehicle Price:		\$39,667.67	Tires:	-	
GPC			Mileage Adjustment:	-	
Vehicle Selling Price:		\$39,667.67	Mechanical repairs:	-	
Tag/Registration Fee (estimat	:e):		Brakes:	- 3	
	343 	\$39,667.67	Scratches / Paint:	- #	
Trade- in Value			Body Damange / Dents:	<u>—</u> ii	
Customer Rebates	-		Extra Allowance:	+	
Difference:		\$39,667.67	Allowance:		
			FLI	EETTAIL	
Sales Tax (estimate):	+		Name:		
Trade Payoff	+		address:		
Down Payment:	,				
service contract	+		phone:		
State Lemon Law	+		■ 1 × × 400 A, A, A04 × 5 × 10 × 10		
Balance Due (estimate):		\$39,667.67	email:		
Contemport of the second second	1 1 1 1 1 1 1 1 1 1 1 1 1 1 1 1 1 1 1	N	OTES	when an every stranger a second	

28

DANA SAFETY SUPPLY, INC 4809 KOGER BLVD GREENSBORO, NC 27407

Telephone: 800-845-0405

Bill To

LOGANVILLE POLICE DEPT mdlowry@loganville-ga.gov gwarnack@loganville-ga.gov

Contact: CHIEF LOWRY Telephone: 770-466-8087

Printed By: MIKE WHITE

E-mail: mdlowry@loganville-ga.gov

MII Order	GROUN ntered By KE WHITE Approve Quantity 1		PMENT PPAY & ADD TO INVOID Salesperson Mike White - Atlanta	Ordered By		ET30 Number
MII Order	KE WHITE Approve Quantity				Resale	Number
Order	Approve Quantity		Mike White - Atlanta			1 tulliou
	Quantity	Tax		Asst Chief Warnack		
1	1		Item Number / De	scription	Unit Price	Extended Price
1		Y	ENULB00QHS-1ZF		1,275.0000	1,275.00
1			SOI NFUSE LIGHTBAR W/ B/W/B/	A		
1			Wareh	ouse: ATLA		
	1	Y	PNFLBF32		0.0000	0.00
			SOI STRAP KIT FOR LIGHTBAR IN	ICLUDED		
			Wareh	ouse: ATLA		
1	1	Y	ENGSA5200RSP		758.0000	758.00
			SOI 500 SERIES 200WATT DUAL TO	ONE BTNN SIREN		
				ouse: ATLA		
1	1	Y	ENGLMK008		308.0000	308.00
		- 292.8	SOI BLUEPRINT PIU LINK MICRO	KIT		
				ouse: ATLA		
2	2	Y	ENGND04102		158.0000	316.00
			SOI 10 OUTPUT REMOTE NODE W	// MAGNETIC I D	120.0000	510.00
				ouse: DROP		
2	2	Y	ENGHNK02		48.0000	96.00
-			SOI BLUEPRINT REMOTE NODE H	JARNESS KIT	40.0000	20.00
				ouse: ATLA		
1	1	Y		Delivery Info: QSF012239	635.0000	635.00
			SOI EMPTC014AR mpower® Traffic		055.0000	055.00
				ouse: DROP		
			DUO BLUE / WHIHTE	ouse. Ditor		
Dering D	.4. 0.000	/0.0				
Print D Print Ti	Second Contraction					
Print II Page I	1000 Maria - 100 Maria - 100 Maria	:35 PM				

Sales Quote No. 491373

Customer No.	LOGAN

Ship To

LOGANVILLE POLICE DEPT 4895 HIGHWAY 81 N. ATTN: PAUL HUNT LOGANVILLE, GA 30052

Contact: CHIEF MC HUGH

Telephone: 770-466-8087 E-mail:

Section 4, Item A.

Sales Quote

Sales Quote No.	491373
Customer No.	LOGAN

Ship To

LOGANVILLE POLICE DEPT 4895 HIGHWAY 81 N. ATTN: PAUL HUNT LOGANVILLE, GA 30052

Contact: CHIEF MC HUGH Telephone: 770-466-8087

Bill To

LOGANVILLE POLICE DEPT mdlowry@loganville-ga.gov gwarnack@loganville-ga.gov

DANA SAFETY SUPPLY, INC

GREENSBORO, NC 27407

4809 KOGER BLVD

Telephone: 800-845-0405

Contact: CHIEF LOWRY Telephone: 770-466-8087

			nville-ga.gov	E-mail:		
Quote Date		Ship V		Customer PO Number		nt Method
06/26/23		ND SH	IPMENT PPAY & ADD TO INVOL		NET30	
	ntered By		Salesperson	Ordered By	Resale	Number
Contraction of the	KE WHITE		Mike White - Atlanta	Asst Chief Warnack		
Order Quantity	Approve Quantity	Tax	Item Number / De	escription	Unit Price	Extended Price
1	1	Y	EL3PH08A00B		397.0000	397.0
			SOI ULTRALITE 8-MOD INTR. DI	WARNING BAR BLUE		
			Wareh	nouse: ATLA		
			Location: Rear Window			
2	2	Y	EMPS1SLS3E		98.0000	196.0
			SOI mpower 3" Fascia Light w/ Stud	Mount		
			Warel	nouse: DROP		
			Location: Rear Side Windows			
2	2	Y	PMP1BKDGAJ		8.0000	16.0
			SOI 3" mPOWER 90 DEGREE MOL	NTING BRACKET, BLACK		
			Warel	nouse: ATLA		
2	2	Y	ELUC3H010E		74.0000	148.0
			SOI UNIV UNDERCOVER LED IN	SERT, 5 WIRE BLUE/WHITE		
			Warel	nouse: ATLA		
			Location: Tail Lights			
2	2	Y	ESLRL6105E		285.0000	570.0
			SOI 61" SL RUNNING LIGHT BLU	E/WHITE		
			Warel	nouse: ATLA		
			Location: Side Runners			
2	2	Y	PSLVBK01		23.0000	46.0
			SOI MOUNT KIT FOR SL LIGHTS	2020+ PIU		
			Warel	nouse: ATLA		
Drint T	ata ociac	122			1	
Print D Print T		/23 :35 PN	a			

Page No. 2

Printed By: MIKE WHITE



Sales Quote No.	491373
Customer No.	LOGAN

Ship To

LOGANVILLE POLICE DEPT 4895 HIGHWAY 81 N. ATTN: PAUL HUNT LOGANVILLE, GA 30052

Contact: CHIEF MC HUGH **Telephone:** 770-466-8087

E-mail:

Contact: CHIEF LOWRY Telephone: 770-466-8087 E-mail: mdlowry@loganville-ga.gov

Quote Date Ship Via F.O.B. Customer PO Number **Payment Method** 06/26/23 **GROUND SHIPMENT** PPAY & ADD TO INVOICE PATROL NET30 **Entered By** Salesperson Ordered By **Resale Number** MIKE WHITE Mike White - Atlanta Asst Chief Warnack Order Approve Unit Extended Tax Item Number / Description Quantity Quantity Price Price 4 Y EMPS1QMS3E 4 98.0000 392.00 SOI MPOWER FASCIA 3" 8-LED QUICK MNT BLUE/WHITE Warehouse: DROP Location: Side Of Push Bumper & Tag Lights 1 1 Y ETSS100J 175.0000 175.00 SOI 100J SERIES COMPOSITE SPEAKER Warehouse: ATLA 100J series composite speaker w/ universal bail brkt-100 watt Y PK1185ITU20TM 1 1 725.0000 725.00 SMC 10XL C2 UNCOATED POLY W/ SLOTTED WINDOW Warehouse: DROP "#10XL C2 Horizontal Sliding WindowUncoated PolycarbonateWith Slotted Polycarbonate Window Security ScreenXL Panel Partition TM (Tall Man)" STATE YEAR OF VEHICLE - 2023 ***** 1 1 Y OK0635ITU20 1,115.0000 1,115.00 SMC Full Replacement Transport Seat TPO Plastic Warehouse: DROP with Center Pull Seat Belts & #12 Expanded Metal Cargo Partition Y BK0535ITU20 1 1 395.0000 395.00 SMC PB400 VS Bumper Steel Warehouse: DROP **Print Date** 06/26/23 **Print** Time 01:44:35 PM Page No. 3

Continued on Next Page

Printed By: MIKE WHITE

Telephone: 800-845-0405 Bill To LOGANVILLE POLICE DEPT mdlowry@loganville-ga.gov gwarnack@loganville-ga.gov

DANA SAFETY SUPPLY, INC

4809 KOGER BLVD GREENSBORO, NC 27407

Sales Quote No.	491373
Customer No.	LOGAN

Ship To

LOGANVILLE POLICE DEPT 4895 HIGHWAY 81 N. ATTN: PAUL HUNT LOGANVILLE, GA 30052

Contact: CHIEF MC HUGH Telephone: 770-466-8087

E-mail:

06/26/23 GROUND SHIPMENT PPAY & ADD TO INVOICE Entered By Salesperson MIKE WHITE Mike White - Atlanta Order Approve Quantity Tax 1 1 Y HK0809ITU20	Ordered By Asst Chief Warnack cription		NET30 e Number Extended	
MIKE WHITE Mike White - Atlanta Order Approve Quantity Tax Item Number / Desc	Asst Chief Warnack	Unit		
Order Approve Quantity Quantity Tax Item Number / Desc	cription		Extended	
Quantity Quantity Tax Item Number / Desc	-		Extended	
		THEE	Price	
1 1 Y HK0809ITU20		315.0000	315.00	
SMC PB8 Headlight Guard Steel Double	e Loop			
	use: DROP			
1 1 Y WK0514ITU20		235.0000	235.00	
SMC VERTICALSTEEL WINDOW BA	ARS FOR 2020+ PIUT			
Warehou	Warehouse: DROP			
1 1 Y C-VS-0618-INUT		412.0000	412.00	
HAV 24" CONSOLE - 2020 PIUT				
Warehou	use: DROP			
1. SOUND OFF: ETSA481CSR				
1 1 Y CUP2-1001		43.0000	43.00	
HAV Self-Adjusting Double Cup Holder	HAV Self-Adjusting Double Cup Holder			
	use: DROP			
1 1 Y C-ARM-103		113.0000	113.00	
HAV FLIP-UP ARMREST, ATTACHES	HAV FLIP-UP ARMREST, ATTACHES TO CONSOLE			
	use: DROP			
4 4 Y EMPS1QMS3E		98.5500	394.20	
SOI MPOWER FASCIA 3" 8-LED QUI	CK MNT BLUE/WHITE			
	use: ATLA			
Location: Rear D Pillar Vertical				
Print Date 06/26/23				
Print Time 01:44:35 PM				
Page No. 4				

Printed By: MIKE WHITE

DANA SAFETY SUPPLY, INC 4809 KOGER BLVD GREENSBORO, NC 27407

Telephone: 800-845-0405

Bill To

LOGANVILLE POLICE DEPT mdlowry@loganville-ga.gov gwarnack@loganville-ga.gov

Contact: CHIEF LOWRY **Telephone:** 770-466-8087

E-mail: mdlowry@loganville-ga.gov



ACCOUNTS PAYABLE AKO Signs Inc. P.O. Box 80561 Athens GA 30608

Office: 706-548-5389 Fax: 706-548-5370 see website for more info

Estimate

ESTIMATE NO. 21-11945 DATE 6/22/2023

NAME / ADDRESS

City of Loganville 605 Tom Brewer Rd # 100 Loganville, GA 30052

OF	DERED BY	P.O. NO.	TERMS	REP	DUE DATE
Paul Hunt			РО	LE	6/22/2023
ατγ	ITEM	DESCRIPTION		COST	TOTAL
Ţ	Graphics INST	City of Loganville Police Vehicle: 2022 Interceptor SUV Sets: 1 Units - 2 Sides and Back Police Cut Vinyl: 3M Black 5100R Stripes Cut Vinyl: 3M Indigo and Shadow Blue 7125 Lettering Cut Vinyl: 3M Black 7125 Shield Printed Vinyl (Latex): 3M 180Cv3 Color: Full Color Overlaminate: 8518 - Gloss Contour: Yes Mask: Yes Finishing: Installed		375.00	375.00
	Tha	ink you for the opportunity!	Т	OTAL	\$375.00

SHIP TO

Customer acknowledges that any change, alteration or additional charges added to the order shall be subject to further charge as reasonable for the additional materials, labor and margin. Customer grants a security interest in the signage for payment of any amounts not paid upon delivery. Amounts not paid when due shall accrue interest at 19% per annum in addition to attorneys fees of 15% of the amount collected. Customer acknowledges that all payments hereunder shall be made out to AKO Signs, exclusively. Customer shall rely only upon official AKO proof documents, and shall not rely upon any representation or statement by salesperson in conflict therewith. This approval agreement comproses the entire agreement between and among the parties.

SIGNATURE

•••

Estimate From: The Trim Company PO Box 833 Grayson Ga. 30017

Estimate To: Date 01/27/23 Loganville Police Dept. Attention: Paul Hunt

Estimate project: tinting for(1)explorers. To install window tint on all side windows and back window on (1) Ford Explorers

Total estimate price. \$198.00 No tax.

City of Loganville

Request for School Zone Investigation Report

Date: July 3, 2023

District: Gainesville (District 1)

ORIGIN, LOCATION, REASON: Baker Carter Road is an off-system road which is located in the City Limits of Loganville, Walton County Georgia. A traffic study was completed at the request of the Victory Baptist Church School to determine if a school zone was appropriate at the back entrance to the school. The study was conducted for both pedestrian and vehicle traffic. There is no school zone at the present time. The posted limit is 35 mph. Based on the results of the traffic study, a school zone of 25 mph for this roadway is appropriate.

AREA DESCRIPTION: Baker Carter Road is primarily a two-lane roadway with deceleration/right turn lanes in some areas. The pedestrian and vehicle traffic is heavy both during school and after school, and during school sporting events. It is a residential area. The road begins at Georgia State Route 81 and ends at Tommy Lee Fuller Drive. The entire segment is within the city limits and currently on our radar permit at 35 mph.

VOLUME: During our traffic study of one week (7 Days), there were a total of 7,440 vehicles traveling this roadway. See attached Traffic Survey Analysis Report.

<u>SPEED DATA</u>: The current posted speed limit is posted at 35 mph for the entire length of the roadway. As stated above, the study revealed a total of 7,440 vehicles traveled the roadway in the seven-day evaluation period. Of these, 6,523 vehicles (88%) were exceeding the posted speed limit. Of those, 1,653 vehicles (22%) were in the enforcement zone of >10 mph over the posted speed limit. The study also showed that 369 vehicles (5%) were at least 15 mph above the posted speed limit of 35 mph.

ACCIDENT HISTORY: Walton County 911 CAD shows eleven accidents on this roadway in 2023.

SIGHT DISTANCE: The roadway is curved and unleveled with no sight obstructions. There is no grade greater than 7% in the designated area of study.

CONCLUSION & RECOMMENDATION: The current posted 35 mph is appropriate for the roadway with the exception of a high traffic flow when school is in session and school sporting events. A school zone of 25 mph during the appropriate times would be indicated based on this study.

DESCRIPTION OF SEGMENT: Baker Carter Road- 35 mph requesting School Zone from Ga 81 to Park Place Drive.

APPROVED BY:

City of Loganville

Request for School Zone Investigation Report

Date: July 3, 2023

District: Gainesville (District 1)

ORIGIN, LOCATION, REASON: Baker Carter Road is an off-system road which is located in the City Limits of Loganville, Walton County Georgia. A traffic study was completed at the request of the Victory Baptist Church School to determine if a school zone was appropriate at the back entrance to the school. The study was conducted for both pedestrian and vehicle traffic. There is no school zone at the present time. The posted limit is 35 mph. Based on the results of the traffic study, a school zone of 25 mph for this roadway is appropriate.

AREA DESCRIPTION: Baker Carter Road is primarily a two-lane roadway with deceleration/right turn lanes in some areas. The pedestrian and vehicle traffic is heavy both during school and after school, and during school sporting events. It is a residential area. The road begins at Georgia State Route 81 and ends at Tommy Lee Fuller Drive. The entire segment is within the city limits and currently on our radar permit at 35 mph.

<u>VOLUME</u>: During our traffic study of one week (7 Days), there were a total of 7,440 vehicles traveling this roadway. See attached Traffic Survey Analysis Report.

SPEED DATA: The current posted speed limit is posted at 35 mph for the entire length of the roadway. As stated above, the study revealed a total of 7,440 vehicles traveled the roadway in the seven-day evaluation period. Of these, 6,523 vehicles (88%) were exceeding the posted speed limit. Of those, 1,653 vehicles (22%) were in the enforcement zone of >10 mph over the posted speed limit. The study also showed that 369 vehicles (5%) were at least 15 mph above the posted speed limit of 35 mph.

ACCIDENT HISTORY: Walton County 911 CAD shows eleven accidents on this roadway in 2023.

<u>SIGHT DISTANCE</u>: The roadway is curved and unleveled with no sight obstructions. There is no grade greater than 7% in the designated area of study.

<u>CONCLUSION & RECOMMENDATION</u>: The current posted 35 mph is appropriate for the roadway with the exception of a high traffic flow when school is in session and school sporting events. A school zone of 25 mph during the appropriate times would be indicated based on this study.

DESCRIPTION OF SEGMENT: Baker Carter Road- 35 mph requesting School Zone from Ga 81 to Park Place Drive.

APPROVED BY:

	ault Report Title Preferences to	ult Report Title Preferences to Define Titles													39
Section 4,	Code: ion ID:	0 Baker Ca	ter									Comment 1: Comment 2: Comment 3:			
Loca	ation 1: Location 2:	Baker Carter Hwy 81	rter									Comment 3: Comment 4:	τ x		
Loca	Location 3:											Latitude:	0	0.000000	
Loca	ocation 4:						Averag	Averaged Daily Totals	tals			Longitude:	0	.000000	
Com	Combined														
		<= 15 >15 to 20 >20 to 25 >25 to 30 >30 to 35 >35 to 40 >40 to 45 >45 to 50	o 20 💈	>20 to 25	>25 to 30	>30 to 35	>35 to 40	>40 to 45	>45 to 50	>50 to 55	>50 to 55 >55 to 60 >60 to 65 >65 to 70	>60 to 65	>65 to 70	> 70	Total
	Sunday	2	ω	8	26	104	385	593	260	60	15	2	1	0	1,459
7	Monday	S	ω	6	13	36	108	118	89	16	0	0	0	0	373
L	Tuesday	0	0	0	0	0	0	0	0	0	0	0	0	0	0
Wec	Wednesday	0	0	0	0	0	0	0	0	0	0	0	0	0	0
TI	Thursday	11	6	12	27	165	436	606	264	69	6	2	0	0	1,604
	Friday	20	12	29	63	208	687	841	399	79	16	S	2	0	2,361
S	Saturday	3	-	5	25	124	457	639	293	76	10	6	3	1	1,643
	Total	41	25	60	154	637	2,073	2,797	1,284	300	47	15	9	-	7,440

Site Code: Station ID: Location 1: Location 2: Location 3: Location 4:	0 Baker Carter Hwy 81	Volume Sorted by Speed for 5/18/2023 to 5/22/2023	Comment 1: Comment 2: Comment 3: Comment 4: Latitude: Longitude:	0.000000 0.000000
Combined				
Speed Volum	e			
(MPH) 15	2			
16	2			
	<u>7</u>] 1			
19 1	0			
20	2			
	<u>3</u> 1			
23	6			
24 1 25 2	4			
26	7			
	6			
29 4				
30 6	7			
31 4 32 13	6			
33 7	9	·		
34 19 35 28	9			
36 23	3			
37 54 38 24				
39 54]	
40 75	6			
41 37 42 76				
43 70	0			
44 26 45 52	9			
46 22	5			
47 41 48 26				
48 28	2			
50 12	6			
51 5 52 9				
53 4	8			
54 1 55 3	4			
56 1	0			
57 1 58	2			
	<u>•</u> 4			
60	3			
61 62	7			
63	1			
64 65	1			

Site Code:			Comment 1:	
Station ID:	0		Comment 2:	
Location 1:	Baker Carter		Comment 3:	
Location 2:	Hwy 81		Comment 4:	
Location 3:	-		Latitude:	0.000000
Location 4:		Volume Sorted by Speed for 5/18/2023 to 5/22/2023	Longitude:	0.000000
			-	

Direction X, Lane 1

Speed V	/olume					
(MPH)						
15	1					
16	5					
17	4					
18	0					
19	09					
20	2					
21	2]					
22	5					
23	6					
23	5					
24	17					
25						
26 27	0					
27	23					
28	9					
29	16					
30	30					
31	16					
32	52					
33	35					
34	85					
34 35	132					
36	101	 				
37	226	 	 			
38	122		 			
38 39	256	 ······	 			
401	389		 			
40	389	 	 		······	
41	169			· · · · · · · · · · · · · · · · · · ·	<u> </u>	
41 42	169 424	 	 			
41 42 43	169 424 366	 	 			
41 42 43 44	169 424 366 135			· · · · · · · · · · · · · · · · · · ·		
41 42 43 44 45	169 424 366 135 285			· · · · · · · · · · · · · · · · · · ·]
41 42 43 44 45 46	169 424 366 135 285 114			· · · · · · · · · · · · · · · · · · ·		
41 42 43 44 45 46 47	169 424 366 135 285 114 214			· · · · · · · · · · · · · · · · · · ·		
41 42 43 44 45 46 47 48	169 424 366 135 285 114 214 135			· · · · · · · · · · · · · · · · · · ·		
41 42 43 44 45 46 47 48 49	169 424 366 135 285 114 214 135 48			· · · · · · · · · · · · · · · · · · ·		
41 42 43 44 45 46 47 48 49 50	169 424 366 135 285 114 214 135 48 53					
41 42 43 44 45 46 47 48 49 50 51	169 424 366 135 285 114 214 135 48 53 25					
41 42 43 44 45 46 47 48 49 50 51 52	169 424 366 135 285 114 214 135 48 53 25 48					
41 42 43 44 45 46 47 48 49 50 51 51 52 53	169 424 366 135 285 114 214 135 48 53 25 48 24					
41 42 43 44 45 46 47 48 49 50 51 51 52 53	169 424 366 135 285 114 214 135 48 53 25 48 24 7					
41 42 43 44 45 46 47 48 49 50 51 51 52 53 54 55	169 424 366 135 285 114 214 135 48 53 25 48 24 7 12					
41 42 43 44 45 46 47 48 49 50 51 51 52 53 54 55 56	169 424 366 135 285 114 214 135 48 53 25 48 24 7 12 4					
41 42 43 44 45 46 47 48 49 50 51 52 53 51 52 53 54 55 56 57	169 424 366 135 285 114 214 135 48 53 25 48 24 7 12 4					
41 42 43 44 45 46 47 48 49 50 51 52 53 51 52 53 54 55 56 57	169 424 366 135 285 114 214 135 48 53 25 48 24 7 12 4 7					
41 42 43 44 45 46 47 48 49 50 51 52 53 51 52 53 54 55 55 56 57 58	169 424 366 135 285 114 214 135 48 53 25 48 24 7 12 4 7 12 4 7 1					
41 42 43 44 45 46 47 48 49 50 51 51 52 53 51 52 53 54 55 56 57 58 59	169 424 366 135 285 114 214 135 48 53 25 48 24 7 12 4 7 12 3					
41 42 43 44 45 46 47 48 49 50 51 51 52 53 51 52 53 54 55 55 56 57 58 59 60	169 424 366 135 285 114 214 135 48 53 25 48 24 7 12 4 7 12 4 7 1 3 1					
41 42 43 44 45 46 47 48 49 50 51 51 52 53 54 55 55 56 57 58 59 60 61	169 424 366 135 285 114 214 135 48 53 25 48 24 7 12 4 7 1 3 1 3					
41 42 43 44 45 46 47 48 49 50 51 51 52 53 54 55 55 56 57 58 59 60 61 62	169 424 366 135 285 114 214 135 48 53 25 48 24 7 12 4 7 12 4 7 1 3 1 3 1 3 1					
41 42 43 44 45 46 47 48 49 50 51 52 53 54 55 56 57 58 59 60 61 62 63	169 424 366 135 285 114 214 135 48 53 25 48 24 7 12 4 7 12 4 7 1 3 1 3 1 3					
41 42 43 44 45 46 47 48 49 50 51 52 53 54 55 56 57 58 59 60 61 62 63 64	169 424 366 135 285 114 214 135 48 53 25 48 24 7 12 4 7 12 4 7 12 4 7 1 3 1 3 1 0 0					
41 42 43 44 45 46 47 48 49 50 51 52 53 54 55 56 57 58 59 60 61 62 63	169 424 366 135 285 114 214 135 48 53 25 48 24 7 12 4 7 12 4 7 1 3 1 3 1 3					

Site Code: Station ID: Location 1: Location 2: Location 3: Location 4:	0 Baker Carter Hwy 81	Volume Sorted	by Speed for 5/18/2023	s to 5/22/2023	Comment 1: Comment 2: Comment 3: Comment 4: Latitude: Longitude:	0.000000 0.000000
Direction X, La	ne 2					
Speed Volume 15 16 17 18 19 20 21 22 23 24 25 1	e 1 0 3 1 1 1 0 7 6 0 9					
27 1	7					
	7					
29 3 30 3	7					
31 3	0					
32 8	7					
33 4						
34 11 35 15						
36 13	2					
37 31						
38 11 39 28						
40 36						
41 20	3)
42 34	4					
43 33 44 13			<u> </u>			
45 24						
46 11	1					
47 19 48 12			2			
48 12						
50 7	3					
51 2	8					
52 4 53 2						
54	7					
55 1	9					
56	6					
57 58	5					
59	1					
60	2					
61 62	4 2					
	<u>2 </u> 1					
64	1					

AN ORDINANCE TO AMEND THE CODE OF ORDINANCES OF THE CITY OF LOGANVILLE, GEORGIA, CHAPTER 10 – BUSINESSES, BY ADDING ARTICLE VII. – DONATION DROP BOX ORDINANCE FOR THE PURPOSE OF REGULATING DONATION DROP BOXES

THE COUNCIL OF THE CITY OF LOGANVILLE HEREBY ORDAINS:

ARTICLE I.

The Code of Ordinances of the City of Loganville, Georgia, Chapter 10 – Businesses, Article VII. – Donation Drop Box Ordinance, Sections 10-251 - 10-255 is hereby added to the Code of Ordinances by implementing the below text amendment as follows:

SEE **"EXHIBIT A"** ATTACHED HERETO AND INCORPORATED HEREIN BY REFERENCE FOR THE COMPLETE TEXT AMENDMENT.

Note: Text which is underlined shall be added to the Code of Ordinances of the City of Loganville.

ARTICLE II.

All ordinances or parts of ordinances in conflict herewith are hereby repealed.

ARTICLE III.

This ordinance shall take effect from and after its adoption by the Mayor and Council of the City of Loganville, Georgia.

This 13th day of July, 2023.

CITY OF LOGANVILLE, GEORGIA

By:_____(SEAL)

Skip Baliles, Mayor

Attest:_____(SEAL)

Danny Roberts, City Manager

EXHIBIT "A"

CHAPTER 10 – BUSINESS

ARTICLE VII. – DONATION DROP BOXES

Sec. 10-251. - Purpose.

The purpose of this article is to regulate the placement of unattended donation drop boxes within the City. The procedures and requirements of this article are intended to: promote the community's health, safety, and welfare by regulating unattended donation boxes for clothing or other salvageable personal property; ensuring that unattended donation boxes do not pose a hazard to pedestrian and vehicular traffic; ensure that material is not allowed to accumulate outside of the unattended donation boxes where it can be scattered by adverse weather conditions, animal contacts, and human activities; and establish criteria that avoid attracting vermin, unsightliness, and public health hazards. Donation drop boxes shall be subject to the following regulations.

Sec. 10-252. - Registration required.

(a) All existing donation drop boxes erected on land within the City shall, within one hundred eighty (180) days of the effective date of this article, be registered with the Planning and Development Department for the City. Any new donation drop boxes erected in the City of Loganville after the adoption of this Ordinance or donation drop boxes existing prior to July 13, 2023 which are relocated on any lot within the City, shall register with the Planning and Development Department. Registration of the donation drop boxes shall be accompanied by:

(1) Written and notarized approval from the property owner consenting to the placement of the donation drop box(es) on their property as well as an acknowledgment that the property owner has received a copy of these regulations and is aware of the requirements and the penalties and fines associated with non-compliance. This approval must include the name, physical address, and phone number of the property owner as well as the physical address and parcel ID number of the site where the donation drop box(es) will be located;

(2) A site plan or drawing depicting the size (height, width, and length) and location of any and all donation drop boxes located on the property; and

(3) Information identifying the organization(s) responsible for maintenance and monetary proceeds of the donation drop box(es), including a physical address, contact name, phone number, and website (if applicable) for the organization(s).

(b) Donation drop boxes not registered with the Planning and Development Department within the prescribed timeframe shall be removed at the expense of the property owner, and may be subject to enforcement and fines pursuant to this article. For the first year of this program, staff will hold

in abeyance any removal of donation drop boxes until July 13, 2024, to provide additional time to educate donation drop box operators and property owners about the requirements of this Code.

(c) The registration of the donation drop box shall be valid for a period of five (5) years after which the owner or operator of the donation drop box shall be required to reregister with the City. The registration fee per donation drop box is twenty-five dollars (\$25.00).

Sec. 10-253. - Design, location safety, and maintenance requirements.

(a) Donation drop boxes shall not be allowed in any residential zoning district, except on properties of places of worship which shall be allowed as a special exemption in this article.

(b) Donation drop boxes are permitted only on properties where there is an active primary use.

(c) Donation drop boxes shall not be permitted on vacant lots or abandoned property.

(d) Donation drop boxes must be placed on a paved or concrete surface and be located to the side or rear of the lot (behind the front line of the principal building on site). The location of the donation drop boxes must meet the minimum setback requirements for the lot and the boxes shall not be placed in any required buffer, landscape strip, fire lane, loading zone, drive aisles, or circulation area identified as required under the Land Development and Related Ordinances for the City.

(e) The donation drop boxes are not permitted to be located in a manner that obstructs visibility at intersections or at any other location that may cause hazardous conditions, constitute a threat to public safety, or create a condition detrimental to surrounding land uses.

(f) The maximum size for any donation drop box shall be five (5) feet in width by five (5) feet in depth and seven (7) feet in height.

(g) Donation boxes shall be painted or stained with a low reflectance and subtle, neutral, or earthtone color scheme. High-intensity colors, black, or fluorescent colors are not permitted.

(h) When multiple donation drop boxes are located on an individual property, they must be adjacent to one another. When it is not feasible to place donation drop boxes adjacent to one another, then they must not be located within the same viewshed.

(i) The total allowable number of donation drop boxes shall be based on the size of the parcel on which the donation drop box is located with the following limitations:

(1) Property equal to or less than one (1) acre shall have a maximum of one (1) donation drop box.

(2) Property greater than one (1) acre shall be allowed one (1) additional donation drop box per each one (1) additional full acre.

(j) All donation drop boxes must be designed so that they are secured from unauthorized access.

(k) All donation drop boxes shall have the following clearly identified, in writing on the face of the box:

(1) Specific items and materials requested for donation.

(2) Information identifying the organization(s) responsible for the maintenance and monetary proceeds of the donation drop box including a contact name, phone number, physical address, and website (if applicable) for the organization(s).

(3) Statement that no items or materials may be left outside of the box.

(4) Statement that the box is not intended for refuse disposal and liquids are prohibited (i.e. "Do not use for garbage, candy or food wrappers, drink bottles, etc.")

(5) In addition to the requirements above, a city-issued registration sticker shall be affixed to the front face of the donation drop box.

(1) Each donation drop box must be regularly emptied of its contents so that it does not overflow.

(m) All donated items must fit and be contained in the donation drop box. Donated items or materials shall not remain or be allowed outside of donation drop boxes and the areas around each box. The owner or operator of the donation drop box, as well as the property owner of the parcel, shall be responsible for maintaining the area around each donation drop box so that it is free of litter, garbage, and any other undesirable material.

(n) Failure to maintain the donation drop box or the area surrounding the donation drop box may result in the removal of the donation drop box, at the expense of the property owner and/or owner or operator of the donation drop box, and the property owner and/or owner or operator of the donation drop box shall be prohibited from future donation drop boxes being allowed on this site for a period of five (5) years.

(o) The property owner may remove the donation drop box from their property at any time regardless of a valid registration by the City.

Sec. 10-254. - Waivers.

A waiver of the total allowable size and number of donation drop boxes and/or the registration fee per donation drop box may be requested by submitting a letter to the Planning and Development Department Director, or his/her designee, that demonstrates compliance with the following conditions:

(1) The site is solely occupied by a public, educational, not-for-profit, or religious use or facility with adequate written proof of such organizational status.

(2) The location, design, and maintenance of the donation drop box(es) are otherwise in conformance with this article.

Sec. 10-255. - Notice to violation.

(a) If a violation of this article is documented, the property owner and/or operator of the donation drop box shall be responsible for ensuring compliance with the regulations of this section.

(b) With the first violation of this article, the property owner and/or operator of the donation drop box shall be required to provide a written plan to the Planning and Development Department Director, or his or her designee, to ensure full compliance with the regulations contained in this section within five (5) days. The property owner and/or operator of the donation drop box shall be subject to a fine of one hundred dollars (\$100.00).

(c) With the second violation of this article, the property owner and/or operator of the donation drop box shall be required to show records and logs for compliance with this article and will be required to hire a private company to assist them in ongoing compliance with this Article. The property owner and/or operator of the donation drop box shall be subject to a fine of five hundred dollars (\$500.00).

(d) With the third or any additional violation of this article, the property owner and/or operator of the donation drop box shall be required to remove the donation drop box from the property at the expense of the property owner and/or operator of the donation drop box within thirty (30) days of the notice of violation. The property owner shall be suspended from having a donation drop box at this location for a period of five (5) years and shall be suspended from operating any new donation drop boxes within the City for a period of five (5) years. The property owner and/or operator of the donation drop box shall be subject to a fine of one thousand dollars (\$1,000.00).



RUSSELL Section 9, Item B. R. MICHAEL MALCOM PAUL L. ROSENTHAL DONALD A. WRIGHT, III JARED M. CAMPBELL

From the desk of Paul L. Rosenthal, Esq. plr@prestonmalcom.com

July 5, 2023

VIA EMAIL ONLY TO droberts@loganville-ga.gov

Mr. Danny Roberts 4303 Lawrenceville Road Loganville, GA 30052

Re: <u>Legal Services Provided by Preston & Malcom, P.C. as City Attorney for the City of</u> <u>Loganville, Georgia</u>

Danny:

I understand that the Mayor and Council may take up consideration of my appointment as City Attorney at the July Council meeting on July 13, 2023, removing the Interim designation originally placed on my role back in March of this year. I have enjoyed being able to dig into the legal needs of Loganville with you, the Mayor, City Council and City staff. I am happy to remain on with the City as City Attorney moving forward should the City Council so desire. As you and I have discussed previously, in an effort to simplify my billing processes, to allow for me to focus my efforts on providing high quality legal services on the City's behalf and in an effort to assist the City of Loganville in normalizing its budgeting needs relative to its legal expenses, especially given the continuing increase in demand for legal services on behalf of the City, this letter will serve as a Memorandum of Understanding ("MOU") between the City and my firm concerning legal services provided by my firm as City Attorney for the City of Loganville. This MOU is intended to apply to the Fiscal Year of 2023-2024 but the arrangement called for herein will continue in effect beyond Fiscal Year 2023-2024 unless and until altered by either the City or my firm. Either party may alter the terms of this MOU or terminate our services as City Attorney at any time with written notice to the other party. My firm serves at the pleasure of the Mayor and City Council pursuant to Section 4.12 of the City's Charter.

Pursuant to this MOU, my firm will provide general legal services to the City on an as-needed basis as further outlined herein at a flat rate of \$15,000.00 per month. We will invoice the City on a bi-



Section 9, Item B. Page 2 of 3

monthly basis for said services at the mid-point of each bi-monthly period. Each bi-monthly invoice will also include a line item for reimbursement of any out-of-pocket expenses incurred by my firm on behalf of the City. This flat fee arrangement described herein will cover my firm's general legal services to the Mayor and Council as well as the City's departments and inferior boards for which other counsel is not already retained. These services will include, but are not limited to: attending all meetings as requested; conducting appropriate legal research; drafting legal opinions as needed; negotiating, editing and drafting contracts; drafting and revising policies, resolutions and ordinances; providing general counsel and legal advice as requested to the Mayor, Council, the City Manager, and any Department Heads and/or Directors; responding to Open Records Request when requested; advising the Mayor, Council and City Manager concerning litigation being handled by panel counsel assigned by the City's insurance carriers; and the like.

This flat fee arrangement will NOT include the following legal services: 1. Bond transactions that are regularly paid from the costs of the issuance of the bonds as a percentage of bond counsel's fee consistent with customary practice; 2. Any contingency fee matters separately contracted for between my firm, the City and potentially other law firms related to specific matters outside the scope of general legal services as City Attorney; 3. Any appellate litigation involving the City before any appellate court of competent jurisdiction in which myself or my firm appears on behalf of the City or any of its elected officials or employees; 4. Any litigation in which myself or my firm serves as counsel of record on behalf of the City or any of its elected officials or employees in any US District Court or any of the Federal courts; 5. Any litigation in any Superior or State court of this state where myself and my firm serve as lead counsel in the matter and such matter involves significant litigation including depositions, motions, bench or jury trials and the like; 6. Legal services provided to the City by other legal counsel specifically retained for certain matters, either by the City's insurance carriers or directly by the City, for specialized matters outside the general scope of City Attorney legal services; 7. Real Estate Transactional matters handled by my firm on behalf of the City and all costs and fees related thereto such as Title Insurance, Escrow Fees, Title Abstract Fees, Recording Fees, and the like; 8. Solicitor work in the City of Loganville Municipal Court; and, 9. Legal Services for the Loganville Development Authority. Any litigation that my firm handles on behalf of the City identified above in Items 3, 4 and 5 will be billed at our then currently existing municipal hourly rates.

In light of this flat fee arrangement, my firm will no longer provide itemized invoices for our services covered by this flat fee arrangement detailing our timekeeping activities on behalf of the City; however, itemized invoices will be provided to the City wherever requested for specific projects that have certain cost recoupment elements to them such as CDBG projects, etc. Those itemized invoices will be netted from the total flat fee amount due for the relevant billing periods, i.e., there will be no additional cost to the City for these itemized invoiced projects.



Section 9, Item B. Page 3 of 3

Please do not hesitate to contact me should you have any questions regarding this MOU or anything else concerning our work on behalf of the City as your City Attorney. I appreciate you and the Council's continued trust in me and my firm to serve the City of Loganville as your City Attorney.

Sincerely,

Paul L. Rosenthal, Esq.

PLR/keg

Y:\Client Files\PLR\City of Loganville\Billing\2023.07.05 Ltr to D. Roberts re Flat Fee Billing.docx



CITY COUNCIL MEETING MINUTES

Thursday, June 08, 2023 at 6:30 PM

Council Chambers

1. CALL TO ORDER

Mayor Skip Baliles called the meeting to order at 6:30pm. PRESENT Mayor Skip Baliles Council Member Bill DuVall Council Member Anne Huntsinger Council Member Melanie Long Council Member Branden Whitfield

ABSENT

Council Member Jay Boland Council Member Linda Dodd

- A. Invocation and Pledge to the Flag
 Rev. Bobby Reidling, Interim Pastor Loganville United Methodist Church gave the invocation and Council Member Bill DuVall led the pledge to the flag.
- B. Adoption of Agenda

Motion made by Council Member Huntsinger, Seconded by Council Member DuVall to approve the agenda with the addition of the budget presentation and an equipment purchase to the agenda. Voting Yea: Council Member DuVall, Council Member Huntsinger, Council Member Long, Council Member Whitfield.

Motion carried 4-0.

2. CONSENT AGENDA

Motion made by Council Member DuVall to approve the consent agenda as follows:

- A. Year End Budget Adjustments
- B. Hwy 78 / Publix Survey NTE \$34,000.00
- C. IGA with Walton County for 2025 & 2028 Aerials
- D. 05-11-2023 Regular Council Meeting Minutes
- E. 05-15-2023 Called Council Meeting Minutes
- F. May Financial Report

Seconded by Council Member Whitfield.

Voting Yea: Council Member DuVall, Council Member Huntsinger, Council Member Long, Council Member Whitfield.

Motion carried 4-0.

3. PLANNING & DEVELOPMENT COMMITTEE REPORT

A. Amend Zoning Ordinance 119-83, 119-87

Motion made by Council Member Huntsinger, Seconded by Council Member DuVall. Voting Yea: Council Member DuVall, Council Member Huntsinger, Council Member Long, Council Member Whitfield.

Motion carried 4-0.

4. FINANCE / HUMAN RESOURCES COMMITTEE REPORT

A. Presentation of FYE 06/30/2024 Budget

City Manager Danny Roberts presented the proposed FYE 06-30-2024 Budget to the Mayor and Council. A called meeting will be held 06-15-2023 to approve the budget.

5. PUBLIC UTILITIES / TRANSPORTATION COMMITTEE REPORT

 A. Purchase of John Deere 60G Compact Excavator - \$122,230.55
 Motion made by Council Member DuVall to approve the purchase from the General Fund. Seconded by Council Member Whitfield.
 Voting Yea: Council Member DuVall, Council Member Huntsinger, Council Member Long, Council Member Whitfield.

Motion carried 4-0.

6. ADJOURNMENT

Motion made by Council Member Huntsinger, Seconded by Council Member DuVall. Voting Yea: Council Member DuVall, Council Member Huntsinger, Council Member Long, Council Member Whitfield.

Motion carried 4-0.

Meeting adjourned at 7:03pm.

Skip Baliles Mayor Kristi Ash Deputy Clerk



CALLED CITY COUNCIL MEETING MINUTES

Thursday, June 15, 2023 at 6:30 PM

Council Chambers

1. CALL TO ORDER

Mayor Skip Baliles called the meeting to order at 6:31pm. PRESENT Mayor Skip Baliles Council Member Jay Boland Council Member Bill DuVall Council Member Anne Huntsinger Council Member Melanie Long Council Member Branden Whitfield

ABSENT Council Member Linda Dodd

2. MAYOR AND COUNCIL ITEMS

Motion made by Council Member Huntsinger to adopt the agenda. Seconded by Council Member Boland.

Voting Yea: Council Member Boland, Council Member DuVall, Council Member Huntsinger, Council Member Long, Council Member Whitfield.

Motion carried 5-0.

A. Adoption of FYE 06/30/2024 Budget and Appropriations Ordinance

City Manager Danny Roberts presented the proposed FYE 06-30-2024 Budget and Appropriations Ordinance to the Council for their consideration.

Motion made by Council Member Huntsinger to approve the FYE 06-30-2024 Budget and Appropriations Ordinance. Seconded by Council Member DuVall.

Voting Yea: Council Member Boland, Council Member DuVall, Council Member Huntsinger, Council Member Long, Council Member Whitfield.

Motion carried 5-0.

B. 2023/2024 Insurance Renewal

Motion made by Council Member Huntsinger to approve the 2023/2024 Insurance Renewal Property and Liability Premium \$355,287.00 and Cyber Liability Premium \$25,808.00. Seconded by Council Member Boland.

Voting Yea: Council Member Boland, Council Member DuVall, Council Member Huntsinger, Council Member Long, Council Member Whitfield.

Motion carried 5-0.

3. CITY ATTORNEY'S UPDATES / REPORTS

A. Updates / Reports

City Attorney Paul Rosenthal explained that Kathryn Zickert with Smith, Gambrell & Russell, LLP has asked for a conflict waiver from the City of Loganville. He further explained that the Bond Counsel for the City back in 2018 was Jim Monacell with Smith, Gambrell & Russell, LLP. Ms. Zickert has been hired by a client and it is anticipated that she will assist them in a rezoning application. Mr. Rosenthal does not believe that this would create a conflict due to the fact that the City's relationship with SGR was over 5 years ago and Mr. Monacell is no longer with the firm. He recommended that the City approve this conflict waiver as requested.

Motion made by Council Member Huntsinger, Seconded by Council Member Boland. Voting Yea: Council Member Boland, Council Member DuVall, Council Member Huntsinger, Council Member Long, Council Member Whitfield.

Motion carried 5-0.

4. ADJOURNMENT

Motion made by Council Member Huntsinger, Seconded by Council Member Boland. Voting Yea: Council Member Boland, Council Member DuVall, Council Member Huntsinger, Council Member Long, Council Member Whitfield.

Motion carried 5-0.

Meeting adjourned at 6:47pm.

Skip Baliles Mayor Kristi Ash Deputy Clerk

Section 10, Item D. Incom

City of Loganville



t

Account Summary For Fiscal: 2022-2023 Period Ending: 06/30/2023

		Original Total Budget	Current Total Budget	MTD Activity	YTD Activity	YTD Activity + Encumbrances	Budget Remaining
Fund: 100 - General Fund							
Department: 0000 - No	on-Departmental						
100-0000-311100	Real Property Taxes - Current	6,300,000.00	6,300,000.00	0.00	6,852,956.42	6,852,956.42	-552,956.42
<u>100-0000-311131</u>	Motor Vehicle Tax - Current	40,000.00	40,000.00	2,210.53	38,297.65	38,297.65	1,702.35
100-0000-311132	Mobile Home Tax - Current	7,000.00	7,000.00	695.67	6,929.51	6,929.51	70.49
<u>100-0000-311133</u>	Intangible Tax - Current	120,000.00	120,000.00	10,222.40	119,312.01	119,312.01	687.99
100-0000-311300	Personal Property - Current	425,000.00	425,000.00	0.00	442,504.49	442,504.49	-17,504.49
100-0000-311315	Motor Vehicle Tavt Taxes	450,000.00	450,000.00	58,031.82	640,573.81	640,573.81	-190,573.81
100-0000-311600	Real Estate Transfer Tax	45,000.00	45,000.00	4,602.34	39,791.24	39,791.24	5,208.76
100-0000-311700	Electric Franchise Tax	610,000.00	610,000.00	0.00	662,664.45	662,664.45	-52,664.45
100-0000-311730	Gas Franchise Tax	92,000.00	92,000.00	0.00	104,969.30	104,969.30	-12,969.30
100-0000-311750	Television Cable Franchise Tax	125,000.00	125,000.00	0.00	117,746.92	117,746.92	7,253.08
<u>100-0000-311760</u>	Telephone Franchise Tax	6,600.00	6,600.00	0.00	4,933.88	4,933.88	1,666.12
100-0000-313100	Local Option Sales Tax & Use Tax	1,800,000.00	1,800,000.00	158,645.64	1,896,169.47	1,896,169.47	-96,169.47
100-0000-314100	Excise Tax By Drink	35,000.00	35,000.00	3,558.90	41,149.09	41,149.09	-6,149.09
100-0000-314200	Alcoholic Beverage Excise Tax	460,000.00	460,000.00	38,051.82	436,711.31	436,711.31	23,288.69
100-0000-316100	Business & Occupation Taxes	500,000.00	500,000.00	3,459.42	562,464.87	562,464.87	-62,464.87
<u>100-0000-316200</u>	Insurance Premium Taxes	900,000.00	900,000.00	0.00	1,207,997.04	1,207,997.04	-307,997.04
<u>100-0000-316400</u>	Energy Excise Tax Gw	500.00	500.00	138.03	1,480.88	1,480.88	-980.88
<u>100-0000-319110</u>	Real Property Tax Penalties	25,000.00	25,000.00	107.42	30,749.82	30,749.82	-5,749.82
<u>100-0000-319120</u>	Personal Property Tax Penalties	5,000.00	5,000.00	187.34	7,149.46	7,149.46	-2,149.46
<u>100-0000-319500</u>	Fifa	8,000.00	8,000.00	150.00	6,400.00	6,400.00	1,600.00
<u>100-0000-321110</u>	Beer & Wine License / Permit	32,000.00	32,000.00	0.00	31,600.00	31,600.00	400.00
100-0000-321140	Liquor License / Permit	35,000.00	35,000.00	0.00	37,550.00	37,550.00	-2,550.00
100-0000-322200	Sign Permits	6,000.00	6,000.00	100.00	5,100.00	5,100.00	900.00
100-0000-322240	Development Permits	7,000.00	7,000.00	0.00	4,460.00	4,460.00	2,540.00
100-0000-323100	Building Permits	200,000.00	200,000.00	10,760.30	310,815.72	310,815.72	-110,815.72
100-0000-323190	Fire Inspections	60,000.00	60,000.00	3,227.28	63,399.12	63,399.12	-3,399.12
100-0000-331150	Lci Study Grant	125,000.00	125,000.00	0.00	0.00	0.00	125,000.00
100-0000-334500	Miscellaneous Grants	0.00	0.00	0.00	28,720.00	28,720.00	-28,720.00
100-0000-335120	Intergovernmental Revenues	55,000.00	55,000.00	0.00	143,807.30	143,807.30	-88,807.30
100-0000-335121	Lmig Road Work	137,552.00	137,552.00	0.00	139,734.35	139,734.35	-2,182.35
100-0000-337102	Dea Reimbursement	0.00	0.00	0.00	3,732.08	3,732.08	-3,732.08
100-0000-338000	Housing Auth - In Lieu Of Taxes	2,500.00	2,500.00	2,633.00	2,633.00	2,633.00	-133.00
100-0000-341120	Probation Fee	200,000.00	200,000.00	17,941.24	193,528.14	193,528.14	6,471.86
100-0000-341300	Administrative Fee - Capital Recove	50,000.00	50,000.00	598.70	91,445.75	91,445.75	-41,445.75
100-0000-341301	Engineering Plan Review Fees	15,000.00	15,000.00	0.00	13,228.20	13,228.20	1,771.80
100-0000-341302	Administrative Plan Review Fees	50,000.00	50,000.00	1,444.94	148,962.37	148,962.37	-98,962.37
100-0000-341303	Annexation Application			0.00	1,500.00	1,500.00	-1,500.00
100-0000-341304	Alcoholic Beverage Application	0.00 1,600.00	0.00 1,600.00	0.00	1,500.00	0.00	1,600.00
100-0000-341305	U 11				5,000.00		
100-0000-341306	Rezoning Application	1,500.00	1,500.00	0.00		5,000.00	-3,500.00 1,200.00
100-0000-341390	Variance Application	1,500.00	1,500.00	0.00	300.00	300.00	
100-0000-341391	Epd - Npdes Fees	4,000.00	4,000.00	0.00	902.40	902.40	3,097.60
100-0000-341391	Sign Reimbursements	0.00	0.00	0.00	50.00	50.00	-50.00
100-0000-341400	Land Disturbance Permit	2,000.00	2,000.00	0.00	2,078.20	2,078.20	-78.20
	Printing & Duplicating Services	500.00	500.00	32.88	878.85	878.85	-378.85
<u>100-0000-341700</u> 100 0000 342120	Admin Charges	60,000.00	60,000.00	6,525.00	69,900.00	69,900.00	-9,900.00
<u>100-0000-342120</u>	Accident Reports	6,500.00	6,500.00	865.00	8,290.00	8,290.00	-1,790.00
<u>100-0000-342320</u>	Fingerprinting Fees	250.00	250.00	-58.25	167.00	167.00	83.00
100-0000-346400	Background Check Fees	5,000.00	5,000.00	740.00	10,070.00	10,070.00	-5,070.00
100-0000-349300	Bad Check Fees	200.00	200.00	30.00	90.00	90.00	110.00
100-0000-351170	Municipal Court Fines	500,000.00	500,000.00	15,195.00	319,061.00	319,061.00	180,939.00
100-0000-351171	Code Enforcement Fines	200.00	200.00	100.00	1,050.00	1,050.00	-850.00

Income Statement				For	Fiscal: 2022-20	23 Pe Section	10, Item D.
income statement		Original	Current	101	113cal. 2022-20	YTD Activity +	Budget
		Total Budget	Total Budget	MTD Activity	YTD Activity	Encumbrances	Remaining
100-0000-351175	Fire Fines And Fees	0.00	0.00	0.00	850.00	850.00	-850.00
100-0000-361000	Interest Revenues	5,000.00	5,000.00	2,449.61	38,552.39	38,552.39	-33,552.39
100-0000-371250	Police Fund Donations	1,000.00	1,000.00	4,200.00	4,590.08	4,590.08	-3,590.08
100-0000-371300	D.A.R.E. Fund Donations	3,000.00	3,000.00	0.00	0.00	0.00	3,000.00
100-0000-389000	Bank Charges & Misc.	3,000.00	3,000.00	8,764.19	8,874.84	8,874.84	-5,874.84
100-0000-389150	Rental Receipts	40,000.00	40,000.00	2,575.00	117,462.50	117,462.50	-77,462.50
100-0000-389175	Event Receipts	60,000.00	60,000.00	16,734.28	121,127.18	121,127.18	-61,127.18
<u>100-0000-391220</u>	Transfers In - Sanitation Fund	300,000.00	300,000.00	0.00	0.00	0.00	300,000.00
100-0000-391230	Transfer In - Hotel/Motel	40,000.00	40,000.00	1,106.75	40,795.66	40,795.66	-795.66
100-0000-392000	Sale Of Surplus Property	0.00	0.00	-410.00	101,250.18	101,250.18	-101,250.18
De	epartment: 0000 - Non-Departmental Total:	13,964,402.00	13,964,402.00	375,616.25	15,292,507.93	15,292,507.93	-1,328,105.93
Department: 1100 - Legi	islative						
<u>100-1100-511100</u>	Salaries & Wages - Council	48,000.00	48,000.00	4,000.00	46,840.00	46,840.00	1,160.00
100-1100-512200	Fica & Medicare	3,672.00	3,672.00	306.00	3,583.27	3,583.27	88.73
100-1100-512400	Pmts To Retirement Sys	6,400.00	6,400.00	564.74	6,762.09	6,762.09	-362.09
100-1100-512810	Uniforms	1,500.00	1,500.00	0.00	73.46	73.46	1,426.54
100-1100-521201	Legal Expenses	15,000.00	15,000.00	3,896.50	11,534.50	11,534.50	3,465.50
100-1100-521301	Computer Services	1,000.00	1,000.00	21.44	-39.83	-39.83	1,039.83
100-1100-523400	Printing & Binding	250.00	250.00	0.00	0.00	0.00	250.00
100-1100-523500	Travel	2.500.00	2,500.00	0.00	0.00	4,130.34	-1,630.34
100-1100-523600	Dues & Fees	0.00	875.00	0.00	1,365.00	1,365.00	-490.00
100-1100-523700	Education & Training	20,000.00	20,000.00	1,620.00	1,620.00	1,620.00	18,380.00
100-1100-523900	Other	1,000.00	1,000.00	0.00	427.06	427.06	572.94
100-1100-529910	Municipal Meetings	1,000.00	1,000.00	204.44	518.98	518.98	481.02
100-1100-529989	Contingency	1,000.00	125.00	0.00	0.00	0.00	125.00
100-1100-531100	General Supplies & Mater	500.00	500.00	0.00	446.12	446.12	53.88
100-1100-531300	Food	1,000.00	1,000.00	0.00	84.20	84.20	915.80
100-1100-531700	Other Supplies	500.00	500.00	0.00	0.00	0.00	500.00
	 Department: 1100 - Legislative Total:	103,322.00	103,322.00	10,613.12	73,214.85	77,345.19	25,976.81
Department: 1300 - Exe							
100-1300-511100	Salaries & Wages - Executive	260,000.00	260,000.00	28,578.53	258,560.27	258,560.27	1,439.73
100-1300-511300	Overtime Pay	500.00	500.00	0.00	0.00	0.00	500.00
100-1300-512100	Group Insurance	82,000.00	82,000.00	0.00	85,954.55	85,954.55	-3,954.55
100-1300-512200	Fica & Medicare	21,000.00	21,000.00	2,178.36	19,498.58	19,498.58	1,501.42
100-1300-512400	Pmts To Retirement Sys	36,000.00	36,000.00	3,058.89	36,626.70	36,626.70	-626.70
100-1300-512700	Workers Compensation	800.00	800.00	0.00	765.58	765.58	34.42
100-1300-512810	Uniforms	500.00	500.00	77.96	77.96	325.44	174.56
<u>100-1300-521200</u>	Professional Services	5,000.00	5,000.00	0.00	6,777.02	6,777.02	-1,777.02
100-1300-521201	Legal Expenses	6,000.00	6,000.00	6,433.50	10,641.50	10,641.50	-4,641.50
<u>100-1300-521202</u>	Engineering Fees	10,000.00	35,000.00	7,271.00	44,589.50	44,589.50	-9,589.50
100-1300-522204	Building Repairs & Maint	0.00	0.00	0.00	327.06	327.06	-327.06
<u>100-1300-523400</u>	Printing & Binding	0.00	505.00	0.00	749.65	749.65	-244.65
100-1300-523500	Travel	1,000.00	1,000.00	0.00	559.50	559.50	440.50
<u>100-1300-523510</u>	City Manager Car Allowance	9,100.00	9,100.00	1,050.00	8,998.50	8,998.50	101.50
100-1300-523600	Dues & Fees	250.00	250.00	0.00	8,254.02	8,254.02	-8,004.02
100-1300-523700	Education & Training	2,500.00	2,500.00	245.00	1,155.00	2,499.28	0.72
100-1300-523900	Other	3,500.00	3,500.00	0.00	2,905.49	2,990.25	509.75
<u>100-1300-529989</u>	Contingency	1,000.00	1,000.00	0.00	0.00	0.00	1,000.00
100-1300-531100	General Supplies & Mater	1,500.00	1,500.00	0.00	283.56	283.56	1,216.44
<u>100-1300-531101</u>	Office Supplies	1,000.00	1,000.00	0.00	122.36	122.36	877.64
100-1300-531102	Computer Supplies	1,000.00	495.00	0.00	0.00	0.00	495.00
<u>100-1300-531114</u>	Flowers & Plants	500.00	500.00	0.00	276.23	441.97	58.03
100-1300-531300	Food	1,500.00	4,888.00	73.13	4,888.00	4,926.90	-38.90
<u>100-1300-531600</u>	Sm Equip Purchase <\$5,000	1,000.00	1,000.00	0.00	4,617.06	4,617.06	-3,617.06
100-1300-531700	Other Supplies	500.00	500.00	0.00	0.00	0.00	500.00
	Department: 1300 - Executive Total:	446,150.00	474,538.00	48,966.37	496,628.09	498,509.25	-23,971.25
				2			

Income Statement				For	Fiscal: 2022-20	23 Pe Section 1	0, Item D.
		Original Total Budget	Current Total Budget	MTD Activity	YTD Activity	YTD Activity + Encumbrances	Budget Remaining
Department: 1400 - Ele	ections						
<u>100-1400-523301</u>	Advertising Expense	0.00	0.00	0.00	50.00	50.00	-50.00
	Department: 1400 - Elections Total:	0.00	0.00	0.00	50.00	50.00	-50.00
Department: 1510 - Fin	nancial Administration						
100-1510-511100	Salaries & Wages - Gen Adm/Ch	297,205.00	297,205.00	33,201.07	291,375.10	291,375.10	5,829.90
100-1510-511300	Overtime Pay	3,200.00	3,200.00	234.50	1,941.28	1,941.28	1,258.72
100-1510-512100	Group Insurance	101,300.00	101,300.00	0.00	106,056.00	106,056.00	-4,756.00
00-1510-512200	Fica & Medicare	22,985.00	22,985.00	2,494.27	21,723.89	21,723.89	1,261.11
<u>.00-1510-512400</u> .00-1510-512700	Pmts To Retirement Sys	41,650.00	291,650.00	3,496.60	291,867.79	291,867.79	-217.79
00-1510-512810	Workers Compensation	5,900.00	5,900.00	0.00	5,160.12	5,160.12	739.88 -466.49
00-1510-521101	Uniforms Fifa Expense	0.00 1,500.00	0.00 1,500.00	0.00 126.00	466.49 1,540.00	466.49 1,540.00	-466.49 -40.00
00-1510-521200	City Attorney & Retainer	10,000.00	10,000.00	2,263.73	4,679.23	4,679.23	-40.00
00-1510-521202	Engineering Fees	5,000.00	96.00	0.00	0.00	0.00	96.00
00-1510-521203	Audit Fees	20,000.00	20,000.00	5,697.00	9,197.00	9,197.00	10,803.00
00-1510-521205	Cpa Expense	12,000.00	12,000.00	0.00	6,615.00	6,615.00	5,385.00
.00-1510-521207	Codification Of City Code	1,800.00	1,800.00	1,470.00	3,144.37	3,144.37	-1,344.37
00-1510-522201	Office Equip-Rep & Maint	1,000.00	1,000.00	0.00	0.00	0.00	1,000.00
00-1510-523130	General Liability	43,000.00	47,904.00	0.00	47,904.00	47,904.00	0.00
<u>00-1510-523201</u>	Postage	8,500.00	8,500.00	580.89	6,177.58	6,177.58	2,322.42
.00-1510-523301	Advertising Expense	1,500.00	1,500.00	960.00	2,154.00	2,154.00	-654.00
.00-1510-523400	Printing & Binding	1,500.00	1,500.00	0.00	300.00	300.00	1,200.00
00-1510-523600	Dues & Fees	12,000.00	12,000.00	3,140.00	25,558.51	25,558.51	-13,558.51
.00-1510-523700	Education & Training	1,000.00	1,000.00	0.00	229.00	229.00	771.00
.00-1510-523900	Other	1,500.00	3,793.00	215.00	4,312.79	4,312.79	-519.79
<u>00-1510-531100</u>	General Supplies & Materials	3,203.00	3,203.00	1,880.08	6,243.15	6,243.15	-3,040.15
<u>00-1510-531101</u>	Office Supplies	7,000.00	7,000.00	564.51	7,394.11	7,481.88	-481.88
<u>00-1510-531112</u>	Flowers & Plants	500.00	500.00	0.00	284.32	284.32	215.68
00-1510-531600	Sm Equip Purchase <\$5,000	0.00	1,871.00	0.00	1,870.35	1,870.35	0.65
00-1510-531700	Other Supplies	1,000.00	1,000.00	0.00	0.00	0.00	1,000.00
00-1510-541200	Site Improvements	25,000.00	25,000.00	0.00	0.00	0.00	25,000.00
.00-1510-541300	Buildings	25,000.00	20,836.00	0.00	0.00	0.00	20,836.00
00-1510-581200	Principal - Lease	109,501.00	109,501.00	27,599.68	109,500.27	109,500.27	0.73
100-1510-582200	Interest - Leases	23,442.00	23,442.00	5,635.64	23,441.01	23,441.01	0.99
•	ment: 1510 - Financial Administration Total:	787,186.00	1,037,186.00	89,558.97	979,135.36	979,223.13	57,962.87
Department: 1535 - It - 00-1535-511100		122 000 00	122 000 00	16 606 46	1 40 0 44 25	4 4 9 9 4 4 9 5	0.044.25
.00-1535-511300	Regular Pay	132,000.00	132,000.00	16,686.46	140,941.25	140,941.25	-8,941.25
00-1535-512100	Overtime Pay	1,000.00	1,000.00	154.90	1,230.07	1,230.07	-230.07
00-1535-512100	Group Insurance	40,000.00	40,000.00	0.00	29,997.00	29,997.00	10,003.00
00-1535-512200	Fica & Medicare	10,175.00	10,175.00 20,000.00	1,263.60	10,603.50	10,603.50	-428.50
00-1535-512400	Pmts To Retirement Sys Uniforms	20,000.00 750.00	750.00	1,552.97 0.00	17,042.08 698.51	17,042.08 698.51	2,957.92 51.49
00-1535-521208	Professional Service	1,050.00	1,050.00	0.00	849.00	849.00	201.00
00-1535-521301	Computer Services	120,000.00	120,000.00	5,682.16	98,800.21	105,794.21	14,205.79
00-1535-521302	Drug Testing	50.00	50.00	0.00	0.00	0.00	50.00
00-1535-522201	Office Equip-Rep & Maint	32,315.00	32,315.00	3,207.58	33,564.56	33,564.56	-1,249.56
00-1535-522206	Computer Repair & Maint	21,950.00	21,950.00	0.00	9,571.78	8,166.75	13,783.25
00-1535-523130	General Liability	9,311.00	9,311.00	0.00	12,438.40	12,438.40	-3,127.40
00-1535-523200	Telephone	49,930.00	49,930.00	4,796.95	59,142.65	59,142.65	-9,212.65
00-1535-523201	Postage	250.00	250.00	0.00	15.79	15.79	234.21
00-1535-523600	Dues & Fees	1,500.00	1,500.00	0.00	21.00	21.00	1,479.00
00-1535-523700	Education & Training	7,200.00	7,200.00	0.00	330.00	330.00	6,870.00
00 1525 522000	Other	1,000.00	1,000.00	0.00	0.00	0.00	1,000.00
00-1535-523900		800.00	800.00	0.00	789.22	789.22	10.78
	General Supplies & Mater						334.75
00-1535-531100	General Supplies & Mater Office Supplies	1,500.00	1,500.00	47.80	1,165.25	1,165.25	334.73
00-1535-531100 00-1535-531101		1,500.00 1,000.00	1,500.00 1,000.00	47.80	1,165.25	0.00	
00-1535-531100 00-1535-531101 00-1535-531102	Office Supplies						1,000.00 -2,405.80
.00-1535-523900 .00-1535-531100 .00-1535-531101 .00-1535-531102 .00-1535-531600 .00-1535-531700	Office Supplies Computer Supplies	1,000.00	1,000.00	0.00	0.00	0.00	1,000.00

Income Stateme	ent			For	Fiscal: 2022-20	23 Pe	0, Item D.
		Original Total Budget	Current Total Budget	MTD Activity	YTD Activity	YTD Activity + Encumbrances	Budget Remaining
100-1535-542200	Vehicles	40,500.00	48,000.00	0.00	48,000.00	48,000.00	0.00
100-1535-542400	Computer Equipment	0.00	0.00	0.00	0.00	-4,917.00	4,917.00
	Department: 1535 - It - Data Processing/Mis Total:	616,656.00	624,156.00	34,984.68	599,758.45	600,857.69	23,298.31
	i65 - General Gov Building & Pl						
100-1565-511100	ineganar i ay	57,000.00	57,000.00	10,496.36	80,428.59	80,428.59	-23,428.59
100-1565-512100	Group insurance	18,000.00	18,000.00	0.00	38,888.00	38,888.00	-20,888.00
100-1565-512200		4,360.00	4,360.00	780.74	5,860.47	5,860.47	-1,500.47
100-1565-512400	i into i o netire inene o jo	8,000.00	8,000.00	670.60	9,582.65	9,582.65	-1,582.65
100-1565-512700	Workers compensation	8,000.00	8,000.00	0.00	23,441.06	23,441.06	-15,441.06
<u>100-1565-512810</u> 100-1565-521200		1,500.00	1,500.00	0.00	119.95	119.95	1,380.05
100-1565-521200		30,000.00	30,000.00	710.50	36,093.44	36,093.44	-6,093.44
100-1565-521302	Computer Services	0.00 100.00	0.00 100.00	29.99 0.00	59.98 50.00	59.98 50.00	-59.98 50.00
100-1565-522201	Drug Testing Office Equip-Rep & Maint	0.00	0.00	0.00	2,287.76	2,287.76	-2,287.76
100-1565-522203		0.00	0.00	0.00	20,389.76	20,389.76	-20,389.76
100-1565-522204	much a Equip hep a munt	130,000.00	130,000.00	18,838.32	141,986.25	154,399.63	-20,389.70
100-1565-522207		4,500.00	4,500.00	0.00	0.00	0.00	4,500.00
100-1565-523140		17,000.00	17,000.00	0.00	17,000.00	17,000.00	4,500.00 0.00
100-1565-523200	. reperty mounded	0.00	0.00	82.50	330.00	330.00	-330.00
100-1565-523500	•	500.00	500.00	407.31	407.31	407.31	92.69
100-1565-523700		1,000.00	1.000.00	0.00	170.00	170.00	830.00
100-1565-523800	Licenses	100.00	100.00	0.00	0.00	0.00	100.00
100-1565-523900		2,500.00	2,500.00	0.00	52.99	52.99	2,447.01
100-1565-531100	General Supplies & Mater	10,000.00	10,000.00	0.00	10,567.42	10,726.12	-726.12
100-1565-531105	Hand Tools	1,000.00	1,000.00	231.62	456.37	456.37	543.63
100-1565-531210	Water & Sewer Utility	60,000.00	60,000.00	10,463.80	55,574.03	55,574.03	4,425.97
100-1565-531220	Natural Gas	35,000.00	35,000.00	637.25	32,538.19	32,538.19	2,461.81
100-1565-531230	Electricity	190,000.00	190,000.00	12,693.22	140,664.20	140,664.20	49,335.80
100-1565-531600	Sm Equip Purchase <\$5,000	3,000.00	3,000.00	0.00	5,177.82	5,177.82	-2,177.82
100-1565-531700	ether exppres	2,000.00	2,000.00	0.00	1,919.74	1,919.74	80.26
100-1565-541200	Site Improvements	20,000.00	20,000.00	0.00	0.00	0.00	20,000.00
100-1565-542100	Machinery	20,000.00	20,000.00	0.00	0.00	0.00	20,000.00
D	Department: 1565 - General Gov Building & Pl Total:	623,560.00	623,560.00	56,042.21	624,045.98	636,618.06	-13,058.06
Department: 20							
100-2000-511100		222,500.00	222,500.00	21,089.84	156,867.54	156,867.54	65,632.46
100-2000-511300	Overtime Pay	250.00	250.00	19.43	245.48	245.48	4.52
100-2000-512100		60,000.00	60,000.00	0.00	38,153.50	38,153.50	21,846.50
100-2000-512200		15,500.00	15,500.00	1,564.85	11,490.21	11,490.21	4,009.79
<u>100-2000-512400</u> 100-2000-521201		28,000.00	28,000.00	2,382.40	28,526.52	28,526.52	-526.52
100-2000-521201	Legal Expenses	5,000.00	5,000.00	0.00	0.00	0.00	5,000.00
100-2000-521202		25,000.00	25,000.00	2,083.33	25,000.00	25,000.00	0.00
100-2000-521204	Solicitor	14,000.00	14,000.00	1,750.00	19,250.00	19,250.00	-5,250.00
100-2000-521205		20,000.00 3,500.00	20,000.00 3,500.00	2,334.00 0.00	16,197.45 2,690.37	16,197.45 2,690.37	3,802.55 809.63
100-2000-523500		1,000.00	1,000.00	0.00	2,690.37	2,690.37	799.63
100-2000-523600		300.00	300.00	2.23	122.23	122.23	177.77
100-2000-523700		2,500.00	2,500.00	0.00	600.00	600.00	1,900.00
100-2000-523900	Laucation & Hamily	500.00	500.00	6.69	56.69	56.69	443.31
100-2000-531100		3,000.00	3,000.00	-255.00	2,437.95	2,437.95	562.05
100-2000-571010		45,000.00	45,000.00	1,025.43	28,547.77	28,547.77	16,452.23
100-2000-571030		50,000.00	50,000.00	1,404.21	30,388.71	30,388.71	19,611.29
100-2000-571040		25,000.00	25,000.00	449.78	13,279.18	13,279.18	11,720.82
100-2000-571050		7,000.00	7,000.00	641.25	5,042.74	5,042.74	1,957.26
100-2000-571060		52,000.00	52,000.00	4,000.00	47,615.14	47,615.14	4,384.86
100-2000-571090		95,000.00	95,000.00	2,338.47	57,916.99	57,916.99	37,083.01
	Department: 2000 - Judicial Total:	675,050.00	675,050.00	40,836.91	484,628.84	484,628.84	190,421.16
Department: 32	200 - Police						
100-3200-511100		1,860,000.00	1,860,000.00	214,184.24	1,811,826.22	1,811,826.22	48,173.78

Income Statement				For	Fiscal: 2022-202	23 Pe	10, Item D. 3
		Original Total Budget	Current Total Budget	MTD Activity	YTD Activity	YTD Activity + Encumbrances	Budget Remaining
100-3200-511300	Overtime Pay	92,300.00	92,300.00	14,702.50	108,390.11	108,390.11	-16,090.11
100-3200-511301	Overtime Pay Dea	42,000.00	42,000.00	8,670.79	71,775.61	71,775.61	-29,775.61
100-3200-512100	Group Insurance	650,000.00	650,000.00	0.00	648,830.25	648,830.25	1,169.75
100-3200-512200	Fica & Medicare	153,500.00	153,500.00	17,414.96	144,523.77	144,523.77	8,976.23
<u>100-3200-512400</u>	Pmts To Retirement Sys	252,000.00	252,000.00	21,882.81	262,021.59	262,021.59	-10,021.59
100-3200-512700	Workers Compensation	101,000.00	101,000.00	0.00	87,586.09	87,586.09	13,413.91
<u>100-3200-512810</u>	Uniforms	25,000.00	25,000.00	0.00	27,345.75	25,271.88	-271.88
100-3200-521201	Legal Expenses	0.00	0.00	1,948.25	2,534.00	2,534.00	-2,534.00
<u>100-3200-521209</u>	Professional Service	5,200.00	5,200.00	817.06	6,562.47	6,562.47	-1,362.47
100-3200-521301	Computer Services	1,000.00	1,000.00	0.00	984.00	984.00	16.00
<u>100-3200-521302</u>	Pre-Employment Screening	1,500.00	1,500.00	240.00	1,815.00	1,815.00	-315.00
100-3200-522201	Office Equip-Rep & Maint	1,500.00	1,500.00	0.00	0.00	0.00	1,500.00
<u>100-3200-522202</u>	Auto & Truck Rep & Maint	0.00	0.00	979.40	155.00	155.00	-155.00
100-3200-522203	Mach & Equip Rep & Maint	8,500.00	8,500.00	0.00	7,130.48	7,130.48	1,369.52
100-3200-522204	Building Repairs & Maint	0.00	2,530.00	2,530.00	2,530.00	2,530.00	0.00
100-3200-523160	Law Enforcement Liabili	19,000.00	19,000.00	0.00	18,982.00	18,982.00	18.00
100-3200-523400	Printing & Binding	2,000.00	2,000.00	0.00	1,787.00	1,787.00	213.00
100-3200-523500	Travel	2,000.00	2,000.00	0.00	1,341.70	1,341.70	658.30
100-3200-523600	Dues & Fees	2,000.00	2,000.00	0.00	1,119.95	1,119.95	880.05
100-3200-523700	Education & Training	4,000.00	4,000.00	300.00	2,597.23	2,597.23	1,402.77
100-3200-523900	Other	2,500.00	2,500.00	0.00	2,748.95	2,748.95	-248.95
100-3200-523905	Police Fund Expenses	3,000.00	3,000.00	0.00	2,539.67	2,539.67	460.33
100-3200-523910	D.A.R.E Expenses	1,500.00	1,500.00	23.94	943.21	943.21	556.79
100-3200-531100	General Supplies & Mater	18,000.00	18,000.00	0.00	14,968.36	14,968.36	3,031.64
100-3200-531101	Office Supplies	13,000.00	13,000.00	1,345.85	12,421.51	12,421.51	578.49
100-3200-531102	Computer Supplies	500.00	500.00	0.00	0.00	0.00	500.00
100-3200-531104	Ammunition	12,000.00	12,000.00	0.00	8,609.46	10,287.87	1,712.13
100-3200-531270	Gasoline Expense	0.00	0.00	0.00	681.70	681.70	-681.70
100-3200-531600	Sm Equip Purchase <\$5,000	9,000.00	6,108.00	0.00	398.00	398.00	5,710.00
100-3200-531730	Neighborhood Watch	500.00	500.00	0.00	119.75	119.75	380.25
100-3200-542200	Vehicles	102,000.00	102,362.00	22,913.84	106,859.31	106,859.31	-4,497.31
100-3200-571010	Prisoner Expense	5,000.00	5,000.00	0.00	0.00	0.00	5,000.00
	Department: 3200 - Police Total:	3,389,500.00	3,389,500.00	307,953.64	3,360,128.14	3,359,732.68	29,767.32
Department: 3500 - Fire	e						
<u>100-3500-511100</u>	Salaries & Wages - Fire Dept	1,855,394.00	1,855,394.00	192,382.76	1,668,224.79	1,668,224.79	187,169.21
100-3500-511300		,,					
100-3500-512100	Overtime Pay	61,303.00	61,303.00	2,761.79	31,797.99	31,797.99	29,505.01
	Overtime Pay Group Insurance			2,761.79 0.00	31,797.99 510,383.00	31,797.99 510,383.00	29,505.01 134,974.00
<u>100-3500-512110</u>		61,303.00	61,303.00				
<u>100-3500-512110</u> <u>100-3500-512200</u>	Group Insurance	61,303.00 645,357.00	61,303.00 645,357.00	0.00	510,383.00	510,383.00	134,974.00
	Group Insurance Fire Cancer Insurance-Hb 146	61,303.00 645,357.00 5,256.00	61,303.00 645,357.00 5,256.00	0.00	510,383.00 4,672.44	510,383.00 4,672.44	134,974.00 583.56
100-3500-512200	Group Insurance Fire Cancer Insurance-Hb 146 Fica & Medicare	61,303.00 645,357.00 5,256.00 146,625.00	61,303.00 645,357.00 5,256.00 146,625.00	0.00 0.00 14,352.99	510,383.00 4,672.44 123,191.04	510,383.00 4,672.44 123,191.04	134,974.00 583.56 23,433.96
<u>100-3500-512200</u> <u>100-3500-512400</u>	Group Insurance Fire Cancer Insurance-Hb 146 Fica & Medicare Pmts To Retirement Sys	61,303.00 645,357.00 5,256.00 146,625.00 249,000.00	61,303.00 645,357.00 5,256.00 146,625.00 249,000.00	0.00 0.00 14,352.99 21,828.62	510,383.00 4,672.44 123,191.04 261,372.75	510,383.00 4,672.44 123,191.04 261,372.75	134,974.00 583.56 23,433.96 -12,372.75
100-3500-512200 100-3500-512400 100-3500-512700	Group Insurance Fire Cancer Insurance-Hb 146 Fica & Medicare Pmts To Retirement Sys Workers Compensation	61,303.00 645,357.00 5,256.00 146,625.00 249,000.00 50,340.00	61,303.00 645,357.00 5,256.00 146,625.00 249,000.00 50,340.00	0.00 0.00 14,352.99 21,828.62 0.00	510,383.00 4,672.44 123,191.04 261,372.75 49,769.61	510,383.00 4,672.44 123,191.04 261,372.75 49,769.61	134,974.00 583.56 23,433.96 -12,372.75 570.39
100-3500-512200 100-3500-512400 100-3500-512700 100-3500-512810	Group Insurance Fire Cancer Insurance-Hb 146 Fica & Medicare Pmts To Retirement Sys Workers Compensation Uniforms	61,303.00 645,357.00 5,256.00 146,625.00 249,000.00 50,340.00 20,100.00	61,303.00 645,357.00 5,256.00 146,625.00 249,000.00 50,340.00 20,100.00	0.00 0.00 14,352.99 21,828.62 0.00 603.29	510,383.00 4,672.44 123,191.04 261,372.75 49,769.61 14,538.90	510,383.00 4,672.44 123,191.04 261,372.75 49,769.61 19,719.40	134,974.00 583.56 23,433.96 -12,372.75 570.39 380.60
100-3500-512200 100-3500-512400 100-3500-512700 100-3500-512810 100-3500-521201	Group Insurance Fire Cancer Insurance-Hb 146 Fica & Medicare Pmts To Retirement Sys Workers Compensation Uniforms Legal Expenses	61,303.00 645,357.00 5,256.00 146,625.00 249,000.00 50,340.00 20,100.00 0.00	61,303.00 645,357.00 5,256.00 146,625.00 249,000.00 50,340.00 20,100.00 0.00	0.00 0.00 14,352.99 21,828.62 0.00 603.29 1,948.25	510,383.00 4,672.44 123,191.04 261,372.75 49,769.61 14,538.90 2,306.00	510,383.00 4,672.44 123,191.04 261,372.75 49,769.61 19,719.40 2,306.00	134,974.00 583.56 23,433.96 -12,372.75 570.39 380.60 -2,306.00
100-3500-512200 100-3500-512400 100-3500-512700 100-3500-512810 100-3500-521201 100-3500-521208	Group Insurance Fire Cancer Insurance-Hb 146 Fica & Medicare Pmts To Retirement Sys Workers Compensation Uniforms Legal Expenses Professional -Med Service	61,303.00 645,357.00 5,256.00 146,625.00 249,000.00 50,340.00 20,100.00 0.00 11,480.00	61,303.00 645,357.00 5,256.00 146,625.00 249,000.00 50,340.00 20,100.00 0.00 11,480.00	0.00 0.00 14,352.99 21,828.62 0.00 603.29 1,948.25 0.00	510,383.00 4,672.44 123,191.04 261,372.75 49,769.61 14,538.90 2,306.00 8,359.00	510,383.00 4,672.44 123,191.04 261,372.75 49,769.61 19,719.40 2,306.00 8,359.00	134,974.00 583.56 23,433.96 -12,372.75 570.39 380.60 -2,306.00 3,121.00
100-3500-512200 100-3500-512400 100-3500-512700 100-3500-512810 100-3500-521201 100-3500-521208 100-3500-521302	Group Insurance Fire Cancer Insurance-Hb 146 Fica & Medicare Pmts To Retirement Sys Workers Compensation Uniforms Legal Expenses Professional -Med Service Drug Testing	61,303.00 645,357.00 5,256.00 146,625.00 249,000.00 50,340.00 20,100.00 0.00 11,480.00 250.00	61,303.00 645,357.00 5,256.00 146,625.00 249,000.00 50,340.00 20,100.00 0.00 11,480.00 250.00	0.00 0.00 14,352.99 21,828.62 0.00 603.29 1,948.25 0.00 100.00	510,383.00 4,672.44 123,191.04 261,372.75 49,769.61 14,538.90 2,306.00 8,359.00 500.00	510,383.00 4,672.44 123,191.04 261,372.75 49,769.61 19,719.40 2,306.00 8,359.00 500.00	134,974.00 583.56 23,433.96 -12,372.75 570.39 380.60 -2,306.00 3,121.00 -250.00
100-3500-512200 100-3500-512400 100-3500-512810 100-3500-521201 100-3500-521208 100-3500-521302 100-3500-52203	Group Insurance Fire Cancer Insurance-Hb 146 Fica & Medicare Pmts To Retirement Sys Workers Compensation Uniforms Legal Expenses Professional -Med Service Drug Testing Mach & Equip Rep & Maint	61,303.00 645,357.00 5,256.00 146,625.00 249,000.00 50,340.00 20,100.00 0.00 11,480.00 250.00 26,850.00	61,303.00 645,357.00 5,256.00 146,625.00 249,000.00 50,340.00 20,100.00 0.00 11,480.00 250.00 26,850.00	0.00 0.00 14,352.99 21,828.62 0.00 603.29 1,948.25 0.00 100.00 6,574.75	510,383.00 4,672.44 123,191.04 261,372.75 49,769.61 14,538.90 2,306.00 8,359.00 500.00 22,916.20	510,383.00 4,672.44 123,191.04 261,372.75 49,769.61 19,719.40 2,306.00 8,359.00 500.00 24,407.48	134,974.00 583.56 23,433.96 -12,372.75 570.39 380.60 -2,306.00 3,121.00 -250.00 2,442.52
100-3500-512200 100-3500-512400 100-3500-512700 100-3500-512810 100-3500-521201 100-3500-521208 100-3500-521302 100-3500-52203 100-3500-523500	Group Insurance Fire Cancer Insurance-Hb 146 Fica & Medicare Pmts To Retirement Sys Workers Compensation Uniforms Legal Expenses Professional -Med Service Drug Testing Mach & Equip Rep & Maint Travel	61,303.00 645,357.00 5,256.00 146,625.00 249,000.00 50,340.00 20,100.00 0.00 11,480.00 250.00 26,850.00 3,000.00	61,303.00 645,357.00 5,256.00 146,625.00 249,000.00 50,340.00 20,100.00 0.00 11,480.00 250.00 26,850.00 3,000.00	0.00 0.00 14,352.99 21,828.62 0.00 603.29 1,948.25 0.00 100.00 6,574.75 0.00	510,383.00 4,672.44 123,191.04 261,372.75 49,769.61 14,538.90 2,306.00 8,359.00 500.00 22,916.20 0.00	510,383.00 4,672.44 123,191.04 261,372.75 49,769.61 19,719.40 2,306.00 8,359.00 500.00 24,407.48 0.00	134,974.00 583.56 23,433.96 -12,372.75 570.39 380.60 -2,306.00 3,121.00 -250.00 2,442.52 3,000.00
100-3500-512200 100-3500-512400 100-3500-512810 100-3500-521201 100-3500-521208 100-3500-521302 100-3500-52203 100-3500-523500 100-3500-523600	Group Insurance Fire Cancer Insurance-Hb 146 Fica & Medicare Pmts To Retirement Sys Workers Compensation Uniforms Legal Expenses Professional -Med Service Drug Testing Mach & Equip Rep & Maint Travel Dues & Fees	61,303.00 645,357.00 5,256.00 146,625.00 249,000.00 20,100.00 0.00 11,480.00 250.00 26,850.00 3,000.00	61,303.00 645,357.00 5,256.00 146,625.00 249,000.00 20,100.00 0.00 11,480.00 250.00 26,850.00 3,000.00	0.00 0.00 14,352.99 21,828.62 0.00 603.29 1,948.25 0.00 100.00 6,574.75 0.00 0.00	510,383.00 4,672.44 123,191.04 261,372.75 49,769.61 14,538.90 2,306.00 8,359.00 500.00 22,916.20 0.00 1,248.75	510,383.00 4,672.44 123,191.04 261,372.75 49,769.61 19,719.40 2,306.00 8,359.00 500.00 24,407.48 0.00 1,248.75	134,974.00 583.56 23,433.96 -12,372.75 570.39 380.60 -2,306.00 3,121.00 -250.00 2,442.52 3,000.00 1,751.25
100-3500-512200 100-3500-512400 100-3500-512700 100-3500-512810 100-3500-521201 100-3500-521208 100-3500-521302 100-3500-52203 100-3500-523500 100-3500-523600 100-3500-523700	Group Insurance Fire Cancer Insurance-Hb 146 Fica & Medicare Pmts To Retirement Sys Workers Compensation Uniforms Legal Expenses Professional -Med Service Drug Testing Mach & Equip Rep & Maint Travel Dues & Fees Education & Training	61,303.00 645,357.00 5,256.00 146,625.00 20,100.00 20,100.00 0.00 11,480.00 250.00 26,850.00 3,000.00 10,000.00	61,303.00 645,357.00 5,256.00 146,625.00 249,000.00 20,100.00 0.00 11,480.00 250.00 26,850.00 3,000.00 10,000.00	0.00 0.00 14,352.99 21,828.62 0.00 603.29 1,948.25 0.00 100.00 6,574.75 0.00 0.00 881.48	510,383.00 4,672.44 123,191.04 261,372.75 49,769.61 14,538.90 2,306.00 8,359.00 500.00 22,916.20 0.00 1,248.75 4,743.69	510,383.00 4,672.44 123,191.04 261,372.75 49,769.61 19,719.40 2,306.00 8,359.00 500.00 24,407.48 0.00 1,248.75 4,743.69	134,974.00 583.56 23,433.96 -12,372.75 570.39 380.60 -2,306.00 3,121.00 -250.00 2,442.52 3,000.00 1,751.25 5,256.31
100-3500-512200 100-3500-512400 100-3500-512700 100-3500-521201 100-3500-521208 100-3500-521302 100-3500-52203 100-3500-523500 100-3500-523700 100-3500-523750	Group Insurance Fire Cancer Insurance-Hb 146 Fica & Medicare Pmts To Retirement Sys Workers Compensation Uniforms Legal Expenses Professional -Med Service Drug Testing Mach & Equip Rep & Maint Travel Dues & Fees Education & Training Fire Prevention & Train	61,303.00 645,357.00 5,256.00 146,625.00 249,000.00 20,100.00 0.00 11,480.00 250.00 26,850.00 3,000.00 3,000.00 10,000.00	61,303.00 645,357.00 5,256.00 146,625.00 249,000.00 20,100.00 0.00 11,480.00 250.00 26,850.00 3,000.00 3,000.00 10,000.00	0.00 0.00 14,352.99 21,828.62 0.00 603.29 1,948.25 0.00 100.00 6,574.75 0.00 0.00 881.48 0.00	510,383.00 4,672.44 123,191.04 261,372.75 49,769.61 14,538.90 2,306.00 8,359.00 500.00 22,916.20 0.00 1,248.75 4,743.69 0.00	510,383.00 4,672.44 123,191.04 261,372.75 49,769.61 19,719.40 2,306.00 8,359.00 500.00 24,407.48 0.00 1,248.75 4,743.69 0.00	134,974.00 583.56 23,433.96 -12,372.75 570.39 380.60 -2,306.00 3,121.00 -250.00 2,442.52 3,000.00 1,751.25 5,256.31 3,000.00
100-3500-512200 100-3500-512400 100-3500-512700 100-3500-521201 100-3500-521208 100-3500-521302 100-3500-52203 100-3500-523500 100-3500-523600 100-3500-523750 100-3500-523750	Group Insurance Fire Cancer Insurance-Hb 146 Fica & Medicare Pmts To Retirement Sys Workers Compensation Uniforms Legal Expenses Professional -Med Service Drug Testing Mach & Equip Rep & Maint Travel Dues & Fees Education & Training Fire Prevention & Train Licenses	61,303.00 645,357.00 5,256.00 146,625.00 249,000.00 20,100.00 0.00 11,480.00 250.00 26,850.00 3,000.00 3,000.00 10,000.00 500.00	61,303.00 645,357.00 5,256.00 146,625.00 249,000.00 20,100.00 0.00 11,480.00 250.00 26,850.00 3,000.00 3,000.00 10,000.00 500.00	0.00 0.00 14,352.99 21,828.62 0.00 603.29 1,948.25 0.00 100.00 6,574.75 0.00 0.00 881.48 0.00	510,383.00 4,672.44 123,191.04 261,372.75 49,769.61 14,538.90 2,306.00 8,359.00 500.00 22,916.20 0.00 1,248.75 4,743.69 0.00 223.25	510,383.00 4,672.44 123,191.04 261,372.75 49,769.61 19,719.40 2,306.00 8,359.00 500.00 24,407.48 0.00 1,248.75 4,743.69 0.00 180.00	134,974.00 583.56 23,433.96 -12,372.75 570.39 380.60 -2,306.00 3,121.00 -250.00 2,442.52 3,000.00 1,751.25 5,256.31 3,000.00 320.00
100-3500-512200 100-3500-512400 100-3500-512700 100-3500-512810 100-3500-521201 100-3500-521302 100-3500-521302 100-3500-52203 100-3500-523500 100-3500-523600 100-3500-523700 100-3500-523750 100-3500-523800 100-3500-523800 100-3500-523800	Group Insurance Fire Cancer Insurance-Hb 146 Fica & Medicare Pmts To Retirement Sys Workers Compensation Uniforms Legal Expenses Professional -Med Service Drug Testing Mach & Equip Rep & Maint Travel Dues & Fees Education & Training Fire Prevention & Train Licenses Other	61,303.00 645,357.00 5,256.00 146,625.00 249,000.00 20,100.00 0.00 11,480.00 250.00 26,850.00 3,000.00 3,000.00 10,000.00 3,000.00 500.00 3,500.00	61,303.00 645,357.00 5,256.00 146,625.00 249,000.00 20,100.00 0.00 11,480.00 250.00 26,850.00 3,000.00 3,000.00 3,000.00 500.00 3,500.00	0.00 0.00 14,352.99 21,828.62 0.00 603.29 1,948.25 0.00 100.00 6,574.75 0.00 0.00 881.48 0.00 0.00 0.00	510,383.00 4,672.44 123,191.04 261,372.75 49,769.61 14,538.90 2,306.00 8,359.00 500.00 22,916.20 0.00 1,248.75 4,743.69 0.00 223.25 5,092.18	510,383.00 4,672.44 123,191.04 261,372.75 49,769.61 19,719.40 2,306.00 8,359.00 500.00 24,407.48 0.00 1,248.75 4,743.69 0.00 180.00 5,092.18	134,974.00 583.56 23,433.96 -12,372.75 570.39 380.60 -2,306.00 3,121.00 2,442.52 3,000.00 1,751.25 5,256.31 3,000.00 320.00 -1,592.18
100-3500-512200 100-3500-512400 100-3500-512810 100-3500-521201 100-3500-521208 100-3500-521302 100-3500-52203 100-3500-523500 100-3500-523600 100-3500-523700 100-3500-523750 100-3500-523800 100-3500-523900 100-3500-523900	Group Insurance Fire Cancer Insurance-Hb 146 Fica & Medicare Pmts To Retirement Sys Workers Compensation Uniforms Legal Expenses Professional -Med Service Drug Testing Mach & Equip Rep & Maint Travel Dues & Fees Education & Training Fire Prevention & Train Licenses Other General Supplies & Mater	61,303.00 645,357.00 5,256.00 146,625.00 249,000.00 20,100.00 0.00 11,480.00 250.00 26,850.00 3,000.00 3,000.00 10,000.00 3,500.00 10,000.00	61,303.00 645,357.00 5,256.00 146,625.00 249,000.00 20,100.00 11,480.00 250.00 26,850.00 3,000.00 3,000.00 10,000.00 3,500.00 10,000.00	0.00 0.00 14,352.99 21,828.62 0.00 603.29 1,948.25 0.00 100.00 6,574.75 0.00 0.00 881.48 0.00 881.48 0.00 0.00 0.00 0.00	510,383.00 4,672.44 123,191.04 261,372.75 49,769.61 14,538.90 2,306.00 8,359.00 500.00 22,916.20 0.00 1,248.75 4,743.69 0.00 223.25 5,092.18 8,278.62	510,383.00 4,672.44 123,191.04 261,372.75 49,769.61 19,719.40 2,306.00 8,359.00 500.00 24,407.48 0.00 1,248.75 4,743.69 0.00 180.00 5,092.18 8,278.62	134,974.00 583.56 23,433.96 -12,372.75 570.39 380.60 -2,306.00 3,121.00 2,442.52 3,000.00 1,751.25 5,256.31 3,000.00 320.00 -1,592.18 1,721.38
100-3500-512200 100-3500-512400 100-3500-512700 100-3500-512810 100-3500-521208 100-3500-521208 100-3500-521302 100-3500-52203 100-3500-523500 100-3500-523600 100-3500-523700 100-3500-523700 100-3500-523800 100-3500-523900 100-3500-523100 100-3500-523100 100-3500-523100 100-3500-523100	 Group Insurance Fire Cancer Insurance-Hb 146 Fica & Medicare Pmts To Retirement Sys Workers Compensation Uniforms Legal Expenses Professional -Med Service Drug Testing Mach & Equip Rep & Maint Travel Dues & Fees Education & Training Fire Prevention & Train Licenses Other General Supplies & Mater Office Supplies 	61,303.00 645,357.00 5,256.00 146,625.00 249,000.00 20,100.00 0.00 11,480.00 250.00 26,850.00 3,000.00 3,000.00 10,000.00 3,500.00 10,000.00 2,000.00	61,303.00 645,357.00 5,256.00 249,000.00 20,100.00 0.00 11,480.00 250.00 26,850.00 3,000.00 3,000.00 10,000.00 3,500.00 10,000.00 2,000.00	0.00 0.00 14,352.99 21,828.62 0.00 603.29 1,948.25 0.00 100.00 6,574.75 0.00 0.00 881.48 0.00 881.48 0.00 0.00 0.00 1,034.23 0.00	510,383.00 4,672.44 123,191.04 261,372.75 49,769.61 14,538.90 2,306.00 8,359.00 500.00 22,916.20 0.00 1,248.75 4,743.69 0.00 223.25 5,092.18 8,278.62 1,157.51	510,383.00 4,672.44 123,191.04 261,372.75 49,769.61 19,719.40 2,306.00 8,359.00 500.00 24,407.48 0.00 1,248.75 4,743.69 0.00 180.00 5,092.18 8,278.62 1,157.51	134,974.00 583.56 23,433.96 -12,372.75 570.39 380.60 -2,306.00 3,121.00 2,442.52 3,000.00 1,751.25 5,256.31 3,000.00 320.00 -1,592.18 1,721.38 842.49
100-3500-512200 100-3500-512400 100-3500-512810 100-3500-521201 100-3500-521208 100-3500-521302 100-3500-52203 100-3500-523500 100-3500-523600 100-3500-523700 100-3500-523750 100-3500-523800 100-3500-523900 100-3500-531100 100-3500-531101	Group Insurance Fire Cancer Insurance-Hb 146 Fica & Medicare Pmts To Retirement Sys Workers Compensation Uniforms Legal Expenses Professional -Med Service Drug Testing Mach & Equip Rep & Maint Travel Dues & Fees Education & Training Fire Prevention & Train Licenses Other General Supplies & Mater Office Supplies Sm Equip Purchase <\$5,000	61,303.00 645,357.00 5,256.00 146,625.00 249,000.00 20,100.00 0.00 11,480.00 250.00 26,850.00 3,000.00 3,000.00 10,000.00 3,500.00 10,000.00 2,000.00 46,353.00	61,303.00 645,357.00 5,256.00 146,625.00 249,000.00 20,100.00 0.00 11,480.00 250.00 26,850.00 3,000.00 3,000.00 10,000.00 3,500.00 10,000.00 2,000.00 46,353.00	0.00 0.00 14,352.99 21,828.62 0.00 603.29 1,948.25 0.00 100.00 6,574.75 0.00 0.00 881.48 0.00 881.48 0.00 0.00 0.00 1,034.23 0.00	510,383.00 4,672.44 123,191.04 261,372.75 49,769.61 14,538.90 2,306.00 8,359.00 22,916.20 0.00 1,248.75 4,743.69 0.00 223.25 5,092.18 8,278.62 1,157.51 53,172.19	510,383.00 4,672.44 123,191.04 261,372.75 49,769.61 19,719.40 2,306.00 8,359.00 500.00 24,407.48 0.00 1,248.75 4,743.69 0.00 180.00 5,092.18 8,278.62 1,157.51 67,375.64	134,974.00 583.56 23,433.96 -12,372.75 570.39 380.60 -2,306.00 3,121.00 -250.00 2,442.52 3,000.00 1,751.25 5,256.31 3,000.00 320.00 -1,592.18 1,721.38 842.49 -21,022.64
100-3500-512200 100-3500-512400 100-3500-512810 100-3500-521201 100-3500-521208 100-3500-521208 100-3500-521302 100-3500-52203 100-3500-523500 100-3500-523600 100-3500-523700 100-3500-523750 100-3500-523900 100-3500-531100 100-3500-531101 100-3500-531100	Group Insurance Fire Cancer Insurance-Hb 146 Fica & Medicare Pmts To Retirement Sys Workers Compensation Uniforms Legal Expenses Professional -Med Service Drug Testing Mach & Equip Rep & Maint Travel Dues & Fees Education & Training Fire Prevention & Train Licenses Other General Supplies & Mater Office Supplies Sm Equip Purchase <\$5,000 Other Supplies	61,303.00 645,357.00 5,256.00 146,625.00 249,000.00 20,100.00 0.00 11,480.00 250.00 26,850.00 3,000.00 3,000.00 3,000.00 3,000.00 3,500.00 3,500.00 10,000.00 2,000.00 46,353.00 1,000.00	61,303.00 645,357.00 5,256.00 146,625.00 249,000.00 20,100.00 0.00 11,480.00 250.00 26,850.00 3,000.00 3,000.00 3,000.00 3,000.00 3,500.00 3,500.00 10,000.00 2,000.00 46,353.00	0.00 0.00 14,352.99 21,828.62 0.00 603.29 1,948.25 0.00 100.00 6,574.75 0.00 0.00 881.48 0.00 881.48 0.00 0.00 1,034.23 0.00 712.00 0.00	510,383.00 4,672.44 123,191.04 261,372.75 49,769.61 14,538.90 2,306.00 8,359.00 22,916.20 0.00 1,248.75 4,743.69 0.00 223.25 5,092.18 8,278.62 1,157.51 53,172.19 253.34	510,383.00 4,672.44 123,191.04 261,372.75 49,769.61 19,719.40 2,306.00 8,359.00 500.00 24,407.48 0.00 1,248.75 4,743.69 0.00 1,80.00 5,092.18 8,278.62 1,157.51 67,375.64 253.34	134,974.00 583.56 23,433.96 -12,372.75 570.39 380.60 -2,306.00 3,121.00 -250.00 2,442.52 3,000.00 1,751.25 5,256.31 3,000.00 320.00 -1,592.18 1,721.38 842.49 -21,022.64 746.66

Income Statement				For	Fiscal: 2022-202	Section	10, Item D.
income statement		Original	Current	FOr	FISCAI: ZUZZ-ZU	23 Pel YTD Activity +	i3
		Original Total Budget	Current Total Budget	MTD Activity	YTD Activity	Encumbrances	Budget Remaining
<u>100-3500-582200</u>	Interest - Leases	11,332.00	11,332.00	0.00	11,329.46	11,329.46	2.54
	Department: 3500 - Fire Total:	3,333,810.00	3,333,810.00	243,180.16	2,935,585.87	2,957,230.47	376,579.53
Department: 4100 - Pul	blic Works						
100-4100-511100	Salaries & Wages - Public Works	377,912.00	377,912.00	42,769.01	345,335.04	345,335.04	32,576.96
100-4100-511300	Overtime Pay	1,000.00	1,000.00	6.16	138.16	138.16	861.84
100-4100-512100	Group Insurance	213,033.00	213,033.00	0.00	190,844.50	190,844.50	22,188.50
100-4100-512200	Fica & Medicare	30,674.00	30,674.00	3,061.40	24,112.23	24,112.23	6,561.77
<u>100-4100-512400</u>	Pmts To Retirement Sys	54,000.00	54,000.00	4,446.12	53,237.19	53,237.19	762.81
100-4100-512700	Workers Compensation	46,137.00	46,137.00	0.00	49,060.43	49,060.43	-2,923.43
100-4100-512810	Uniforms	7,000.00	7,000.00	2,068.85	7,146.99	7,064.34	-64.34
<u>100-4100-521302</u>	Drug Testing	50.00	100.00	0.00	100.00	100.00	0.00
100-4100-522140	Lawn Care	7,000.00	12,100.00	521.02	11,936.09	11,936.09	163.91
100-4100-522203	Mach & Equip Rep & Maint	7,000.00	8,000.00	0.00	7,792.95	7,792.95	207.05
100-4100-522320	Rental-Equipment/Vehicle	1,000.00	2,100.00	0.00	2,071.83	2,071.83	28.17
<u>100-4100-523900</u>	Other	5,000.00	5,000.00	996.52	5,644.37	13,816.53	-8,816.53
100-4100-531100	General Supplies & Materials	7,000.00	7,250.00	0.00	7,246.39	7,246.39	3.61
100-4100-531105	Hand Tools	2,000.00	0.00	0.00	0.00	0.00	0.00
100-4100-531250	Oil Expense	1,000.00	0.00	0.00	0.00	0.00	0.00
100-4100-531600	Sm Equip Purchase <\$5,000	5,000.00	500.00	0.00	466.09	466.09	33.91
100-4100-531700	Other Supplies	5,000.00	5,000.00	166.84	4,988.30	4,988.30	11.70
	Department: 4100 - Public Works Total:	769,806.00	769,806.00	54,035.92	710,120.56	718,210.07	51,595.93
Department: 4200 - Hig	hways And Streets						
100-4200-511100	Regular Pay	194,366.00	194,366.00	21,277.95	176,571.54	176,571.54	17,794.46
<u>100-4200-511300</u>	Overtime Pay	5,000.00	5,000.00	265.48	1,510.95	1,510.95	3,489.05
100-4200-512100	Group Insurance	73,454.00	73,454.00	0.00	75,605.00	75,605.00	-2,151.00
100-4200-512200	Fica & Medicare	14,869.00	14,869.00	1,592.45	13,021.96	13,021.96	1,847.04
<u>100-4200-512400</u>	Pmts To Retirement Sys	27,069.00	27,069.00	2,286.71	27,380.73	27,380.73	-311.73
<u>100-4200-512810</u>	Uniforms	500.00	500.00	0.00	0.00	0.00	500.00
100-4200-521202	Engineering Fees	50,000.00	50,000.00	0.00	0.00	0.00	50,000.00
<u>100-4200-521302</u>	Drug Test & Med Service	200.00	200.00	0.00	100.00	100.00	100.00
<u>100-4200-521303</u>	Technical Services	3,000.00	3,450.00	0.00	2,940.00	2,940.00	510.00
100-4200-521307	Technical Service-Mapping	10,000.00	10,000.00	0.00	3,000.00	3,000.00	7,000.00
<u>100-4200-522203</u>	Mach & Equip Rep & Maint	7,000.00	11,000.00	0.00	13,016.78	13,016.78	-2,016.78
100-4200-522211	Sidewalk Repair & Maint	15,000.00	15,000.00	0.00	7,744.50	7,744.50	7,255.50
100-4200-523500	Travel	500.00	500.00	0.00	0.00	0.00	500.00
100-4200-523600	Dues & Fees	250.00	250.00	0.00	60.00	60.00	190.00
100-4200-523700	Education & Training	2,500.00	2,500.00	0.00	975.75	975.75	1,524.25
100-4200-523800	Licenses	250.00	250.00	0.00	0.00	0.00	250.00
<u>100-4200-523900</u>	Other	1,000.00	1,000.00	0.00	0.00	0.00	1,000.00
100-4200-531100	General Supplies & Mater	8,000.00	8,000.00	0.00	3,756.96	3,756.96	4,243.04
<u>100-4200-531101</u>	Office Supplies	1,000.00	1,000.00	0.00	406.22	406.22	593.78
<u>100-4200-531105</u>	Hand Tools	3,500.00	3,500.00	0.00	593.00	593.00	2,907.00
<u>100-4200-531109</u>	Chemicals	10,000.00	10,000.00	0.00	0.00	0.00	10,000.00
<u>100-4200-531110</u>	Street Repair	137,000.00	131,350.00	0.00	32,509.55	43,615.35	87,734.65
<u>100-4200-531111</u>	Traffic Light Maintenance	2,000.00	2,000.00	0.00	0.00	0.00	2,000.00
<u>100-4200-531112</u> 100-4200-531113	Lmig Street Repair & Maint	346,317.00	346,317.00	5,162.50	448,048.65	448,048.65	-101,731.65
100-4200-531113	Street Signs	7,500.00	7,500.00	2,765.00	16,582.51	16,582.51	-9,082.51
100-4200-531531	Traffic Signal - Utility	3,000.00	3,000.00	151.13	903.86	903.86	2,096.14
100-4200-531532	Street Light - Utility	160,000.00	161,200.00	21,604.24	181,602.02	181,602.02	-20,402.02
100-4200-531600	Sm Equip Purchase <\$5,000	5,000.00	5,000.00	0.00	0.00	0.00	5,000.00
100-4200-531610	Infrastructure < \$25,000	100,000.00	100,000.00	0.00	0.00	0.00	100,000.00
	Machinery	10,000.00	10,000.00	0.00	0.00	0.00	10,000.00
Depa	artment: 4200 - Highways And Streets Total:	1,198,275.00	1,198,275.00	55,105.46	1,006,329.98	1,017,435.78	180,839.22
•	et Maintenance & Shop						
400 4000 544400	Regular Pay-Fleet Maint & Shop	190,500.00	190,500.00	21,705.61	184,406.25	184,406.25	6,093.75
100-4900-511100	negalar ray neet maint a briop						
100-4900-511300	Overtime Pay	1,500.00	1,500.00	0.00	338.07	338.07	1,161.93
		1,500.00 80,000.00 15,000.00	1,500.00 80,000.00	0.00 0.00 1,587.49	338.07 71,579.25 13,356.71	338.07 71,579.25 13,356.71	1,161.93 8,420.75 1,643.29

Income Statement				For	Fiscal: 2022-20	23 Pe Section 1	0, Item D.
		Original Total Budget	Current Total Budget	MTD Activity	YTD Activity	YTD Activity + Encumbrances	Budget Remaining
<u>100-4900-512400</u>	Payments To Retirement	29,000.00	29,000.00	2,241.22	26,836.05	26,836.05	2,163.95
100-4900-512700	Workers Compensation	5,500.00	5,500.00	0.00	4,399.24	4,399.24	1,100.76
100-4900-512810	Uniforms	4,500.00	4,500.00	169.36	2,756.28	2,756.28	1,743.72
<u>100-4900-521302</u>	Drug Testing	50.00	50.00	0.00	50.00	50.00	0.00
100-4900-522202	Auto & Truck Rep & Maint	130,000.00	130,000.00	5,641.54	127,799.68	129,605.42	394.58
100-4900-522203	Mach & Equip Rep & Maint	5,000.00	5,000.00	0.00	3,279.25	3,532.99	1,467.01
100-4900-523170	Auto Liability	88,700.00	88,700.00	0.00	93,778.38	93,778.38	-5,078.38
100-4900-523500	Travel	2,000.00	2,000.00	0.00	0.00	0.00	2,000.00
100-4900-523600	Dues & Fees	250.00	250.00	0.00	51.50	51.50	198.50
<u>100-4900-523700</u>	Education & Training	1,000.00	1,000.00	0.00	0.00	0.00	1,000.00
100-4900-523800	Licenses	500.00	500.00	0.00	0.00	0.00	500.00
100-4900-523900	Other	1,000.00	1,000.00	0.00	437.98	437.98	562.02
100-4900-531100	General Supplies & Mater	4,000.00	4,000.00	368.40	3,820.04	3,820.04	179.96
<u>100-4900-531101</u>	Office Supplies	1,000.00	1,000.00	0.00	338.20	338.20	661.80
100-4900-531105	Hand Tools	5,000.00	5,000.00	22.95	3,540.27	3,540.27	1,459.73
100-4900-531250	Oil Expense	10,000.00	10,000.00	478.00	6,422.10	6,422.10	3,577.90
100-4900-531270	Gasoline Expense	190,000.00	190,000.00	21,665.01	180,436.40	180,436.40	9,563.60
100-4900-531600	Sm Equip Purchase <\$5000	5,000.00	5,000.00	0.00	4,736.21	4,736.21	263.79
100-4900-542100	Machinery	10,000.00	10,000.00	250.05	7,122.89	7,122.89	2,877.11
100-4900-542200	Vehicles	0.00	0.00	0.00	89,574.00	0.00	0.00
Departme	nt: 4900 - Fleet Maintenance & Shop Total:	779,500.00	779,500.00	54,129.63	825,058.75	737,544.23	41,955.77
Department: 6500 - Libr	aries						
<u>100-6500-522204</u>	Building Repairs & Maint	7,500.00	7,500.00	0.00	0.00	0.00	7,500.00
<u>100-6500-572030</u>	Library - Uncle Remus	133,238.00	133,238.00	0.00	133,238.00	133,238.00	0.00
	Department: 6500 - Libraries Total:	140,738.00	140,738.00	0.00	133,238.00	133,238.00	7,500.00
Department: 7400 - Plar	nning & Zoning						
100-7400-511100	Salaries & Wages - P & Dev	289,541.00	289,541.00	30,620.92	259,039.29	259,039.29	30,501.71
<u>100-7400-511300</u>	Overtime Pay	1,000.00	1,000.00	195.61	969.01	969.01	30.99
100-7400-512100	Group Insurance	84,000.00	84,000.00	0.00	65,773.50	65,773.50	18,226.50
<u>100-7400-512200</u>	Fica & Medicare	20,144.00	20,144.00	2,294.81	19,156.78	19,156.78	987.22
<u>100-7400-512400</u>	Pmts To Retirement Sys	40,000.00	40,000.00	3,406.44	40,788.21	40,788.21	-788.21
100-7400-512810	Uniforms	1,500.00	1,500.00	0.00	951.87	951.87	548.13
100-7400-521201	Legal Expenses	10,000.00	10,000.00	6,993.00	8,452.50	8,452.50	1,547.50
100-7400-521202	Engineering Fees	20,000.00	20,000.00	6,181.75	23,574.00	23,574.00	-3,574.00
100-7400-521302	Drug Testing	100.00	100.00	0.00	0.00	0.00	100.00
100-7400-521312	Planning Commissioners	2,400.00	2,400.00	0.00	0.00	0.00	2,400.00
100-7400-523301	Advertising Expense	500.00	500.00	20.00	260.00	260.00	240.00
100-7400-523400	Printing & Binding	1,000.00	1,000.00	0.00	1,250.00	1,250.00	-250.00
100-7400-523500	Travel	1,000.00	1,000.00	0.00	670.10	670.10	329.90
100-7400-523600	Dues & Fees	400.00	400.00	145.00	145.00	145.00	255.00
100-7400-523700	Education & Training	4,500.00	4,500.00	0.00	2,555.00	3,340.00	1,160.00
100-7400-523800	Licenses	400.00	400.00	11.95	177.45	177.45	222.55
100-7400-523900	Other	1,000.00	1,000.00	0.00	610.33	610.33	389.67
100-7400-531100	General Supplies & Mater	2,500.00	2,500.00	0.00	382.33	382.33	2,117.67
<u>100-7400-531101</u>	Office Supplies	2,500.00	2,500.00	33.77	1,130.70	1,182.08	1,317.92
100-7400-531102	Computer Supplies	2,500.00	2,500.00	0.00	0.00	0.00	2,500.00
100-7400-531600	Sm Equip Purchase <\$5,000	1,000.00	1,000.00	0.00	0.00	0.00	1,000.00
100-7400-531700	Other Supplies	500.00	500.00	0.00	0.00	0.00	500.00
D	epartment: 7400 - Planning & Zoning Total:	486,485.00	486,485.00	49,903.25	425,886.07	426,722.45	59,762.55
Department: 7545 - Eco	nomic Development -						
100-7545-511100	Regular Pay	112,467.00	112,467.00	17,591.84	117,191.16	117,191.16	-4,724.16
100-7545-511300	Overtime Pay	52,200.00	48,670.00	9,940.34	40,768.19	40,768.19	7,901.81
100-7545-512100	Group Insurance	37,200.00	37,200.00	0.00	27,923.00	27,923.00	9,277.00
100-7545-512200	Fica & Medicare	12,705.00	12,705.00	2,037.99	11,516.23	11,516.23	1,188.77
100-7545-512400	Payments To Retirement	16,650.00	16,650.00	1,323.17	15,843.45	15,843.45	806.55
100-7545-512810	Uniforms	500.00	83.00	0.00	83.96	83.96	-0.96
100-7545-523301	Advertising Expense	3,500.00	7,313.00	0.00	650.00	650.00	6,663.00
100-7545-523400	Printing	2,000.00	1,200.00	0.00	299.20	299.20	900.80

Г

Income Statement				For	Fiscal: 2022-20	Section	10, Item D.
income statement		Original	Current	101	1 13cal. 2022-20	YTD Activity +	Budget
		Total Budget	Total Budget	MTD Activity	YTD Activity	Encumbrances	Remaining
100 7545 532000		•	•	-			
<u>100-7545-523600</u> 100-7545-523900	Dues & Fees	1,000.00	1,033.00	16.25	968.88	968.88	64.12
100-7545-531100	Other	500.00	355.00	0.00	5,905.00	9,905.00	-9,550.00
100-7545-531100	General Supplies & Materials	11,000.00	11,000.00	436.07	10,239.83	10,707.10	292.90
100-7545-531300	Flowers Food	250.00	112.00	0.00	112.00	112.00	0.00
100-7545-542100		12,000.00	8,612.00	1,077.61	5,662.45	6,255.59	2,356.41
100-7545-572010	Machinery and Equipment	0.00	11,057.70	0.00	11,057.70	11,057.70	0.00
	Events - Etc.	86,635.00	87,819.00	23,003.75	86,823.00	87,721.60	97.40
	artment: 7545 - Economic Development - Total:	348,607.00	356,276.70	55,427.02	335,044.05	341,003.06	15,273.64
Department: 7550							
<u>100-7550-511100</u>	Salaries & Wages	65,900.00	65,900.00	0.00	0.00	0.00	65,900.00
<u>100-7550-512100</u>	Group Insurance	25,707.00	25,707.00	0.00	0.00	0.00	25,707.00
100-7550-512200	Fica & Medicare	5,050.00	5,050.00	0.00	0.00	0.00	5,050.00
100-7550-512400	Retirement	10,000.00	10,000.00	0.00	1,537.10	1,537.10	8,462.90
100-7550-512700	Workers Compensation	500.00	500.00	0.00	0.00	0.00	500.00
100-7550-512810	Uniforms	500.00	500.00	0.00	0.00	0.00	500.00
100-7550-521201	Legal Fees	2,500.00	2,500.00	0.00	0.00	0.00	2,500.00
100-7550-521202	Engineering Fees	150,000.00	125,000.00	17,000.00	24,500.00	24,500.00	100,500.00
<u>100-7550-521302</u>	Drug Testing	100.00	100.00	0.00	0.00	0.00	100.00
100-7550-523500	Travel	500.00	500.00	0.00	0.00	0.00	500.00
100-7550-523600	Dues & Fees	500.00	500.00	0.00	0.00	0.00	500.00
100-7550-523900	Other	1,000.00	1,000.00	0.00	768.55	768.55	231.45
100-7550-531100	General Supplies & Materials	1,500.00	1,500.00	0.00	0.00	0.00	1,500.00
<u>100-7550-531101</u>	Office Supplies	1,000.00	1,000.00	0.00	0.00	0.00	1,000.00
100-7550-531700	Other Supplies	1,000.00	1,000.00	0.00	0.00	0.00	1,000.00
	Department: 7550 - 7550 Total:	265,757.00	240,757.00	17,000.00	26,805.65	26,805.65	213,951.35
	Fund: 100 - General Fund Surplus (Deficit):	0.00	-268,557.70	-742,121.09	2,276,849.29	2,297,353.38	-2,565,911.08
Fund: 210 - Confiscat	ed Asset Fund						
-	- Non-Departmental						
<u>210-0000-381001</u>	Confiscated Assets	5,000.00	5,000.00	0.00	0.00	0.00	5,000.00
210-0000-381010	Federal Confiscated Assets	100,000.00	100,000.00	0.00	78,838.04	78,838.04	21,161.96
	Department: 0000 - Non-Departmental Total:	105,000.00	105,000.00	0.00	78,838.04	78,838.04	26,161.96
Department: 3200	- Police						
210-3200-512810	Uniforms	0.00	0.00	0.00	5,833.04	6,288.49	-6,288.49
210-3200-523901	Other Federal Forfiture	50,000.00	50,000.00	2,395.00	44,747.49	44,747.49	5,252.51
210-3200-531100	General Supplies & Mater	0.00	0.00	238.65	8,389.15	12,162.15	-12,162.15
210-3200-531600	Sm Equip Federal <\$5000	50,000.00	50,000.00	4,429.75	10,277.54	10,277.54	39,722.46
210-3200-531601	Small Equip Confiscated <\$5000	5,000.00	5,000.00	0.00	0.00	0.00	5,000.00
	Department: 3200 - Police Total:	105,000.00	105,000.00	7,063.40	69,247.22	73,475.67	31,524.33
Fund	-	0.00	0.00	-		5,362.37	-5,362.37
	d: 210 - Confiscated Asset Fund Surplus (Deficit):	0.00	0.00	-7,063.40	9,590.82	5,302.37	-5,302.37
Fund: 275 - Hotel/Mo							
•	- Non-Departmental						
275-0000-314100	Hotel / Motel Tax	58,000.00	58,000.00	1,715.47	66,007.66	66,007.66	-8,007.66
	Department: 0000 - Non-Departmental Total:	58,000.00	58,000.00	1,715.47	66,007.66	66,007.66	-8,007.66
Department: 7540	- Tourism						
275-7540-523301	Advertising Expense	13,111.00	13,111.00	0.00	17,476.94	17,476.94	-4,365.94
<u>275-7540-572010</u>	Chamber - Hotel/Motel	10,089.00	10,089.00	0.00	10,089.00	10,089.00	0.00
275-7540-611050	Transfer Out - General	34,800.00	34,800.00	1,106.75	40,320.81	40,320.81	-5,520.81
	Department: 7540 - Tourism Total:	58,000.00	58,000.00	1,106.75	67,886.75	67,886.75	-9,886.75
	Fund: 275 - Hotel/Motel Fund Surplus (Deficit):	0.00	0.00	608.72	-1,879.09	-1,879.09	1,879.09
Fund: 220 Gui Solari		0.00	0.00	E	_,0,0,000	_,=,=,=,=,=,=,=,=,=,=,=,=,=,=,=,=,=,=,=	_,0,0,00
Fund: 320 - Gw Splos	t 2017 - Non-Departmental						
<u>320-0000-337101</u>	Recreation Gw	1,338,781.00	1,338,781.00	0.00	219,247.01	219,247.01	1,119,533.99
<u>320-0000-337101</u>	Transportation Gw			0.00	219,247.01 260,494.53	219,247.01 260,494.53	1,119,533.99
320-0000-337104	•	1,320,649.00 380,604.00	1,320,649.00 380,604.00	0.00		98,113.11	282,490.89
<u>320-0000-361000</u>	W&S Capital Improvements Gw	380,604.00	-		98,113.11		
<u>210 0000 301000</u>	Interest Revenues Department: 0000 - Non-Departmental Total:	3,040,034.00	0.00	0.00	2,381.19 580,235.84	2,381.19 580,235.84	-2,381.19 2,459,798.16
	Separtment, 0000 - Non-Departmental Total:	3,040,034.00	3,040,034.00	0.00	500,255.04	300,233.04	2, 7 33,130.10

Total Budget Total Budget MTD Activity PTD Activity EncombianCe Department: 4200 - Highways And Streets Total 1,320.545.00 1,520.545.00 550.302.24 550,302.24 770.345.75 Department: 4200 - Highways And Streets Total 3,80.644.00 380.664.00 0.00 0.00 0.00 380.664.00 Department: 4200 - Highways And Streets Total 380.664.00 380.664.00 0.00 0.00 0.00 380.664.00 Department: 4200 - Highways And Streets Total 380.664.00 0.00 0.00 0.00 8.992.50	Income Statement	me Statement For Fiscal: 2022-2023 Pe				23 Pe	10, Item D.	
202.100.0 Tamp 00 Logam08 Sidewik 1,220,649.00 0,5431.8 550,333.4 550,303.4 770,345.7 Department: 4200 - Water 380,604.00 380,604.00 65,439.18 550,303.24 770,345.76 Department: 4200 - Water Department: 4400 - Water Total: 380,604.00 380,604.00 0.00 0.00 0.00 380,604.00 S20-310.00 Department: 4200 - Parks 380,604.00 380,604.00 0.00 0.00 0.00 380,604.00 S20-310.01 - Infrastructure Dext Park 380,604.00 380,604.00 1,320,719 1,328,781.00 1,338,781.00 1,338,781.00 1,338,781.00 1,328,781.70 1,328,721.70 1,328,721.70 1,328,721.70 1,328,721.70 1,328,721.70 1,328,721.70 1,328,721.70 1,328,723.00 1,			-		MTD Activity	YTD Activity		Budget Remaining
Department: 4200 - Highways And Streets Total: 1,320,648.00 5438.18 550,303.24 550,303.24 770,345.76 Department: 4200 - Water Department: 4200 - Mark Department: 4200 - Valuer Total: 380,604.00 0.00 0.00 0.00 380,604.00 Department: 6200 - Parks Department: 6200 - Parks Department: 6200 - Parks 1.338,781.00 1.338,781.00 1.338,781.00 1.337,799 152,003.244 1.338,004.03 Department: 6200 - Parks Department: 6200 - Parks Recreation - Infestoruture 0.00 0.00 4.22,200.44 1.138,022,47 1.138,022,44 1.138,022,44 1.138,022,44 1.138,022,44 1.138,022,44 1.138,022,44 1.138,022,44 1.138,022,44 1.138,022,44 1.138,022,44 1.138,022,44 1.138,022,44 1.138,022,44 1.138,022,44 1.128,022,		Highways And Streets						
Opgannment: 4800 - Water 220. 4900 541000 Infrastructure Dest Park 380,004.00 380,004.00 0.00 0.00 0.00 380,004.00 Department: 6200 - Parks 220. 400 541000 800,004.00 0.00 0.00 0.00 380,004.00 Department: 6200 - Parks 220.000 54100 800,004.00 111,577.99 143,080.24 1,195,700.70 220.000 54100 Butereation - Infrastructure 0.00 4.220.00 4.925.20 </td <td>320-4200-541410</td> <td>Transp-Old Loganville Sidewalk</td> <td>1,320,649.00</td> <td>1,320,649.00</td> <td>65,439.18</td> <td>550,303.24</td> <td>550,303.24</td> <td>770,345.76</td>	320-4200-541410	Transp-Old Loganville Sidewalk	1,320,649.00	1,320,649.00	65,439.18	550,303.24	550,303.24	770,345.76
320.490.914.00 Infrastructure-fost Park 380.604.00 800.604.00 0.00 0.00 0.00 880.664.00 Department: 400 - Water Total: 880.664.00 0.00 0.00 0.00 880.664.00 Department: 500 - Parks 1.338,781.00 1.338,781.00 1.138,793.00 1.138,793.00 1.138,793.00 1.138,793.00 1.138,793.00 1.138,793.00 1.138,793.00 1.138,793.00 1.138,793.00 1.00 4.00.00 4.02,200.01 4.138,092.40 1.138,793.00 1.138,793.00 1.138,793.00 1.00.00 4.00.00 <th< td=""><td>D</td><td>epartment: 4200 - Highways And Streets Total:</td><td>1,320,649.00</td><td>1,320,649.00</td><td>65,439.18</td><td>550,303.24</td><td>550,303.24</td><td>770,345.76</td></th<>	D	epartment: 4200 - Highways And Streets Total:	1,320,649.00	1,320,649.00	65,439.18	550,303.24	550,303.24	770,345.76
Begartment: 4200 - Water Total: 388,644.00 380,004.00 0.00 0.00 0.00 588,6541.00 Department: 6200 - Parks 1,338,781.00 1,386,785.80 1,186,785.86 1,186,785.86 1,186,785.86 1,186,785.86 1,186,785.86 1,186,785.86 1,186,785.86 1,186,785.86 1,138,785.00 3,218.800.00 1,000,458.80 1,000,458.80 1,000,458.80 1,000,458.80 1,000,458.80 1,000,458.80 1,000,458.80 1,000,458.80 1,000,458.80 1,000,458.80 1,000,458.80 1,000,458.80 1,000,458.80 1,000,458.80 1,000,458.80 1,000,458.80 1,000,458.80 1,000,458.80 1,000,458.80		Water						
Department: 6200 - Parks Sign: 2000-5911302 Bit infrastructure 1,338,781.00 1,318,781.00 1,15,77.99 143,080.24 1,22,100.14 1,22,100.14	<u>320-4400-541400</u>		,	,				380,604.00
220 Bailding-Park 1.338,781.00 1.115.7799 1.438,002.4 1.105.7007 1.438,002.4 1.105.7007 1.338,002.4 1.105.7007 1.338,002.4 1.105.7007 1.338,781.00 1.000,1000 1.000,1		Department: 4400 - Water Total:	380,604.00	380,604.00	0.00	0.00	0.00	380,604.00
320-500-541400 Recreation - infrastructure 0.00 0.00 4,220.00 8,952.50 8,952.50 8,952.50 Department: 6200 - Parks Totai 1,338,781.00 1,338,781.00 1,15,797.99 152.032.74 1,156,748.26 Fund: 321 - Wc Splotz 2019 0.218,899.00 2,218,990.00 1,207,469.01 1,212.100.14 122.100.14								
Department: 6200 - Parks Total: 1,338,781.00 1,15,797.99 152,032.74 1,186,748.26 Fund: 320 - Gw Splot 2017 Surplus (beficit): 0.00 0.00 -181,237.17 -122,100.14 -122,100.14 122,100.14 100: 120.00 21.00 321.8899.00 120.748.94 1.186,665.88 1.000.459.80					-		,	1,195,700.76
Fund: 320 - Gw Splot 2017 Surplus (Deflett): 0.00 -181,237.17 -122,100.14 -122,100.14 -122,100.14 Fund: 321 - Wc Splot 2019 3,218,899.00 3,218,899.00 120,748.91 1186,665.88 1,086,655.88 2,032,233.12 321.0000.337103 Transportation WC Splost 2019 2,34,726.00 8,831.66 1,086,655.88 1,086,655.88 1,086,655.88 1,086,655.88 1,086,655.88 1,086,655.88 1,086,655.88 1,086,655.88 1,080,657.88 1,080,657.88 1,086,655.88	320-6200-541400				· · · · · · · · · · · · · · · · · · ·			-8,952.50
Fund: 321 - WC Splost 2019 Department: 3000 - Non-Departmental 231-0003-32104 Public Safety WC Splost 2019 2,354,726.00 3,218,899.00 120,748.94 1,186,665.88 1,000,459.80 1,034,065.02 231-0003-32104 Public Safety WC Splost 2019 2,354,726.00 8,845.06 56,053.28 61,000,459.80 1,034,065.02 231-0003-38100 Interest Revenues 0.00 0.00 16,637.6 70,927.67		Department: 6200 - Parks Total: 	1,338,781.00	1,338,781.00	115,797.99	152,032.74	152,032.74	1,186,748.26
Department: 0000 - Non-Departmental 3214.9009.37104 Transportation WS (splost 2019) 2,324.9009.37104 1,166.665.88 1,168.375 1,202.07 1,202.07 1,202.07 1,202.07 1,202.07 1,202.07 1,202.07 1,202.07 1,202.07 1,202.07 1,212.000 1,212.000 1,212.000 1,212.000 1,212.000 1,212.000 1,212.000 1,212.000		Fund: 320 - Gw Splost 2017 Surplus (Deficit):	0.00	0.00	-181,237.17	-122,100.14	-122,100.14	122,100.14
2121000337103 Transportation WC Splost 2019 3.218.899.00 3.218.899.00 120,768.40 1.186.665.88 1.206.665.88 2.032,231.21 221.0000337105 Parks And Rec Waten Splost 2019 2.354,726.00 8.8,331.66 1,000.459.80 1,200.459.81 2,354.726.00 2,354,726.00 2,354,726.00 2,354,726.00 0,00 0,00 0,00 0,00 2,354,726.00 2,354,726.00 2,354,726.00 2,354,726.00 2,354,726.00 2,354,726.00 2,354,726.00 2,354,726.00 2,354,726.00 2,354,726.00 2,354,726.00 2,354,726.00	Fund: 321 - Wc Splost	2019						
211000337104 Public Safety Wc Spiost 2019 2,354,726.00 2,354,726.00 88,331.66 1,000,459.80 </td <td>Department: 0000 -</td> <td>Non-Departmental</td> <td></td> <td></td> <td></td> <td></td> <td></td> <td></td>	Department: 0000 -	Non-Departmental						
321-000-337105 Parks And Rec Walton Splost 2019 226,193 00 226,193 00 8,485 06 96,103 28 96,103 28 130,0093 72 321-000-361000 interest Revnues 0.00 0.00 16,683 76 70,927 67		Transportation Wc Splost 2019	3,218,899.00	3,218,899.00	120,748.94	1,186,665.88	1,186,665.88	2,032,233.12
321_000_361000 Interest Revenues 0.00 0.00 16,683.76 70,927,67		Public Safety Wc Splost 2019	2,354,726.00	2,354,726.00	88,331.66	1,000,459.80	1,000,459.80	1,354,266.20
221 0000 389000 Bank Charges & Misc. 0.00 0.00 1.000 1.20.00 <td></td> <td>Parks And Rec Walton Splost 2019</td> <td>226,193.00</td> <td>226,193.00</td> <td>8,485.06</td> <td>96,103.28</td> <td>96,103.28</td> <td>130,089.72</td>		Parks And Rec Walton Splost 2019	226,193.00	226,193.00	8,485.06	96,103.28	96,103.28	130,089.72
Department: 000 Non-Departmental Total: 5,799,818.00 234,234.20 2,354,036.80 2,354,036.80 2,354,726.00 2,354,726.00 2,354,726.00 2,354,726.00 2,354,726.00 0.00						,	,	-70,927.67
Department: 3200 - Police 321:3200:541300 Public Safety Buildings 2,354,726.00 2,354,726.00 0.00	321-0000-389000							
321-3200-441300 Public Safety Buildings 2,354,726.00 0,00 0.00 128,733.00 405,509.10 -405,509.10 21-3200-542120 Machinery/ Equipment 0.00 0.00 0.00 128,733.00 405,509.10 -405,509.10 21-320-542120 Vehicles 0.00 0.00 194,213-5 53,101.15 53,101.15 Department: 3500 - Fire 2,354,726.00 2,354,726.00 0.00 38,472.98 43,337.98 -43,337.98 231-350-542120 Vehicles 0.00 0.00 0.00 38,472.98 43,337.98 -43,337.98 231-320-542120 Engineering Fees 0.00 0.00 0.00 222.50 -292.50		Department: 0000 - Non-Departmental Total:	5,799,818.00	5,799,818.00	234,239.42	2,354,036.63	2,354,036.63	3,445,781.37
211-3200-542100 Machineryl Funding: ELSP/12000 0.00 0.00 128,733.00 405,509.10 4.05,509.10 211-3200-542100 Vehicles 0.00 0.00 194,213.53 53,101.15 55,101.15 Department: 3200 - Police Total: 2,354,726.00 2,354,726.00 0.00 322,946.53 458,610.25 1,896,115.75 Department: 3500 - Fire 0.00 0.00 0.00 0.00 38,472.98 43,337.98 -43,337.98 Department: 4200 - Highways And Streets 0.00 0.00 0.00 0.00 225.50 -292.50 -292.50 21-4200-514200 Transportation Infrastructure 3,218,899.00 3,218,899.00 0.00 0.00 0.00 0.00 0.00 225.50 -292.50		Police						
3213200-542200 Vehicles 0.00 0.00 0.00 194,213.33 53,101.15 -53,101.15 Department: 3200 - Police Total: 2,354,726.00 2,354,726.00 0.00 322,946.53 458,610.25 1,896,115.75 Department: 3500 - Fire 0.00 0.00 0.00 38,472.98 43,337.98 -43,337.98 221 4500-542200 Vehicles 0.00 0.00 0.00 38,472.98 43,337.98 -43,337.98 231 4200-512002 Engineering Fees 0.00 0.00 0.00 225.50 292.50 -292.50 321 4200-541400 Transportation Infrastructure 3,218,899.00 0.00 0.00 585.00 586		Public Safety Buildings	2,354,726.00	2,354,726.00	0.00	0.00	0.00	2,354,726.00
Department: 3200 - Police Total: 2,354,726.00 2,354,726.00 0.00 322,946.53 458,610.25 1,996,115.75 Department: 3500 - Fire 0.00 0.00 0.00 38,472.98 43,337.98 -43,337.98 211-3500.542200 Vehicles 0.00 0.00 0.00 38,472.98 43,337.98 -43,337.98 211-3200.542200 Engineering Fees 0.00 0.00 0.00 38,472.98 43,337.98 -43,337.98 211-3200.541202 Engineering Fees 0.00 226,193.00 226,193.00 226,193.00 226,193.00 240,493.00 2,404,930.00 2,404,930.00 2,404,930.00 2,404,930.00 2,404,930.00 2,404,930.00 2,404,930.00 2,404,930.00 2,404,930.00 2,404,930.00		Machinery/ Equipment					405,509.10	-405,509.10
Department: 3500 - Fire 321 3500-542200 Vehicles 0.00 0.00 0.00 38,472.98 43,337.98 -43,337.98 Department: 4200 - Highways And Streets 321-4200-51202 Engineering Fees 0.00 0.00 0.00 292.50 292.50 -292.50 21-4200-51202 Engineering Fees 0.00 0.00 0.00 0.00 0.00 3,218,899.00 21-4200-51202 Engineering Fees 0.00 0.00 0.00 0.00 0.00 3,218,899.00 21-4200-51200 Machinery/ Equipment 226,193.00 226,193.00 0.00 0.00 0.00 226,193.00 21-6200-52100 Machinery/ Equipment 226,193.00 226,193.00 0.00 0.00 0.00 226,193.00 Pepartment: 6200 - Parks 226,193.00 226,193.00 0.00 0.00 0.00 240,4930.00 -2,404,930.00 -2,404,930.00 -2,404,930.00 -2,404,930.00 -3,616.92 39,616.92 39,616.92 39,616.92 39,616.92 39,616.92 -39,616.92 -39,616.92 <	<u>321-3200-542200</u>							-53,101.15
3213500-542200 Vehicles 0.00 0.00 0.00 38,472.98 43,337.98 -43,337.98 Department: 3200 - Fire Total: 0.00 0.00 0.00 38,472.98 43,337.98 -43,337.98 Department: 4200 - Highways And Streets 0.00 0.00 0.00 0.00 225.50 225.50 -252.50 321-4200-541400 Transportation infrastructure 3,218,899.00 3,218,899.00 0.00 0.00 0.00 0.00 285.00 585.00 -585.00 Department: 4200 - Highways And Streets Total: 3,218,899.00 3,218,899.00 0.00 0.00 0.00 0.00 226,193.00 Department: 6200 - Parks Z26,193.00 226,193.00 226,193.00 0.00 0.00 0.00 0.00 2,404,93.00 2,404,93.00 2,404,93.00 2,404,93.00 2,404,93.00 2,404,93.00 2,404,93.00 2,404,93.00 2,404,93.00 2,404,93.00 2,404,93.00 2,404,93.00 2,404,93.00 2,404,93.00 2,404,93.00 2,404,93.00 2,404,93.00 2,404,93.00 2,404,93.00 2,		Department: 3200 - Police Total:	2,354,726.00	2,354,726.00	0.00	322,946.53	458,610.25	1,896,115.75
Department: 3500 - Fire Total: 0.00 0.00 0.00 0.00 0.00 0.00 28,472.98 43,337.	Department: 3500 -	Fire						
Department: 4200 - Highways And Streets 321-4200-521202 Engineering Fees 0.00 0.00 0.00 292.50 292.50 292.50 321-4200-541400 Transportation Infrastructure 3,218,899.00 3,018,899.00 0.00 0.00 0.00 0.00 3,5218,899.00 321-4200-541401 Transportation Infrastructure 3,218,899.00 3,218,899.00 0.00 585.00 585.00 585.00 525.00 525.00 525.00 525.00 525.00 526.03 526.03 526.03 0.00 0.00 877.50 3,218,091.00 226,193.00 0.00 0.00 0.00 226,193.00 226,193.00 0.00 0.00 0.00 226,193.00 1.851,210.90	321-3500-542200	Vehicles	0.00	0.00	0.00	38,472.98	43,337.98	-43,337.98
321-4200-521202 Engineering Fees 0.00 0.00 0.00 292.50 292.50 -292.50 321-4200-541400 Transportation Infrastructure 3,218,899.00 3,218,899.00 0.00 0.00 0.00 0.00 358.00 585.00 <td></td> <td>Department: 3500 - Fire Total:</td> <td>0.00</td> <td>0.00</td> <td>0.00</td> <td>38,472.98</td> <td>43,337.98</td> <td>-43,337.98</td>		Department: 3500 - Fire Total:	0.00	0.00	0.00	38,472.98	43,337.98	-43,337.98
321-4200-541400 Transportation infrastructure 3,218,899.00 3,218,899.00 0.00 0.00 0.00 3,218,899.00 321-4200-541410 Paving 0.00 0.00 0.00 585.00 585.00 585.00 Department: 4200 - Highways And Streets Total: 3,218,899.00 3,218,899.00 0.00 0.00 877.50 3,218,091.00 Department: 6200 - Parks Department: 6200 - Parks Total: 226,193.00 226,193.00 0.00 0.00 0.00 226,193.00 S21-6200-542100 Machinery/ Equipment 226,193.00 226,193.00 0.00 0.00 0.00 226,193.00 Department: 6200 - Parks Total: 226,193.00 226,193.00 0.00 0.00 0.00 226,193.00 Fund: 321 - Wc Splost 2019 Surplus (Deficit): 0.00 0.00 234,239.42 1,991,739.62 1,851,210.90 -1,851,210.90 S71 - 0000-331000 ARPA Grant 0.00 0.00 1,891.67 2,404,930.00 2,404,930.00 2,404,930.00 2,404,930.00 2,404,930.00 2,404,930.00 2,404,930.00 2,404,9	Department: 4200 -	Highways And Streets						
221-4200-541410 Paving 0.00 0.00 0.00 585.00 585.00 -585.00 Department: 4200 - Highways And Streets Total: 3,218,899.00 3,218,899.00 0.00 877.50 877.50 3,218,021.50 Department: 6200 - Parks 2226,193.00 0.00 0.00 0.00 226,193.00 0.00 0.00 226,193.00 0.00 0.00 226,193.00 0.00 0.00 226,193.00 0.00 0.00 226,193.00 0.00 0.00 226,193.00 0.00 0.00 226,193.00 0.00 0.00 226,193.00 0.00 0.00 226,193.00 0.00 0.00 226,193.00 0.00 0.00 226,193.00 226,193.00 0.00 0.00 0.00 240,93.00 226,193.00 1,891,71.00 1,851,210.90 1,851,210.90 1,851,210.90 1,851,210.90 1,851,210.90 1,851,210.90 1,851,210.90 1,851,210.90 1,851,210.90 1,851,210.90 1,851,210.90 1,851,210.90 1,851,210.90 1,851,210.90 1,851,210.90 1,851,210.90 1,851,210.90	<u>321-4200-521202</u>	Engineering Fees	0.00	0.00	0.00	292.50	292.50	-292.50
Department: 4200 - Highways And Streets Total: 3,218,893,00 3,218,893,00 0.000 877.50 877.50 3,218,021.50 Department: 6200 - Parks 226,193.00 226,193.00 0.00 0.00 0.00 226,193.00 Department: 6200 - Parks 226,193.00 226,193.00 0.00 0.00 0.00 226,193.00 Fund: 321 - Wc Splost 2019 Surplus (Deficit): 0.00 0.00 0.00 0.00 24,239.42 1,991,739.62 1,851,210.90 -1,851,210.90 Fund: 371 - ARPA Department: 0.00 0.00 0.00 2,404,930.00 2,404,930.00 -2,404,930.00 371-000-331000 ARPA Grant 0.00 0.00 11,891.67 39,616.92 39,616.92 -39,616.92 Department: 4330 - Sewer Collections 371-4330-522205 Infrastucture Repair & Maintenance 0.00 0.00 29,475.00 58,895.00 -58,895.00 Fund: 371 - ARPA Surplus (Deficit): 0.00 0.00 -17,583.33 2,415,071.92 2,385,651.92 -2,385,651.92 271-4330-522205 Infrastructure Repair & Maintenance	321-4200-541400	Transportation Infrastructure	3,218,899.00	3,218,899.00	0.00	0.00	0.00	3,218,899.00
Department: 6200 - Parks Departm	<u>321-4200-541410</u>	Paving	0.00	0.00	0.00	585.00	585.00	-585.00
321-6200-542100 Machinery/ Equipment 226,193.00 226,193.00 0.00 0.00 0.00 226,193.00 Department: 6200 - Parks Total: 226,193.00 226,193.00 0.00 0.00 0.00 226,193.00 Fund: 321 - Wc Splost 2019 Surplus (Deficit): 0.00 0.00 234,239.42 1,991,739.62 1,851,210.90 -1,851,210.90 Fund: 371 - ARPA Department: 0.00 0.00 0.00 2,404,930.00 2,404,930.00 2,404,930.00 2,404,930.00 2,404,930.00 2,404,930.00 2,404,930.00 2,404,930.00 2,404,936.92 3,9,616.92 3,9,616.92 3,9,616.92 3,9,616.92 3,9,616.92 3,9,616.92 3,9,616.92 3,9,616.92 3,9,616.92 2,444,546	D	epartment: 4200 - Highways And Streets Total:	3,218,899.00	3,218,899.00	0.00	877.50	877.50	3,218,021.50
Linking Linking <t< td=""><td>Department: 6200 -</td><td>Parks</td><td></td><td></td><td></td><td></td><td></td><td></td></t<>	Department: 6200 -	Parks						
Fund: 321 - Wc Splost 2019 Surplus (Deficit): 0.00 0.00 234,239.42 1,991,739.62 1,851,210.90 -1,851,210.90 Fund: 371 - ARPA Department: 0000 - Non-Departmental 371-0000-331000 ARPA Grant 0.00 0.00 0.00 2,404,930.00 2,404,930.00 -2,404,940.93 -2,404,940.93 -2,404,940.93 -2,404,940.93 -2,404,940.93 -2,404,940.93 -2,404,940.93 -2,404,940.93 -2,404,940.93 -2,404,940.93 -2,404,940.93 -2,404,940.93 -2,404,940.93 -2,404,940.93 -2,404,940.93 -2,404,940.93 -2	<u>321-6200-542100</u>	Machinery/ Equipment	226,193.00	226,193.00	0.00	0.00	0.00	226,193.00
Fund: 371 - ARPA Department: 0000 - Non-Departmental 371-0000-331000 ARPA Grant 0.00 0.00 2,404,930.00 2,404,930.00 -2,404,930.00 371-0000-361000 Interest Revenue 0.00 0.00 11,891.67 39,616.92 39,616.92 -39,616.92 Department: 0000 - Non-Departmental Total: 0.00 0.00 11,891.67 2,444,546.92 -2,444,546.91 1,516.51.92 <td></td> <td>Department: 6200 - Parks Total:</td> <td>226,193.00</td> <td>226,193.00</td> <td>0.00</td> <td>0.00</td> <td>0.00</td> <td>226,193.00</td>		Department: 6200 - Parks Total:	226,193.00	226,193.00	0.00	0.00	0.00	226,193.00
Fund: 371 - ARPA Department: 0000 - Non-Departmental 371-0000-331000 ARPA Grant 0.00 0.00 2,404,930.00 2,404,930.00 -2,404,930.00 371-0000-361000 Interest Revenue 0.00 0.00 11,891.67 39,616.92 39,616.92 -39,616.92 Department: 0000 - Non-Departmental Total: 0.00 0.00 11,891.67 2,444,546.92 -2,444,546.91 1,516.51.92 <td></td> <td>Fund: 321 - Wc Splost 2019 Surplus (Deficit):</td> <td>0.00</td> <td>0.00</td> <td>234,239,42</td> <td>1.991.739.62</td> <td>1.851.210.90</td> <td>-1,851,210.90</td>		Fund: 321 - Wc Splost 2019 Surplus (Deficit):	0.00	0.00	234,239,42	1.991.739.62	1.851.210.90	-1,851,210.90
Department: 0000 - Non-Departmental 371-0000-331000 ARPA Grant 0.00 0.00 2,404,930.00 2,404,930.00 -2,404,930.00 371-0000-361000 Interest Revenue 0.00 0.00 11,891.67 39,616.92 39,616.92 -39,616.92 Department: 0000 - Non-Departmental Total: 0.00 0.00 11,891.67 2,444,546.92 2,444,546.92 -2,444,546.92 -2,444,546.92 Department: 4330 - Sewer Collections 371-4330-522205 Infrastucture Repair & Maintenance 0.00 0.00 29,475.00 29,475.00 58,895.00 -58,895.00 Department: 4330 - Sewer Collections Total: 0.00 0.00 29,475.00 29,475.00 58,895.00 -58,895.00 Department: 4330 - Sewer Collections Total: 0.00 0.00 29,475.00 29,475.00 58,895.00 -58,895.00 Fund: 371 - ARPA Surplus (Deficit): 0.00 0.00 -17,583.33 2,415,071.92 2,385,651.92 -2,385,651.92 Fund: 375 - Capital Recovery-Impact Fees 2,500.00 2,500.00 128,847.91 856,056.86 856,056.86 -256,05	Fund: 271 APDA	· · · · · · · · · · · · · · · · · · ·			- ,	,, .	,,	,,
371-0000-331000 ARPA Grant 0.00 0.00 0.00 2,404,930.00 -2,404,930.00 371-0000-361000 Interest Revenue 0.00 0.00 11,891.67 39,616.92 39,616.92 -39,616.92 Department: 0000 - Non-Departmental Total: 0.00 0.00 11,891.67 2,444,546.92 2,444,546.92 -2,444,546.92 -2,444,546.92 Department: 4330 - Sewer Collections 371-4330-522205 Infrastucture Repair & Maintenance 0.00 0.00 29,475.00 29,475.00 58,895.00 -58,895.00 Department: 4330 - Sewer Collections Total: 0.00 0.00 0.00 29,475.00 29,475.00 58,895.00 -58,895.00 Department: 4330 - Sewer Collections Total: 0.00 0.00 -2,385,651.92 -2,385,651.92 -2,385,651.92 Fund: 371 - ARPA Surplus (Deficit): 0.00 0.00 -17,583.33 2,415,071.92 2,385,651.92 -2,385,651.92 Fund: 375 - Capital Recovery-Impact Fees Department: 0000 - Non-Departmental 2,500.00 600,000.00 128,847.91 856,056.86 856,056.86 -256,056.86		Non Dopartmental						
371-0000-361000 Interest Revenue 0.00 0.00 11,891.67 39,616.92 39,616.92 -39,616.92 -39,616.92 -39,616.92 -39,616.92 -39,616.92 -39,616.92 -39,616.92 -39,616.92 -2,444,546.92 2,444,546.92 2,444,546.92 2,444,546.92 -2,48,56.70 -58,895.00 -58,895.00 -58,895.00 -58,895.00 -58,895.00 -2,385,651.92		-	0.00	0.00	0.00	2 404 930 00	2 404 930 00	-2 404 930 00
Department: 0000 - Non-Departmental Total: 0.00 0.00 11,891.67 2,444,546.92 2,444,546.92 -2,444,546.92 -2,444,546.92 Department: 4330 - Sewer Collections 371-4330-522205 Infrastucture Repair & Maintenance 0.00 0.00 29,475.00 29,475.00 58,895.00 -58,895.00 Department: 4330 - Sewer Collections Total: 0.00 0.00 29,475.00 29,475.00 58,895.00 -58,895.00 Department: 4330 - Sewer Collections Total: 0.00 0.00 29,475.00 29,475.00 58,895.00 -58,895.00 Fund: 371 - ARPA Surplus (Deficit): 0.00 0.00 -17,583.33 2,415,071.92 2,385,651.92 -2,385,651.92 Fund: 375 - Capital Recovery-Impact Fees Department: 0000 - Non-Departmental -2,500.00 128,847.91 856,056.86 856,056.86 -256,056.86 375-0000-361000 Intrerest Revenues 2,500.00 2,500.00 128,847.91 871,180.67 -268,680.67 Department: 0000 - Non-Departmental Total: 602,500.00 602,500.00 128,847.91 871,180.67 871,180.67 -268,680.67								
Department: 4330 - Sewer Collections 371-4330-522205 Infrastucture Repair & Maintenance 0.00 0.00 29,475.00 29,475.00 58,895.00 -58,895.00 Department: 4330 - Sewer Collections Total: 0.00 0.00 29,475.00 29,475.00 58,895.00 -58,895.00 Fund: 371 - ARPA Surplus (Deficit): 0.00 0.00 -17,583.33 2,415,071.92 2,385,651.92 -2,385,651.92 Fund: 375 - Capital Recovery-Impact Fees Department: 0000 - Non-Departmental						-	· · · · · · · · · · · · · · · · · · ·	-2,444,546.92
371-4330-522205 Infrastucture Repair & Maintenance 0.00 0.00 29,475.00 29,475.00 58,895.00 -58,895.00 Department: 4330 - Sewer Collections Total: 0.00 0.00 29,475.00 29,475.00 58,895.00 -58,895.00 Fund: 371 - ARPA Surplus (Deficit): 0.00 0.00 -17,583.33 2,415,071.92 2,385,651.92 -2,385,651.92 Fund: 375 - Capital Recovery-Impact Fees Department: 0000 - Non-Departmental 600,000.00 600,000.00 128,847.91 856,056.86 856,056.86 -256,056.86 375-0000-361000 Intreest Revenues 2,500.00 2,500.00 0.00 128,847.91 856,056.86 856,056.86 -256,056.86 375-0000-361000 Intreest Revenues 2,500.00 602,500.00 128,847.91 871,180.67 871,180.67 -268,680.67 Department: 0000 - Non-Departmental Total: 602,500.00 602,500.00 128,847.91 871,180.67 871,180.67 -268,680.67 Department: 4320 - Stormwater 375-4320-541400 Infrastructure Huntington Storm 0.00 0.00 0.00 14,896.72 14,896.72 -14,896.72	Doportment: 4320				,			
Department: 4330 - Sewer Collections Total: 0.00 0.00 29,475.00 29,475.00 58,895.00 -58,895.00 Fund: 371 - ARPA Surplus (Deficit): 0.00 0.00 -17,583.33 2,415,071.92 2,385,651.92 -2,385,651.92 Fund: 375 - Capital Recovery-Impact Fees Department: 0000 - Non-Departmental			0.00	0.00	29 175 00	29 475 00	58 805 00	-28 892 00
Fund: 371 - ARPA Surplus (Deficit): 0.00 0.00 -17,583.33 2,415,071.92 2,385,651.92 -2,385,651.92 Fund: 375 - Capital Recovery-Impact Fees Department: 0000 - Non-Departmental								
Fund: 375 - Capital Recovery-Impact Fees Department: 0000 - Non-Departmental 375-0000-341320 Capital Recovery Impact Fee 600,000.00 600,000.00 128,847.91 856,056.86 856,056.86 -256,056.86 375-0000-361000 Intrerest Revenues 2,500.00 2,500.00 0.00 15,123.81 15,123.81 -12,623.81 Department: 0000 - Non-Departmental Total: 602,500.00 602,500.00 128,847.91 871,180.67 871,180.67 -268,680.67 Department: 4320 - Stormwater 375-4320-541400 Infrastructure Huntington Storm 0.00 0.00 0.00 14,896.72 14,896.72 -14,896.72		-				-	-	-
Department: 0000 - Non-Departmental 375-0000-341320 Capital Recovery Impact Fee 600,000.00 600,000.00 128,847.91 856,056.86 856,056.86 -256,056.86 375-0000-361000 Intrerest Revenues 2,500.00 2,500.00 0.00 15,123.81 15,123.81 -12,623.81 Department: 0000 - Non-Departmental Total: 602,500.00 602,500.00 128,847.91 871,180.67 871,180.67 -268,680.67 Department: 4320 - Stormwater 375-4320-541400 Infrastructure Huntington Storm 0.00 0.00 0.00 14,896.72 14,896.72 -14,896.72		,	0.00	0.00	-17,583.33	2,415,0/1.92	2,385,651.92	-2,385,651.92
375-0000-341320 Capital Recovery Impact Fee 600,000.00 600,000.00 128,847.91 856,056.86 856,056.86 -256,056.86 375-0000-361000 Intreest Revenues 2,500.00 2,500.00 0.00 15,123.81 15,123.81 -12,623.81 Department: 0000 - Non-Departmental Total: 602,500.00 602,500.00 128,847.91 871,180.67 871,180.67 -268,680.67 Department: 4320 - Stormwater 375-4320-541400 Infrastructure Huntington Storm 0.00 0.00 0.00 14,896.72 14,896.72 -14,896.72	=							
375-0000-361000 Intrerest Revenues 2,500.00 2,500.00 0.00 15,123.81 15,123.81 -12,623.81 Department: 0000 - Non-Departmental Total: 602,500.00 602,500.00 128,847.91 871,180.67 871,180.67 -268,680.67 Department: 4320 - Stormwater 375-4320-541400 Infrastructure Huntington Storm 0.00 0.00 0.00 14,896.72 14,896.72 -14,896.72	•	-						
Department: 0000 - Non-Departmental Total: 602,500.00 602,500.00 128,847.91 871,180.67 871,180.67 -268,680.67 Department: 4320 - Stormwater 375-4320-541400 Infrastructure Huntington Storm 0.00 0.00 14,896.72 14,896.72 -14,896.72						-		-256,056.86
Department: 4320 - Stormwater 375-4320-541400 Infrastructure Huntington Storm 0.00 0.00 14,896.72 14,896.72 -14,896.72	<u>919-0000-901000</u>	—						
<u>375-4320-541400</u> Infrastructure Huntington Storm 0.00 0.00 0.00 14,896.72 14,896.72 -14,896.72		Department: עוטט - Non-Departmental Lotal:	602,500.00	602,500.00	128,847.91	8/1,180.67	8/1,180.67	-268,680.67
	•							
Department: 4320 - Stormwater Total: 0.00 0.00 0.00 14,896.72 14,896.72 -14,896.72	375-4320-541400					-	· · · · · · · · · · · · · · · · · · ·	-14,896.72
		Department: 4320 - Stormwater Total:	0.00	0.00	0.00	14,896.72	14,896.72	-14,896.72

Pag

Г

Income Statement				For	Fiscal: 2022-20	23 Pe	10, Item D.
		Original Total Budget	Current Total Budget	MTD Activity	YTD Activity	YTD Activity + Encumbrances	Budget Remaining
Department: 4400 - Water							
375-4400-541400	Infrastructure	602,500.00	602,500.00	0.00	0.00	0.00	602,500.00
	Department: 4400 - Water Total:	602,500.00	602,500.00	0.00	0.00	0.00	602,500.00
Fund: 375 - Capita	l Recovery-Impact Fees Surplus (Deficit):	0.00	0.00	128,847.91	856,283.95	856,283.95	-856,283.95
Fund: 505 - Water & Sewer F							
Department: 0000 - Non-D 505-0000-341320	•	550,000.00	550,000.00	-122,991.19	0.00	0.00	550,000.00
505-0000-341321	Capital Recovery Fee Capital Recovery - Plan Review	8,000.00	8,000.00	111.62	6,008.68	6,008.68	1,991.32
505-0000-344190	Other Charges	0.00	0.00	-139.06	-275.32	-275.32	275.32
505-0000-344211	Water Sales / Collection	3,650,000.00	3,650,000.00	311,356.46	3,447,394.53	3,447,394.53	202,605.47
<u>505-0000-344212</u>	Water Tap Fees	560,000.00	560,000.00	5,100.00	724,660.00	724,660.00	-164,660.00
505-0000-344213	Backflow	10,000.00	10,000.00	60.00	19,210.81	19,210.81	-9,210.81
505-0000-344214	Sprinkler Meter Fees	6,000.00	6,000.00	0.00	2,000.00	2,000.00	4,000.00
505-0000-344215	Hydrant Meter Fees	3,500.00	3,500.00	2,856.41	13,118.46	13,118.46	-9,618.46
<u>505-0000-344255</u>	Sewer Sales / Collection	3,050,000.00	3,050,000.00	262,960.23	2,940,393.68	2,940,393.68	109,606.32
505-0000-344256	Sewer Tap Fees	950,000.00	950,000.00	9,000.00	1,507,560.37	1,507,560.37	-557,560.37
505-0000-344257	Dumping Tickets	550,000.00	550,000.00	53,775.00	415,125.00	415,125.00	134,875.00
505-0000-344258	Grease Trap Fees	15,000.00	15,000.00	150.00	11,550.00	11,550.00	3,450.00
<u>505-0000-344260</u>	Storm Water Utility	600,000.00	600,000.00	47,812.78	545,045.29	545,045.29	54,954.71
<u>505-0000-349300</u>	Bad Check Fees	3,000.00	3,000.00	721.15	1,202.36	1,202.36	1,797.64
<u>505-0000-349900</u>	Water & Sewer Late Fees	200,000.00	200,000.00	13,184.51	155,225.10	155,225.10	44,774.90
<u>505-0000-349910</u>	Administrative Fees	120,000.00	120,000.00	10,792.60	98,032.94	98,032.94	21,967.06
<u>505-0000-361000</u>	Interest Revenues	2,000.00	2,000.00	6,737.92	36,446.55	36,446.55	-34,446.55
<u>505-0000-389000</u> <u>505-0000-391100</u>	Bank Charges & Etc.	4,000.00	4,000.00	-2,117.04	-33,951.47	-33,951.47	37,951.47
	Collections -Bad Debt	0.00	0.00	0.00	-2,115.67	-2,115.67	2,115.67
Department: 4300 - Water	rtment: 0000 - Non-Departmental Total: Quality Control	10,281,500.00	10,281,500.00	599,371.39	9,886,631.31	9,886,631.31	394,868.69
505-4300-511100	Salaries & Wages - Wgc	551,587.00	551,587.00	57,127.63	456,699.37	456,699.37	94,887.63
<u>505-4300-511100</u> <u>505-4300-511300</u>	Salaries & Wages - Wqc Overtime Pay	551,587.00 15,000.00	551,587.00 15,000.00	57,127.63 1,355.67	456,699.37 13,606.50	456,699.37 13,606.50	
							1,393.50
<u>505-4300-511300</u>	Overtime Pay	15,000.00	15,000.00	1,355.67	13,606.50	13,606.50	1,393.50 31,792.75
<u>505-4300-511300</u> <u>505-4300-512100</u>	Overtime Pay Group Insurance	15,000.00 254,480.00	15,000.00 254,480.00	1,355.67 0.00	13,606.50 222,687.25	13,606.50 222,687.25	1,393.50 31,792.75 6,048.65
505-4300-511300 505-4300-512100 505-4300-512200	Overtime Pay Group Insurance Fica & Medicare	15,000.00 254,480.00 42,197.00	15,000.00 254,480.00 42,197.00	1,355.67 0.00 4,230.71	13,606.50 222,687.25 36,148.35	13,606.50 222,687.25 36,148.35	94,887.63 1,393.50 31,792.75 6,048.65 -6,562.98 21,026.12
505-4300-511300 505-4300-512100 505-4300-512200 505-4300-512400	Overtime Pay Group Insurance Fica & Medicare Pmts To Retirement Sys	15,000.00 254,480.00 42,197.00 74,000.00	15,000.00 254,480.00 42,197.00 324,000.00	1,355.67 0.00 4,230.71 6,489.39	13,606.50 222,687.25 36,148.35 330,562.98	13,606.50 222,687.25 36,148.35 330,562.98	1,393.50 31,792.75 6,048.65 -6,562.98
505-4300-511300 505-4300-512100 505-4300-512200 505-4300-512400 505-4300-512810 505-4300-521202 505-4300-521208	Overtime Pay Group Insurance Fica & Medicare Pmts To Retirement Sys Uniforms	15,000.00 254,480.00 42,197.00 74,000.00 59,000.00 10,000.00 1,500.00	15,000.00 254,480.00 42,197.00 324,000.00 59,000.00	1,355.67 0.00 4,230.71 6,489.39 2,325.42	13,606.50 222,687.25 36,148.35 330,562.98 37,973.88 2,300.00 0.00	13,606.50 222,687.25 36,148.35 330,562.98 37,973.88 2,300.00 0.00	1,393.50 31,792.75 6,048.65 -6,562.98 21,026.12
505-4300-511300 505-4300-512100 505-4300-512200 505-4300-512400 505-4300-512810 505-4300-521202 505-4300-521208 505-4300-521301	Overtime Pay Group Insurance Fica & Medicare Pmts To Retirement Sys Uniforms Engineering Fees	15,000.00 254,480.00 42,197.00 74,000.00 59,000.00 10,000.00	15,000.00 254,480.00 42,197.00 324,000.00 59,000.00 10,000.00	1,355.67 0.00 4,230.71 6,489.39 2,325.42 0.00	13,606.50 222,687.25 36,148.35 330,562.98 37,973.88 2,300.00	13,606.50 222,687.25 36,148.35 330,562.98 37,973.88 2,300.00	1,393.50 31,792.75 6,048.65 -6,562.98 21,026.12 7,700.00 1,500.00 13,242.14
505-4300-511300 505-4300-512100 505-4300-512200 505-4300-512400 505-4300-512810 505-4300-521202 505-4300-521208 505-4300-521301 505-4300-521302	Overtime Pay Group Insurance Fica & Medicare Pmts To Retirement Sys Uniforms Engineering Fees Professional -Med Service	15,000.00 254,480.00 42,197.00 74,000.00 59,000.00 10,000.00 1,500.00 76,600.00	15,000.00 254,480.00 42,197.00 324,000.00 59,000.00 10,000.00 1,500.00	1,355.67 0.00 4,230.71 6,489.39 2,325.42 0.00 0.00	13,606.50 222,687.25 36,148.35 330,562.98 37,973.88 2,300.00 0.00 63,357.86 350.00	13,606.50 222,687.25 36,148.35 330,562.98 37,973.88 2,300.00 0.00 63,357.86 350.00	1,393.50 31,792.75 6,048.65 -6,562.98 21,026.12 7,700.00 1,500.00 13,242.14
505-4300-511300 505-4300-512100 505-4300-512200 505-4300-512400 505-4300-512810 505-4300-521202 505-4300-521208 505-4300-521301 505-4300-521302 505-4300-521302	Overtime Pay Group Insurance Fica & Medicare Pmts To Retirement Sys Uniforms Engineering Fees Professional -Med Service Computer Services Drug Testing Technical Service	15,000.00 254,480.00 42,197.00 59,000.00 10,000.00 1,500.00 76,600.00 36,000.00	15,000.00 254,480.00 42,197.00 324,000.00 10,000.00 1,500.00 76,600.00 600.00 22,200.00	1,355.67 0.00 4,230.71 6,489.39 2,325.42 0.00 0.00 0.00 0.00 0.00	13,606.50 222,687.25 36,148.35 330,562.98 37,973.88 2,300.00 0.00 63,357.86 350.00 932.00	13,606.50 222,687.25 36,148.35 330,562.98 37,973.88 2,300.00 0.00 63,357.86 350.00 932.00	1,393.50 31,792.75 6,048.65 -6,562.98 21,026.12 7,700.00 1,500.00 13,242.14 250.00 21,268.00
505-4300-511300 505-4300-512100 505-4300-512200 505-4300-512400 505-4300-512810 505-4300-521202 505-4300-521208 505-4300-521301 505-4300-521302 505-4300-521302 505-4300-521307 505-4300-521320	Overtime PayGroup InsuranceFica & MedicarePmts To Retirement SysUniformsEngineering FeesProfessional -Med ServiceComputer ServicesDrug TestingTechnical ServiceOutside Lab Service	15,000.00 254,480.00 42,197.00 59,000.00 10,000.00 1,500.00 76,600.00 36,000.00 15,000.00	15,000.00 254,480.00 42,197.00 324,000.00 10,000.00 1,500.00 76,600.00 22,200.00 15,000.00	1,355.67 0.00 4,230.71 6,489.39 2,325.42 0.00 0.00 0.00 0.00 0.00 178.06	13,606.50 222,687.25 36,148.35 330,562.98 37,973.88 2,300.00 63,357.86 350.00 932.00 11,573.51	13,606.50 222,687.25 36,148.35 330,562.98 37,973.88 2,300.00 63,357.86 350.00 932.00 11,573.51	1,393.50 31,792.75 6,048.65 -6,562.98 21,026.12 7,700.00 1,500.00 13,242.14 250.00 21,268.00 3,426.49
505-4300-511300 505-4300-512100 505-4300-512200 505-4300-512400 505-4300-512810 505-4300-521202 505-4300-521208 505-4300-521301 505-4300-521302 505-4300-521302 505-4300-521307 505-4300-521320 505-4300-521307 505-4300-521320	Overtime Pay Group Insurance Fica & Medicare Pmts To Retirement Sys Uniforms Engineering Fees Professional -Med Service Computer Services Drug Testing Technical Service Outside Lab Service W E T Sampling	15,000.00 254,480.00 42,197.00 59,000.00 10,000.00 1,500.00 76,600.00 36,000.00 15,000.00 7,000.00	15,000.00 254,480.00 42,197.00 324,000.00 10,000.00 1,500.00 76,600.00 600.00 22,200.00 15,000.00 9,000.00	1,355.67 0.00 4,230.71 6,489.39 2,325.42 0.00 0.00 0.00 0.00 0.00 178.06 2,430.20	13,606.50 222,687.25 36,148.35 330,562.98 37,973.88 2,300.00 63,357.86 350.00 932.00 11,573.51 9,236.15	13,606.50 222,687.25 36,148.35 330,562.98 37,973.88 2,300.00 63,357.86 350.00 932.00 11,573.51 9,236.15	1,393.50 31,792.75 6,048.65 -6,562.98 21,026.12 7,700.00 1,500.00 13,242.14 250.00 21,268.00 3,426.49 -236.15
505-4300-511300 505-4300-512100 505-4300-512200 505-4300-512400 505-4300-512810 505-4300-521202 505-4300-521202 505-4300-521208 505-4300-521301 505-4300-521302 505-4300-521307 505-4300-521307 505-4300-521303 505-4300-521300 505-4300-521301	Overtime PayGroup InsuranceFica & MedicarePmts To Retirement SysUniformsEngineering FeesProfessional -Med ServiceComputer ServicesDrug TestingTechnical ServiceOutside Lab ServiceW E T SamplingDisposal (Sludge)	15,000.00 254,480.00 42,197.00 74,000.00 10,000.00 1,500.00 76,600.00 36,000.00 15,000.00 7,000.00	15,000.00 254,480.00 42,197.00 324,000.00 10,000.00 1,500.00 76,600.00 22,200.00 15,000.00 9,000.00	1,355.67 0.00 4,230.71 6,489.39 2,325.42 0.00 0.00 0.00 0.00 0.00 178.06 2,430.20 0.00	13,606.50 222,687.25 36,148.35 330,562.98 37,973.88 2,300.00 63,357.86 350.00 932.00 11,573.51 9,236.15 6,600.79	13,606.50 222,687.25 36,148.35 330,562.98 37,973.88 2,300.00 63,357.86 350.00 932.00 11,573.51 9,236.15 6,600.79	1,393.50 31,792.75 6,048.65 -6,562.98 21,026.12 7,700.00 1,500.00 13,242.14 250.00 21,268.00 3,426.49 -236.15 3,399.21
505-4300-511300 505-4300-512200 505-4300-512400 505-4300-512810 505-4300-521202 505-4300-521202 505-4300-521203 505-4300-521301 505-4300-521302 505-4300-521302 505-4300-521307 505-4300-521307 505-4300-521302 505-4300-521302 505-4300-521302 505-4300-521302 505-4300-521302 505-4300-521302 505-4300-521302 505-4300-521302 505-4300-521302 505-4300-521302 505-4300-521302 505-4300-521302 505-4300-521302 505-4300-521302 505-4300-521302 505-4300-522130 505-4300-522130	Overtime PayGroup InsuranceFica & MedicarePmts To Retirement SysUniformsEngineering FeesProfessional -Med ServiceComputer ServicesDrug TestingTechnical ServiceOutside Lab ServiceW E T SamplingDisposal (Sludge)Office Equip-Rep & Maint	15,000.00 254,480.00 42,197.00 74,000.00 10,000.00 1,500.00 76,600.00 36,000.00 15,000.00 15,000.00 10,000.00 12,000.00	15,000.00 254,480.00 324,000.00 59,000.00 10,000.00 76,600.00 22,200.00 15,000.00 9,000.00 10,000.00 12,000.00	1,355.67 0.00 4,230.71 6,489.39 2,325.42 0.00 0.00 0.00 0.00 0.00 178.06 2,430.20 0.00 758.58	13,606.50 222,687.25 36,148.35 330,562.98 37,973.88 2,300.00 63,357.86 350.00 932.00 11,573.51 9,236.15 6,600.79 8,774.48	13,606.50 222,687.25 36,148.35 330,562.98 37,973.88 2,300.00 63,357.86 350.00 932.00 11,573.51 9,236.15 6,600.79 8,774.48	1,393.50 31,792.75 6,048.65 -6,562.98 21,026.12 7,700.00 13,242.14 250.00 21,268.00 3,426.49 -236.15 3,399.21 3,225.52
505-4300-511300 505-4300-512200 505-4300-512400 505-4300-512810 505-4300-521202 505-4300-521202 505-4300-521203 505-4300-521301 505-4300-521302 505-4300-521302 505-4300-521307 505-4300-521307 505-4300-521302 505-4300-521307 505-4300-521302 505-4300-521302 505-4300-521302 505-4300-521302 505-4300-521302 505-4300-521302 505-4300-521302 505-4300-521302 505-4300-521302 505-4300-522130 505-4300-522130 505-4300-522201 505-4300-522202	Overtime PayGroup InsuranceFica & MedicarePmts To Retirement SysUniformsEngineering FeesProfessional - Med ServiceComputer ServicesDrug TestingTechnical ServiceOutside Lab ServiceW E T SamplingDisposal (Sludge)Office Equip-Rep & MaintAuto & Truck Rep & Maint	15,000.00 254,480.00 42,197.00 74,000.00 59,000.00 10,000.00 76,600.00 36,000.00 36,000.00 15,000.00 10,000.00 12,000.00	15,000.00 254,480.00 324,000.00 59,000.00 10,000.00 76,600.00 22,200.00 15,000.00 9,000.00 10,000.00 12,000.00 48,300.00	1,355.67 0.00 4,230.71 6,489.39 2,325.42 0.00 0.00 0.00 0.00 178.06 2,430.20 0.00 758.58 1,603.79	13,606.50 222,687.25 36,148.35 330,562.98 37,973.88 2,300.00 63,357.86 350.00 932.00 11,573.51 9,236.15 6,600.79 8,774.48 56,542.07	13,606.50 222,687.25 36,148.35 330,562.98 37,973.88 2,300.00 63,357.86 350.00 932.00 11,573.51 9,236.15 6,600.79 8,774.48 58,839.07	1,393.50 31,792.75 6,048.65 -6,562.98 21,026.12 7,700.00 13,242.14 250.00 21,268.00 3,426.49 -236.15 3,399.21 3,225.52 -10,539.07
505-4300-511300 505-4300-512200 505-4300-512400 505-4300-512400 505-4300-512810 505-4300-521202 505-4300-521202 505-4300-521203 505-4300-521301 505-4300-521302 505-4300-521307 505-4300-521307 505-4300-521303 505-4300-521301 505-4300-521302 505-4300-521301 505-4300-521302 505-4300-521301 505-4300-521302 505-4300-5221301 505-4300-5221302 505-4300-5221301 505-4300-5221302 505-4300-522201 505-4300-522202 505-4300-522203	Overtime PayGroup InsuranceFica & MedicarePmts To Retirement SysUniformsEngineering FeesProfessional -Med ServiceComputer ServicesDrug TestingTechnical ServiceOutside Lab ServiceW E T SamplingDisposal (Sludge)Office Equip-Rep & MaintAuto & Truck Rep & MaintMach & Equip Rep & Maint	15,000.00 254,480.00 42,197.00 74,000.00 59,000.00 10,000.00 76,600.00 36,000.00 36,000.00 15,000.00 10,000.00 12,000.00 45,000.00	15,000.00 254,480.00 324,000.00 59,000.00 10,000.00 76,600.00 22,200.00 15,000.00 9,000.00 10,000.00 12,000.00 48,300.00	1,355.67 0.00 4,230.71 6,489.39 2,325.42 0.00 0.00 0.00 0.00 178.06 2,430.20 0.00 758.58 1,603.79 1,650.00	13,606.50 222,687.25 36,148.35 330,562.98 37,973.88 2,300.00 63,357.86 350.00 932.00 11,573.51 9,236.15 6,600.79 8,774.48 56,542.07 52,670.34	13,606.50 222,687.25 36,148.35 330,562.98 37,973.88 2,300.00 63,357.86 350.00 932.00 11,573.51 9,236.15 6,600.79 8,774.48 58,839.07 41,315.34	1,393.50 31,792.75 6,048.65 -6,562.98 21,026.12 7,700.00 13,242.14 250.00 21,268.00 3,426.49 -236.15 3,399.21 3,225.52 -10,539.07 23,784.66
505-4300-511300 505-4300-512200 505-4300-512400 505-4300-512400 505-4300-512810 505-4300-521202 505-4300-521208 505-4300-521301 505-4300-521302 505-4300-521302 505-4300-521302 505-4300-521302 505-4300-521302 505-4300-521302 505-4300-521302 505-4300-521302 505-4300-521302 505-4300-521302 505-4300-522101 505-4300-522201 505-4300-522202 505-4300-522203 505-4300-522204	Overtime PayGroup InsuranceFica & MedicarePmts To Retirement SysUniformsEngineering FeesProfessional -Med ServiceComputer ServicesDrug TestingTechnical ServiceOutside Lab ServiceW E T SamplingDisposal (Sludge)Office Equip-Rep & MaintAuto & Truck Rep & MaintMach & Equip Rep & MaintBuilding Repairs & Maint	15,000.00 254,480.00 42,197.00 74,000.00 59,000.00 10,000.00 76,600.00 36,000.00 36,000.00 15,000.00 10,000.00 12,000.00 45,000.00 35,000.00	15,000.00 254,480.00 324,000.00 59,000.00 10,000.00 76,600.00 22,200.00 15,000.00 9,000.00 10,000.00 12,000.00 48,300.00 35,000.00	1,355.67 0.00 4,230.71 6,489.39 2,325.42 0.00 0.00 0.00 0.00 178.06 2,430.20 0.00 758.58 1,603.79 1,650.00	13,606.50 222,687.25 36,148.35 330,562.98 37,973.88 2,300.00 63,357.86 350.00 932.00 11,573.51 9,236.15 6,600.79 8,774.48 56,542.07 52,670.34 19,045.25	13,606.50 222,687.25 36,148.35 330,562.98 37,973.88 2,300.00 63,357.86 350.00 932.00 11,573.51 9,236.15 6,600.79 8,774.48 58,839.07 41,315.34 19,045.25	1,393.50 31,792.75 6,048.65 -6,562.98 21,026.12 7,700.00 13,242.14 250.00 21,268.00 3,426.49 -236.15 3,399.21 3,225.52 -10,539.07 23,784.66 15,954.75
505-4300-511300 505-4300-512200 505-4300-512400 505-4300-512810 505-4300-521202 505-4300-521202 505-4300-521208 505-4300-521301 505-4300-521302 505-4300-521302 505-4300-521302 505-4300-521302 505-4300-521302 505-4300-521302 505-4300-521302 505-4300-521302 505-4300-521302 505-4300-522101 505-4300-522201 505-4300-522202 505-4300-522203 505-4300-522204 505-4300-522205	Overtime PayGroup InsuranceFica & MedicarePmts To Retirement SysUniformsEngineering FeesProfessional -Med ServiceComputer ServicesDrug TestingTechnical ServiceOutside Lab ServiceW E T SamplingDisposal (Sludge)Office Equip-Rep & MaintAuto & Truck Rep & MaintMach & Equip Rep & MaintBuilding Repairs & MaintInfrastructure Rep & Main	15,000.00 254,480.00 74,000.00 59,000.00 10,000.00 1,500.00 600.00 36,000.00 15,000.00 15,000.00 10,000.00 12,000.00 45,000.00 35,000.00 270,000.00	15,000.00 254,480.00 324,000.00 59,000.00 10,000.00 76,600.00 22,200.00 15,000.00 9,000.00 10,000.00 12,000.00 48,300.00 35,000.00	1,355.67 0.00 4,230.71 6,489.39 2,325.42 0.00 0.00 0.00 0.00 178.06 2,430.20 0.00 758.58 1,603.79 1,650.00 66.00 56,225.98	13,606.50 222,687.25 36,148.35 330,562.98 37,973.88 2,300.00 63,357.86 350.00 932.00 11,573.51 9,236.15 6,600.79 8,774.48 56,542.07 52,670.34 19,045.25 159,399.71	13,606.50 222,687.25 36,148.35 330,562.98 37,973.88 2,300.00 63,357.86 350.00 932.00 11,573.51 9,236.15 6,600.79 8,774.48 58,839.07 41,315.34 19,045.25 293,462.41	1,393.50 31,792.75 6,048.65 -6,562.98 21,026.12 7,700.00 13,242.14 250.00 21,268.00 3,426.49 -236.15 3,399.21 3,225.52 -10,539.07 23,784.66 15,954.75 -23,462.41
505-4300-511300 505-4300-512200 505-4300-512400 505-4300-512400 505-4300-521202 505-4300-521202 505-4300-521208 505-4300-521301 505-4300-521302 505-4300-521307 505-4300-521307 505-4300-521307 505-4300-521307 505-4300-521301 505-4300-521302 505-4300-521301 505-4300-521302 505-4300-521301 505-4300-521302 505-4300-5221301 505-4300-522130 505-4300-522130 505-4300-522201 505-4300-522203 505-4300-522204 505-4300-522205 505-4300-522206	Overtime PayGroup InsuranceFica & MedicarePmts To Retirement SysUniformsEngineering FeesProfessional -Med ServiceComputer ServicesDrug TestingTechnical ServiceOutside Lab ServiceW E T SamplingDisposal (Sludge)Office Equip-Rep & MaintAuto & Truck Rep & MaintMach & Equip Rep & MaintBuilding Repairs & MaintInfrastructure Rep & MaintComputer Repair & Maint	15,000.00 254,480.00 74,000.00 59,000.00 10,000.00 1,500.00 600.00 36,000.00 15,000.00 15,000.00 10,000.00 12,000.00 45,000.00 35,000.00 270,000.00	15,000.00 254,480.00 324,000.00 59,000.00 10,000.00 76,600.00 22,200.00 15,000.00 9,000.00 10,000.00 12,000.00 48,300.00 65,100.00 35,000.00 10,000.00	1,355.67 0.00 4,230.71 6,489.39 2,325.42 0.00 0.00 0.00 0.00 178.06 2,430.20 0.00 758.58 1,603.79 1,650.00 66.00 56,225.98 0.00	13,606.50 222,687.25 36,148.35 330,562.98 37,973.88 2,300.00 63,357.86 350.00 932.00 11,573.51 9,236.15 6,600.79 8,774.48 56,542.07 52,670.34 19,045.25 159,399.71 4,948.81	13,606.50 222,687.25 36,148.35 330,562.98 37,973.88 2,300.00 63,357.86 350.00 932.00 11,573.51 9,236.15 6,600.79 8,774.48 58,839.07 41,315.34 19,045.25 293,462.41 4,948.81	1,393.50 31,792.75 6,048.65 -6,562.98 21,026.12 7,700.00 13,242.14 250.00 21,268.00 3,426.49 -236.15 3,399.21 3,225.52 -10,539.07 23,784.66 15,954.75 -23,462.41 5,051.19
505-4300-511300 505-4300-512200 505-4300-512400 505-4300-512810 505-4300-521202 505-4300-521202 505-4300-521208 505-4300-521301 505-4300-521302 505-4300-521307 505-4300-521307 505-4300-521307 505-4300-521307 505-4300-521301 505-4300-521302 505-4300-521301 505-4300-521302 505-4300-521301 505-4300-521302 505-4300-522101 505-4300-522201 505-4300-52202 505-4300-522203 505-4300-522204 505-4300-522205 505-4300-522206 505-4300-522320	Overtime PayGroup InsuranceFica & MedicarePmts To Retirement SysUniformsEngineering FeesProfessional - Med ServiceComputer ServicesDrug TestingTechnical ServiceOutside Lab ServiceW E T SamplingDisposal (Sludge)Office Equip-Rep & MaintAuto & Truck Rep & MaintMach & Equip Rep & MaintBuilding Repairs & MaintInfrastructure Rep & MaintComputer Repair & MaintRental-Equipment/Vehicle	15,000.00 254,480.00 42,197.00 59,000.00 10,000.00 1,500.00 600.00 36,000.00 15,000.00 15,000.00 12,000.00 45,000.00 35,000.00 270,000.00 10,000.00	15,000.00 254,480.00 324,000.00 59,000.00 10,000.00 76,600.00 22,200.00 15,000.00 10,000.00 12,000.00 12,000.00 35,000.00 270,000.00 10,000.00	1,355.67 0.00 4,230.71 6,489.39 2,325.42 0.00 0.00 0.00 0.00 178.06 2,430.20 0.00 758.58 1,603.79 1,650.00 66.00 56,225.98 0.00	13,606.50 222,687.25 36,148.35 330,562.98 37,973.88 2,300.00 63,357.86 350.00 932.00 11,573.51 9,236.15 6,600.79 8,774.48 56,542.07 52,670.34 19,045.25 159,399.71 4,948.81 130.00	13,606.50 222,687.25 36,148.35 330,562.98 37,973.88 2,300.00 63,357.86 350.00 932.00 11,573.51 9,236.15 6,600.79 8,774.48 58,839.07 41,315.34 19,045.25 293,462.41 4,948.81 130.00	1,393.50 31,792.75 6,048.65 -6,562.98 21,026.12 7,700.00 13,242.14 250.00 21,268.00 3,426.49 -236.15 3,399.21 3,225.52 -10,539.07 23,784.66 15,954.75 -23,462.41 5,051.19 1,870.00
505-4300-511300 505-4300-512200 505-4300-512400 505-4300-512400 505-4300-521202 505-4300-521208 505-4300-521301 505-4300-521302 505-4300-521302 505-4300-521307 505-4300-521307 505-4300-521307 505-4300-521307 505-4300-521301 505-4300-521302 505-4300-521301 505-4300-521302 505-4300-521301 505-4300-521302 505-4300-522101 505-4300-522201 505-4300-522203 505-4300-522204 505-4300-522205 505-4300-522206	Overtime PayGroup InsuranceFica & MedicarePmts To Retirement SysUniformsEngineering FeesProfessional - Med ServiceComputer ServicesDrug TestingTechnical ServiceOutside Lab ServiceW E T SamplingDisposal (Sludge)Office Equip-Rep & MaintAuto & Truck Rep & MaintBuilding Repairs & MaintInfrastructure Rep & MaintComputer Repair & MaintRental-Equipment/VehicleGeneral Liability	15,000.00 254,480.00 42,197.00 59,000.00 10,000.00 1,500.00 36,000.00 36,000.00 15,000.00 15,000.00 12,000.00 45,000.00 35,000.00 270,000.00 10,000.00 2,000.00	15,000.00 254,480.00 324,000.00 59,000.00 10,000.00 76,600.00 22,200.00 15,000.00 9,000.00 10,000.00 12,000.00 48,300.00 35,000.00 270,000.00 10,000.00 2,000.00	1,355.67 0.00 4,230.71 6,489.39 2,325.42 0.00 0.00 0.00 0.00 178.06 2,430.20 0.00 758.58 1,603.79 1,650.00 66.00 56,225.98 0.00 0.00	13,606.50 222,687.25 36,148.35 330,562.98 37,973.88 2,300.00 63,357.86 350.00 932.00 11,573.51 9,236.15 6,600.79 8,774.48 56,542.07 52,670.34 19,045.25 159,399.71 4,948.81 130.00	13,606.50 222,687.25 36,148.35 330,562.98 37,973.88 2,300.00 63,357.86 350.00 932.00 11,573.51 9,236.15 6,600.79 8,774.48 58,839.07 41,315.34 19,045.25 293,462.41 4,948.81 130.00	1,393.50 31,792.75 6,048.65 -6,562.98 21,026.12 7,700.00 13,242.14 250.00 21,268.00 3,426.49 -236.15 3,399.21 3,225.52 -10,539.07 23,784.66 15,954.75 -23,462.41 5,051.19 1,870.00 0.00
505-4300-511300 505-4300-512200 505-4300-512400 505-4300-512400 505-4300-512810 505-4300-521202 505-4300-521208 505-4300-521301 505-4300-521302 505-4300-521302 505-4300-521307 505-4300-521307 505-4300-521300 505-4300-521301 505-4300-521302 505-4300-521301 505-4300-521302 505-4300-522101 505-4300-522201 505-4300-522202 505-4300-522203 505-4300-522204 505-4300-522205 505-4300-522206 505-4300-522320 505-4300-522320 505-4300-522320 505-4300-522320 505-4300-522320 505-4300-522320 505-4300-522320 505-4300-522320 505-4300-522320 505-4300-522320 505-4300-5223130	Overtime PayGroup InsuranceFica & MedicarePmts To Retirement SysUniformsEngineering FeesProfessional -Med ServiceComputer ServicesDrug TestingTechnical ServiceOutside Lab ServiceW E T SamplingDisposal (Sludge)Office Equip-Rep & MaintAuto & Truck Rep & MaintBuilding Repairs & MaintInfrastructure Rep & MaintComputer Repair & MaintRental-Equipment/VehicleGeneral LiabilityProperty Insurance	15,000.00 254,480.00 74,000.00 59,000.00 10,000.00 1,500.00 36,000.00 36,000.00 15,000.00 15,000.00 10,000.00 12,000.00 35,000.00 35,000.00 270,000.00 270,000.00 2,000.00 44,000.00 33,000.00	15,000.00 254,480.00 324,000.00 59,000.00 10,000.00 1,500.00 22,200.00 15,000.00 9,000.00 10,000.00 12,000.00 48,300.00 35,000.00 270,000.00 10,000.00 2,000.00 44,000.00 33,000.00	1,355.67 0.00 4,230.71 6,489.39 2,325.42 0.00 0.00 0.00 0.00 178.06 2,430.20 0.00 758.58 1,603.79 1,650.00 66.00 56,225.98 0.00 0.00	13,606.50 222,687.25 36,148.35 330,562.98 37,973.88 2,300.00 63,357.86 350.00 932.00 11,573.51 9,236.15 6,600.79 8,774.48 56,542.07 52,670.34 19,045.25 159,399.71 4,948.81 130.00 44,000.00	13,606.50 222,687.25 36,148.35 330,562.98 37,973.88 2,300.00 63,357.86 350.00 932.00 11,573.51 9,236.15 6,600.79 8,774.48 58,839.07 41,315.34 19,045.25 293,462.41 4,948.81 130.00 44,000.00 26,422.00	1,393.50 31,792.75 6,048.65 -6,562.98 21,026.12 7,700.00 13,242.14 250.00 21,268.00 3,426.49 -236.15 3,399.21 3,225.52 -10,539.07 23,784.66 15,954.75 -23,462.41 5,051.19 1,870.00 0.00 6,578.00
505-4300-511300 505-4300-512100 505-4300-512400 505-4300-512400 505-4300-512400 505-4300-521202 505-4300-521208 505-4300-521301 505-4300-521302 505-4300-521302 505-4300-521307 505-4300-521307 505-4300-521307 505-4300-521307 505-4300-521300 505-4300-521301 505-4300-521302 505-4300-521301 505-4300-52201 505-4300-52202 505-4300-52203 505-4300-52204 505-4300-522205 505-4300-522206 505-4300-522320 505-4300-5223130 505-4300-5223130 505-4300-5223130	Overtime PayGroup InsuranceFica & MedicarePmts To Retirement SysUniformsEngineering FeesProfessional -Med ServiceComputer ServicesDrug TestingTechnical ServiceOutside Lab ServiceW E T SamplingDisposal (Sludge)Office Equip-Rep & MaintAuto & Truck Rep & MaintBuilding Repairs & MaintInfrastructure Rep & MaintComputer Repair & MaintRental-Equipment/VehicleGeneral LiabilityProperty InsuranceAuto Liability	15,000.00 254,480.00 42,197.00 59,000.00 10,000.00 1,500.00 36,000.00 36,000.00 36,000.00 15,000.00 15,000.00 12,000.00 45,000.00 35,000.00 270,000.00 270,000.00 2,000.00 44,000.00 33,000.00	15,000.00 254,480.00 324,000.00 59,000.00 10,000.00 76,600.00 22,200.00 15,000.00 22,200.00 15,000.00 10,000.00 12,000.00 35,000.00 270,000.00 270,000.00 2,000.00 44,000.00 33,000.00	1,355.67 0.00 4,230.71 6,489.39 2,325.42 0.00 0.00 0.00 0.00 178.06 2,430.20 0.00 758.58 1,603.79 1,650.00 66.00 56,225.98 0.00 0.00 0.00	13,606.50 222,687.25 36,148.35 330,562.98 37,973.88 2,300.00 63,357.86 350.00 932.00 11,573.51 9,236.15 6,600.79 8,774.48 56,542.07 52,670.34 19,045.25 159,399.71 4,948.81 130.00 44,000.00 26,422.00	13,606.50 222,687.25 36,148.35 330,562.98 37,973.88 2,300.00 63,357.86 350.00 932.00 11,573.51 9,236.15 6,600.79 8,774.48 58,839.07 41,315.34 19,045.25 293,462.41 4,948.81 130.00 44,000.00 26,422.00	1,393.50 31,792.75 6,048.65 -6,562.98 21,026.12 7,700.00 13,242.14 250.00 21,268.00 3,426.49 -236.15 3,399.21 3,225.52 -10,539.07 23,784.66 15,954.75 -23,462.41 5,051.19 1,870.00 0,00 6,578.00 -1,207.62
505-4300-511300 505-4300-512100 505-4300-512400 505-4300-512400 505-4300-512400 505-4300-512400 505-4300-521202 505-4300-521208 505-4300-521301 505-4300-521302 505-4300-521307 505-4300-521307 505-4300-521307 505-4300-521307 505-4300-522101 505-4300-522201 505-4300-522202 505-4300-522203 505-4300-522204 505-4300-522205 505-4300-522204 505-4300-522205 505-4300-522206 505-4300-522300 505-4300-522310 505-4300-522310 505-4300-522310 505-4300-523130 505-4300-523140 505-4300-523170	Overtime PayGroup InsuranceFica & MedicarePmts To Retirement SysUniformsEngineering FeesProfessional -Med ServiceComputer ServicesDrug TestingTechnical ServiceOutside Lab ServiceW E T SamplingDisposal (Sludge)Office Equip-Rep & MaintMach & Equip Rep & MaintBuilding Repairs & MaintInfrastructure Rep & MaintComputer Repair & MaintRental-Equipment/VehicleGeneral LiabilityProperty InsuranceAuto LiabilityTelephone	15,000.00 254,480.00 42,197.00 59,000.00 10,000.00 1,500.00 76,600.00 36,000.00 36,000.00 15,000.00 15,000.00 12,000.00 12,000.00 35,000.00 270,000.00 270,000.00 2,000.00 44,000.00 33,000.00 18,000.00	15,000.00 254,480.00 324,000.00 59,000.00 10,000.00 76,600.00 22,200.00 15,000.00 15,000.00 10,000.00 12,000.00 48,300.00 35,000.00 270,000.00 10,000.00 270,000.00 44,000.00 33,000.00 18,000.00	1,355.67 0.00 4,230.71 6,489.39 2,325.42 0.00 0.00 0.00 178.06 2,430.20 0.00 758.58 1,603.79 1,650.00 66.00 56,225.98 0.00 0.00 0.00 0.00 0.00 0.00 0.00	13,606.50 222,687.25 36,148.35 330,562.98 37,973.88 2,300.00 63,357.86 350.00 932.00 11,573.51 9,236.15 6,600.79 8,774.48 56,542.07 52,670.34 19,045.25 159,399.71 4,948.81 130.00 44,000.00 26,422.00 19,207.62 13,122.63	13,606.50 222,687.25 36,148.35 330,562.98 37,973.88 2,300.00 63,357.86 350.00 932.00 11,573.51 9,236.15 6,600.79 8,774.48 58,839.07 41,315.34 19,045.25 293,462.41 4,948.81 130.00 44,000.00 26,422.00 19,207.62 13,122.63	1,393.50 31,792.75 6,048.65 -6,562.98 21,026.12 7,700.00 13,242.14 250.00 21,268.00 3,426.49 -236.15 3,399.21 3,225.52 -10,539.07 23,784.66 15,954.75 -23,462.41 5,051.19 1,870.00 0,00 6,578.00 -1,207.62 6,877.37
505-4300-511300 505-4300-512100 505-4300-512400 505-4300-512400 505-4300-512400 505-4300-512400 505-4300-521202 505-4300-521203 505-4300-521301 505-4300-521302 505-4300-521307 505-4300-521307 505-4300-521307 505-4300-521307 505-4300-521307 505-4300-522101 505-4300-522201 505-4300-522202 505-4300-522203 505-4300-522204 505-4300-522205 505-4300-522206 505-4300-522300 505-4300-522300 505-4300-522310 505-4300-522310 505-4300-522310 505-4300-523130 505-4300-52310 505-4300-523170 505-4300-523200	Overtime PayGroup InsuranceFica & MedicarePmts To Retirement SysUniformsEngineering FeesProfessional -Med ServiceComputer ServicesDrug TestingTechnical ServiceOutside Lab ServiceW E T SamplingDisposal (Sludge)Office Equip-Rep & MaintAuto & Truck Rep & MaintBuilding Repairs & MaintInfrastructure Rep & MaintComputer Repair & MaintRental-Equipment/VehicleGeneral LiabilityProperty InsuranceAuto Liability	15,000.00 254,480.00 42,197.00 59,000.00 10,000.00 76,600.00 36,000.00 36,000.00 15,000.00 15,000.00 12,000.00 12,000.00 45,000.00 270,000.00 270,000.00 2,000.00 33,000.00 18,000.00	15,000.00 254,480.00 324,000.00 59,000.00 10,000.00 76,600.00 22,200.00 15,000.00 12,000.00 12,000.00 12,000.00 35,000.00 270,000.00 2,000.00 44,000.00 33,000.00 18,000.00 20,000.00	1,355.67 0.00 4,230.71 6,489.39 2,325.42 0.00 0.00 0.00 178.06 2,430.20 0.00 758.58 1,603.79 1,650.00 66.00 56,225.98 0.00 0.00 0.00 0.00 0.00 0.00 0.00 0	13,606.50 222,687.25 36,148.35 330,562.98 37,973.88 2,300.00 63,357.86 350.00 932.00 11,573.51 9,236.15 6,600.79 8,774.48 56,542.07 52,670.34 19,045.25 159,399.71 4,948.81 130.00 44,000.00 26,422.00	13,606.50 222,687.25 36,148.35 330,562.98 37,973.88 2,300.00 63,357.86 350.00 932.00 11,573.51 9,236.15 6,600.79 8,774.48 58,839.07 41,315.34 19,045.25 293,462.41 4,948.81 130.00 44,000.00 26,422.00 19,207.62 13,122.63 0.00	1,393.50 31,792.75 6,048.65 -6,562.98 21,026.12 7,700.00 13,242.14 250.00 21,268.00 3,426.49 -236.15 3,399.21 3,225.52 -10,539.07 23,784.66 15,954.75 -23,462.41 5,051.19 1,870.00 0.00 6,578.00 -1,207.62 6,877.37 500.00
505-4300-511300 505-4300-512100 505-4300-512400 505-4300-512400 505-4300-512810 505-4300-521202 505-4300-521208 505-4300-521301 505-4300-521302 505-4300-521307 505-4300-521307 505-4300-521307 505-4300-521307 505-4300-521307 505-4300-521307 505-4300-522101 505-4300-522201 505-4300-522202 505-4300-522203 505-4300-522204 505-4300-522205 505-4300-522206 505-4300-522300 505-4300-523100 505-4300-523100 505-4300-523100 505-4300-523100 505-4300-523100 505-4300-523100 505-4300-523170 505-4300-523200 505-4300-523301	Overtime PayGroup InsuranceFica & MedicarePmts To Retirement SysUniformsEngineering FeesProfessional -Med ServiceComputer ServicesDrug TestingTechnical ServiceOutside Lab ServiceW E T SamplingDisposal (Sludge)Office Equip-Rep & MaintMach & Equip Rep & MaintBuilding Repairs & MaintInfrastructure Rep & MaintComputer Repair & MaintRental-Equipment/VehicleGeneral LiabilityProperty InsuranceAuto LiabilityTelephoneAdvertising Expense	15,000.00 254,480.00 42,197.00 59,000.00 10,000.00 1,500.00 76,600.00 36,000.00 36,000.00 15,000.00 15,000.00 12,000.00 12,000.00 35,000.00 270,000.00 270,000.00 2,000.00 44,000.00 33,000.00 18,000.00	15,000.00 254,480.00 324,000.00 59,000.00 10,000.00 76,600.00 22,200.00 15,000.00 15,000.00 10,000.00 12,000.00 48,300.00 35,000.00 270,000.00 10,000.00 270,000.00 44,000.00 33,000.00 18,000.00	1,355.67 0.00 4,230.71 6,489.39 2,325.42 0.00 0.00 0.00 178.06 2,430.20 0.00 758.58 1,603.79 1,650.00 66.00 56,225.98 0.00 0.00 0.00 0.00 0.00 0.00 0.00 0	13,606.50 222,687.25 36,148.35 330,562.98 37,973.88 2,300.00 63,357.86 350.00 932.00 11,573.51 9,236.15 6,600.79 8,774.48 56,542.07 52,670.34 19,045.25 159,399.71 4,948.81 130.00 26,422.00 19,207.62 13,122.63 0.00	13,606.50 222,687.25 36,148.35 330,562.98 37,973.88 2,300.00 63,357.86 350.00 932.00 11,573.51 9,236.15 6,600.79 8,774.48 58,839.07 41,315.34 19,045.25 293,462.41 4,948.81 130.00 26,422.00 19,207.62 13,122.63 0.00 27.00	1,393.50 31,792.75 6,048.65 -6,562.98 21,026.12 7,700.00 13,242.14 250.00 21,268.00 3,426.49 -236.15 3,399.21 3,225.52 -10,539.07 23,784.66 15,954.75 -23,462.41 5,051.19 1,870.00 0,00 6,578.00 -1,207.62 6,877.37 500.00 1,973.00
505-4300-511300 505-4300-512100 505-4300-512400 505-4300-512400 505-4300-512810 505-4300-521202 505-4300-521208 505-4300-521301 505-4300-521302 505-4300-521302 505-4300-521307 505-4300-521307 505-4300-521307 505-4300-521300 505-4300-522101 505-4300-52201 505-4300-52202 505-4300-52203 505-4300-52204 505-4300-522205 505-4300-522204 505-4300-522205 505-4300-522300 505-4300-523100 505-4300-523100 505-4300-523100 505-4300-523100 505-4300-523100 505-4300-523170 505-4300-52300 505-4300-523301 505-4300-523301 505-4300-523500	Overtime PayGroup InsuranceFica & MedicarePmts To Retirement SysUniformsEngineering FeesProfessional -Med ServiceComputer ServicesDrug TestingTechnical ServiceOutside Lab ServiceW E T SamplingDisposal (Sludge)Office Equip-Rep & MaintMach & Equip Rep & MaintBuilding Repairs & MaintInfrastructure Rep & MaintComputer Repair & MaintRental-Equipment/VehicleGeneral LiabilityProperty InsuranceAuto LiabilityTelephoneAdvertising ExpenseTravelDues & Fees	15,000.00 254,480.00 42,197.00 59,000.00 10,000.00 76,600.00 36,000.00 36,000.00 15,000.00 15,000.00 12,000.00 12,000.00 45,000.00 270,000.00 270,000.00 270,000.00 33,000.00 18,000.00 2,000.00 500.00 2,000.00	15,000.00 254,480.00 324,000.00 59,000.00 10,000.00 76,600.00 22,200.00 15,000.00 12,000.00 12,000.00 12,000.00 270,000.00 270,000.00 270,000.00 35,000.00 2,000.00 18,000.00 20,000.00	1,355.67 0.00 4,230.71 6,489.39 2,325.42 0.00 0.00 0.00 178.06 2,430.20 0.00 758.58 1,603.79 1,650.00 66.00 56,225.98 0.00 0.00 0.00 0.00 0.00 0.00 0.00 0	13,606.50 222,687.25 36,148.35 330,562.98 37,973.88 2,300.00 63,357.86 350.00 932.00 11,573.51 9,236.15 6,600.79 8,774.48 56,542.07 52,670.34 19,045.25 159,399.71 4,948.81 130.00 26,422.00 19,207.62 13,122.63 0.00 27.00	13,606.50 222,687.25 36,148.35 330,562.98 37,973.88 2,300.00 63,357.86 350.00 932.00 11,573.51 9,236.15 6,600.79 8,774.48 58,839.07 41,315.34 19,045.25 293,462.41 4,948.81 130.00 26,422.00 19,207.62 13,122.63 0.00 27.00	1,393.50 31,792.75 6,048.65 -6,562.98 21,026.12 7,700.00 13,242.14 250.00 21,268.00 3,426.49 -236.15 3,399.21 3,225.52 -10,539.07 23,784.66 15,954.75 -23,462.41 5,051.19 1,870.00 0,00 6,578.00 -1,207.62 6,877.37 500.00 1,973.00 -1,019.25
505-4300-511300 505-4300-512100 505-4300-512400 505-4300-512810 505-4300-521202 505-4300-521202 505-4300-521203 505-4300-521208 505-4300-521301 505-4300-521302 505-4300-521302 505-4300-521302 505-4300-521302 505-4300-521302 505-4300-521302 505-4300-522101 505-4300-52201 505-4300-52202 505-4300-52203 505-4300-52204 505-4300-52205 505-4300-52204 505-4300-52230 505-4300-52230 505-4300-52310 505-4300-52310 505-4300-52310 505-4300-52310 505-4300-52310 505-4300-523170 505-4300-52300 505-4300-52300 505-4300-523500 505-4300-523500 505-4300-523600	Overtime PayGroup InsuranceFica & MedicarePmts To Retirement SysUniformsEngineering FeesProfessional -Med ServiceComputer ServicesDrug TestingTechnical ServiceOutside Lab ServiceW E T SamplingDisposal (Sludge)Office Equip-Rep & MaintMach & Equip Rep & MaintBuilding Repairs & MaintInfrastructure Rep & MaintComputer Repair & MaintRental-Equipment/VehicleGeneral LiabilityProperty InsuranceAuto LiabilityTelephoneAdvertising ExpenseTravel	15,000.00 254,480.00 42,197.00 59,000.00 10,000.00 76,600.00 36,000.00 36,000.00 15,000.00 15,000.00 12,000.00 12,000.00 45,000.00 270,000.00 270,000.00 270,000.00 33,000.00 33,000.00 18,000.00 20,000.00	15,000.00 254,480.00 324,000.00 59,000.00 10,000.00 76,600.00 22,200.00 15,000.00 12,000.00 12,000.00 48,300.00 35,000.00 270,000.00 270,000.00 33,000.00 18,000.00 20,000.00 500.00 2,000.00	1,355.67 0.00 4,230.71 6,489.39 2,325.42 0.00 0.00 0.00 178.06 2,430.20 0.00 758.58 1,603.79 1,650.00 56,225.98 0.00 56,225.98 0.00 0.00 0.00 0.00 0.00 0.00 0.00 0	13,606.50 222,687.25 36,148.35 330,562.98 37,973.88 2,300.00 63,357.86 350.00 932.00 11,573.51 9,236.15 6,600.79 8,774.48 56,542.07 52,670.34 19,045.25 159,399.71 4,948.81 130.00 26,422.00 19,207.62 13,122.63 0.00	13,606.50 222,687.25 36,148.35 330,562.98 37,973.88 2,300.00 63,357.86 350.00 932.00 11,573.51 9,236.15 6,600.79 8,774.48 58,839.07 41,315.34 19,045.25 293,462.41 4,948.81 130.00 26,422.00 19,207.62 13,122.63 0.00 27.00	1,393.50 31,792.75 6,048.65 -6,562.98 21,026.12 7,700.00 13,242.14 250.00 21,268.00 3,426.49 -236.15 3,399.21 3,225.52 -10,539.07 23,784.66 15,954.75 -23,462.41 5,051.19 1,870.00 0,00 6,578.00 -1,207.62 6,877.37 500.00 1,973.00

Income Statement				For	Fiscal: 2022-20	23 Pe Section 1	10, Item D.
		Original Total Budget	Current Total Budget	MTD Activity	YTD Activity	YTD Activity + Encumbrances	Budget Remaining
505-4300-531100	General Supplies & Mater	16,500.00	13,600.00	3,472.62	11,846.79	12,171.79	1,428.21
505-4300-531101	Office Supplies	4,000.00	4,000.00	0.00	3,451.17	3,451.17	548.83
505-4300-531102	Computer Supplies	20,000.00	14,900.00	0.00	0.00	0.00	14,900.00
505-4300-531103	Lab Supplies	20,000.00	22,500.00	822.52	21,791.39	22,343.21	156.79
505-4300-531105	Hand Tools	1,500.00	1,500.00	0.00	135.98	135.98	1,364.02
505-4300-531109	Chemicals	150,000.00	150,000.00	8,592.83	161,485.43	184,248.63	-34,248.63
505-4300-531210	Water & Sewer Utility	0.00	0.00	0.00	997.48	997.48	-997.48
505-4300-531220	Natural Gas	1,200.00	1.200.00	97.55	1,155.55	1,155.55	44.45
505-4300-531230	Electricity	415,000.00	415,000.00	33,102.11	335,116.07	335,116.07	79,883.93
505-4300-531250	Oil Expense	1,000.00	7,000.00	0.00	6,365.04	6,365.04	634.96
505-4300-531270	Gasoline Expense	45,000.00	47,900.00	8,171.74	62,342.42	62,342.42	-14,442.42
505-4300-531271	Gasoline Fuel Surcharge	10,000.00	10,000.00	260.00	3,408.39	3,973.39	6,026.61
505-4300-531600	Sm Equip Purchase <\$5,000	5,000.00	5,000.00	0.00	0.00	0.00	5,000.00
505-4300-531700	Other Supplies	1,000.00	1,000.00	0.00	0.00	0.00	1,000.00
505-4300-541200	Site Improvements	0.00	0.00	0.00	35,977.00	35,977.00	-35,977.00
505-4300-542100	Machinery	12,000.00	12,000.00	0.00	42,397.82	42,397.82	-30,397.82
505-4300-542400	Computer Equipment	8,000.00	8,000.00	0.00	0.00	-4,917.00	12,917.00
505-4300-561000	Depreciation	381,200.00	381,200.00	0.00	0.00	0.00	381,200.00
505-4300-562000	Amortization	24,100.00	24,100.00	0.00	0.00	0.00	24,100.00
505-4300-581100	Principal - Bonds	985,000.00	985,000.00	0.00	960,000.00	960,000.00	25,000.00
505-4300-582100	Interest - Bonds	634,754.00	634,754.00	0.00	657,866.77	657,866.77	-23,112.77
Dep	partment: 4300 - Water Quality Control Total:	4,455,718.00	4,705,718.00	193,113.06	3,914,950.06	4,059,297.78	646,420.22
Department: 4320 - St	cormwater						
505-4320-511100	Regular Pay	204,665.00	204,665.00	23,102.84	192,017.24	192,017.24	12,647.76
505-4320-511300	Overtime Pay	6,000.00	6,000.00	172.31	4,987.86	4,987.86	1,012.14
505-4320-512100	Group Insurance	53,872.00	53,872.00	0.00	52,462.50	52,462.50	1,409.50
505-4320-512200	Fica & Medicare	15,657.00	15,657.00	1,749.14	15,347.21	15,347.21	309.79
505-4320-512400	Pmts To Retirement Sys	28,491.00	28,491.00	2,407.87	28,831.50	28,831.50	-340.50
505-4320-512700	Workers Compensation	3,800.00	3,800.00	0.00	0.00	0.00	3,800.00
<u>505-4320-521202</u>	Engineering Fees	50,000.00	50,000.00	3,562.50	36,669.68	36,669.68	13,330.32
<u>505-4320-521302</u>	Drug Testing	0.00	0.00	0.00	50.00	50.00	-50.00
<u>505-4320-521307</u>	Technical Service Mapping	25,000.00	25,000.00	1,416.66	15,583.26	15,583.26	9,416.74
<u>505-4320-521320</u>	Outside Lab Service	15,000.00	15,000.00	0.00	10,919.76	7,168.72	7,831.28
<u>505-4320-522201</u>	Office Equip-Rep & Maint	1,000.00	1,000.00	0.00	0.00	0.00	1,000.00
505-4320-522203	Mach & Equip Rep & Maint	8,000.00	8,000.00	0.00	771.41	771.41	7,228.59
505-4320-522205	Infrastructure Rep & Main	100,000.00	100,000.00	3,000.00	43,844.43	45,056.31	54,943.69
505-4320-522320	Rental-Equipment/Vehicle	2,000.00	2,000.00	0.00	0.00	0.00	2,000.00
<u>505-4320-523301</u>	Advertising Expense	1,500.00	1,500.00	0.00	500.00	500.00	1,000.00
505-4320-523400	Printing & Binding	3,000.00	3,000.00	0.00	2,595.00	2,595.00	405.00
<u>505-4320-523500</u>	Travel	500.00	500.00	0.00	0.00	0.00	500.00
<u>505-4320-523600</u>	Dues & Fees	1,000.00	1,000.00	0.00	0.00	0.00	1,000.00
<u>505-4320-523700</u>	Education & Training	2,000.00	2,000.00	0.00	945.00	945.00	1,055.00
<u>505-4320-523800</u>	Licenses	500.00	500.00	70.00	70.00	70.00	430.00
<u>505-4320-523900</u>	Other	2,000.00	2,000.00	0.00	0.00	0.00	2,000.00
<u>505-4320-531100</u>	General Supplies & Mater	10,000.00	10,000.00	551.63	3,993.91	4,552.85	5,447.15
<u>505-4320-531101</u>	Office Supplies	2,000.00	2,000.00	0.00	737.88	737.88	1,262.12
<u>505-4320-531105</u>	Hand Tools	2,000.00	2,000.00	688.65	688.65	688.65	1,311.35
<u>505-4320-531109</u>	Chemicals	5,000.00	5,000.00	0.00	0.00	0.00	5,000.00
<u>505-4320-531600</u>	Sm Equip Purchase <\$5,000	5,000.00	5,000.00	0.00	0.00	0.00	5,000.00
<u>505-4320-531700</u>	Other Supplies	3,000.00	3,000.00	0.00	440.00	440.00	2,560.00
<u>505-4320-541400</u>	Infrastructure	30,000.00	30,000.00	0.00	0.00	0.00	30,000.00
<u>505-4320-542100</u>	Machinery	45,000.00	45,000.00	9,630.00	9,630.00	9,630.00	35,370.00
<u>505-4320-561000</u>	Depreciation Department: 4320 - Stormwater Total:	76,000.00 701,985.00	76,000.00 701,985.00	0.00 46,351.60	0.00 421,085.29	0.00 419,105.07	76,000.00 282,879.9 3
Denartment: 1220 S	-	101,505.00	701,303.00	40,331.00	421,003.29	413,103.07	202,013.93
Department: 4330 - Se 505-4330-511100	ewer Collections Regular Pay	243,090.00	243,090.00	19,223.15	178,911.31	178,911.31	64,178.69
505-4330-511300	Overtime Pay	20,000.00	20,000.00	2,758.38	23,132.21	23,132.21	-3,132.21
505-4330-512100	Group Insurance	109,742.00	109,742.00	0.00	73,460.00	73,460.00	36,282.00
505-4330-512200	Fica & Medicare	18,597.00	18,597.00	1,622.06	15,256.95	15,256.95	3,340.05
		10,537.00	10,557.00	1,022.00	13,230.33	13,230.33	3,340.03

Income Statement				For	Fiscal: 2022-20	23 Pe	0, Item D. 3
		Original Total Budget	Current Total Budget	MTD Activity	YTD Activity	YTD Activity + Encumbrances	Budget Remaining
505-4330-512400	Retirement	33,136.00	33,136.00	2,859.94	31,384.58	31,384.58	1,751.42
505-4330-521202	Engineering Fees	20,000.00	20.000.00	0.00	2,300.00	2,300.00	17,700.00
505-4330-521302	Drug Testing	0.00	0.00	0.00	200.00	200.00	-200.00
505-4330-521303	Tech Services	7,500.00	7,500.00	315.00	7,485.04	7,485.04	14.96
505-4330-521306	Tech Service Generator	9,000.00	9,000.00	0.00	2,969.00	2,969.00	6,031.00
<u>505-4330-521307</u>	Tech Sev Gis Mapping	20,000.00	20,000.00	0.00	6,966.00	6,966.00	13,034.00
505-4330-522110	Septic Disposal	12,000.00	12,000.00	0.00	0.00	0.00	12,000.00
<u>505-4330-522203</u>	Mach & Equip Rep & Maint	20,000.00	20,000.00	0.00	2,386.24	2,386.24	17,613.76
505-4330-522205	Infrastructure Rep & Maint	120,000.00	120,000.00	7,076.18	75,098.58	75,523.58	44,476.42
<u>505-4330-522320</u>	Rental Equip/ Vehicle	1,000.00	1,000.00	0.00	0.00	0.00	1,000.00
<u>505-4330-523301</u>	Advertising Expense	1,000.00	1,000.00	0.00	0.00	0.00	1,000.00
505-4330-523500	Travel	2,000.00	2,000.00	0.00	0.00	0.00	2,000.00
<u>505-4330-523600</u>	Dues & Fees	1,000.00	1,000.00	0.00	0.00	0.00	1,000.00
<u>505-4330-523700</u>	Education & Training	4,500.00	4,500.00	0.00	5,944.38	5,944.38	-1,444.38
<u>505-4330-523800</u>	Licenses	1,000.00	1,000.00	210.00	352.00	352.00	648.00
505-4330-523900	Other	1,500.00	1,500.00	0.00	675.00	675.00	825.00
505-4330-531100	General Supplies & Materials	10,000.00	10,000.00	1,847.45	7,648.83	7,648.83	2,351.17
505-4330-531101	Office Supplies	1,500.00	1,500.00	0.00	835.14	835.14	664.86
505-4330-531105	Hand Tools	2,500.00	2.500.00	0.00	1,599.90	1,599.90	900.10
505-4330-531109	Chemicals	18,400.00	18,400.00	0.00	7,801.00	7,801.00	10,599.00
505-4330-531220	Natural Gas	500.00	500.00	0.00	0.00	0.00	500.00
505-4330-531600	Sm Equip <\$5,000	5,000.00	5,000.00	0.00	0.00	0.00	5,000.00
505-4330-531700	Other Supplies	1,000.00	1,000.00	0.00	0.00	0.00	1,000.00
505-4330-542100	Machinery	100,000.00	100,000.00	0.00	110,555.85	110,555.85	-10,555.85
	Department: 4330 - Sewer Collections Total:	783,965.00	783,965.00	35,912.16	554,962.01	555,387.01	228,577.99
Department: 4400 - V	Water						
	Water Salaries & Wages - Water	619,616.00	619,616.00	61,329.36	504,545.59	504,545.59	115,070.41
Department: 4400 - 1 505-4400-511100 505-4400-511300		619,616.00 35,000.00	619,616.00 35,000.00	61,329.36 3,779.71	504,545.59 27,691.32	504,545.59 27,691.32	115,070.41 7,308.68
505-4400-511100	Salaries & Wages - Water						
505-4400-511100 505-4400-511300	Salaries & Wages - Water Overtime Pay	35,000.00	35,000.00	3,779.71	27,691.32	27,691.32	7,308.68
505-4400-511100 505-4400-511300 505-4400-512100 505-4400-512200	Salaries & Wages - Water Overtime Pay Group Insurance	35,000.00 258,422.00	35,000.00 258,422.00	3,779.71 0.00	27,691.32 216,076.25	27,691.32 216,076.25	7,308.68 42,345.75
505-4400-511100 505-4400-511300 505-4400-512100	Salaries & Wages - Water Overtime Pay Group Insurance Fica & Medicare	35,000.00 258,422.00 47,401.00	35,000.00 258,422.00 47,401.00	3,779.71 0.00 4,781.97	27,691.32 216,076.25 40,153.88	27,691.32 216,076.25 40,153.88	7,308.68 42,345.75 7,247.12
505-4400-511100 505-4400-511300 505-4400-512100 505-4400-512200 505-4400-512200 505-4400-512400	Salaries & Wages - Water Overtime Pay Group Insurance Fica & Medicare Pmts To Retirement Sys	35,000.00 258,422.00 47,401.00 85,000.00	35,000.00 258,422.00 47,401.00 85,000.00	3,779.71 0.00 4,781.97 7,289.76	27,691.32 216,076.25 40,153.88 87,286.49	27,691.32 216,076.25 40,153.88 87,286.49	7,308.68 42,345.75 7,247.12 -2,286.49
505-4400-511100 505-4400-511300 505-4400-512100 505-4400-512200 505-4400-512200 505-4400-512200 505-4400-512200	Salaries & Wages - Water Overtime Pay Group Insurance Fica & Medicare Pmts To Retirement Sys Workers Compensation	35,000.00 258,422.00 47,401.00 85,000.00 70,000.00	35,000.00 258,422.00 47,401.00 85,000.00 70,000.00	3,779.71 0.00 4,781.97 7,289.76 0.00	27,691.32 216,076.25 40,153.88 87,286.49 58,620.38	27,691.32 216,076.25 40,153.88 87,286.49 58,620.38	7,308.68 42,345.75 7,247.12 -2,286.49 11,379.62
505-4400-511100 505-4400-511300 505-4400-512100 505-4400-512200 505-4400-512200 505-4400-512200 505-4400-512200 505-4400-512200 505-4400-512200	Salaries & Wages - Water Overtime Pay Group Insurance Fica & Medicare Pmts To Retirement Sys Workers Compensation Legal Expenses	35,000.00 258,422.00 47,401.00 85,000.00 70,000.00 5,000.00	35,000.00 258,422.00 47,401.00 85,000.00 70,000.00 5,000.00	3,779.71 0.00 4,781.97 7,289.76 0.00 1,056.00	27,691.32 216,076.25 40,153.88 87,286.49 58,620.38 2,177.00	27,691.32 216,076.25 40,153.88 87,286.49 58,620.38 2,177.00	7,308.68 42,345.75 7,247.12 -2,286.49 11,379.62 2,823.00
505-4400-511100 505-4400-511300 505-4400-512100 505-4400-512200 505-4400-512400 505-4400-512700 505-4400-521201 505-4400-521202	Salaries & Wages - Water Overtime Pay Group Insurance Fica & Medicare Pmts To Retirement Sys Workers Compensation Legal Expenses Engineering Fees	35,000.00 258,422.00 47,401.00 85,000.00 70,000.00 5,000.00 30,000.00	35,000.00 258,422.00 47,401.00 85,000.00 70,000.00 5,000.00 9,900.00	3,779.71 0.00 4,781.97 7,289.76 0.00 1,056.00 0.00	27,691.32 216,076.25 40,153.88 87,286.49 58,620.38 2,177.00 2,547.90	27,691.32 216,076.25 40,153.88 87,286.49 58,620.38 2,177.00 2,547.90	7,308.68 42,345.75 7,247.12 -2,286.49 11,379.62 2,823.00 7,352.10
505-4400-511100 505-4400-511300 505-4400-512100 505-4400-512200 505-4400-512400 505-4400-512400 505-4400-512201 505-4400-521201 505-4400-521202 505-4400-521203	Salaries & Wages - Water Overtime Pay Group Insurance Fica & Medicare Pmts To Retirement Sys Workers Compensation Legal Expenses Engineering Fees Audit Fees	35,000.00 258,422.00 47,401.00 85,000.00 70,000.00 5,000.00 30,000.00 16,000.00	35,000.00 258,422.00 47,401.00 85,000.00 70,000.00 5,000.00 9,900.00 16,000.00	3,779.71 0.00 4,781.97 7,289.76 0.00 1,056.00 0.00 9,477.50	27,691.32 216,076.25 40,153.88 87,286.49 58,620.38 2,177.00 2,547.90 23,477.50	27,691.32 216,076.25 40,153.88 87,286.49 58,620.38 2,177.00 2,547.90 23,477.50	7,308.68 42,345.75 7,247.12 -2,286.49 11,379.62 2,823.00 7,352.10 -7,477.50
505-4400-511100 505-4400-511300 505-4400-512100 505-4400-512200 505-4400-512400 505-4400-512700 505-4400-521201 505-4400-521202 505-4400-521203 505-4400-521203	Salaries & Wages - WaterOvertime PayGroup InsuranceFica & MedicarePmts To Retirement SysWorkers CompensationLegal ExpensesEngineering FeesAudit FeesDrug Testing	35,000.00 258,422.00 47,401.00 85,000.00 70,000.00 5,000.00 30,000.00 16,000.00 0.00	35,000.00 258,422.00 47,401.00 85,000.00 70,000.00 5,000.00 9,900.00 16,000.00 0.00	3,779.71 0.00 4,781.97 7,289.76 0.00 1,056.00 0.00 9,477.50 0.00	27,691.32 216,076.25 40,153.88 87,286.49 58,620.38 2,177.00 2,547.90 23,477.50 250.00	27,691.32 216,076.25 40,153.88 87,286.49 58,620.38 2,177.00 2,547.90 23,477.50 250.00	7,308.68 42,345.75 7,247.12 -2,286.49 11,379.62 2,823.00 7,352.10 -7,477.50 -250.00
505-4400-511100 505-4400-512100 505-4400-512200 505-4400-512400 505-4400-512400 505-4400-512400 505-4400-512201 505-4400-521201 505-4400-521202 505-4400-521203 505-4400-521302 505-4400-521304	Salaries & Wages - WaterOvertime PayGroup InsuranceFica & MedicarePmts To Retirement SysWorkers CompensationLegal ExpensesEngineering FeesAudit FeesDrug TestingTech Service -Utily Prot	35,000.00 258,422.00 47,401.00 85,000.00 70,000.00 5,000.00 30,000.00 16,000.00 0.00 3,500.00	35,000.00 258,422.00 47,401.00 85,000.00 70,000.00 5,000.00 9,900.00 16,000.00 0.00 4,500.00	3,779.71 0.00 4,781.97 7,289.76 0.00 1,056.00 0.00 9,477.50 0.00 0.00	27,691.32 216,076.25 40,153.88 87,286.49 58,620.38 2,177.00 2,547.90 23,477.50 250.00 4,123.89	27,691.32 216,076.25 40,153.88 87,286.49 58,620.38 2,177.00 2,547.90 23,477.50 250.00 4,123.89	7,308.68 42,345.75 7,247.12 -2,286.49 11,379.62 2,823.00 7,352.10 -7,477.50 -250.00 376.11
505-4400-511100 505-4400-512100 505-4400-512200 505-4400-512400 505-4400-512400 505-4400-512400 505-4400-512200 505-4400-521201 505-4400-521202 505-4400-521203 505-4400-521203 505-4400-521302 505-4400-521304 505-4400-521305	Salaries & Wages - WaterOvertime PayGroup InsuranceFica & MedicarePmts To Retirement SysWorkers CompensationLegal ExpensesEngineering FeesAudit FeesDrug TestingTech Service -Utily ProtTechserv -Utility Service	35,000.00 258,422.00 47,401.00 85,000.00 5,000.00 30,000.00 16,000.00 0.00 3,500.00 40,000.00	35,000.00 258,422.00 47,401.00 85,000.00 5,000.00 9,900.00 16,000.00 4,500.00 60,100.00	3,779.71 0.00 4,781.97 7,289.76 0.00 1,056.00 0.00 9,477.50 0.00 0.00 0.00	27,691.32 216,076.25 40,153.88 87,286.49 58,620.38 2,177.00 2,547.90 23,477.50 250.00 4,123.89 49,788.37	27,691.32 216,076.25 40,153.88 87,286.49 58,620.38 2,177.00 2,547.90 23,477.50 250.00 4,123.89 49,788.37	7,308.68 42,345.75 7,247.12 -2,286.49 11,379.62 2,823.00 7,352.10 -7,477.50 -250.00 376.11 10,311.63
505-4400-511100 505-4400-512100 505-4400-512200 505-4400-512400 505-4400-512700 505-4400-521201 505-4400-521201 505-4400-521202 505-4400-521203 505-4400-521302 505-4400-521304 505-4400-521305 505-4400-521307 505-4400-521307	Salaries & Wages - WaterOvertime PayGroup InsuranceFica & MedicarePmts To Retirement SysWorkers CompensationLegal ExpensesEngineering FeesAudit FeesDrug TestingTech Service -Utily ProtTechserv -Utility ServiceTechnical Service	35,000.00 258,422.00 47,401.00 85,000.00 5,000.00 30,000.00 16,000.00 0.00 3,500.00 40,000.00 35,000.00	35,000.00 258,422.00 47,401.00 85,000.00 5,000.00 9,900.00 16,000.00 4,500.00 60,100.00 35,000.00	3,779.71 0.00 4,781.97 7,289.76 0.00 1,056.00 0.00 9,477.50 0.00 0.00 0.00 4,320.00	27,691.32 216,076.25 40,153.88 87,286.49 58,620.38 2,177.00 2,547.90 23,477.50 250.00 4,123.89 49,788.37 33,095.80	27,691.32 216,076.25 40,153.88 87,286.49 58,620.38 2,177.00 2,547.90 23,477.50 250.00 4,123.89 49,788.37 53,095.80	7,308.68 42,345.75 7,247.12 -2,286.49 11,379.62 2,823.00 7,352.10 -7,477.50 -250.00 376.11 10,311.63 -18,095.80
505-4400-511100 505-4400-512100 505-4400-512200 505-4400-512400 505-4400-512400 505-4400-512700 505-4400-521201 505-4400-521202 505-4400-521203 505-4400-521203 505-4400-521302 505-4400-521304 505-4400-521305 505-4400-521307	Salaries & Wages - WaterOvertime PayGroup InsuranceFica & MedicarePmts To Retirement SysWorkers CompensationLegal ExpensesEngineering FeesAudit FeesDrug TestingTech Service -Utily ProtTechserv -Utility ServiceTechnical ServiceOutside Lab Service	35,000.00 258,422.00 47,401.00 85,000.00 5,000.00 30,000.00 16,000.00 3,500.00 40,000.00 35,000.00 1,800.00	35,000.00 258,422.00 47,401.00 85,000.00 5,000.00 9,900.00 16,000.00 4,500.00 60,100.00 35,000.00 2,600.00	3,779.71 0.00 4,781.97 7,289.76 0.00 1,056.00 9,477.50 0.00 0.00 0.00 4,320.00 359.56	27,691.32 216,076.25 40,153.88 87,286.49 58,620.38 2,177.00 2,547.90 23,477.50 250.00 4,123.89 49,788.37 33,095.80 2,821.80	27,691.32 216,076.25 40,153.88 87,286.49 58,620.38 2,177.00 2,547.90 23,477.50 250.00 4,123.89 49,788.37 53,095.80 2,311.80	7,308.68 42,345.75 7,247.12 -2,286.49 11,379.62 2,823.00 7,352.10 -7,477.50 -250.00 376.11 10,311.63 -18,095.80 288.20
505-4400-511100 505-4400-512100 505-4400-512200 505-4400-512400 505-4400-512400 505-4400-521201 505-4400-521201 505-4400-521202 505-4400-521203 505-4400-521304 505-4400-521304 505-4400-521305 505-4400-521307 505-4400-521307 505-4400-521300	Salaries & Wages - WaterOvertime PayGroup InsuranceFica & MedicarePmts To Retirement SysWorkers CompensationLegal ExpensesEngineering FeesAudit FeesDrug TestingTech Service -Utily ProtTechserv -Utility ServiceTechnical ServiceOutside Lab ServiceOffice Equip-Rep & Maint	35,000.00 258,422.00 47,401.00 85,000.00 70,000.00 30,000.00 16,000.00 3,500.00 40,000.00 35,000.00 1,800.00 1,800.00	35,000.00 258,422.00 47,401.00 85,000.00 70,000.00 9,900.00 16,000.00 4,500.00 60,100.00 35,000.00 2,600.00 1,000.00	3,779.71 0.00 4,781.97 7,289.76 0.00 1,056.00 9,477.50 0.00 0.00 0.00 4,320.00 359.56 0.00	27,691.32 216,076.25 40,153.88 87,286.49 58,620.38 2,177.00 2,547.90 23,477.50 250.00 4,123.89 49,788.37 33,095.80 2,821.80 0.00	27,691.32 216,076.25 40,153.88 87,286.49 58,620.38 2,177.00 2,547.90 23,477.50 250.00 4,123.89 49,788.37 53,095.80 2,311.80 0.00	7,308.68 42,345.75 7,247.12 -2,286.49 11,379.62 2,823.00 7,352.10 -7,477.50 -250.00 376.11 10,311.63 -18,095.80 288.20 1,000.00
505-4400-511100 505-4400-512100 505-4400-512200 505-4400-512400 505-4400-512700 505-4400-521201 505-4400-521202 505-4400-521202 505-4400-521302 505-4400-521304 505-4400-521304 505-4400-521305 505-4400-521307 505-4400-521307 505-4400-521302 505-4400-521307 505-4400-521307 505-4400-52201 505-4400-522201 505-4400-522202 505-4400-522203	Salaries & Wages - WaterOvertime PayGroup InsuranceFica & MedicarePmts To Retirement SysWorkers CompensationLegal ExpensesEngineering FeesAudit FeesDrug TestingTech Service -Utily ProtTechserv -Utility ServiceTechnical ServiceOutside Lab ServiceOffice Equip-Rep & MaintAuto & Truck Rep & Maint	35,000.00 258,422.00 47,401.00 85,000.00 5,000.00 30,000.00 16,000.00 3,500.00 40,000.00 35,000.00 1,800.00 1,800.00 0.00	35,000.00 258,422.00 47,401.00 85,000.00 5,000.00 9,900.00 16,000.00 4,500.00 60,100.00 35,000.00 2,600.00 1,000.00	3,779.71 0.00 4,781.97 7,289.76 0.00 1,056.00 9,477.50 0.00 0.00 0.00 4,320.00 359.56 0.00 0.00	27,691.32 216,076.25 40,153.88 87,286.49 58,620.38 2,177.00 2,547.90 23,477.50 250.00 4,123.89 49,788.37 33,095.80 2,821.80 0.00 116.00	27,691.32 216,076.25 40,153.88 87,286.49 58,620.38 2,177.00 2,547.90 23,477.50 250.00 4,123.89 49,788.37 53,095.80 2,311.80 0.00 116.00	7,308.68 42,345.75 7,247.12 -2,286.49 11,379.62 2,823.00 7,352.10 -7,477.50 -250.00 376.11 10,311.63 -18,095.80 288.20 1,000.00 -116.00
505-4400-511100 505-4400-512100 505-4400-512200 505-4400-512400 505-4400-512400 505-4400-521201 505-4400-521201 505-4400-521202 505-4400-521203 505-4400-521304 505-4400-521304 505-4400-521305 505-4400-521307 505-4400-521307 505-4400-521307 505-4400-521302 505-4400-521307 505-4400-521302 505-4400-521307 505-4400-52201 505-4400-52202 505-4400-52202	Salaries & Wages - WaterOvertime PayGroup InsuranceFica & MedicarePmts To Retirement SysWorkers CompensationLegal ExpensesEngineering FeesAudit FeesDrug TestingTech Service -Utily ProtTechserv -Utility ServiceTechnical ServiceOutside Lab ServiceOffice Equip-Rep & MaintAuto & Truck Rep & MaintMach & Equip Rep & Maint	35,000.00 258,422.00 47,401.00 85,000.00 70,000.00 30,000.00 16,000.00 3,500.00 3,500.00 40,000.00 35,000.00 1,800.00 1,800.00 0.00 15,000.00	35,000.00 258,422.00 47,401.00 85,000.00 70,000.00 9,900.00 16,000.00 4,500.00 60,100.00 35,000.00 2,600.00 1,000.00 0.00 15,000.00	3,779.71 0.00 4,781.97 7,289.76 0.00 1,056.00 9,477.50 0.00 0.00 0.00 4,320.00 359.56 0.00 0.00 17,498.24	27,691.32 216,076.25 40,153.88 87,286.49 58,620.38 2,177.00 2,547.90 23,477.50 250.00 4,123.89 49,788.37 33,095.80 2,821.80 0.00 116.00 28,511.99	27,691.32 216,076.25 40,153.88 87,286.49 58,620.38 2,177.00 2,547.90 23,477.50 250.00 4,123.89 49,788.37 53,095.80 2,311.80 0.00 116.00 28,511.99	7,308.68 42,345.75 7,247.12 -2,286.49 11,379.62 2,823.00 7,352.10 -7,477.50 -250.00 376.11 10,311.63 -18,095.80 288.20 1,000.00 -116.00 -13,511.99
505-4400-511100 505-4400-512100 505-4400-512200 505-4400-512400 505-4400-512400 505-4400-521201 505-4400-521202 505-4400-521203 505-4400-521304 505-4400-521304 505-4400-521304 505-4400-521305 505-4400-521307 505-4400-521307 505-4400-521302 505-4400-521302 505-4400-521302 505-4400-521302 505-4400-521302 505-4400-521302 505-4400-521303 505-4400-521304 505-4400-521305 505-4400-52201 505-4400-52202 505-4400-52203 505-4400-52203 505-4400-52205	Salaries & Wages - WaterOvertime PayGroup InsuranceFica & MedicarePmts To Retirement SysWorkers CompensationLegal ExpensesEngineering FeesAudit FeesDrug TestingTech Service -Utily ProtTechserv -Utility ServiceTechnical ServiceOutside Lab ServiceOffice Equip-Rep & MaintAuto & Truck Rep & MaintMach & Equip Rep & MaintInfrastructure Rep & Maint	35,000.00 258,422.00 47,401.00 85,000.00 5,000.00 30,000.00 16,000.00 3,500.00 40,000.00 35,000.00 1,800.00 1,800.00 1,000.00 15,000.00	35,000.00 258,422.00 47,401.00 85,000.00 5,000.00 9,900.00 16,000.00 4,500.00 60,100.00 35,000.00 2,600.00 1,000.00 15,000.00	3,779.71 0.00 4,781.97 7,289.76 0.00 1,056.00 9,477.50 0.00 0.00 4,320.00 4,320.00 359.56 0.00 0.00 17,498.24 7,119.50	27,691.32 216,076.25 40,153.88 87,286.49 58,620.38 2,177.00 2,547.90 23,477.50 250.00 4,123.89 49,788.37 33,095.80 2,821.80 0.00 116.00 28,511.99 190,160.87	27,691.32 216,076.25 40,153.88 87,286.49 58,620.38 2,177.00 2,547.90 23,477.50 250.00 4,123.89 49,788.37 53,095.80 2,311.80 0.00 116.00 28,511.99 199,803.52	7,308.68 42,345.75 7,247.12 -2,286.49 11,379.62 2,823.00 7,352.10 -7,477.50 -250.00 376.11 10,311.63 -18,095.80 288.20 1,000.00 -116.00 -13,511.99 -39,803.52
505-4400-511100 505-4400-512100 505-4400-512200 505-4400-512400 505-4400-521201 505-4400-521202 505-4400-521203 505-4400-521203 505-4400-521203 505-4400-521302 505-4400-521302 505-4400-521302 505-4400-521302 505-4400-521302 505-4400-521302 505-4400-521302 505-4400-521302 505-4400-521302 505-4400-521302 505-4400-521302 505-4400-521302 505-4400-521302 505-4400-52203 505-4400-52203 505-4400-522203 505-4400-522203 505-4400-522203 505-4400-522203 505-4400-522203 505-4400-522203 505-4400-522203 505-4400-522203 505-4400-522203 505-4400-522203 505-4400-522203 505-4400-522203 505-4400-523201	Salaries & Wages - WaterOvertime PayGroup InsuranceFica & MedicarePmts To Retirement SysWorkers CompensationLegal ExpensesEngineering FeesAudit FeesDrug TestingTech Service -Utily ProtTechserv -Utility ServiceTechnical ServiceOutside Lab ServiceOffice Equip-Rep & MaintAuto & Truck Rep & MaintMach & Equip Rep & MaintInfrastructure Rep & MainRental-Equipment/Vehicle	35,000.00 258,422.00 47,401.00 85,000.00 5,000.00 30,000.00 16,000.00 3,500.00 40,000.00 3,500.00 1,800.00 1,800.00 1,000.00 15,000.00 1,000.00	35,000.00 258,422.00 47,401.00 85,000.00 5,000.00 9,900.00 16,000.00 4,500.00 60,100.00 35,000.00 1,000.00 1,000.00 15,000.00 160,000.00	3,779.71 0.00 4,781.97 7,289.76 0.00 1,056.00 9,477.50 0.00 0.00 4,320.00 359.56 0.00 0.00 17,498.24 7,119.50 0.00	27,691.32 216,076.25 40,153.88 87,286.49 58,620.38 2,177.00 23,477.50 23,477.50 250.00 4,123.89 49,788.37 33,095.80 2,821.80 0.00 116.00 28,511.99 190,160.87 0.00	27,691.32 216,076.25 40,153.88 87,286.49 58,620.38 2,177.00 2,547.90 23,477.50 250.00 4,123.89 49,788.37 53,095.80 2,311.80 0.00 116.00 28,511.99 199,803.52 0.00	7,308.68 42,345.75 7,247.12 -2,286.49 11,379.62 2,823.00 7,352.10 -7,477.50 -250.00 376.11 10,311.63 -18,095.80 288.20 1,000.00 -116.00 -13,511.99 -39,803.52 1,000.00
505-4400-511100 505-4400-512100 505-4400-512200 505-4400-512400 505-4400-521201 505-4400-521202 505-4400-521203 505-4400-521203 505-4400-521203 505-4400-521302 505-4400-521302 505-4400-521302 505-4400-521302 505-4400-521302 505-4400-521302 505-4400-521302 505-4400-521302 505-4400-521302 505-4400-521302 505-4400-521302 505-4400-521302 505-4400-521302 505-4400-52202 505-4400-52203 505-4400-522203 505-4400-522203 505-4400-522203 505-4400-522203 505-4400-522203 505-4400-523201 505-4400-523201 505-4400-523201 505-4400-523301	Salaries & Wages - WaterOvertime PayGroup InsuranceFica & MedicarePmts To Retirement SysWorkers CompensationLegal ExpensesEngineering FeesAudit FeesDrug TestingTech Service -Utily ProtTechserv -Utility ServiceTechnical ServiceOutside Lab ServiceOffice Equip-Rep & MaintAuto & Truck Rep & MaintMach & Equip Rep & MaintInfrastructure Rep & MainRental-Equipment/VehiclePostage	35,000.00 258,422.00 47,401.00 85,000.00 5,000.00 30,000.00 16,000.00 3,500.00 40,000.00 3,500.00 1,800.00 1,800.00 1,000.00 15,000.00 1,000.00 34,000.00	35,000.00 258,422.00 47,401.00 85,000.00 5,000.00 9,900.00 16,000 0,00 4,500.00 60,100.00 35,000.00 1,000.00 1,000.00 15,000.00 160,000.00 34,000.00	3,779.71 0.00 4,781.97 7,289.76 0.00 1,056.00 9,477.50 0.00 0.00 4,320.00 4,320.00 359.56 0.00 0.00 17,498.24 7,119.50 0.00 3,058.23	27,691.32 216,076.25 40,153.88 87,286.49 58,620.38 2,177.00 2,547.90 23,477.50 250.00 4,123.89 49,788.37 33,095.80 2,821.80 0.00 116.00 28,511.99 190,160.87 0.00	27,691.32 216,076.25 40,153.88 87,286.49 58,620.38 2,177.00 2,547.90 23,477.50 250.00 4,123.89 49,788.37 53,095.80 2,311.80 0.00 116.00 28,511.99 199,803.52 0.00 32,355.56	7,308.68 42,345.75 7,247.12 -2,286.49 11,379.62 2,823.00 7,352.10 -7,477.50 -250.00 376.11 10,311.63 -18,095.80 288.20 1,000.00 -116.00 -13,511.99 -39,803.52 1,000.00 1,644.44
505-4400-511100 505-4400-512100 505-4400-512200 505-4400-512400 505-4400-521201 505-4400-521202 505-4400-521203 505-4400-521203 505-4400-521203 505-4400-521302 505-4400-521302 505-4400-521302 505-4400-521304 505-4400-521307 505-4400-521307 505-4400-521302 505-4400-521302 505-4400-521302 505-4400-521302 505-4400-521302 505-4400-521302 505-4400-521302 505-4400-521302 505-4400-52203 505-4400-52203 505-4400-522203 505-4400-523201 505-4400-523201 505-4400-523201 505-4400-523301 505-4400-523400	Salaries & Wages - WaterOvertime PayGroup InsuranceFica & MedicarePmts To Retirement SysWorkers CompensationLegal ExpensesEngineering FeesAudit FeesDrug TestingTech Service -Utily ProtTechserv -Utility ServiceTechnical ServiceOutside Lab ServiceOffice Equip-Rep & MaintAuto & Truck Rep & MaintMach & Equip Rep & MaintInfrastructure Rep & MaintRental-Equipment/VehiclePostageAdvertising Expense	35,000.00 258,422.00 47,401.00 85,000.00 5,000.00 30,000.00 16,000.00 3,500.00 40,000.00 3,500.00 1,800.00 1,800.00 1,000.00 15,000.00 160,000.00 34,000.00	35,000.00 258,422.00 47,401.00 85,000.00 5,000.00 9,900.00 16,000.00 4,500.00 60,100.00 35,000.00 1,000.00 1,000.00 15,000.00 160,000.00 34,000.00	3,779.71 0.00 4,781.97 7,289.76 0.00 1,056.00 9,477.50 0.00 0.00 4,320.00 4,320.00 359.56 0.00 0.00 17,498.24 7,119.50 0.00 3,058.23 0.00	27,691.32 216,076.25 40,153.88 87,286.49 58,620.38 2,177.00 2,547.90 23,477.50 250.00 4,123.89 49,788.37 33,095.80 2,821.80 0.00 116.00 28,511.99 190,160.87 0.00	27,691.32 216,076.25 40,153.88 87,286.49 58,620.38 2,177.00 2,547.90 23,477.50 250.00 4,123.89 49,788.37 53,095.80 2,311.80 0.00 116.00 28,511.99 199,803.52 0.00 32,355.56 0.00	7,308.68 42,345.75 7,247.12 -2,286.49 11,379.62 2,823.00 7,352.10 -7,477.50 -250.00 376.11 10,311.63 -18,095.80 288.20 1,000.00 -116.00 -13,511.99 -39,803.52 1,000.00 1,644.44 100.00
505-4400-511100 505-4400-512100 505-4400-512200 505-4400-512400 505-4400-521201 505-4400-521202 505-4400-521203 505-4400-521203 505-4400-521302 505-4400-521302 505-4400-521302 505-4400-521304 505-4400-521307 505-4400-521307 505-4400-521307 505-4400-521302 505-4400-521302 505-4400-521302 505-4400-521302 505-4400-52201 505-4400-522203 505-4400-522203 505-4400-522203 505-4400-522203 505-4400-522203 505-4400-523201 505-4400-523201 505-4400-523201 505-4400-523301 505-4400-523400 505-4400-523500	Salaries & Wages - WaterOvertime PayGroup InsuranceFica & MedicarePmts To Retirement SysWorkers CompensationLegal ExpensesEngineering FeesAudit FeesDrug TestingTech Service -Utily ProtTechserv -Utility ServiceTechnical ServiceOffice Equip-Rep & MaintAuto & Truck Rep & MaintMach & Equip Rep & MaintInfrastructure Rep & MaintInfrastructure Rep & MaintRental-Equipment/VehiclePostageAdvertising ExpensePrinting & Binding	35,000.00 258,422.00 47,401.00 85,000.00 5,000.00 16,000.00 3,500.00 40,000.00 3,500.00 1,800.00 1,800.00 1,000.00 15,000.00 160,000.00 34,000.00 100.00	35,000.00 258,422.00 47,401.00 85,000.00 70,000.00 9,900.00 16,000 4,500.00 4,500.00 60,100.00 35,000.00 1,000.00 15,000.00 160,000.00 160,000.00 34,000.00 14,200.00	3,779.71 0.00 4,781.97 7,289.76 0.00 1,056.00 9,477.50 0.00 0.00 4,320.00 4,320.00 359.56 0.00 0.00 17,498.24 7,119.50 0.00 3,058.23 0.00	27,691.32 216,076.25 40,153.88 87,286.49 58,620.38 2,177.00 2,547.90 23,477.50 250.00 4,123.89 49,788.37 33,095.80 2,821.80 0.00 116.00 28,511.99 190,160.87 0.00 32,355.56 0.00 11,685.70	27,691.32 216,076.25 40,153.88 87,286.49 58,620.38 2,177.00 2,547.90 23,477.50 250.00 4,123.89 49,788.37 53,095.80 2,311.80 0.00 116.00 28,511.99 199,803.52 0.00 32,355.56 0.00 11,360.70	7,308.68 42,345.75 7,247.12 -2,286.49 11,379.62 2,823.00 7,352.10 -7,477.50 -250.00 376.11 10,311.63 -18,095.80 288.20 1,000.00 -116.00 -13,511.99 -39,803.52 1,000.00 1,644.44 100.00 2,839.30
505-4400-511100 505-4400-512100 505-4400-512200 505-4400-512400 505-4400-512400 505-4400-521201 505-4400-521202 505-4400-521203 505-4400-521203 505-4400-521304 505-4400-521304 505-4400-521307 505-4400-521307 505-4400-521307 505-4400-521307 505-4400-521307 505-4400-521307 505-4400-521307 505-4400-521307 505-4400-521307 505-4400-521307 505-4400-521307 505-4400-521307 505-4400-52200 505-4400-52203 505-4400-52203 505-4400-523201 505-4400-523301 505-4400-523400 505-4400-523500 505-4400-523500	Salaries & Wages - WaterOvertime PayGroup InsuranceFica & MedicarePmts To Retirement SysWorkers CompensationLegal ExpensesEngineering FeesAudit FeesDrug TestingTech Service -Utily ProtTechserv -Utility ServiceTechnical ServiceOutside Lab ServiceOffice Equip-Rep & MaintMach & Equip Rep & MaintInfrastructure Rep & MaintInfrastructure Rep & MaintRental-Equipment/VehiclePostageAdvertising ExpensePrinting & BindingTravel	35,000.00 258,422.00 47,401.00 85,000.00 5,000.00 30,000.00 16,000.00 3,500.00 40,000.00 3,500.00 1,800.00 1,800.00 1,000.00 15,000.00 1,000.00 34,000.00 15,000.00 1,00.00 1,000.	35,000.00 258,422.00 47,401.00 85,000.00 70,000.00 5,000.00 9,900.00 16,000 4,500.00 4,500.00 60,100.00 35,000.00 1,000.00 15,000.00 160,000.00 160,000.00 34,000.00 14,200.00 721.00	3,779.71 0.00 4,781.97 7,289.76 0.00 1,056.00 9,477.50 0.00 0.00 4,320.00 4,320.00 4,320.00 359.56 0.00 0.00 17,498.24 7,119.50 0.00 3,058.23 0.00	27,691.32 216,076.25 40,153.88 87,286.49 58,620.38 2,177.00 2,547.90 23,477.50 250.00 4,123.89 49,788.37 33,095.80 2,821.80 0.00 116.00 28,511.99 190,160.87 0.00 32,355.56 0.00 11,685.70 0.00	27,691.32 216,076.25 40,153.88 87,286.49 58,620.38 2,177.00 2,547.90 23,477.50 250.00 4,123.89 49,788.37 53,095.80 2,311.80 0.00 116.00 28,511.99 199,803.52 0.00 32,355.56 0.00 11,360.70 0.00	7,308.68 42,345.75 7,247.12 -2,286.49 11,379.62 2,823.00 7,352.10 -7,477.50 -250.00 376.11 10,311.63 -18,095.80 288.20 1,000.00 -116.00 -13,511.99 -39,803.52 1,000.00 1,644.44 100.00 2,839.30 721.00
505-4400-511100 505-4400-512100 505-4400-512200 505-4400-512400 505-4400-521201 505-4400-521202 505-4400-521203 505-4400-521203 505-4400-521203 505-4400-521304 505-4400-521304 505-4400-521305 505-4400-521304 505-4400-521305 505-4400-521307 505-4400-521307 505-4400-521307 505-4400-521307 505-4400-521307 505-4400-521307 505-4400-521307 505-4400-521307 505-4400-521301 505-4400-52202 505-4400-522301 505-4400-523201 505-4400-523301 505-4400-523301 505-4400-523500 505-4400-523600 505-4400-523700	Salaries & Wages - WaterOvertime PayGroup InsuranceFica & MedicarePmts To Retirement SysWorkers CompensationLegal ExpensesEngineering FeesAudit FeesDrug TestingTech Service -Utily ProtTechserv -Utility ServiceTechnical ServiceOutside Lab ServiceOffice Equip-Rep & MaintMach & Equip Rep & MaintInfrastructure Rep & MaintInfrastructure Rep & MaintRental-Equipment/VehiclePostageAdvertising ExpensePrinting & BindingTravelDues & Fees	35,000.00 258,422.00 47,401.00 85,000.00 5,000.00 30,000.00 16,000.00 3,500.00 40,000.00 35,000.00 1,800.00 1,000.00 15,000.00 160,000.00 160,000.00 160,000.00 15,000.00 15,000.00 15,000.00	35,000.00 258,422.00 47,401.00 85,000.00 70,000.00 5,000.00 9,900.00 16,000.00 4,500.00 60,100.00 35,000.00 1,000.00 15,000.00 160,000.00 160,000.00 1,000.00 14,200.00 14,200.00 721.00	3,779.71 0.00 4,781.97 7,289.76 0.00 1,056.00 9,477.50 0.00 0,4,77.50 0.00 4,320.00 4,320.00 4,320.00 359.56 0.00 0,000 17,498.24 7,119.50 0.00 3,058.23 0.00 930.32 0.00	27,691.32 216,076.25 40,153.88 87,286.49 58,620.38 2,177.00 2,547.90 23,477.50 250.00 4,123.89 49,788.37 33,095.80 2,821.80 0.00 116.00 28,511.99 190,160.87 0.00 32,355.56 0.000 11,685.70 0.00	27,691.32 216,076.25 40,153.88 87,286.49 58,620.38 2,177.00 2,547.90 23,477.50 250.00 4,123.89 49,788.37 53,095.80 2,311.80 0.00 116.00 28,511.99 199,803.52 0.00 32,355.56 0.00 11,360.70 0.00 1,264.00	7,308.68 42,345.75 7,247.12 -2,286.49 11,379.62 2,823.00 7,352.10 -7,477.50 -250.00 376.11 10,311.63 -18,095.80 288.20 1,000.00 -116.00 -13,511.99 -39,803.52 1,000.00 1,644.44 100.00 2,839.30 721.00 3,236.00
505-4400-511100 505-4400-512100 505-4400-512200 505-4400-512200 505-4400-512400 505-4400-512400 505-4400-521201 505-4400-521202 505-4400-521203 505-4400-521302 505-4400-521302 505-4400-521304 505-4400-521305 505-4400-521307 505-4400-521307 505-4400-521307 505-4400-52202 505-4400-522203 505-4400-522203 505-4400-522301 505-4400-523201 505-4400-523201 505-4400-523201 505-4400-523201 505-4400-523201 505-4400-523201 505-4400-523201 505-4400-523201 505-4400-523201 505-4400-523201 505-4400-523201 505-4400-523201 505-4400-523201 505-4400-523200 505-4400-523700 505-4400-523700 505-4400-523800	Salaries & Wages - WaterOvertime PayGroup InsuranceFica & MedicarePmts To Retirement SysWorkers CompensationLegal ExpensesEngineering FeesAudit FeesDrug TestingTech Service -Utily ProtTechserv -Utility ServiceTechnical ServiceOffice Equip-Rep & MaintMach & Equip Rep & MaintInfrastructure Rep & MaintInfrastructure Rep & MaintRental-Equipment/VehiclePostageAdvertising ExpensePrinting & BindingTravelDues & FeesEducation & Training	35,000.00 258,422.00 47,401.00 85,000.00 5,000.00 30,000.00 16,000.00 3,500.00 40,000.00 35,000.00 1,800.00 1,800.00 1,000.00 15,000.00 160,000.00 15,000.00 15,000.00 1,721.00 4,500.00	35,000.00 258,422.00 47,401.00 85,000.00 70,000.00 9,900.00 16,000.00 4,500.00 60,100.00 35,000.00 2,600.00 1,000.00 15,000.00 15,000.00 15,000.00 160,000.00 14,200.00 14,200.00 721.00	3,779.71 0.00 4,781.97 7,289.76 0.00 1,056.00 9,477.50 0.00 0,00 4,320.00 4,320.00 359.56 0.00 17,498.24 7,119.50 0.00 3,058.23 0.00 930.32 0.00 500.00	27,691.32 216,076.25 40,153.88 87,286.49 58,620.38 2,177.00 2,547.90 23,477.50 250.00 4,123.89 49,788.37 33,095.80 2,821.80 0.00 116.00 28,511.99 190,160.87 0.00 32,355.56 0.000 11,685.70 0.00 1,264.00 5,795.00	27,691.32 216,076.25 40,153.88 87,286.49 58,620.38 2,177.00 2,547.90 23,477.50 250.00 4,123.89 49,788.37 53,095.80 2,311.80 0.00 116.00 28,511.99 199,803.52 0.00 32,355.56 0.00 11,360.70 0.00 1,264.00 5,795.00	7,308.68 42,345.75 7,247.12 -2,286.49 11,379.62 2,823.00 7,352.10 -7,477.50 -250.00 376.11 10,311.63 -18,095.80 288.20 1,000.00 -116.00 -13,511.99 -39,803.52 1,000.00 1,644.44 100.00 2,839.30 721.00 3,236.00 1,205.00
505-4400-511100 505-4400-512100 505-4400-512200 505-4400-512400 505-4400-512700 505-4400-521201 505-4400-521202 505-4400-521203 505-4400-521203 505-4400-521302 505-4400-521304 505-4400-521304 505-4400-521307 505-4400-521307 505-4400-521307 505-4400-521307 505-4400-521307 505-4400-521307 505-4400-521307 505-4400-521307 505-4400-521307 505-4400-521307 505-4400-521301 505-4400-52202 505-4400-523201 505-4400-523201 505-4400-523301 505-4400-523301 505-4400-523600 505-4400-523700 505-4400-523800 505-4400-523800 505-4400-523800 505-4400-523800	Salaries & Wages - WaterOvertime PayGroup InsuranceFica & MedicarePmts To Retirement SysWorkers CompensationLegal ExpensesEngineering FeesAudit FeesDrug TestingTech Service -Utily ProtTechserv -Utility ServiceTechnical ServiceOffice Equip-Rep & MaintMach & Equip Rep & MaintInfrastructure Rep & MaintInfrastructure Rep & MaintRental-Equipment/VehiclePostageAdvertising ExpensePrinting & BindingTravelDues & FeesEducation & TrainingLicenses	35,000.00 258,422.00 47,401.00 85,000.00 5,000.00 30,000.00 16,000.00 3,500.00 40,000.00 35,000.00 1,800.00 1,800.00 1,000.00 15,000.00 15,000.00 15,000.00 1,721.00 4,500.00 7,000.00	35,000.00 258,422.00 47,401.00 85,000.00 5,000.00 9,900.00 16,000.00 4,500.00 60,100.00 35,000.00 2,600.00 1,000.00 15,000.00 15,000.00 15,000.00 160,000.00 14,200.00 14,200.00 721.00 4,500.00 7,000.00	3,779.71 0.00 4,781.97 7,289.76 0.00 1,056.00 9,477.50 0.00 0,4,77.50 0.00 4,320.00 4,320.00 359.56 0.00 17,498.24 7,119.50 0.00 3,058.23 0.00 3,058.23 0.00 930.32 0.00 500.00	27,691.32 216,076.25 40,153.88 87,286.49 58,620.38 2,177.00 2,547.90 23,477.50 250.00 4,123.89 49,788.37 33,095.80 2,821.80 0.00 116.00 28,511.99 190,160.87 0.00 32,355.56 0.000 11,685.70 0.00 1,264.00 5,795.00	27,691.32 216,076.25 40,153.88 87,286.49 58,620.38 2,177.00 2,547.90 23,477.50 250.00 4,123.89 49,788.37 53,095.80 2,311.80 0.00 116.00 28,511.99 199,803.52 0.00 32,355.56 0.00 11,360.70 0.00 1,264.00 5,795.00 620.00	7,308.68 42,345.75 7,247.12 -2,286.49 11,379.62 2,823.00 7,352.10 -7,477.50 -250.00 376.11 10,311.63 -18,095.80 288.20 1,000.00 -116.00 -13,511.99 -39,803.52 1,000.00 1,644.44 100.00 2,839.30 721.00 3,236.00 1,205.00 380.00
505-4400-511100 505-4400-512100 505-4400-512200 505-4400-512400 505-4400-521201 505-4400-521202 505-4400-521203 505-4400-521203 505-4400-521203 505-4400-521302 505-4400-521304 505-4400-521304 505-4400-521307 505-4400-521307 505-4400-521307 505-4400-521302 505-4400-521302 505-4400-521302 505-4400-521302 505-4400-521302 505-4400-521302 505-4400-521302 505-4400-52203 505-4400-523201 505-4400-523201 505-4400-523201 505-4400-523201 505-4400-523301 505-4400-523301 505-4400-523600 505-4400-523700 505-4400-523800 505-4400-523800 505-4400-523800 505-4400-523800	Salaries & Wages - WaterOvertime PayGroup InsuranceFica & MedicarePmts To Retirement SysWorkers CompensationLegal ExpensesEngineering FeesAudit FeesDrug TestingTech Service -Utily ProtTechserv -Utility ServiceTechnical ServiceOffice Equip-Rep & MaintMach & Equip Rep & MaintInfrastructure Rep & MaintInfrastructure Rep & MaintRental-Equipment/VehiclePostageAdvertising ExpensePrinting & BindingTravelDues & FeesEducation & TrainingLicensesOther	35,000.00 258,422.00 47,401.00 85,000.00 5,000.00 30,000.00 16,000.00 3,500.00 40,000.00 35,000.00 1,800.00 1,800.00 1,000.00 15,000.00 15,000.00 15,000.00 15,000.00 15,000.00 1,721.00 4,500.00 7,000.00 1,000.00	35,000.00 258,422.00 47,401.00 85,000.00 5,000.00 9,900.00 16,000.00 4,500.00 60,100.00 35,000.00 2,600.00 1,000.00 15,000.00 15,000.00 15,000.00 160,000.00 14,200.00 14,200.00 721.00 4,500.00 7,000.00 1,000.00	3,779.71 0.00 4,781.97 7,289.76 0.00 1,056.00 9,477.50 0.00 0.00 4,320.00 4,320.00 359.56 0.00 359.56 0.00 17,498.24 7,119.50 0.00 3,058.23 0.00 930.32 0.00 930.32 0.00 500.00	27,691.32 216,076.25 40,153.88 87,286.49 58,620.38 2,177.00 2,547.90 23,477.50 250.00 4,123.89 49,788.37 33,095.80 2,821.80 0.00 116.00 28,511.99 190,160.87 0.00 32,355.56 0.000 11,685.70 0.00 11,264.00 5,795.00 620.00	27,691.32 216,076.25 40,153.88 87,286.49 58,620.38 2,177.00 2,547.90 23,477.50 250.00 4,123.89 49,788.37 53,095.80 2,311.80 0.00 116.00 28,511.99 199,803.52 0.00 32,355.56 0.00 11,360.70 0.00 1,264.00 5,795.00 620.00 150.19	7,308.68 42,345.75 7,247.12 -2,286.49 11,379.62 2,823.00 7,352.10 -7,477.50 -250.00 376.11 10,311.63 -18,095.80 288.20 1,000.00 -116.00 -13,511.99 -39,803.52 1,000.00 1,644.44 100.00 2,839.30 721.00 3,236.00 1,205.00 380.00 849.81
505-4400-511100 505-4400-512100 505-4400-512200 505-4400-512200 505-4400-512400 505-4400-512400 505-4400-512400 505-4400-521201 505-4400-521202 505-4400-521302 505-4400-521302 505-4400-521304 505-4400-521307 505-4400-521307 505-4400-521307 505-4400-521307 505-4400-52201 505-4400-522203 505-4400-522203 505-4400-522301 505-4400-523201 505-4400-523301 505-4400-523301 505-4400-523301 505-4400-523301 505-4400-523301 505-4400-523301 505-4400-523301 505-4400-523301 505-4400-523301 505-4400-523301 505-4400-523301 505-4400-523300 505-4400-523700 505-4400-523900 505-4400-523900 505-4400-523300 505-4400-523900 505-4400-523300	Salaries & Wages - WaterOvertime PayGroup InsuranceFica & MedicarePmts To Retirement SysWorkers CompensationLegal ExpensesEngineering FeesAudit FeesDrug TestingTech Service -Utily ProtTechserv -Utility ServiceTechnical ServiceOutside Lab ServiceOffice Equip-Rep & MaintMach & Equip Rep & MaintInfrastructure Rep & MaintInfrastructure Rep & MaintPostageAdvertising ExpensePrinting & BindingTravelDues & FeesEducation & TrainingLicensesOtherGeneral Supplies & MaterOffice Supplies	35,000.00 258,422.00 47,401.00 85,000.00 5,000.00 30,000.00 16,000.00 3,500.00 40,000.00 3,500.00 1,800.00 1,000.00 15,000.00 15,000.00 15,000.00 15,000.00 1,721.00 4,500.00 1,721.00 4,500.00 1,000.00 1,000.00 1,000.00	35,000.00 258,422.00 47,401.00 5,000.00 5,000.00 9,900.00 16,000.00 4,500.00 60,100.00 35,000.00 1,000.00 1,000.00 15,000.00 15,000.00 15,000.00 14,200.00 14,200.00 14,200.00 7,21.00 4,500.00 1,000.00 1,000.00 1,000.00 1,000.00 1,000.00	3,779.71 0.00 4,781.97 7,289.76 0.00 1,056.00 9,477.50 0.00 0.00 4,320.00 4,320.00 359.56 0.00 359.56 0.00 17,498.24 7,119.50 0.00 17,498.23 0.00 3,058.23 0.00 930.32 0.00 930.32 0.00 500.00 0.00 590.00 0.00	27,691.32 216,076.25 40,153.88 87,286.49 58,620.38 2,177.00 23,477.50 250.00 4,123.89 49,788.37 33,095.80 2,821.80 0.00 116.00 28,511.99 190,160.87 0.00 32,355.56 0.00 11,685.70 0.00 11,685.70 0.00 1,264.00 5,795.00 620.00 150.19	27,691.32 216,076.25 40,153.88 87,286.49 58,620.38 2,177.00 2,547.90 23,477.50 250.00 4,123.89 49,788.37 53,095.80 2,311.80 0.00 116.00 28,511.99 199,803.52 0.00 32,355.56 0.00 11,360.70 0.00 1,264.00 5,795.00 620.00 150.19 33,662.63	7,308.68 42,345.75 7,247.12 -2,286.49 11,379.62 2,823.00 7,352.10 -7,477.50 -250.00 376.11 10,311.63 -18,095.80 288.20 1,000.00 -115,511.99 -39,803.52 1,000.00 1,644.44 100.00 2,839.30 721.00 3,236.00 1,205.00 380.00 849.81 -15,662.63
505-4400-511100 505-4400-512100 505-4400-512200 505-4400-512200 505-4400-512400 505-4400-512400 505-4400-521201 505-4400-521202 505-4400-521203 505-4400-521302 505-4400-521302 505-4400-521304 505-4400-521305 505-4400-521307 505-4400-521307 505-4400-521307 505-4400-52202 505-4400-52203 505-4400-52203 505-4400-52203 505-4400-52203 505-4400-52301 505-4400-52301 505-4400-52301 505-4400-52301 505-4400-52301 505-4400-52301 505-4400-52300 505-4400-52300 505-4400-52300 505-4400-52300 505-4400-52300 505-4400-52300 505-4400-52300 505-4400-52300 505-4400-52300 505-4400-52300 505-4400-52300 505-4400-52300 505-4400-52300 <td>Salaries & Wages - WaterOvertime PayGroup InsuranceFica & MedicarePmts To Retirement SysWorkers CompensationLegal ExpensesEngineering FeesAudit FeesDrug TestingTech Service -Utily ProtTechserv -Utility ServiceTechnical ServiceOffice Equip-Rep & MaintMach & Equip Rep & MaintInfrastructure Rep & MaintInfrastructure Rep & MaintPostageAdvertising ExpensePrinting & BindingTravelDues & FeesEducation & TrainingLicensesOtherGeneral Supplies & Mater</td> <td>35,000.00 258,422.00 47,401.00 85,000.00 5,000.00 30,000.00 16,000.00 3,500.00 40,000.00 3,500.00 1,800.00 1,000.00 15,000.00 15,000.00 15,000.00 15,000.00 1,721.00 4,500.00 1,721.00 4,500.00 1,000.00 1,000.00 1,000.00 1,000.00 1,000.00 1,000.00</td> <td>35,000.00 258,422.00 47,401.00 5,000.00 5,000.00 9,900.00 16,000.00 4,500.00 60,100.00 35,000.00 1,000.00 1,000.00 15,000.00 15,000.00 15,000.00 14,200.00 14,200.00 14,200.00 7,21.00 4,500.00 1,000.00 1,000.00 1,000.00 1,000.00 1,000.00 1,000.00 3,000.00</td> <td>3,779.71 0.00 4,781.97 7,289.76 0.00 1,056.00 9,477.50 0.00 0.00 4,320.00 4,320.00 359.56 0.00 359.56 0.00 17,498.24 7,119.50 0.00 3,058.23 0.00 930.32 0.00 930.32 0.00 500.00 0.00 590.00 0.00 590.00</td> <td>27,691.32 216,076.25 40,153.88 87,286.49 58,620.38 2,177.00 23,477.50 250.00 4,123.89 49,788.37 33,095.80 2,821.80 0.00 116.00 28,511.99 190,160.87 0.00 32,355.56 0.00 11,685.70 0.00 11,685.70 0.00 11,264.00 5,795.00 620.00 150.19 32,431.76 644.27</td> <td>27,691.32 216,076.25 40,153.88 87,286.49 58,620.38 2,177.00 2,547.90 23,477.50 250.00 4,123.89 49,788.37 53,095.80 2,311.80 0.00 116.00 28,511.99 199,803.52 0.00 32,355.56 0.00 11,360.70 0.00 11,360.70 0.00 1,264.00 5,795.00 620.00 150.19 33,662.63 644.27</td> <td>7,308.68 42,345.75 7,247.12 -2,286.49 11,379.62 2,823.00 7,352.10 -7,477.50 -250.00 376.11 10,311.63 -18,095.80 288.20 1,000.00 -116.00 -13,511.99 -39,803.52 1,000.00 1,644.44 100.00 2,839.30 721.00 3,236.00 1,205.00 380.00 849.81 -15,662.63 1,355.73</td>	Salaries & Wages - WaterOvertime PayGroup InsuranceFica & MedicarePmts To Retirement SysWorkers CompensationLegal ExpensesEngineering FeesAudit FeesDrug TestingTech Service -Utily ProtTechserv -Utility ServiceTechnical ServiceOffice Equip-Rep & MaintMach & Equip Rep & MaintInfrastructure Rep & MaintInfrastructure Rep & MaintPostageAdvertising ExpensePrinting & BindingTravelDues & FeesEducation & TrainingLicensesOtherGeneral Supplies & Mater	35,000.00 258,422.00 47,401.00 85,000.00 5,000.00 30,000.00 16,000.00 3,500.00 40,000.00 3,500.00 1,800.00 1,000.00 15,000.00 15,000.00 15,000.00 15,000.00 1,721.00 4,500.00 1,721.00 4,500.00 1,000.00 1,000.00 1,000.00 1,000.00 1,000.00 1,000.00	35,000.00 258,422.00 47,401.00 5,000.00 5,000.00 9,900.00 16,000.00 4,500.00 60,100.00 35,000.00 1,000.00 1,000.00 15,000.00 15,000.00 15,000.00 14,200.00 14,200.00 14,200.00 7,21.00 4,500.00 1,000.00 1,000.00 1,000.00 1,000.00 1,000.00 1,000.00 3,000.00	3,779.71 0.00 4,781.97 7,289.76 0.00 1,056.00 9,477.50 0.00 0.00 4,320.00 4,320.00 359.56 0.00 359.56 0.00 17,498.24 7,119.50 0.00 3,058.23 0.00 930.32 0.00 930.32 0.00 500.00 0.00 590.00 0.00 590.00	27,691.32 216,076.25 40,153.88 87,286.49 58,620.38 2,177.00 23,477.50 250.00 4,123.89 49,788.37 33,095.80 2,821.80 0.00 116.00 28,511.99 190,160.87 0.00 32,355.56 0.00 11,685.70 0.00 11,685.70 0.00 11,264.00 5,795.00 620.00 150.19 32,431.76 644.27	27,691.32 216,076.25 40,153.88 87,286.49 58,620.38 2,177.00 2,547.90 23,477.50 250.00 4,123.89 49,788.37 53,095.80 2,311.80 0.00 116.00 28,511.99 199,803.52 0.00 32,355.56 0.00 11,360.70 0.00 11,360.70 0.00 1,264.00 5,795.00 620.00 150.19 33,662.63 644.27	7,308.68 42,345.75 7,247.12 -2,286.49 11,379.62 2,823.00 7,352.10 -7,477.50 -250.00 376.11 10,311.63 -18,095.80 288.20 1,000.00 -116.00 -13,511.99 -39,803.52 1,000.00 1,644.44 100.00 2,839.30 721.00 3,236.00 1,205.00 380.00 849.81 -15,662.63 1,355.73
505-4400-511100 505-4400-512100 505-4400-512200 505-4400-512400 505-4400-512400 505-4400-512400 505-4400-521201 505-4400-521202 505-4400-521203 505-4400-521304 505-4400-521304 505-4400-521305 505-4400-521307 505-4400-521307 505-4400-521307 505-4400-521307 505-4400-52203 505-4400-52203 505-4400-52203 505-4400-52203 505-4400-52300 505-4400-52300 505-4400-52300 505-4400-52300 505-4400-52300 505-4400-52300 505-4400-52300 505-4400-52300 505-4400-52300 505-4400-52300 505-4400-52300 505-4400-52300 505-4400-52300 505-4400-52300 505-4400-52300 505-4400-52300 505-4400-52300 505-4400-52300 505-4400-5231100 505-4400-5231100	Salaries & Wages - WaterOvertime PayGroup InsuranceFica & MedicarePmts To Retirement SysWorkers CompensationLegal ExpensesEngineering FeesAudit FeesDrug TestingTech Service -Utily ProtTechserv -Utility ServiceTechnical ServiceOffice Equip-Rep & MaintMach & Equip Rep & MaintInfrastructure Rep & MaintInfrastructure Rep & MaintNach & Equip RepsAdvertising ExpensePrinting & BindingTravelDues & FeesEducation & TrainingLicensesOtherGeneral SuppliesLab Supplies	35,000.00 258,422.00 47,401.00 85,000.00 5,000.00 30,000.00 16,000.00 3,500.00 40,000.00 3,500.00 1,800.00 1,000.00 15,000.00 15,000.00 15,000.00 15,000.00 1,721.00 4,500.00 1,721.00 1,721.00 1,721.00 1,721.00 1,721.00 1,721.00 1,721.00 1,721.00 1,721.00 1,721.00 1,721.00 1,700.00 1,000.00 1,000.00 1,000.00 1,000.00 1,000.00	35,000.00 258,422.00 47,401.00 5,000.00 5,000.00 9,900.00 16,000.00 4,500.00 60,100.00 35,000.00 1,000.00 1,000.00 15,000.00 15,000.00 15,000.00 14,200.00 14,200.00 14,200.00 7,21.00 4,500.00 1,000.00 1,000.00 1,000.00 1,000.00 1,000.00	3,779.71 0.00 4,781.97 7,289.76 0.00 1,056.00 9,477.50 0.00 0.00 4,320.00 4,320.00 359.56 0.00 359.56 0.00 17,498.24 7,119.50 0.00 3,058.23 0.00 3,058.23 0.00 930.32 0.00 930.32 0.00 590.00 0.00 590.00 0.00 6,494.13 0.00	27,691.32 216,076.25 40,153.88 87,286.49 58,620.38 2,177.00 23,477.50 250.00 4,123.89 49,788.37 33,095.80 2,821.80 0.00 116.00 28,511.99 190,160.87 0.00 32,355.56 0.00 11,685.70 0.00 11,685.70 0.00 11,264.00 5,795.00 620.00 150.19 32,431.76 644.27 0.00	27,691.32 216,076.25 40,153.88 87,286.49 58,620.38 2,177.00 2,547.90 23,477.50 250.00 4,123.89 49,788.37 53,095.80 2,311.80 0.00 116.00 28,511.99 199,803.52 0.00 32,355.56 0.00 11,360.70 0.00 11,264.00 5,795.00 620.00 150.19 33,662.63 644.27 0.00	7,308.68 42,345.75 7,247.12 -2,286.49 11,379.62 2,823.00 7,352.10 -7,477.50 -250.00 376.11 10,311.63 -18,095.80 288.20 1,000.00 -13,511.99 -39,803.52 1,000.00 1,644.44 100.00 2,839.30 721.00 3,236.00 1,205.00 380.00 849.81 -15,662.63 1,355.73 3,000.00

Income Statement	t			For	Fiscal: 2022-20	23 Pe Section	10, Item D. 3
		Original	Current			YTD Activity +	Budget
		Total Budget	Total Budget	MTD Activity	YTD Activity	Encumbrances	Remaining
<u>505-4400-531510</u>	Purchased Water	1,800,000.00	1,800,000.00	171,189.22	1,758,956.88	1,758,956.88	41,043.12
<u>505-4400-531591</u>	Water Meters	80,000.00	80,000.00	0.00	155,095.70	155,095.70	-75,095.70
<u>505-4400-531600</u>	Sm Equip Purchase <\$5,000	5,000.00	5,000.00	0.00	1,961.75	1,961.75	3,038.25
<u>505-4400-531700</u>	Other Supplies	1,000.00	1,000.00	0.00	0.00	0.00	1,000.00
<u>505-4400-541400</u>	Infrastructure	275,000.00	275,000.00	0.00	0.00	0.00	275,000.00
<u>505-4400-541410</u>	Infrastructure-Walton Water Line	382,872.00	382,872.00	0.00	-68,631.02	-68,631.02	451,503.02
505-4400-542200	Vehicles	0.00	0.00	0.00	160,296.00	160,296.00	-160,296.00
<u>505-4400-542400</u>	Computer Equipment	0.00	0.00	0.00	49,325.00	49,325.00	-49,325.00
<u>505-4400-561000</u>	Depreciation	243,000.00	243,000.00	0.00	0.00	0.00	243,000.00
<u>505-4400-562000</u>	Amortization	13,900.00	13,900.00	0.00	0.00	0.00	13,900.00
	Department: 4400 - Water Total:	4,339,832.00	4,339,832.00	306,963.80	3,431,215.69	3,461,254.21	878,577.79
F	und: 505 - Water & Sewer Fund Surplus (Deficit):	0.00	-250,000.00	17,030.77	1,564,418.26	1,391,587.24	-1,641,587.24
Fund: 540 - Solid Wa	aste Fund						
Department: 0000) - Non-Departmental						
<u>540-0000-311790</u>	Sanitation Franchise Tax	80,000.00	80,000.00	8,064.61	85,133.05	85,133.05	-5,133.05
<u>540-0000-344110</u>	Sanitation Sales / Collection	2,400,000.00	2,400,000.00	247,090.23	2,629,607.89	2,629,607.89	-229,607.89
<u>540-0000-361000</u>	Interest Revenues	500.00	500.00	1,224.80	22,203.74	22,203.74	-21,703.74
	Department: 0000 - Non-Departmental Total:	2,480,500.00	2,480,500.00	256,379.64	2,736,944.68	2,736,944.68	-256,444.68
Department: 4510) - Solid Waste Admin						
<u>540-4510-522110</u>	Disposal	1,600,000.00	1,600,000.00	160,035.18	1,620,583.65	1,620,583.65	-20,583.65
<u>540-4510-522111</u>	Roll Off Dumpsters	580,500.00	580,500.00	51,226.04	513,703.02	513,703.02	66,796.98
540-4510-611050	Transfer Out - General	300,000.00	300,000.00	0.00	0.00	0.00	300,000.00
	Department: 4510 - Solid Waste Admin Total:	2,480,500.00	2,480,500.00	211,261.22	2,134,286.67	2,134,286.67	346,213.33
	Fund: 540 - Solid Waste Fund Surplus (Deficit):	0.00	0.00	45,118.42	602,658.01	602,658.01	-602,658.01
	runa. 546 Sona Waste runa Sarpias (Benerg).			- / -		,	,

Income Statement

For Fiscal: 2022-2023 Pe Section 10, Item D.

Group Summary

3

					Group.	Summary
	Original	Current			YTD Activity +	Budget
Department	Total Budget	Total Budget	MTD Activity	YTD Activity	Encumbrances	Remaining
Fund: 100 - General Fund						
0000 - Non-Departmental	13,964,402.00	13,964,402.00	375,616.25	15,292,507.93	15,292,507.93	-1,328,105.93
1100 - Legislative	103,322.00	103,322.00	10,613.12	73,214.85	77,345.19	25,976.81
1300 - Executive	446,150.00	474,538.00	48,966.37	496,628.09	498,509.25	-23,971.25
1400 - Elections	0.00	0.00	0.00	50.00	50.00	-50.00
1510 - Financial Administration	787,186.00	1,037,186.00	89,558.97	979,135.36	979,223.13	57,962.87
1535 - It - Data Processing/Mis	616,656.00	624,156.00	34,984.68	599,758.45	600,857.69	23,298.31
1565 - General Gov Building & Pl	623,560.00	623,560.00	56,042.21	624,045.98	636,618.06	-13,058.06
2000 - Judicial	675,050.00	675,050.00	40,836.91	484,628.84	484,628.84	190,421.16
3200 - Police	3,389,500.00	3,389,500.00	307,953.64	3,360,128.14	3,359,732.68	29,767.32
3500 - Fire	3,333,810.00	3,333,810.00	243,180.16	2,935,585.87	2,957,230.47	376,579.53
4100 - Public Works	769,806.00	769,806.00	54,035.92	710,120.56	718,210.07	51,595.93
4200 - Highways And Streets	1,198,275.00	1,198,275.00	55,105.46	1,006,329.98	1,017,435.78	180,839.22
4900 - Fleet Maintenance & Shop	779,500.00	779,500.00	54,129.63	825,058.75	737,544.23	41,955.77
6500 - Libraries	140,738.00	140,738.00	0.00	133,238.00	133,238.00	7,500.00
7400 - Planning & Zoning	486,485.00	486,485.00	49,903.25	425,886.07	426,722.45	59,762.55
7545 - Economic Development -	348,607.00	356,276.70	55,427.02	335,044.05	341,003.06	15,273.64
7550 - 7550	265,757.00	240,757.00	17,000.00	26,805.65	26,805.65	213,951.35
Fund: 100 - General Fund Surplus (Deficit):	0.00	-268,557.70	-742,121.09	2,276,849.29	2,297,353.38	-2,565,911.08
Fund: 210 - Confiscated Asset Fund						
0000 - Non-Departmental	105,000.00	105,000.00	0.00	78,838.04	78,838.04	26,161.96
3200 - Police	105,000.00	105,000.00	7,063.40	69,247.22	73,475.67	31,524.33
Fund: 210 - Confiscated Asset Fund Surplus (Deficit):	0.00	0.00	-7,063.40	9,590.82	5,362.37	-5,362.37
Fund: 275 - Hotel/Motel Fund						
0000 - Non-Departmental	58,000.00	58,000.00	1,715.47	66,007.66	66,007.66	-8,007.66
7540 - Tourism	58,000.00	58,000.00	1,106.75	67,886.75	67,886.75	-9,886.75
Fund: 275 - Hotel/Motel Fund Surplus (Deficit):	0.00	0.00	608.72	-1,879.09	-1,879.09	1,879.09
Fund: 320 - Gw Splost 2017						
0000 - Non-Departmental	3,040,034.00	3,040,034.00	0.00	580,235.84	580,235.84	2,459,798.16
4200 - Highways And Streets	1,320,649.00	1,320,649.00	65,439.18	550,303.24	550,303.24	770,345.76
4400 - Water	380,604.00	380,604.00	0.00	0.00	0.00	380,604.00
6200 - Parks	1,338,781.00	1,338,781.00	115,797.99	152,032.74	152,032.74	1,186,748.26
Fund: 320 - Gw Splost 2017 Surplus (Deficit):	0.00	0.00	-181,237.17	-122,100.14	-122,100.14	122,100.14
Fund: 321 - Wc Splost 2019						
0000 - Non-Departmental	5,799,818.00	5,799,818.00	234,239.42	2,354,036.63	2,354,036.63	3,445,781.37
3200 - Police	2,354,726.00	2,354,726.00	0.00	322,946.53	458,610.25	1,896,115.75
3500 - Fire	0.00	0.00	0.00	38,472.98	43,337.98	-43,337.98
4200 - Highways And Streets	3,218,899.00	3,218,899.00	0.00	877.50	877.50	3,218,021.50
6200 - Parks	226,193.00	226,193.00	0.00	0.00	0.00	226,193.00
Fund: 321 - Wc Splost 2019 Surplus (Deficit):	0.00	0.00	234,239.42	1,991,739.62	1,851,210.90	-1,851,210.90
Fund: 371 - ARPA			·			
0000 - Non-Departmental	0.00	0.00	11,891.67	2,444,546.92	2,444,546.92	-2,444,546.92
4330 - Sewer Collections	0.00	0.00	29,475.00	29,475.00	58,895.00	-58,895.00
	0.00	0.00	-17,583.33	2,415,071.92	2,385,651.92	-2,385,651.92
	0.00	0.00	17,505.55	2,413,071.52	2,303,031.32	2,303,031.32
Fund: 375 - Capital Recovery-Impact Fees		coo 500 00	100 017 01	074 400 67		
0000 - Non-Departmental	602,500.00	602,500.00	128,847.91	871,180.67	871,180.67	-268,680.67
4320 - Stormwater	0.00	0.00	0.00	14,896.72	14,896.72	-14,896.72
4400 - Water	602,500.00	602,500.00	0.00	0.00	0.00	602,500.00
Fund: 375 - Capital Recovery-Impact Fees Surplus (Deficit):	0.00	0.00	128,847.91	856,283.95	856,283.95	-856,283.95
Fund: 505 - Water & Sewer Fund						
0000 - Non-Departmental	10,281,500.00	10,281,500.00	599,371.39	9,886,631.31	9,886,631.31	394,868.69
4300 - Water Quality Control	4,455,718.00	4,705,718.00	193,113.06	3,914,950.06	4,059,297.78	646,420.22
4320 - Stormwater	701,985.00	701,985.00	46,351.60	421,085.29	419,105.07	282,879.93
4330 - Sewer Collections	783,965.00	783,965.00	35,912.16	554,962.01	555,387.01	228,577.99
4400 - Water	4,339,832.00	4,339,832.00	306,963.80	3,431,215.69	3,461,254.21	878,577.79

Page 68

Income Statement			For	Fiscal: 2022-20	23 Pe Section	10, Item D.
Department	Original Total Budget	Current Total Budget	MTD Activity	YTD Activity	YTD Activity + Encumbrances	Budget Remaining
Fund: 505 - Water & Sewer Fund Surplus (Deficit):	0.00	-250,000.00	17,030.77	1,564,418.26	1,391,587.24	-1,641,587.24
Fund: 540 - Solid Waste Fund						
0000 - Non-Departmental	2,480,500.00	2,480,500.00	256,379.64	2,736,944.68	2,736,944.68	-256,444.68
4510 - Solid Waste Admin	2,480,500.00	2,480,500.00	211,261.22	2,134,286.67	2,134,286.67	346,213.33
Fund: 540 - Solid Waste Fund Surplus (Deficit):	0.00	0.00	45,118.42	602,658.01	602,658.01	-602,658.01
Total Surplus (Deficit):	0.00	-518,557.70	-522,159.75	9,592,632.64	9,266,128.54	

Г

For Fiscal: 2022-2023 Pe Section 10, Item D.

Income Statement

Fund Summary

3

Fund	Original Total Budget	Current Total Budget	MTD Activity	YTD Activity	YTD Activity + Encumbrances	Budget Remaining
100 - General Fund	0.00	-268,557.70	-742,121.09	2,276,849.29	2,297,353.38	-2,565,911.08
210 - Confiscated Asset Fund	0.00	0.00	-7,063.40	9,590.82	5,362.37	-5,362.37
275 - Hotel/Motel Fund	0.00	0.00	608.72	-1,879.09	-1,879.09	1,879.09
320 - Gw Splost 2017	0.00	0.00	-181,237.17	-122,100.14	-122,100.14	122,100.14
321 - Wc Splost 2019	0.00	0.00	234,239.42	1,991,739.62	1,851,210.90	-1,851,210.90
371 - ARPA	0.00	0.00	-17,583.33	2,415,071.92	2,385,651.92	-2,385,651.92
375 - Capital Recovery-Impac	0.00	0.00	128,847.91	856,283.95	856,283.95	-856,283.95
505 - Water & Sewer Fund	0.00	-250,000.00	17,030.77	1,564,418.26	1,391,587.24	-1,641,587.24
540 - Solid Waste Fund	0.00	0.00	45,118.42	602,658.01	602,658.01	-602,658.01
Total Surplus (Deficit):	0.00	-518,557.70	-522,159.75	9,592,632.64	9,266,128.54	

Page