

AGENDA ANIMAL CONTROL ADVISORY BOARD COUNCIL CHAMBERS MAY 30, 2023 6:30 PM

The Joshua Animal Control Advisory Board will hold a Special Meeting on May 30, 2023, at 6:30 pm in the Council Chambers in Joshua City Hall, located at 101 S. Main, Joshua, Texas. This meeting is open to the public and subject to the Open Meeting Laws of the State of Texas.

Join Zoom Meeting:

https://us02web.zoom.us/j/82547928075?pwd=OFN2V0pYdUtPM2VOUEFDQ2xEU1djQT09

Meeting ID: 82547928075 Passcode: 280877

A member of the public who would like to submit a question on any item listed on this agenda may do so via the following options:

Online: An online speaker card may be found on the City's website (cityofjoshuatx.us) on the Agenda/Minutes/Recordings page. Speaker cards received will be read during the meeting in the order received by the City Secretary.

By phone: Please call 817/558-7447 ext. 2003 and provide your name, address, and question. The City Secretary will read your question in the order they are received.

A. CALL TO ORDER AND ANNOUNCE A QUORUM PRESENT

B. REGULAR AGENDA

1. Review and discuss updates from Animal Services Department.

C. FUTURE AGENDA ITEMS/REQUESTS BY BOARD MEMBERS TO BE PLACED ON THE NEXT AGENDA

Board members shall not make routine inquiries about operations or project status on an item that is not posted. However, any board member may state an issue and request that this issue be placed on a future agenda.

D. ADJOURNMENT

Pursuant to Section 551.127, Texas Government Code, one or more Board Members may attend this meeting remotely using videoconferencing technology. The video and audio feed of the videoconferencing equipment can be viewed and heard by the public at the address posted above as the location of the meeting.

In compliance with the Americans with Disabilities Act, the City of Joshua will provide reasonable accommodations for disabled persons attending this meeting. Requests should be received at least 24 hours prior to the scheduled meeting by contacting the City Secretary's office at 817/558-7447.

CERTIFICATE:

I hereby certify that the above agenda was posted on the 23rd day of May 2023, by 5:30 pm on the official bulletin board at the Joshua City Hall, 101 S. Main Street, Joshua, Texas.
Alice Holloway, City Secretary
Alice Holloway, City Secretary



Animal Advisory Board Agenda May 30, 2023

Minutes Resolution

Discussion Item

Agenda Description:

Discussion on Animal Services updates.

Background Information:

- Introduction of the new manager, and new staff members
- Cleanup and reorganization of the shelter
- Adoption events and shot clinics for the public
- Reestablished donations from Walmart; established a new relationship with Operation Kindness
- Changes in vendors for better pricing and service
- Disease control and challenges
- Expanded presence on social media (adopta-a-pet, Petfinder, etc.)
- Feral cat program
- Increased enforcement of city ordinances
- Future planning (TxDOT underpass)
- Ordinance Updates
 - Dog at Large
 - Trapping
 - Dismissed citations and final remedies
 - Proof of rabies for surrenders
 - o Refusal of owner surrenders due to space availability
 - o Failed adoptions to be processed as owner surrenders
 - Adjustment of adoption fees for puppies and kittens

Keeping of Fowl and Livestock (2.05.006)

Financial Information:

N/A

City Contact and Recommendations:

Amber Bransom

Attachments:

• April 2023 Shelter Statistics

Montly Shelter Statistics 2022-2023

	Shelter Statistics Medical Tests & Results														
				Shelter S	itatistics				Medical Tests	& Results					
Stats (2023)	Live Release Rate*	Visitors		Community Service Hours	Phone Calls	Microchips Given			Tested Heartworm Positive	Total FeLV Tests	Tested FeLV Positive				
October	100%	31	0	60	165	15	11	0	0	0	0				
November	100%	22	0	95	365	23	6	0	0	0	0				
December	98%	72	2.5	70	467	24	5	0	0	0	0				
January	100%	103	0	36	436	25	1	2	0	0	0				
February	96%	100	0	36	498	22	7	0	0	0	0				
March	91%	212	5.5	86	512	13	1	0	0	0	0				
April	96%	221	5	105	401	22	6	3	0	0	0				
May	#DIV/0!						0								
June	#DIV/0!						0								
July	#DIV/0!						0								
August	#DIV/0!						0								
September	#DIV/0!						0								
Annual Total		761	13	488	2844	144	37		0	0	0				
Annual Average		108.7142857	1.857142857	69.71428571	406.2857143	20.57142857	3.083333333	0.714285714	0	0	0				
2022															
October	100%						23								
November	100%						11								
December	100%						3								
January	100%						5								
February	100%						4								
March	100%						6								
April	100%						2								
May	100%						16								
June	100%						23								
July	100%						7								
August	100%						4								
September	100%						2								
Total							106								
Average							9								

Patrol Hours

Patrol Month		Officers	
October	C. Hall	K. Smith	K. Gelsthorpe
November	0	0	
December	0	0	
January	0	3	
February	0	0	
March	0	2	
April	0	3	
May			
June			
July			
August			
September			
Annual Total	0	8	
Annual Average	0	1.333333333	
Year Prior			
October			
November December			
December			
January			
February			
March			
April			
May			
June			
July			
August			
September			
Annual Total			

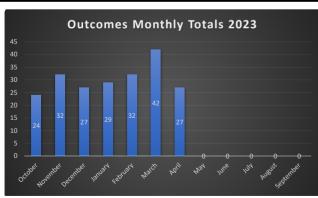
*Live Release = (Total intake - EU for space) / Total intake

Calls & Citations

ACO Statistics			Field Case	s by Officer			Actions Taker	by Officer								Cit	aition Breakdo	wn						
	Total Calls (PetPoint)	Total Calls (Field Call Logs)	C. Hall	K. Smith	K. Gelsthorpe	Total Cases	Warnings Written	Citations Issued	Barking	RV Proof		No City Registration	Failure to Sterilize	At Large	Animal in Vehicle	Animal Sales	Cruelty	Over Limit	Food/H2O/Shelter/Vet	Quarantine	Dangerous Dog	Interference	Tethering	Defecation on Public/Private Property
October		0		0	0	0 (0	4	. 0	0	1	1	1		1 0		0	0)	0 ()	0	0	0 0
November		0		0	0	0 (0	C	0	0	0	0	0	(0	(0	C		0 ()	0	0	0 0
December	2	3		0	7 1	6 23	0	0	0	0	0	0	0		0		0	0		0 ()	0	0	0 0
January	1	7		0	0	0 (0	0	0	0	0	0	0		0		0	0		0 ()	0	0	0 0
February	2	0		0	2 1	8 20	6	0	0	0	0	0	0		0		0	0		0 ()	0	0	0 0
March	4	0		0	3 1	7 40	2	33	0	14		0	14		3 0) 2	0		0 ()	0	0	0
April	2	0		0	9 1	1 20	0	16	0	0	0		0	_	0		0			0 (0	0	0	0 0
May		0				()																	
June		0				()																	
July		0				()																	
August		0				()																	
September		0				()																	
Annual Total								53	0	14	1	1	15		4 0) 2	0		0 (o l	0	0	0 0
Annual Average								7.57	0.00	2.00	0.14	0.14	2.14	0.5	7 0.00	0.00	0.29	0.00	0.0	0.0	0.0	0.	.00 0.	0.00
Year Prior (2022)																								
October						(0	0	0	0	0	0		0) (0		0 (0	0	0	0 0
November						()	20	0	10	0	2	2	(0	(0	C		0 (o l	0	0	0 0
December						()	C	0	0	0	C	0	(0	(0	C		0 (o l	0	0	0 0
January						()	C	0	0	0	C	0	(0	(0	C		0 (o l	0	0	0 0
February						()	C	0	0	0	C	0	(0	(0	C		0 (o l	0	0	0 0
March						()	C	0	0	0	C	0	(0	(0	C		0 (o l	0	0	0 0
April						()	26	0	12	1	C	11		1 0	(0	C		0 (o l	0	0	0 1
May						()	C	0	0	0	0	0		0	(0	C		0 (0	0	0	0 0
June						()	C	0	0	0	0	0		0	(0	C		0 (0	0	0	0 0
July						()	C	0	0	0	0	0		0	(0	C		0 (0	0	0	0 0
August						()	C	0	0	0	0	0		0	(0	C		0 (0	0	0	0 0
September						(5	0	0	4	0	0		0		0	0		0 :	1	0	0	0 0
Annual Total								51	0	22	5	2	19		1 0		0	0		0 :	1	0	0	0 1
Annual Average									0.00	1.83	0.42	0.17	1.58	0.0	B 0.00	0.00	0.00	0.00	0.0	0.0	0.0	0 0	.00 0.	00 0.08

Outcome Statistics

Ī			Outcome	by Species						Out	come by Ty	ре					Offsite A	Adoption Events	Tran	sfer Out (R	escue) by	Species		Ac	options by	Species	
															1	Total						Check					
	Outcome						Total			1	Return to	1	Transfer		1	Outcome		Total				(Transfer					Total
			Dog	Feral Cat	t Other	Wildlife	Intake		Died/DOA	Euthanasia	Owner	Out	Out	Wildlife	the Field	by Type	Events	Adoptions	Cat	Dog	Other	Out)	Barn Cat		Dog	Other	Adoptions
October	24		-		0	0 0	24	15	C	2	5	C	2	. 0	0	24	1	. 3	C) 2	2	0 2	2 0		9 (5 (15
November	32	1.			0	0 0	32	23		0	5	C	4	. 0	0	32	. 1	. 5	3	3 1		0 4	4 0	14) (23
December	27		9 1		0	0 0	27	23		1	9	C	4	. 0	0	37	1	. 5	2	2 2	2	0 4	4 0	1:			37
January	29			_	0	0 0	29	24		. 0	2	C	2	. 0	0	29		0	0) 1	l l	0 1	1 0	9	J 1.		24
February	32				0	0 0	32	26	C	1	4	C	1	. 0	0	32	C	0	0) ()	0 (0	17			26
March	42			_	0	0 0	42	17	C	4	10	C	11	. 0	0	42	,	0	8	3	3	0 11	1 0		5 17	2 (17
April	27	7	7 1	8	2	0 0	27	16	(1	6		4	0	0	27	1	. 9	4	1 0	<u>'</u>	0 4	4 0		5 1:	. (16
May	0						0									0	0	0	0) (1	0 ()				0
June	0						0									0	C	0	0	0)	0 ()				0
July	0						0									0	0	0	0	0)	0 ()				0
August	0						0									0	1	. 0	0	0)	0 ()				0
September	0						0									0			C) ()	0 ()				0
Annual Total	213				2	0 0	213	144	1	. 9	41		28	0	0		5	22	17	7 9		0 26	5 0	6	5 93	3 (158
Annual Average	18	11	1 1	9	0	0 0	30.42857	20.57143	C	1	6		4	0	0		0	2	1	1 1	L	0 2	2 0		9 13	3	13
2022 Year Prior																											
October	43	30	0 1	3	0	0 0	43	25	(2	5	0	11	. 0	0	43							0	19	9	(25
November	24	10	0 1	4	0	0 0	24	16	1	. 3	0	(4	0	0	24							0		5 1:	. (16
December	29	19	9 1	0	0	0 0	29	13	C	0	3	0	13	0	0	29							0	· ·	9 4	(13
January	16	4	4 1	2	0	0 0	16	3	C	1	. 5	0	7	0	0	16							0	(0 3	3	3
February	16		5 1	1	0	0 0	16	8	C	1	4	C	3	0	0	16				RTO in f	field is		0		2 (6	8
March	37	18	8 1	9	0	0 0	37	13	1	. 5	4	C	14	0	0	37				located	on Officer	r	0	4	4	(13
April	16		5 1	1	0	0 0	16	7	(1	1	(7	0	0	16							0		2	(7
May	31	15	5 1	6	0	0 0	31	17	5	1	4	(4	0	0	31							0	10	0	′ (17
June	65	46	6 1	9	0	0 0	65	20	2	14	5	(24	0	0	65							0		9 1:	. (20
July	45	16	6 2	9	0	0 0	45	29	(2	10	(4	0	0	45							0	1	1 18	3	29
August	36	10	0 2	6	0	0 0	36	15	(0	4	(0	0	0	19							0		7 1	′ (24
September	36	14	4 2	2	0	0 0	36	20	(1	6	0	9	0	0	36							0	1	1	(20
Annual Total	394	192	2 20	2	0	0 0	394	186	9	31	51	0	100	0	0								0	89	9 100	(195
Annual Average	33	16	6 1	7	0	0 0	33	16	1	3	4	(8	0	0								0		7 9	(16.25




Intake Statistics

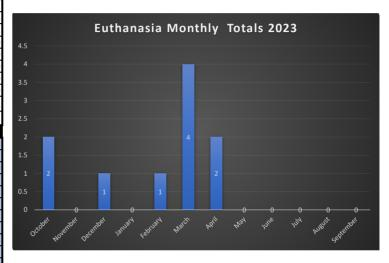
		Intake by Species Intak																					Adoption Return by Species				
2023 Animal Intake	Total Intake	Cat	Dog	Feral Cat	Other	Wildlife	Intake Total	Deceased or Arrival (DOA)	Owner	Return (Adoption)	Public Drop Off	Coalition	ACO/Pickup / Drop Of	Police Pickup /	Seized/Custody	Rorn in Care	Service In (Shelte	Home/Ve t Quaranti ne		Transfer In (rescue/Shelter	Wildlife	Total Quarantined	Total Intake	Cat	Dog	Total Returned	
October	33		8 1 ⁵			wildine	10(a)	• •	0 1		1 (raitiei	ACO/PICKUP / DTOP OT	I DIOPOII	Seizeu/Custouy	BOTTI III Care	n (uarantine)		21	'	viiuiiie	n quarantineu		Cat 1	Dog	neturneu 1	
November	27		7 20		1 0) () 2	,	0 1	6	1 (ol (<u>, , , , , , , , , , , , , , , , , , , </u>) (0		0 (20		1	0 0	27	0	1	1	
December	42		8 34	-) 0) 4	2	0	5	1		13	1 7	0	1	0 (6	0)	0 0	42	0	2	2	
January	22		9 13	3 0) 0) () 2	2	0	1 7	2 () (0) (0		0 () (19	0		0 0	22	1	1	2	
February	24	1	1 13	3 0) 0) () 2	4	0	7 4	4 () (0) (0		0 () (13	0)	0 0	24	0	4	4	
March	43	1	7 26	5 0	0) () 4	3	0	1 :	1 (0) (0		0 () (33	8	В	0 0	43	0	1	1	
April	47	1	5 30	2	! 0) () 4	7	0	6	2 (0) (0		0	. (38	0)	0 0	47	1	1	2	
May	0							0															0)	'	0	
June	0							0															0)	'	0	
July	0							0															0			0	
August	0							0															0)	,'	0	
September	0							0															0)	,'	0	
Annual Total	238	8			. 0) (23	_	0 3) (13	3 7	0	1		(150		3	0 1	238	3	10		
Annual Average	34	1	2 22	2 0	0) (2	0	0	5 2	2 () 2	! 1	. 0		1 (21	1	l-	0 0	34	0	1	1.857143	
2022 Year Prior																											
October	42	2	8 14	4 0	0) () 4	2	0 2	1 (0 0)	0	(0		0 ((16	0)	0 0	37	28	14	42	
November	28	1	5 13	3 0	0) (2	•	0 1	2 (0 0		0		0		0 () (15	1		0	28	15	13	28	
December	13		3 10	0	0		1 1	,	0	4 (0 0				0		0) (9	0)	0	13	3	10	13	
January	15		6 9	9 0			1 1	,	0	5 (0 (0		0		10	0)	0	15	6	9	15	
February	17		5 12	2 0			1	,	0		0 (0				11	0		1	17	5	12	17	
Iviarch	36	1	7 I	7 0			1 1	b	0	3	1 (1		0		25	0		0	13	1/	19	36	
April	13		7 2	0			1	0	0 1	7	4				0		0		27	0			13	5	22	13	
lung	68		1 2:	1 0				0	0 -2	5	2				- 0		0		37			0 - 0	60	3/	23	60	
July	35	- 4	2	7 0			1 3	5	0 2	8	6 0				0				41				35	44	24	25	
Δugust	34	1	0 2/	1 0			3	4	0	5	3 (0		0		26	2			3/	10	2/	34	
Sentember	30	1	3 1	7 0			3	0	0	4	2 0				0		0		19	5		0 - 0	30	13	17	30	
Annual Total	391	19	2 199	9 0			39	1	0	7 20	0 0				1		0		237	10		0 1	386	192	199	30	
Annual Average	33	1	6 17	7 0			33	-	0 1	0	2				1		0		207	1		0	32	16	17		



Euthanasia Statistics

2023 Outcome																		
Euthanasia			Euthanas	ia by Speci	es							£	Euthanasia	Reason				
	Total	П				Ι					Ι			Rabies	Τ	Π		Г
Month	Euthanized	Cat	Dog	Feral Cat	Othe	Wildlife	Total	Age	Aggression	Behavi	Feral	Injured	Medical	Suspect	Sick	Space	Wildlife	Total
October	2	1	1	0	0	0	2	0	0	1	1	0	0	0) (0	0	
November	0	0	0	0	0	0	0	0	0	0	0	0	0	0) (0	0	
December	1	1	0	0	0	0	1	0	0	0	0	0	0	0	1	. 0	0	
January	0	0	0	0	0	0	0	0	0	0	0	0	0	0		0	0	
February	1	0	1	0	0	0	1	0	1	0	0	0	0	0		0	0	
March	4	2	2	0	0	0	4	0	2	0	0	1	0	0) 1	. 0	0	
April	2	1	1	0	0	0	2	0	0	0	0	2	0	0	0	0		
May	0						0											
June	0						0											
July	0						0											
August	0						0											
September	0						0											
Annual Total	10	5	5	0	0	0	10	0	3	0	0	3	0	0	2	2 0	0	,
Annual Average	0.83333333	0.7	0.7142857	0	0	0	1	0	0	0	0	0	0	0	0	0	0	
2022 Year Prior																		
October	2	2	0	0	0	0	2	0	0	0	2	0	0	0	0	0	0	
November	3	2	1	0	0	0	3	0	2	0	1	. 0	0	0	0	0	0)
December	0	0	0	0	0	0	0	0	0	0	0	0	0	0	0	0	0)
January	1	1	0	0	0	0	1	0	0	0	0	1	0	0	0	0	0	
February	1	1	0	0	0	0	1	0	0	0	0	1	0	0	0	0	C)
March	5	4	1	0	0	0	5	0	1	0	1	. 0	0	0	0	0	C	
April	1	1	0	0	0	0	1	0	0	0	0	1	0	0	0	0	C	
May	1	1	0	0	0	0	1	0	0	0	0	1	0	0	0	0	0	
June	14	12	2	0	0	0	14	0	2	0	7	2	3	0	0	0	C	1
July	2	2	0	0	0	0	2	0	0	0	2	0	0	0	0	0	C	
August	2	2	0	0	0	0	2	0	0	0	2	0	0	0	0	0	C	
September	1	1	0	0	0	0	1	1	0	0	0	0	0	0	0	0	0	
Annual Total	33	29	4	0	0	0		1	5	0	15	6	3	0	0	0	0	
Annual Average	3	2	0	0	0	0		0	0	0	1	1	0	0	0	0	0	





Revenue

2023 Revenue											Revenue	Breakdown										Donatio	n - Sponsorsh	ip Breakdo	wn
																	Sterilizati								
									Reclaim	Quarantine	Rabies		Impound	Donations/	Permit	Permit	on	Scientific	Trap	Trap		Sponsorship	Adoption		Dog
	Tota	al Revenue	Adoptions	City	Licenses	Surrend	ers N	Microchips	Fees	Fees	Vouchers	Vaccinations	Fees	Other	Applications	Fees	Vouchers	Research	Rentals	Service	Refunds	Total	Sponsor	Cat Cage	Kennel
October	\$	1,042.00	\$ 195.00) \$	-	\$ 40	.00	\$ 300.00	\$ 135.00	\$ -	\$ 60.00	\$ -	\$ -	\$ 312.00	\$ -	\$ -	\$ -	\$ -	\$ -	\$ -	\$ -	\$ -	\$ -	\$ -	\$ -
November	\$	1,115.00	\$ 380.00) \$	-	\$. :	\$ 450.00	\$ -	\$ -	\$ 160.00	\$ -	\$ -	\$ 125.00	\$ -	\$ -	\$ -	\$ -	\$ -	\$ -	\$ -	\$ -	\$ -	\$ -	\$ -
December	\$	1,330.00	\$ 645.00) \$	-	\$	- :	\$ 440.00	\$ 60.00	\$ -	\$ 80.00	\$ -	\$ -	\$ 105.00	\$ -	\$ -	\$ -	\$ -	\$ -	\$ -	\$ -	\$ -	\$ -	\$ -	\$ -
January	\$	2,085.00	\$ 650.00		-	\$ 20	.00	•	\$ 25.00	\$ -	\$ 100.00	\$ 830.00		\$ 25.00	\$ -	\$ -	\$ 75.00	\$ -	\$ -	\$ -	\$ -	\$ -	\$ -	\$ -	\$ -
February	\$	1,450.00	\$ 285.00) \$	-	\$ 55	.00	\$ 320.00	\$ 15.00	\$ -	\$ 90.00	\$ 585.00	\$ -	\$ 100.00	\$ -	\$ -	\$ -	\$ -	\$ -	\$ -	\$ -	\$ -	\$ -	\$ -	\$ -
March	\$	1,187.00	\$ 250.00) \$	-	\$	- :	\$ 187.00	\$ 85.00	\$ -	\$ 80.00	\$ 285.00	\$ -	\$ 300.00	\$ -	\$ -	\$ -	\$ -	\$ -	\$ -	\$ -	\$ -	\$ -	\$ -	\$ -
April	\$	1,472.00	\$ 280.00) \$	-	\$	- :	\$ 307.00	\$ -	\$ 200.00	\$ 30.00	\$ 615.00	\$ -	\$ -	\$ -	\$ -	\$ -	\$ -	\$ 40.00	\$ -	\$ -	\$ -	\$ -	\$ -	\$ -
May	\$	-																							
June	\$	-																							
July	\$	-																							
August	\$	-																							
September	\$	-																							
Annual Total	\$	9,681.00) \$	-	\$ 115		, ,	\$ 320.00	\$ 200.00	\$ 600.00	\$ 2,315.00	\$ -	\$ 967.00	\$ -	\$ -	\$ 75.00		\$ 40.00	\$ -	\$ -				
Annual Average	\$	806.75	\$ 383.57	7 \$	-	\$ 16	.43	\$ 337.71	\$ 45.71	\$ 28.57	\$ 85.71	\$ 330.71	\$ -	\$ 138.14	\$ -	\$ -	\$ 10.71		\$ 5.71	\$ -	\$ -				
2022 Year Prior																									
October	\$	1,585.00	\$ 430.00) \$	25.00	\$ 110	.00	\$ 725.00	\$ 30.00	\$ -	\$ 240.00	\$ -	\$ -	\$ 25.00	\$ -	\$ -	\$ -	\$ -	\$ -	\$ -	\$ -				
November	\$	795.00	\$ 325.00) \$	10.00	\$. :	\$ 340.00	\$ -	\$ -	\$ 120.00	\$ -	\$ -	\$ -	\$ -	\$ -	\$ -	\$ -	\$ -	\$ -	\$ -				
December	\$	1,870.00	\$ 280.00) \$	5.00	\$ 40	.00	\$ 340.00	\$ -	\$ -	\$ 110.00	\$ -	\$ -	\$ 1,095.00	\$ -	\$ -	\$ -	\$ -	\$ -	\$ -	\$ -				
January	\$	225.00	\$ 50.00) \$	15.00	\$ 40	.00	\$ 80.00	\$ -	\$ -	\$ 40.00	\$ -	\$ -	\$ -	\$ -	\$ -	\$ -	\$ -	\$ -	\$ -	\$ -				
February	\$	515.00	\$ 145.00) \$	10.00	\$		\$ 140.00	\$ -	\$ 140.00	\$ 80.00	\$ -	\$ -	\$ -	\$ -	\$ -	\$ -	\$ -	\$ -	\$ -	\$ -				
March	\$	670.00	\$ 260.00) \$	45.00	\$		\$ 220.00	\$ 30.00	\$ -	\$ 115.00	\$ -	\$ -	\$ -	\$ -	\$ -	\$ -	\$ -	\$ -	\$ -	\$ -				
April	\$	660.00	\$ 165.00) \$	35.00		.00	•	\$ -		\$ 60.00	\$ -	\$ -	\$ 100.00	\$ -	\$ -	\$ -	\$ 120.00	\$ -	\$ -	\$ -				
May	\$	1,010.00	\$ 315.00) \$	20.00	\$ 120	.00	\$ 320.00	\$ 75.00	\$ -	\$ 160.00	\$ -	\$ -	\$ -	\$ -	\$ -	\$ -	\$ -	\$ -	\$ -	\$ -				
June	\$	1,475.00	\$ 345.00) \$	80.00	\$ 215	.00	\$ 380.00	\$ 25.00	\$ 150.00	\$ 180.00	\$ -	\$ -	\$ -	\$ -	\$ -	\$ -	\$ -	\$ 100.00	\$ -	\$ -				
July	\$	1,190.00	\$ 420.00) \$	55.00	\$ 80	.00	\$ 400.00	\$ 45.00	\$ -	\$ 190.00	\$ -	\$ -	\$ -	\$ -	\$ -	\$ -	\$ -	\$ -	\$ -	\$ -				
August	\$	1,751.72	\$ 515.00) \$	5.00	\$ 40	.00	\$ 460.00	\$ 120.00	\$ 200.00	\$ 130.00	\$ -	\$ -	\$ 281.72	\$ -	\$ -	\$ -	\$ -	\$ -	\$ -	\$ -				
September	\$	525.00	\$ 140.00) \$	-	\$ 40	.00	\$ 140.00	\$ 90.00	\$ -	\$ 40.00	\$ -	\$ -	\$ 75.00	\$ -	\$ -	\$ -	\$ -	\$ -	\$ -	\$ -				
Annual Total	\$	12,271.72	\$ 3,390.00) \$	305.00	\$ 705	.00	\$ 3,705.00	\$ 415.00	\$ 490.00	\$ 1,465.00	\$ -	\$ -	\$ 1,576.72	\$ -	\$ -	\$ -	\$ 120.00	\$ 100.00	\$ -	\$ -				
Annual Average	\$	1,022.64	\$ 282.50) \$	25.42	\$ 58	.75	\$ 308.75	\$ 34.58	\$ 44.55	\$ 122.08	\$ -	\$ -	\$ 131.39	\$ -	\$ -	\$ -	\$ 10.00	\$ 8.33	\$ -	\$ -				