

PUBLIC SAFETY COMMISSION MEETING TUESDAY, MAY 25, 2021 8:30 AM 300 WEST WAUGH ST

AGENDA

Call to Order

Agenda Approval

Personnel Matters

1. Police Department Life Saving Award, Officer Richard Cook

Approval of Minutes

2. April 27, 2021

Alcohol Applications

3. (2) 2021 Alcohol Applications

Police Department

- 4. Crime/Crash Statistics April 2021
- <u>5.</u> Financial Statistics April 2021

Fire Department

- <u>6.</u> Statistical Report for April, 2021
- <u>7.</u> Financial Report for April, 2021
- 8. Annual Report for 2020

Adjournment

William C Cason III
Chief of Police
CCason@daltonga.gov
www.daltonpd.com
www.cityofdalton-ga.gov/police



Public Safety Commission

Terry Mathis Bill Weaver Anthony Walker Truman Whitfield

DALTON POLICE DEPARTMENT

301 Jones Street, Dalton, Georgia 30720 Phone: 706-278-9085

May 25, 2021

Officer Richard Cook Dalton Police Department 301 Jones St Dalton, GA 30720

Officer Cook,

I am happy to inform you of your selection for the Dalton Police Department Life Saving Award. Your selection was based on your actions the evening of April 6, 2021 when rendering aid to an unconscious female found in the driver's seat of her vehicle in the roadway. Your quick reaction to the situation, recognition of the potential need for Naloxone and use of your training directly led to the preservation of life.

Your actions and performance reflect positively on you and the entire department. Thank you for your willingness to rise to the occasion and provide needed assistance to someone in need.

Best Regards,

William C Cason
Chief of Police



Officer Richard Cook

For your dedication and unselfish acts on April 6, 2021 that directly contributed to the preservation of human life. We are proud of you and your actions. You are a direct reflection of the pride we take in our profession and a great example of the selfless acts that our men and women take to help others.

May 25, 2021

Chief of Police, Cliff Cason

CITY OF DALTON PUBLIC SAFETY COMMISSION MINUTES APRIL 27, 2021

The regular meeting for the Public Safety Commission was held today in the Council Chambers of City Hall. Present were Chairman Terry Mathis, Commissioners Anthony Walker (via Zoom), Truman Whitfield, Bill Weaver, Fire Chief Todd Pangle, Police Chief Cliff Cason, Council member Annalee Harlan, and City Attorney Terry Miller.

AGENDA APPROVAL

On the motion of Commissioner Weaver, second Commissioner Whitfield, the agenda was approved as presented. The vote was unanimous in favor.

PERSONNEL MATTERS

Fire Department – Unit Citations

Fire Chief Todd Pangle recognized and presented a unit citation to Lt. J. Viens, Engineer A. Johnston, Firefighter C. Manly from Engine 2/A along with Firefighter 3 C. Nelson, Engineer A. Brock, Firefighter M. Sams, Firefighter A. Payne from Squad 1/A for assisting Dalton Police Department officers who were being assaulted during an incident on Sunday, April 4, 2021 at the intersection of New Doris and Kate Streets. No motion was needed.

Police Department - Innovation Award

Police Chief Cliff Cason presented the Innovation in Police Service award to Captain Shaun Scott. A description outlining Captain Scott's accomplishment is a part of the minutes. No motion needed.

MINUTES

The Commissioners were presented written copies of the regular called meeting minutes of March 23, 2021. On the motion of Commissioner Whitfield, second Commissioner Walker, the minutes were approved. The vote was unanimous in favor.

(2) 2021 ALCOHOL APPLICATIONS

On the motion of Commissioner Whitfield, second Commissioner Weaver, the Commission approved the following new alcohol application. The vote was unanimous in favor.

1. Business Owner: LRR Investment, LLC

d/b/a: El Rey de Oro

Applicant: Luciano Rodriguez-Ramirez

Business Address: 1531 East Morris St License Type: Pouring Beer (Lounge)

Disposition: New

The following alcohol beverage applicant did not show up to the meeting. The application was postponed for approval until the next regular called PSC meeting.

Business Owner: PMK Business Inc d/b/a: Citgo Food Mart Applicant: Tahmina Khatun

Business Address: 1246 North Thornton Ave

License Type: Package Beer, Package Wine (Convenience Store | Gas Station)

Disposition: New

POLICE DEPARTMENT

Crime and Crash Statistics for March 2021

Police Chief Cliff Cason gave a written and oral summary of the Crime and Crash Statistical Reports for the month of March, 2021. As noted in the written summary, Police Chief Cason reported the rate of Year to Date Part I crimes, decreased by 9.5% when compared to the same month in 2020. Police Chief Cason further reported that during the month, there were 110 non-private property crashes and stated injury crashes decreased when compared to February 2021.

On the motion of Commissioner Walker, second Commissioner Whitfield, the report was approved. The complete report in its entirety is a part of these minutes. The vote was unanimous in favor.

Financial Statistics for March 2021

Police Chief Cliff Cason presented the Financial Report for all divisions within the Dalton Police Department for the month of March, 2021. Police Chief Cason reported the department has expended 20% of their 2021 budget and are under budget and on track for the end of the 2021 fiscal year.

On the motion of Commissioner Whitfield, second Commissioner Walker, the financial report was approved. The complete report in its entirety is a part of these minutes. The vote was unanimous in favor.

Written Directives

Police Chief Cliff Cason presented the following written directive reviews for approval:

•	2.9	Table of Organization
•	4.10	Property and Evidence Policy and Procedure
•	4.11	Transport and Restraint of Prisoners
•	4.12	Report Writing
•	4.13	Traffic Enforcement and Direction
•	4.24	Detection and Arrests of Impaired Drivers
•	7.5	Missing Person
•	7.7	Surveillance and Undercover Procedures
•	7.8	Covert Electronic Recording and Monitoring

On the motion of Commissioner Weaver, second Commissioner Walker, the Commission adopted the Written Directives. The written directives are a part of these minutes. The vote was unanimous in favor.

FIRE DEPARTMENT

Monthly Statistical Report – March 2021

Fire Chief Todd Pangle presented the March 2021 Statistical Report to the Commission. Chief Pangle outlined details of the complete report, that included the Incident Report with 297 Total Responses, a Dollar Value Saved & Loss Analysis, NFPA Fire Experience Survey, and Incident List by Incident Number, Training Division Monthly Report, Fire Safety Division Monthly Report, and the Inspection Summary.

On the motion of Commissioner Whitfield, second Commissioner Walker, the Commissioners approved the Statistical Report for the Fire Department. A copy of the report outlining all incident values is a part of these minutes. The vote was unanimous in favor.

Public Safety Commission 04-27-21 Minutes | Page 3

Monthly Financial Report – March 2021

Fire Chief Todd Pangle presented the Financial Report for the month of March 2021 to the Commission. Chief Pangle stated the department is approximately 4% under budget for the month and on track for the end of the 2021 fiscal year.

On the motion of Commissioner Weaver, second Commissioner Walker, the Commissioners approved the Financial Report for the Fire Department. A copy of the report is a part of these minutes. The vote was unanimous in favor.

Standard Operating Procedures - Review

On the motion of Commissioner Whitfield, second Commissioner Walker, the Commission approved the following Standard Operating Procedure reviews.

• SOP – FO-18 Chief on Call Notification

The vote was unanimous in favor.

ADJOURNMENT

There being no further business to come before the Commissioners, on the motion of Commissioner Whitfield, second Commissioner Weaver, the meeting was adjourned at 9:39 a.m.

	Terry Mathis, Chairman
ATTEST:	
Anthony Walker, Secretary	

2021 ALCOHOL BEVERAGE APPLICATION

PSC TUESDAY MAY 25, 2021 M&C MONDAY JUNE 7, 2021

(2) 2021 ALCOHOL APPLICATIONS

1. Business Owner: Unik Sweet Delights, LLC

d/b/a: Unik Sweet Delights Applicant: Jose Jimenez Lopez

Business Address: 238 N. Hamilton St Suite 1

License Type: Pouring Beer (Limited Service Restaurant)

Disposition: License Addition

2. Business Owner: PMK Business Inc d/b/a: Citgo Food Mart Applicant: Tahmina Khatun

Business Address: 1246 North Thornton Ave

License Type: Package Beer, Package Wine (Convenience Store | Gas Station)

Disposition: New

SUMMARY OF DATA AND CRIME STATISTICS FOR APRIL 2021

General

Part 1 crimes have decreased approximately 4.1% when compared to year to date numbers from April 2020. Part 2 crimes have increased by approximately 15.8% during the same time. Year to date calls for service are 17.2% lower than in 2020. Traffic crashes have increased by approximately 17.1% when compared to last year.

DALTON POLICE DEPARTMENT CRIME STATISTICS

Part I Offenses
Homicide
Rape
Robbery
Aggravated Assault
Burglary
Larceny - Theft
Motor Vehicle Theft
Arson
PART I SUBTOTAL

	INCI	DENTS		С	LEAR	ANCE	S	ARRESTS			
2021 2020					2021 2020					2021	2020
04/21	04/20	YTD	YTD	04/21	04/20	YTD	YTD	04/21	04/20	YTD	YTD
1	0	1	0	0	0	0	1	0	0	0	0
1	0	6	4	1	0	4	2	0	0	1	0
0	2	1	5	0	0	1	4	0	0	0	4
7	5	23	23	3	3	12	16	3	2	11	15
11	8	28	31	4	0	9	2	4	0	9	5
41	42	179	211	12	9	82	70	8	7	62	57
12	6	45	21	3	1	17	6	2	0	7	5
0	0	0	0	0	0	0	0	0	0	0	0
73	63	283	295	23	13	125	101	17	9	90	86

Part 2 Offenses	Total
Code Violation	70
Controlled Substance Offense	53
Warrant Served	52
Traffic Offense	44
Battery/Assault - Non-aggravated	40
Trespass of Real Property	32
Destruct/Damage/Vandalize Property	24
Disorderly Conduct	22
Forgery/Fraud	21
DUI	16

Code violations increased by 49% in April 21 compared to March 2021. Assault/battery violations increase by 67% when compared to March 2021. Calls for service decreased by approximately 12.5% when compared to 2020. Citations showed a significant increase when compared to 2020 numbers.

	April 2021	April 2020
Calls for Service	3,378	3,861
Traffic Crashes	127	59
Citations	860	206

DALTON POLICE DEPARTMENT CRIME DASHBOARD YTD 2017-2021

April 2021

	2017	2018	2019	2020	2021	TREND
Part I Crimes YTD	416	411	373	295	283	
Homicides	0	0	0	0	1	
Rape	6	2	6	4	6	$\overline{}$
Robbery	6	7	2	5	1	
Aggravated Assault	25	12	14	23	23	
Violent Crime Totals	37	21	22	32	31	
Burglary	45	51	35	31	28	
Larceny-Theft	301	314	300	211	179	1
Motor Vehicle Theft	32	22	16	21	45	
Arson	1	3	0	0	0	
Property Crime Totals	379	390	351	263	252	
Violent Crime Clearance	76%	76%	123%	72%	55%	
Property Crime Clearance	38%	37%	48%	30%	43%	→
Part I Arrests	149	128	159	86	90	1
Citations	4,161	4,386	4,849	3,471	3,463	
Calls for Service	13,268	13,486	15,549	15,578	12,897	
Traffic Crashes	468	471	492	385	451	

Analysis

In the year to date 2021 there have been 283 Part 1 crimes reported versus 295 in 2020 which shows an approximate decrease of 4.1%. Motor vehicle thefts have increased significantly since last year.

There have been 31 violent crimes reported 2021 YTD compared to 32 reported violent crimes YTD 2020. There has been only one robbery reported in 2021 compared to five last year. Year to date property crimes have shown a decrease of approximately 4.2% when compared to 2020 YTD statistics.

Based on the statistics from the previous five years, property crime numbers are lower than the average. Violent crime numbers are slightly above than the five-year average.

DALTON POLICE DEPARTMENT CRIME STATISTICS

									ADDECTO			
		INC	DENTS		С	LEAR	ANCE			ARR	RESTS	0000
	04/04	04/00	2021 VTD	2020 VTD	04/04	04/00	2021	2020 VTD	04/04	04/00	2021	2020
Dart I Officer	04/21	04/20	YTD	YTD	04/21	04/20	YTD	YTD	04/21	04/20	YTD	YTD
Part I Offenses			-									
Homicide	1	0	1	0	0	0	0	1	0	0	0	0
Rape	1	0	6	4	1	0	4	2	0	0	1	0
Robbery	0	2	1	5	0	0	1	4	0	0	0	4
Aggravated Assault	7	5	23	23	3	3	12	16	3	2	11	15
Burglary	11	8	28	31	4	0	9	2	4	0	9	5
Larceny - Theft	41	42	179	211	12	9	82	70	8	7	62	57
Motor Vehicle Theft	12	6	45	21	3	1	17	6	2	0	7	5
Arson	0	0	0	0	0	0	0	0	0	0	0	0
PART I SUBTOTAL	73	63	283	295	23	13	125	101	17	9	90	86
Part II Offenses												
Other Assaults - not agg.	40	37	124	139	40	26	109	88	33	22	79	80
Forgery/Counterfeiting	4	6	19	17	1	2	3	8	1	0	2	3
Fraud	17	15	65	62	18	3	29	13	16	2	23	10
Embezzlement	0	0	0	0	0	0	0	1	0	0	0	1
Stolen Property	1	3	4	7	1	14	1	14	0	14	0	14
Vandalism	24	17	99	83	5	4	31	24	3	4	13	23
Weapons Violations	3	2	18	11	1	2	20	17	1	2	18	17
Commercial Sex	0	0	0	0	0	0	0	0	0	0	0	0
Other Sex Offenses	3	1	17	12	1	0	7	9	0	0	3	5
Drug Sales	12	1	38	20	8	1	31	37	8	1	31	32
Drug Possession	41	16	144	77	39	12	148	68	37	10	125	63
Gambling	0	0	0	0	0	0	0	0	0	0	0	0
Offenses Against												
Family/Children	3	5	19	23	3	5	13	17	3	5	11	16
Liquor Violations	1	6	22	15	0	2	17	8	0	2	16	7
Drunkenness	16	5	28	29	17	5	32	31	17	5	32	31
Other Disorderly Conduct	22	20	67	77	22	7	54	40	15	7	40	37
j												
Curfew Violations	4	3	7	5	2	1	4	3	2	0	3	2
All Other Offenses	260	223	984	891	214	67	1035	$\overline{}$	197	59	915	472
DUI	16	6	91	40	16	5	90		16	5	89	42
Human Trafficking	0	0	0	0	0	0		0	0	0	0	0
								-				
PART II SUBTOTAL PART I AND II TOTAL	467 540	366 429	1746 2029	1508 1803	388 411	156 169	1624 1749	907	349 366	138 147	1400 1490	855 941
	540			1003				1000	300	14/		
<u>Crashes</u>	4/20	2021 <u>YTD</u>	2020 <u>YTD</u>		Enforc	ement	8	1	4/21	4/20	2021 YTD	2020 VTD
								Į.				YTD
Public Roadway 127	59	451	385				Citatio	,	561	206	2,193	1,971
044 0-11-	2 004	40.007	45 E70				Warnin	ngs	299	0	1,270	1,50 1
911 Calls 3,378	3,861	12,897	15,578				Totals		860	206	3,463	3,47

Summary of Significant Events for April 2021

During the month of April 2021 there was one homicide. Subjects were in a disturbance at a bar on Market St which ended in one subject being shot and crashing his vehicle. The subject later died as a result of the shooting. Detectives worked to identify the suspect and later located the subject in the Atlanta area where he was arrested and charged. There were seven aggravated assaults reported during April 2021. There were eleven burglaries reported.

21-002361 Homicide

933 Market St.

On April 25, 2021, officers responded to a disturbance at the Oyster Pub. Dispatch later advised shots had been fired outside of the business. While responding to the scene officers were advised one male had been shot and had fled the scene, but crashed his vehicle near the Dollar Tree just south of the Oyster Pub. When officers arrived, the scene was secured and officers were advised the shooter had left the scene. The victim in the crashed vehicle was laying on the curb next to his vehicle which had flipped and on its side. Aid was rendered to the male subject by officers and a female on scene that was a nurse.

During the investigation the suspect was identified and discovered to have fled the area. The suspect was located in a hotel in the Atlanta area. With cooperation from officers in the hotel's jurisdiction, the suspect was arrested for the murder of the victim.

21-001896 Aggravated Assault

645 S Hamilton St.

The complainant reported that a white male in his twenties, wearing a mask, was inside one of the trucks on the property. When the complainant approached the subject, the subject pointed a gun at the complainant. The complainant advised the suspect left in a grey passenger car. During the investigation a potential suspect was identified.

21-001952 Overdose

W Walnut Ave @ Chick-fil-a

An officer located a vehicle that was stopped in the roadway with a female driver that was unconscious. It was determined that the female was not breathing but did have a rapid pulse. Due to these factors, the decision was made by the officer to administer Naloxone. After about two to three minutes, the female spontaneously started breathing. Within a few seconds she was fully conscious and alert and provided the officer with a name, but that may be false information. She was seen by HEMS but she refused treatment and they were not able to accurately identify her before she left the scene.

21-002042 Burglary

626 4th Avenue

The complainant reported that subjects were trespassing in a vacant apartment. When officers went to the door, they observed visible damage and could hear subjects inside of the apartment. Entry was made and officers came into contact with three subjects. All subjects were charged with burglary and criminal trespass. One of the subjects was also charged with possession of methamphetamine.

21-002089 Aggravated Assault

1898 Summit Dr

Officers were dispatched to the above address in reference to a disturbance. Officers were advised that a male subject was in some type of mental crisis or drug induced state. The subject had assaulted people at the residence and was walking around outside with a handgun. The subject was also threatening to kill law enforcement when they arrived on scene. While officers were responding the subject began walking through the complex yelling and shouting at people. Officers received several more calls during this time frame. All stated that he was agitated, yelling, and that he had a gun in his hand. As officers went on scene they found the subject chasing two other subjects threatening to kill them. The officers exited their vehicles and instructed the subject to get on the ground. They could see a handgun in his waistband. The subject complied and was taken into custody without further incident. The subject was charged with multiple felonies.

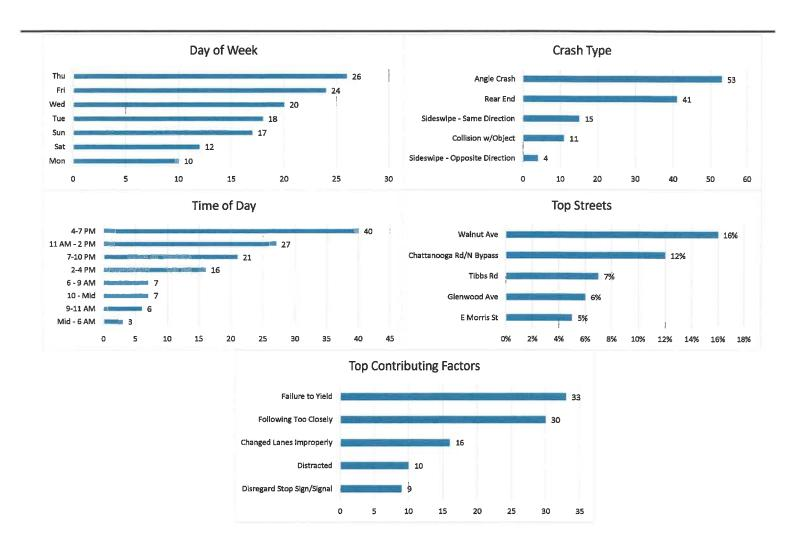
21-002183 Aggravated Assault

809 S Thornton Ave

Officers responded to this location in reference to a subject in a dark pickup truck threatening the caller with a gun. The suspect vehicle was described as a black GMC Sierra occupied by an older, bald, white male that had pointed a handgun at the original complainants. The case is currently active.

April 2021 Crash Statistics

In April 2021 there were 127 non-private property crashes reported. Injury crashes and total injuries increased when compared to March 2021. Angle and rear end crashes were the most prevalent during April 2021. Failure to yield was the leading contributing factor in injury crashes, while following too closely was the leading factor in non-injury crashes. Walnut Ave had the highest number of crashes, while Chattanooga Rd had the highest number of injuries.



127 Crashes Reported in April 2021

- There were 17 more crashes than in March 2021.
 - 23 crashes reported in which injuries occurred.
 - o That is one injury crash for every 5.5 crashes reported.
 - Multiple injuries were reported in 6 crashes.
- Total Injuries Reported
 - 31 injuries were reported.
 - o 1 serious injury was reported.
 - 0 fatalities were reported.

Top 5 Streets

- Walnut Ave
 - o 21 Total Crashes
 - o 15.5 % of Total Crashes
 - o 9.7 % of Injuries Reported (3 Injuries Reported on the Roadway)
- Chattanooga Rd/N Bypass
 - o 15 Total Crashes
 - o 11.8 % of Total Crashes
 - o 19.4 % of Injuries Reported (6 Injuries Reported on this Roadway)
- Tibbs Rd
 - 9 Total Crashes
 - o 7.1 % of Total Crashes
 - o 6.5 % of Injuries Reported (2 Injuries Reported on this Roadway)
- Glenwood Ave
 - o 8 Total Crashes
 - o 6.3 % of Total Crashes
 - o 12.9 % of Injuries Reported (4 Injuries Reported on the Roadway)
- E Morris St
 - o 8 Total Crashes
 - o 6.3 % of Total Crashes
 - o 12.9 % of Injuries Reported (4 Injuries Reported on the Roadway)

Crashes Involving DUI

• 6 Reported Crashes involving DUI

Crashes Involving Speed

4 Reported Crashes involving Speed (Includes Too Fast for Conditions)

Crashes Involving Distracted or Inattentive Driver

10 Crashes Reported with Distracted or Inattentive Driver

Crashes Involving Drivers Following One Another Too Closely

30 Crashes Reported involving Following Too Closely

Crashes by Type

- Angle 53 / 41.73%
- Rear End 41/32.28%
- Sideswipe Same Direction 15 / 11.81%
- Collision with an Object 11 / 8.66%
- Sideswipe Opposite Direction 4/3.15%

Days of the Week

- 10 crashes occurred on Mondays
- 18 crashes occurred on Tuesdays
- 20 crashes occurred on Wednesdays
- 26 crashes occurred on Thursdays
- 24 crashes occurred on Fridays
- 12 crashes occurred on Saturdays
- 17 crashes occurred on Sundays

Time of Day

- 0000-0559 3
- 0600-0859 7
- 0900-1059 6
- 1100-1359 27
- 1400-1559 16
- 1600-1859 40
- 1900-2159 21
- 2200-2359 7

Top Contributing Factors

- Failure to Yield: 33 (25.98 % of all crashes)
- Following Too Closely: 30 (23.62 % of all crashes)
- Changed Lanes Improperly: 16 (12.60 % of all crashes)
- Distracted: 10 (7.87 % of all crashes)
- Changed Lanes Improperly: 9 (7.09 % of all crashes)

Based on the crash data from March 2021, Selective Enforcement Details were conducted in the following areas in April 2021:

- Walnut Ave
- o Glenwood Ave

There were 10 total Enforcement Details conducted in April 2021, resulting in 119 total violations being identified.

Comparing the crash data compiled and the enforcement activities conducted for the month of April 2021, details will be conducted in May 2021 in the following areas:

- Walnut Ave
- o Chattanooga Rd
- o Glenwood Ave

SUMMARY OF THE FINANCIAL STATISTICS FOR APRIL 2021

The police department budget is on track for FY 2021, and we have expended approximately 30% of our 2021 budget at this point in the budget cycle. Because of multiple vacant positions, we are currently on track to be under budget for the year.

At this time, we believe sufficient funds are available within our existing budget to cover our current operating costs for the remainder of the year.

Tyler etp solution 1 P 1 1 1 1 1 1 1 1 1	AVALLABLE PCT EXPENDED ENCUMBRANCES BUDGET USED	7.35 7.35 7.36
	REVISED BUDGET YTD EXPE	385,300 29,600 29,600 4,000 175,200 41,600 41,600 41,600 41,600 41,600 13,20 45,000 13,20 13,20 13,20 13,20 13,20 13,20 13,20 13,20 13,20 13,20 13,20 14,000 15,800 17,800 1
REPORT	L TRANFRS/ ADJSTMTS	
The City of Dalton YEAR-TO-DATE BUDGET	ORIGINAL APPROP	385,36 17,500 11,500 11,500 11,500 12,000 13,500 14,000 1
05/07/2021 10:31 628mlope	FOR 2021 99 ACCOUNTS FOR: 0010 GENERAL FUND - OPERATING	141501 PD ADMINISTRATION 141501 000011 SALARIES-REGULAR 141501 000016 SALARY - BONUS 141501 000020 FICA 141501 000020 FICA 141501 000032 PENSION - DB PLAN 141501 000033 PENSION - STATE 141501 000040 HOSPITALIZATION I 141501 000040 HOSPITALIZATION I 141501 000040 FE LIFE & DISABIL 141501 000045 E LIFE & DISABIL 141501 000010 OFFICE EQUIPMENT 141501 000110 TELEPHONE 141501 000130 VEHICLE EXPENSES 141501 000130 VEHICLE EXPENSES 141501 000140 COPPIER RENTAL/SUP 141501 000150 PRINTING 141501 000160 LEGAL FEES 141501 000440 SUPPLIES 141501 00045 CICTHING ALLOWANC 141501 00045 CICTHING ALLOWANC 141501 001030 COMPUTER SOFTWARE 141501 001030 COMPUTER SOFTWARE 141501 001030 PRESIS

						E :	unis
05/07/2021 10:31 628mlope	The City of Dalton YEAR-TO-DATE BUDGET R	REPORT				25	P 2 glytdbud
FOR 2021 99 ACCOUNTS FOR: 0010 GENERAL FUND - OPERATING	ORIGINAL	TRANFRS/ ADJSTMTS	REVI SED BUDGET	YTD EXPENDED	ENCUMBRANCES	AVALLABLE BUDGET	PCT
141503 PD PATROL							
141503 000010 SAIGRIES-REGULAR 141503 000011 SALARIES OVERTIME 141503 000016 SALARY - BONUS 141503 000020 FICA 141503 000020 FICA 141503 000032 PENSION - DB PLAN 141503 000040 HOSPITALIZATION I 141503 000040 HOSPITALIZATION E 141503 000040 HOSPITALIZATION E 141503 001040 HOSPITALIZATION E 141503 001410 DUES/FEES/SUBSCRI 141503 001660 COMMUNICATION E 141503 001990 MISCELIANEOUS	3,466,600 270,000 291,000 291,000 101,000 100,000 1	000000000000000000000000000000000000000	3,466,600 270,000 1777,000 291,000 201,500 101,700 109,000	1,015,027.27 13,921.06 75,000.00 79,310.22 43,777.61 105,750.12 8,200.04 183,039.00 26,609.61 19,118.06 19,997.41 32,236.98 1,024.88 1,024.88 1,024.88 1,024.25 4,042.00 124.00 124.00	000 000 000 000 1,373.77 1,116.00 1,185.40 1,185.40 294.15 595.00 351.82 351.82	2,451,572.73 71,078.94 190,689.78 133,2699.78 185,249.88 327,961.00 13,7961.00 12,999.96 12,999.96 12,090.39 12,991.00 12,053.02 125,053.02 1,782.48 1,850.00 1,666.00 1,500.00 2,371.94	01000000000000000000000000000000000000
TOTAL PD PATROL	5,489,200	0	5,489,200	1,611,010.46	7,833.65	3,870,355.89	29.5%

ORT SERVICES SALARIES-REGULAR SALARIES-PART TIM SALARY - BONUS FICA FENSION PENSION - DB PLAN PENSION - STATE HOSPITALIZATION I EE LIFE & DISABIL WORKER COMPENSATI TRAINING EXPENSES VEHICLE EXPENSES	DRIGINAL APPROP 524,500 7,500 7,200 41,200 27,600 94,900 88,400 18,400 3,000	TRANFRS/ ADJSTMTS 0 0 0 0 0 0 0 0 0 0 0 0 0 0 0 0 0 0	VI VI VI VI VI VI VI VI VI VI	7 PE NO 12 P	ENCOMBRANCES .00 .00 .00 .222.72 .00 .00 .00 .00	XAILABL BUDGET 2,373.3 2,000.00 6,709.9 6,709.9 7,234.1 7,234.1 7,234.1 1,914.4 1,016.6 9,046.6	FU
UTILITIES GAS & OIL SUPPLIES CLEANING ALLOWANC CLOTHING ALLOWANC UNIFORMS OFFICE SUPPLIES MEALS DUES/FEES/SUBSCRI CREDIT CARD & BAN APPLICANT TESTING COMMUNITY SERVICE 15048 COM SCVS - D MISCELLANEOUS CAPITAL OUTLAY <	84 7,000 7,000 7,000 7,000 7,000 7,000 7,000 7,000 7,000 7,000	000000000000000000000000000000000000000		UU880 45 UL084 4	01 04 85 49 000.000 0000000000000000000000000000	34,934,69 6,437,36 2,098,50 2,485,63 3,485,63 1,417,85 1,417,85 1,552,56 1,560,00 1,500,00	21 1 12 & 201 L182 28 2L700 L 0.4.0001000000 L 8.8.8.8.8.8.8.8.8.8.8.8.8.8.8.8.8.8.8.

34.0% 29.8%

P glytdbud		AVAILABLE PCT BUDGET USED	14.346.06 6.496.995.73 29.8%
		ENCUMBRANCES	14.346.06 6.
		YTD EXPENDED	9,258,400 2,747,058.21
		REVISED BUDGET	9,258,400
REPORT		TRANFRS/ ADJSTMTS	0
The City of Dalton YEAR-TO-DATE BUDGET RE		ORIGINAL	9,258,400
The City YEAR-TO-D			GRAND TOTAL
05/07/2021 10:31 628mlope	FOR 2021 99		

05/07/2021 10:32 628mlope	The City of Dalton	REPORT					in an solution P 1 glytdbud
FOR 2021 99 ACCOUNTS FOR: 0210 CONFISCATED ASSETS	ORIGINAL	TRANFRS/ ADJSTMTS	REVISED BUDGET	YTD ACTUAL	ENCUMBRANCES	AVAILABLE BUDGET	PCT
210001 REVENUES							
210001 351102 JUSTI FORFEIT JUST 210001 351102 TREAS FORFEIT TREA 210001 351103 STATE DRUG SELZURE 210001 361100 STATE INTEREST TRE 210001 361100 TREAS INTEREST TRE 210001 392100 STATE PROCEEDS FRO	-20,000 -20,000 -60,000 -800 -10,000	000000	- 10,000 - 10,000 - 10,000 - 10,000	.00 -14,514.00 -43.36 -10.74	000000	-20,000.00 -20,000.00 -45,486.00 -756.64 -189.00	2 4.0.0.0 0.0.24.4.0 % % % % % % % %
TOTAL REVENUES	-111,000	0	-111,000	-21,918.10	00.	-89,081.90	19.78

						E	unis
05/07/2021 10:32 The City 628mlope YEAR-TO-I	of Dalton NATE BUDGET	REPORT					P 2 glytdbud
FOR 2021 99							
ACCOUNTS FOR: 0210 CONFISCATED ASSETS	ORIGINAL APPROP	TRANFRS/ ADJSTMTS	REVISED BUDGET	YTD ACTUAL	ENCUMBRANCES	AVAILABLE BUDGET	PCT USED
210415 EXPENDITURES							
000000	2.000	C	000 6	ć	C	(;
000120 STATE	18,000	00	100	000		2,000.0	00
001990 JUSTI	7,2	00	12,500	1,084.00	511.20	000	12.8%
001990	7,000	00	7,000	000.	000.	000	» »
021910 STATE	27,000	00	27,000	5,164,60	00.	500.0	0
021910 TREAS 039980 JUSTI	500	00	ે ત		000	500.0	.0.
CAPITAL	19,200	000	19,200	000.	000	19,000.00 4,300.00	
TOTAL EXPENDITURES	111,000	0	111,000	6,248.60	511.20	,240	% H
TOTAL CONFISCATED ASSETS	0	0	0	-15,669.50	511.20	15,158.30	100.0%
TOTAL REVENUES TOTAL EXPENSES	JES -111,000 JES 111,000	00	-111,000 111,000	-21,918.10 6,248.60	.00	-89,081.90 104,240.20	

05/07/2021 10:32 628mlope	The City of Dalton YEAR-TO-DATE BUDGET		REPORT			A PA		P 3 glytdbud
FOR 2021 99								
		APPROP	TRANFRS/ ADJSTMTS	REVISED BUDGET	YTD ACTUAL	ENCUMBRANCES	AVAILABLE BUDGET	PCT USED
	GRAND TOTAL	0	0	0	-15,669,50	511.20	15 158 30 100 0%	000

	2		distribe
16	Ž,		HIG
r			8
÷			
Ę	-		
9	-		E
i	ä		
e	Q		
4	k	J	٩
ς	ď		ń
			nw

05/07/2021 10:32 The City 628mlope YEAR-TO-I	The City of Dalton YEAR-TO-DATE BUDGET REPORT	PORT					TUNIS:
FOR 2021 99							
ACCOUNTS FOR: 0370 CAPITAL ACQUISITION FUND	ORIGINAL APPROP	TRANFRS/ ADJSTMTS	REVISED BUDGET	YTD EXPENDED	ENCUMBRANCES	AVAILABLE BUDGET	PCT USED
370005 EXPENDITURES							
370005 039990 CAPITAL OUTLAY 370005 039990 610 CAPITAL OUTLAY	800,000	00	800,000	4,120.00	000:	800,000.00	100.0%
TOTAL EXPENDITURES	800,000	0	800,000	4,120.00	00*	795,880.00	(7)
TOTAL CAPITAL ACQUISITION FUND	800,000	0	800,000	4,120.00	00.	795,880.00	· · ·/›
TOTAL EXPENSES	800,000	0	800,000	4,120.00	00*	795,880.00	

₽	Ľ	
	E	0.5
	ᆮ	ili:
	E	
	=	
	gp.	
뤅	Ŋ.	
ß,	Ħ	a
	24	

05/07/2021 10:32 628mlope	The City of YEAR-TO-DATE	of Dalton ATE BUDGET REPORT	PORT				<u>A 50</u>	P 2 glytdbud
FOR 2021 99								
		ORIGINAL APPROP	TRANFRS/ ADJSTMTS	REVISED BUDGET	YTD EXPENDED	ENCUMBRANCES	AVAILABLE BUDGET	PCT USED
	GRAND TOTAL	800,000	0	800,000	4,120.00	00.	795,880.00	%
	*		END OF REPORT - Generated by Martha Lopez **	ed by Martha	Lopez **			

DALTON POLICE DEPARTMENT REVENUE ACCOUNT DEPOSITS YEAR-TO-DATE

SALES ON Records SALES ON									
SALES ON GOV DEALS Records FEBOTTS GEARS FEBOTTS ALARMING FEBOTTS DRAVING FEBOTTS SOUND FORMITS GOV DEALS 1,360.00 1,705.00 3,350.00 0.00 0.00 15.00 0.00 0.00 0.00 0.00 0.00 60.00 60.00 0.00 0.00 0.00 0.00 160.00 0.00 0.00 0.00 0.00 0.00 45.00 0.00 0.00 0.00 0.00 0.00 45.00 0.00 0.00 0.00 0.00 0.00 15.00 0.00 0.00 0.00 0.00 0.00 15.00 0.00 0.00 0.00 0.00 0.00 0.00 15.00 0.00 <td< th=""><th>SOUND</th><th>0</th><th></th><th>GRANT</th><th>I. I. TASK</th><th>S</th><th>DALTON</th><th></th><th></th></td<>	SOUND	0		GRANT	I. I. TASK	S	DALTON		
0.00 1,360.00 1,705.00 0.00 0.00 15.00 30.00 0.00 0.00 60.00 60.00 0.00 0.00 160.00 160.00 0.00 0.00 45.00 45.00 0.00 0.00 15.00 0.00 0.00 0.00 45.00 0.00 0.00 0.00 15.00 15.00 0.00 0.00 15.00 15.00 0.00 0.00	PERMITS	œ	*		NAME OVERTIME	E COVERTIME	PUBLIC	PROPERTY	TOTAL
15.00 30.00 60.00 60.00 60.00 15.00 160.00 45.00 30.00 15.00 30.00 45.00 30.00 15.00 15.00 15.00 15.00	0.00 525.00	33.43	35.00	0.00	0.00 0.00	2,040.35	0.00	0.00	9,048.78
15.00 30.00 60.00 60.00 15.00 160.00 45.00 30.00 45.00 15.00 45.00 45.00 45.00 45.00 15.00 15.00 15.00									
30.00 60.00 60.00 15.00 160.00 60.00 45.00 30.00 30.00 30.00 30.00 45.00 30.00 30.00 45.00	20.00								65.00
60.00 60.00 15.00 160.00 60.00 45.00 30.00 30.00 15.00 45.00 15.00 15.00									30.00
60.00 15.00 160.00 60.00 45.00 30.00 30.00 15.00 45.00 15.00 15.00 15.00									60.00
15.00 160.00 60.00 45.00 30.00 30.00 15.00 30.00 45.00 15.00									60.00
160.00 60.00 45.00 30.00 30.00 15.00 30.00 45.00 15.00									15.00
60.00 45.00 30.00 30.00 15.00 45.00 15.00									160.00
45.00 30.00 45.00 30.00 30.00 30.00 45.00									80.00
30.00 45.00 30.00 30.00 30.00 45.00									45.00
45.00 30.00 15.00 30.00 45.00									30.00
30.00 15.00 30.00 45.00									45.00
15.00 30.00 30.00 45.00									30.00
									655.00
									15.00
									30.00
									30.00
									45.00
4/30/2021									15.00
			15.00						15.00
APRIL 0.00 685.00 655.00 0.00 0.00 0.00	0.00 50.00	00:00	15.00	0.00	0.00 00.00	0.00	00.0	0.00	1,405.00
CUM 0.00 2,045.00 2,360.00 3,350.00 0.00 0.00 5	0.00 575.00	33.43	50.00	0.00	0.00 00.00	2,040.35	00.00	00:00	10,453.78
			**04/30/21	**04/30/21 - Golf Cart Fee	ee				
0.48	GOV DEALS				<u>წ</u>	GOV DEALS			
TREASURY - Federal Forfeiture Funds: 27,262.92 SALE OF AS	SALE OF ASSETS		NONE		SALE	SALE OF ASSETS		NONE	
State Drug Seizure Funds: 106,719.37 VEHICLE	VEHICLES				ਚ —	CELL PHONES			

		STATE DRUG SEIZURES (Funds)			
Date	Case Number	Remarks	Deposit	Expenditure	January 1, 2020 Starting Balance
					107,968.86
1/22/2021	20-003790	Sparks Seizure	800.00		108,768.86
1/22/2021	20-007159	Sanchez-Romero Seizure	2,565.00		111,333.86
1/22/2021	20-005778	Storey Seizure	1,890.00		113,223.86
1/29/2021		Interest Credit	13.91		113,237.77
2/8/2021	PO 21020040	DA's Office - Bonds Seizure Court Cost		106.00	113,131.77
2/8/2021	PO 21020041	Clerk's Office - Bonds Seziure Court Cost		82.00	113,049.77
2/8/2021	PO 21020043	DA's Office - Denton Seizure Court Cost		89.40	112,960.37
2/8/2021	PO 21020044	Clerk's Office - Denton Sezire Court Cost		82.00	112,878.37
2/8/2021	PO 21020045	Verizon Wireless - Dec 10 - Jan 09 Cell Phones		1,684.94	111,193.43
2/8/2021	PO 21021001	DA's Office - Sparks Seizure Court Cost		80.00	111,113.43
2/8/2021	PO 21021002	Clerk's Office - Sparks Seizure Court Cost		82.00	111,031.43
2/8/2021	PO 21021003	DA's Office - Sanchez-Romero Seizure Court Cost		256.50	110,774.93
2/8/2021	PO 21021004	Clerk's Officer - Sanchez-Romero Seizure Court Cost		82.00	110,692.93
2/26/2021		Interest Credit	13.69		110,706.62
3/11/2021	PO 21021005	Verizon Wireless - Jan 10 - Feb 09 Cell Phones		1,703.39	109,003.23
3/12/2021	PO 21021006	DA's Office - Quinn Seizure Court Cost		62.60	108,940.63
3/12/2021	PO 21021007	Clerk's Office - Quinn Seizure Court Cost		82.00	108,858.63
3/12/2021	PO 21021008	DA's Office - Mendiola Seizure Court Cost		356.90	108,501.73

Page 1 of 1

106,689.58 106,705.34 106,719.37

82.00

15.76

Clerk's Office - Mendiola Seizure Court Cost Verizon Wireless - Feb 10 - Mar 09 Cells Phones

PO 21021009 PO 21021010

3/12/2021

3/31/2021 4/30/2021

Interest Credit Interest Credit

	January 1, 2020 Starting Balance	0.48	0.48	0.48	0.19	0.18					
	Expenditure										
	Deposit										
Federal Forfeitures Fund Justice Funds	Remarks		Balance	Balance	Balance	Balance					
	Case Number										
	Date	1,00,0001	1/29/2021	2/26/2021	3/31/2021	4/30/2021					

	January 1, 2020 Starting Balance	27,248.60	27,252.06	27,255.40	27.259.34	27.262.92					
	Expenditure										
	Deposit		3.46	3.34	3.94	3.58					
Federal Forfeitures Fund Treasury Funds	Remarks		Interest Credit	Interest Credit	Interest Credit	Interest Credit					
	Case Number										
	Date		1/29/2021	2/26/2021	3/31/2021	4/30/2020					

Dalton, GA

This report was generated on 5/19/2021 8:30:23 AM



Incident Statistics

Zone(s): All Zones | Start Date: 04/01/2021 | End Date: 04/30/2021

	J4/01/2021 End Date. 04/30/20						
	INCIDEN	IT COUNT					
INCIDEN	IT TYPE	#	INCIDENTS				
EM			226				
FIF			101				
T01			327				
		ORTS (N2 and N3)					
APPARATUS	# of APPARATUS TRANSPORTS	# of PATIENT TRANSPO	ORTS TOTAL # of PATIENT CONTACTS				
TOTAL							
PRE-INCIDE	ENT VALUE		LOSSES				
\$759,0			\$32,300.00				
		HECKS					
736 - CO detector activa			1				
T01			1				
	MUTUAL AID						
Aid 7			Total				
Aid G Aid Re			5				
Ald Re		DING CALLS					
# OVERL		PING CALLS % OVERLAPPING					
# OVERL		% OVERLAPPING 29.05					
		29.05 ESPONSE TIME (Dispatch to Arrival)					
Station		MS	FIRE				
Station 1			0:05:09				
		14:21					
Station 2		14:52	0:05:28				
Station 3		14:00	0:05:48				
Station 4		14:33	0:05:18				
Station 5	0:0	4:22	0:05:45				
	AVERA	GE FOR ALL CALLS	0:04:33				
LIGH	TS AND SIREN - AVERAGE T	URNOUT TIME (Dispatch t	o Enroute)				
Station	E	MS	FIRE				
Station 1	0:0	1:10	0:01:20				
Station 2	0:0	1:15	0:01:31				
Station 3	0:0	1:14	0:01:06				
Station 4		1:14	0:01:29				
			5.5.1.26				

Only Reviewed Incidents included. EMS for Incident counts includes only 300 to 399 Incident Types. All other incident types are counted as FIRE. CO Checks only includes Incident Types: 424, 736 and 734. # Apparatus Transports = # of incidents where apparatus transported. # Patient Transports = All patients transported by EMS. # Patient Contacts = # of PCR contacted by apparatus. This report now returns both NEMSIS 2 & 3 data as appropriate. For overlapping calls that span over multiple days, total per month will not equal Total count for year.



 Station 5
 0:00:46
 0:01:07

 AVERAGE FOR ALL CALLS
 0:01:11

 AGENCY
 AVERAGE TIME ON SCENE (MM:SS)

 Dalton Fire Department
 16:38



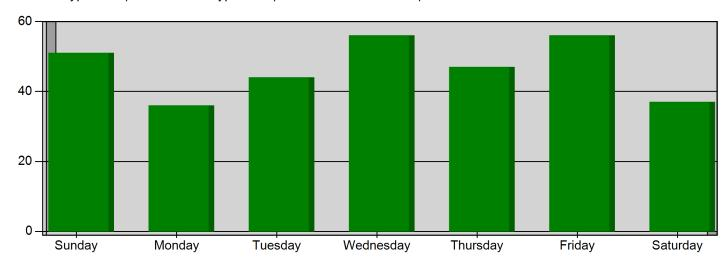
Dalton, GA

This report was generated on 5/19/2021 8:32:01 AM



Incidents by Day of the Week for Date Range

Start Incident Type: 100 | End Incident Type: 911 | Start Date: 04/01/2021 | End Date: 04/30/2021



DAY OF THE WEEK	# INCIDENTS
Sunday	51
Monday	36
Tuesday	44
Wednesday	56
Thursday	47
Friday	56
Saturday	37

TOTAL 327

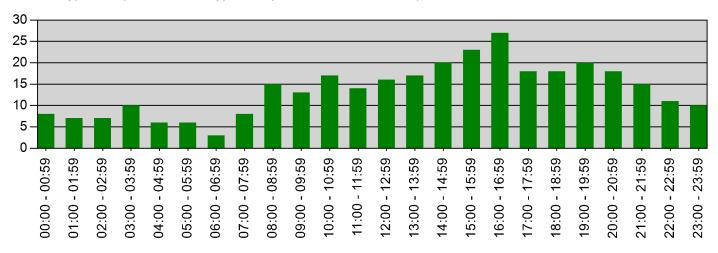
Dalton, GA

This report was generated on 5/19/2021 8:32:37 AM



Incidents per Hour for Incident Type Range for Date Range

Start Incident Type: 100 | End Incident Type: 911 | Start Date: 04/01/2021 | End Date: 04/30/2021



HOUR	# of CALLS
00:00 - 00:59	8
01:00 - 01:59	7
02:00 - 02:59	7
03:00 - 03:59	10
04:00 - 04:59	6
05:00 - 05:59	6
06:00 - 06:59	3
07:00 - 07:59	8
08:00 - 08:59	15
09:00 - 09:59	13
10:00 - 10:59	17
11:00 - 11:59	14
12:00 - 12:59	16
13:00 - 13:59	17
14:00 - 14:59	20
15:00 - 15:59	23
16:00 - 16:59	27
17:00 - 17:59	18
18:00 - 18:59	18
19:00 - 19:59	20
20:00 - 20:59	18
21:00 - 21:59	15
22:00 - 22:59	11
23:00 - 23:59	10
TOTAL:	327

Dalton, GA

This report was generated on 5/19/2021 8:33:05 AM



Incident Type Count per Station for Date Range

Start Date: 04/01/2021 | End Date: 04/30/2021

INCIDENT TYPE	# INCIDENTS
Station: 1 - STATION 1	·
221 - Overpressure rupture of air or gas pipe/pipeline	1
251 - Excessive heat, scorch burns with no ignition	2
311 - Medical assist, assist EMS crew	81
322 - Motor vehicle accident with injuries	5
324 - Motor vehicle accident with no injuries.	4
444 - Power line down	1
445 - Arcing, shorted electrical equipment	1
522 - Water or steam leak	1
553 - Public service	1
611 - Dispatched & cancelled en route	10
622 - No incident found on arrival at dispatch address	3
651 - Smoke scare, odor of smoke	3
671 - HazMat release investigation w/no HazMat	1
732 - Extinguishing system activation due to malfunction	1
735 - Alarm system sounded due to malfunction	1
743 - Smoke detector activation, no fire - unintentional	1
745 - Alarm system activation, no fire - unintentional	2

Incidents for 1 - Station 1: 119

Station: 2 - STATION 2	
111 - Building fire	1
131 - Passenger vehicle fire	1
311 - Medical assist, assist EMS crew	35
322 - Motor vehicle accident with injuries	4
323 - Motor vehicle/pedestrian accident (MV Ped)	1
324 - Motor vehicle accident with no injuries.	5
411 - Gasoline or other flammable liquid spill	1
611 - Dispatched & cancelled en route	9
622 - No incident found on arrival at dispatch address	2
651 - Smoke scare, odor of smoke	2
735 - Alarm system sounded due to malfunction	1
745 - Alarm system activation, no fire - unintentional	2
813 - Wind storm, tornado/hurricane assessment	1
# Incidents for 2 - Station 2:	65

Only REVIEWED incidents included.



INCIDENT TYPE	# INCIDENTS
ation: 3 - STATION 3	
113 - Cooking fire, confined to container	1
311 - Medical assist, assist EMS crew	38
322 - Motor vehicle accident with injuries	4
324 - Motor vehicle accident with no injuries.	2
412 - Gas leak (natural gas or LPG)	1
463 - Vehicle accident, general cleanup	1
611 - Dispatched & cancelled en route	11
622 - No incident found on arrival at dispatch address	1
651 - Smoke scare, odor of smoke	1
735 - Alarm system sounded due to malfunction	1
736 - CO detector activation due to malfunction	1
743 - Smoke detector activation, no fire - unintentional	4
745 - Alarm system activation, no fire - unintentional	1
# Incidents for 3 - Station 3	67
ition: 4 - STATION 4	
131 - Passenger vehicle fire	1
151 - Outside rubbish, trash or waste fire	1
210 - Overpressure rupture from steam, other	1
251 - Excessive heat, scorch burns with no ignition	1
311 - Medical assist, assist EMS crew	21
322 - Motor vehicle accident with injuries	5
444 - Power line down	2
551 - Assist police or other governmental agency	1
611 - Dispatched & cancelled en route	5
651 - Smoke scare, odor of smoke	3
715 - Local alarm system, malicious false alarm	1
733 - Smoke detector activation due to malfunction	1
743 - Smoke detector activation, no fire - unintentional	1
745 - Alarm system activation, no fire - unintentional	1
# Incidents for 4 - Station 4	45
ation: 5 - STATION 5	
311 - Medical assist, assist EMS crew	15
322 - Motor vehicle accident with injuries	5
324 - Motor vehicle accident with no injuries.	1

Station: 5 - STATION 5					
311 - Medical assist, assist EMS crew	15				
322 - Motor vehicle accident with injuries	5				
324 - Motor vehicle accident with no injuries.	1				
611 - Dispatched & cancelled en route	4				
731 - Sprinkler activation due to malfunction	2				
735 - Alarm system sounded due to malfunction	1				
743 - Smoke detector activation, no fire - unintentional	1				
745 - Alarm system activation, no fire - unintentional	2				

Incidents for 5 - Station 5: 31

Only REVIEWED incidents included.



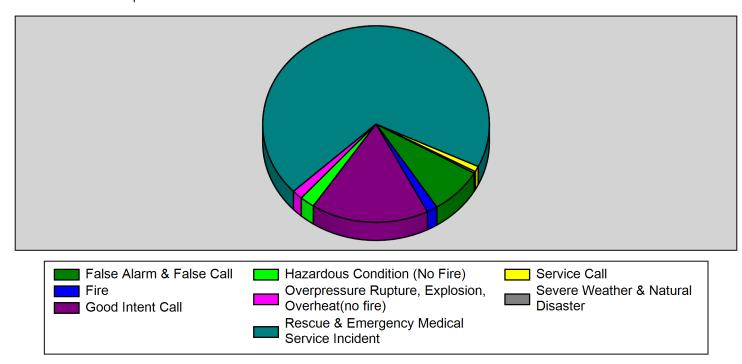
Dalton, GA

This report was generated on 5/19/2021 8:33:37 AM



Major Incident Types by Month for Date Range

Start Date: 04/01/2021 | End Date: 04/30/2021



INCIDENT TYPE	APR	TOTAL
False Alarm & False Call	25	25
Fire	5	5
Good Intent Call	55	55
Hazardous Condition (No Fire)	7	7
Overpressure Rupture, Explosion, Overheat(no fire)	5	5
Rescue & Emergency Medical Service Incident	226	226
Service Call	3	3
Severe Weather & Natural Disaster	1	1
Total	327	327

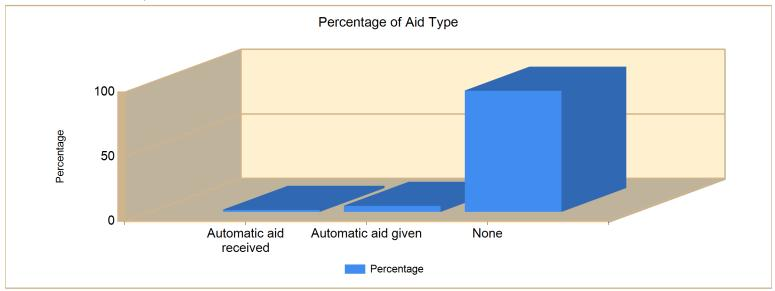
Dalton, GA

This report was generated on 5/19/2021 8:34:08 AM



Count of Aid Given and Received for Incidents for Date Range

Start Date: 04/01/2021 | End Date: 04/30/2021



AID TYPE	TOTAL	% of TOTAL
Automatic aid received	5	1.5%
Automatic aid given	15	4.6%
None	307	93.9%

Dalton, GA

This report was generated on 5/19/2021 8:38:01 AM



Incidents for Zone for Date Range

Zone(s): Out of District - Whitfield county | Start Date: 04/01/2021 | End Date: 04/30/2021

INCIDENT NUMBER	INCIDENT TYPE	DATE	LOCATION	APPARATUS
2021 - 0852	743 - Smoke detector activation, no fire - unintentional	04/01/2021	1506 Professional CT	3 L-3
2021 - 0924	311 - Medical assist, assist EMS crew	04/08/2021	123 Dublin WAY	4 E-4
2021 - 0943	322 - Motor vehicle accident with injuries	04/10/2021	MM331 I75 S	4 E-4
2021 - 0950	463 - Vehicle accident, general cleanup	04/10/2021	1788 Crowvalley RD	3 L-3
2021 - 0953	322 - Motor vehicle accident with injuries	04/11/2021	329 I-75	4 E-4
2021 - 0987	322 - Motor vehicle accident with injuries	04/13/2021	MM 340 175 N	3 L-3
2021 - 0993	611 - Dispatched & cancelled en route	04/13/2021	341 I75 N	3 L-3
2021 - 0997	311 - Medical assist, assist EMS crew	04/14/2021	8 Turrentine DR	3 L-3
2021 - 1003	322 - Motor vehicle accident with injuries	04/14/2021	2032 Dug Gap RD	1SQ-1,4 E-4
2021 - 1008	611 - Dispatched & cancelled en route	04/14/2021	E Walnut AVE	2 E-2
2021 - 1010	311 - Medical assist, assist EMS crew	04/14/2021	620 Sheridan AVE	2 E-2
2021 - 1042	611 - Dispatched & cancelled en route	04/18/2021	MM330 I75 N	4 E-4
2021 - 1043	611 - Dispatched & cancelled en route	04/18/2021	2032 Dug Gap RD	4 E-4
2021 - 1044	311 - Medical assist, assist EMS crew	04/18/2021	2032 Dug Gap RD	4 E-4
2021 - 1055	651 - Smoke scare, odor of smoke	04/19/2021	Chattanooga RD	3 L-3
2021 - 1065	210 - Overpressure rupture from steam, other	04/20/2021	175 N	4 E-4
2021 - 1084	611 - Dispatched & cancelled en route	04/22/2021	2530 E Walnut AVE	2 E-2
2021 - 1094	611 - Dispatched & cancelled en route	04/23/2021	340 I75 S	3 L-3
2021 - 1095	611 - Dispatched & cancelled en route	04/23/2021	337 I75 S	3 L-3
2021 - 1098	611 - Dispatched & cancelled en route	04/23/2021	E Walnut AVE	3 L-3
2021 - 1105	311 - Medical assist, assist EMS crew	04/23/2021	216 Keith ST	1 E-1
2021 - 1139	311 - Medical assist, assist EMS crew	04/27/2021	1548 S Dixie HWY	2 E-2
2021 - 1143	311 - Medical assist, assist EMS crew	04/28/2021	1548 S Dixie HWY	2 E-2,4 E-4
2021 - 1151	444 - Power line down	04/28/2021	Foster RD	4 E-4

Total # Incidents: 24

Only REVIEWED incidents included.



Dalton, GA

This report was generated on 5/19/2021 8:34:45 AM



Detailed Fire Losses per Incident Type for Date Range

Start Date: 04/01/2021 | End Date: 04/30/2021

INCIDENT TYPE	COUNT	% OF INCIDENTS	TOTAL LOSSES (Sum of Property and Content Loss)	% OF TOTAL
131 - Passenger vehicle fire	2	100.00 %	\$32,300.00	100.00 %



Training Division Monthly Report April 2021

Overview

The department hosted a field maintenance technician course delivered by Draeger that trained 8 members of the hazardous materials team to perform maintenance and calibration functions on all of the department's atmospheric monitors. All licensed EMTs and Paramedics completed a course on COVID-19 vaccine administration. The department hosted a 4-day instructor development course conducted by the Georgia Smoke Diver Association. Monthly training included territory familiarization, pre-fire training, core competency check-offs, special operations training, and company level drills chosen by company officers. Training hours during the month of April totaled 2,753.

Outside Schools

2 firefighters attended Georgia Fire Academy's Pressurized Container Fire Control hosted by Gordon County Fire Rescue.

7 personnel completed Georgia Fire Academy's Pressurized Container Fire Control Instructor course hosted by Gordon County Fire Rescue.

4 members of the department's Special Operations Team attended Swiftwater Rescue Technician – Levels 1 & 2 at the U.S. National Whitewater Center in Charlotte, North Carolina.

2 of the department's fire investigators attended Georgia Fire Investigator's Association Spring Seminar in Helen, Georgia.

1 of the department's paramedics completed Level 1 EMS Instructor training delivered by the National Association of Emergency Medical Service Educators.

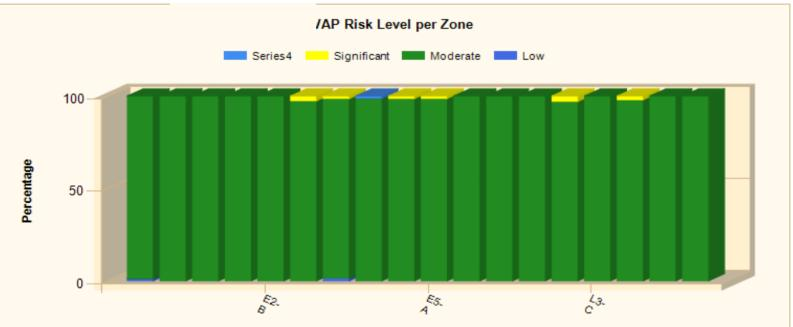
Dalton, GA

This report was generated on 5/3/2021 2:51:58 PM

March 18th was the start date for (OVAP)
Occupancy Vulnerability Assessment Profile
data entry. Data entry is a Prevention and
Suppression joint effort with a projected end
date of July 19, 2021.



lazard Statistics for Zone Occupancy Zone: All Zones



Risk Level	OVAP Score	Number Occupancies	Percent
ONE : E1-A - Engine 1 A Shift			
Moderate	39.99 - 15.00	83	8.15%
Low	14.99 - 00.01	1	0.10%
ONE : E1-B - Engine 1 B Shift			
Moderate	39.99 - 15.00	98	9.62%
ONE : E1-C - Engine 1 C Shift			
Moderate	39.99 - 15.00	67	6.58%
ONE : E2-A - Engine 2 A Shift			
Moderate	39.99 - 15.00	42	4.12%
ONE : E2-B - Engine 2 B Shift			
Moderate	39.99 - 15.00	52	5.10%
ONE : E2-C - Engine 2 C Shift			

Moderate 39.99 - 15.00 38 3.73%	Significant	59.99 - 40.00	1	0.10%
CONE : E4-A - Engine 4 A Shift Significant 59.99 - 40.00 1 0.10% Moderate 39.99 - 15.00 67 6.58% Low 14.99 - 00.01 1 0.10% CONE : E4-B - Engine 4 B Shift	-			
Significant 59.99 - 40.00 1 0.10% Moderate 39.99 - 15.00 67 6.58% Low 14.99 - 00.01 1 0.10% CONE : E4-B - Engine 4 B Shift Moderate 39.99 - 15.00 77 7.56% CONE : E4-C - Engine 4 C Shift Significant 59.99 - 40.00 1 0.10% Moderate 39.99 - 15.00 71 6.97% CONE : E5-A - Engine 5 A Shift Significant 59.99 - 40.00 1 0.10% Moderate 39.99 - 15.00 70 6.87% CONE : E5-B - Engine 5 B Shift Moderate 39.99 - 15.00 71 6.97% CONE : E5-C - Engine 5 C Shift Moderate 39.99 - 15.00 59 5.79% CONE : L3-A - Ladder 3 B Shift Significant 59.99 - 40.00 2 0.20% Moderate 39.99 - 15.00 66 6.48% CONE : L3-B - Ladder 3 B Shift Significant		39.99 - 15.00	38	3.7370
Moderate 39.99 - 15.00 67 6.58% Low 14.99 - 00.01 1 0.10% International Content of Proceedings of the Processing Section 1 0.10% International Content of Processing Section 1 0.10% Moderate 39.99 - 15.00 77 7.56% International Content of Processing Section 1 0.10% Moderate 39.99 - 15.00 71 0.10% Moderate 39.99 - 15.00 71 0.10% Moderate 39.99 - 15.00 70 0.87% International Content of Processing Section 1 0.10% Moderate 39.99 - 15.00 70 0.87% International Content of Processing Section 1 0.10% International Content of Processing Section 1 0.10% International Content of Processing Section 2 0.10% International Content of Processing Section 3 0.10%		59 99 - 40 00	1	0.10%
Low 14.99 - 00.01 1 0.10% In the standard of			•	
CONE : E4-B - Engine 4 B Shift				
1		11.00 00.01		0.1676
Moderate 39.99 - 15.00 77 7.56% CONE: E4-C - Engine 4 C Shift Significant 59.99 - 40.00 1 0.10% Moderate 39.99 - 15.00 71 6.97% CONE: E5-A - Engine 5 A Shift Significant 59.99 - 40.00 1 0.10% Moderate 39.99 - 15.00 70 6.87% CONE: E5-B - Engine 5 B Shift Significant 6.97% Moderate 39.99 - 15.00 71 6.97% CONE: E5-C - Engine 5 C Shift Significant 59.99 - 15.00 59 5.79% CONE: L3-A - Ladder 3 A Shift Significant 66 6.48% CONE: L3-B - Ladder 3 B Shift Significant 59.99 - 40.00 2 0.20% Moderate 39.99 - 15.00 65 6.38% CONE: L3-C - Ladder 3 C Shift Significant 59.99 - 15.00 65 6.38% CONE: L3-C - Ladder 3 C Shift Significant 39.99 - 15.00 24 2.36% CONE: S1-A - Squad 1 A Shift Significant 39.99 - 15.00 24 2.36%			1	0.10%
CONE : E4-C - Engine 4 C Shift Significant 59.99 - 40.00 1 0.10% Moderate 39.99 - 15.00 71 6.97% CONE : E5-A - Engine 5 A Shift Significant 59.99 - 40.00 1 0.10% Moderate 39.99 - 15.00 70 6.87% CONE : E5-B - Engine 5 B Shift Moderate 39.99 - 15.00 71 6.97% CONE : E5-C - Engine 5 C Shift Moderate 39.99 - 15.00 59 5.79% CONE : L3-A - Ladder 3 A Shift Moderate 39.99 - 15.00 66 6.48% CONE : L3-B - Ladder 3 B Shift Significant 59.99 - 40.00 2 0.20% Moderate 39.99 - 15.00 65 6.38% CONE : L3-C - Ladder 3 C Shift Moderate 39.99 - 15.00 24 2.36% CONE : S1-A - Squad 1 A Shift	Moderate	39.99 - 15.00		
Significant 59.99 - 40.00 1 0.10% Moderate 39.99 - 15.00 71 6.97% CONE: E5-A - Engine 5 A Shift 59.99 - 40.00 1 0.10% Moderate 39.99 - 15.00 70 6.87% CONE: E5-B - Engine 5 B Shift 6.97% 6.97% CONE: E5-C - Engine 5 C Shift 6.97% 6.97% Moderate 39.99 - 15.00 59 5.79% CONE: L3-A - Ladder 3 A Shift 66 6.48% Moderate 39.99 - 15.00 66 6.48% CONE: L3-B - Ladder 3 B Shift 65 6.38% CONE: L3-C - Ladder 3 C Shift 65 6.38% Moderate 39.99 - 15.00 24 2.36% CONE: L3-C - Ladder 3 C Shift 65 6.38% Moderate 39.99 - 15.00 24 2.36%		55.55		
Moderate 39.99 - 15.00 71 6.97% IONE: E5-A - Engine 5 A Shift Significant 59.99 - 40.00 1 0.10% Moderate 39.99 - 15.00 70 6.87% CONE: E5-B - Engine 5 B Shift Moderate 39.99 - 15.00 71 6.97% IONE: E5-C - Engine 5 C Shift Moderate 39.99 - 15.00 59 5.79% IONE: L3-A - Ladder 3 A Shift Moderate 39.99 - 15.00 66 6.48% IONE: L3-B - Ladder 3 B Shift Significant 59.99 - 40.00 2 0.20% Moderate 39.99 - 15.00 65 6.38% IONE: L3-C - Ladder 3 C Shift Moderate 39.99 - 15.00 24 2.36% IONE: S1-A - Squad 1 A Shift		59.99 - 40.00	1	0.10%
CONE : E5-A - Engine 5 A Shift Significant 59.99 - 40.00 1 0.10% Moderate 39.99 - 15.00 70 6.87% CONE : E5-B - Engine 5 B Shift Moderate 39.99 - 15.00 71 6.97% CONE : E5-C - Engine 5 C Shift Moderate 39.99 - 15.00 59 5.79% CONE : L3-A - Ladder 3 A Shift Moderate 39.99 - 15.00 66 6.48% CONE : L3-B - Ladder 3 B Shift Significant 59.99 - 40.00 2 0.20% Moderate 39.99 - 15.00 65 6.38% CONE : L3-C - Ladder 3 C Shift Moderate 39.99 - 15.00 24 2.36% CONE : S1-A - Squad 1 A Shift			71	6.97%
Significant 59.99 - 40.00 1 0.10% Moderate 39.99 - 15.00 70 6.87% IONE: E5-B - Engine 5 B Shift Moderate Moderate 39.99 - 15.00 71 6.97% IONE: E5-C - Engine 5 C Shift Moderate Moderate 39.99 - 15.00 59 5.79% IONE: L3-A - Ladder 3 A Shift Moderate IONE: L3-B - Ladder 3 B Shift Significant 59.99 - 40.00 2 0.20% Moderate 39.99 - 15.00 65 6.38% IONE: L3-C - Ladder 3 C Shift Moderate Moderate 39.99 - 15.00 24 2.36% IONE: S1-A - Squad 1 A Shift	ONE : E5-A - Engine 5 A Shift			
Moderate 39.99 - 15.00 70 6.87% IONE: E5-B - Engine 5 B Shift Moderate 39.99 - 15.00 71 6.97% IONE: E5-C - Engine 5 C Shift Moderate 39.99 - 15.00 59 5.79% IONE: L3-A - Ladder 3 A Shift Moderate 39.99 - 15.00 66 6.48% IONE: L3-B - Ladder 3 B Shift Significant 59.99 - 40.00 2 0.20% Moderate 39.99 - 15.00 65 6.38% IONE: L3-C - Ladder 3 C Shift Moderate 39.99 - 15.00 24 2.36% IONE: S1-A - Squad 1 A Shift		59.99 - 40.00	1	0.10%
Moderate 39.99 - 15.00 71 6.97% CONE: E5-C - Engine 5 C Shift 39.99 - 15.00 59 5.79% Moderate 39.99 - 15.00 66 6.48% Moderate 39.99 - 15.00 6 6.48% CONE: L3-B - Ladder 3 B Shift 39.99 - 40.00 2 0.20% Moderate 39.99 - 15.00 65 6.38% CONE: L3-C - Ladder 3 C Shift 39.99 - 15.00 24 2.36% CONE: S1-A - Squad 1 A Shift		39.99 - 15.00	70	6.87%
ONE : E5-C - Engine 5 C Shift Moderate 39.99 - 15.00 59 5.79% ONE : L3-A - Ladder 3 A Shift Moderate 39.99 - 15.00 66 6.48% ONE : L3-B - Ladder 3 B Shift Significant 59.99 - 40.00 2 0.20% Moderate 39.99 - 15.00 65 6.38% ONE : L3-C - Ladder 3 C Shift Moderate 39.99 - 15.00 24 2.36% ONE : S1-A - Squad 1 A Shift	ONE : E5-B - Engine 5 B Shift			
Moderate 39.99 - 15.00 59 5.79% CONE: L3-A - Ladder 3 A Shift 39.99 - 15.00 66 6.48% CONE: L3-B - Ladder 3 B Shift 59.99 - 40.00 2 0.20% Moderate 39.99 - 15.00 65 6.38% CONE: L3-C - Ladder 3 C Shift 0.20% 0.20% 0.20% Moderate 39.99 - 15.00 24 2.36% CONE: S1-A - Squad 1 A Shift	Moderate	39.99 - 15.00	71	6.97%
ONE : L3-A - Ladder 3 A Shift Moderate 39.99 - 15.00 66 6.48% ONE : L3-B - Ladder 3 B Shift Significant Significant Moderate 39.99 - 40.00 2 0.20% Moderate 39.99 - 15.00 65 6.38% ONE : L3-C - Ladder 3 C Shift Moderate 39.99 - 15.00 24 2.36% ONE : S1-A - Squad 1 A Shift	ONE : E5-C - Engine 5 C Shift			
Moderate 39.99 - 15.00 66 6.48% CONE: L3-B - Ladder 3 B Shift Significant 59.99 - 40.00 2 0.20% Moderate 39.99 - 15.00 65 6.38% CONE: L3-C - Ladder 3 C Shift Moderate 39.99 - 15.00 24 2.36% CONE: S1-A - Squad 1 A Shift	Moderate	39.99 - 15.00	59	5.79%
CONE : L3-B - Ladder 3 B Shift Significant Significant	ONE : L3-A - Ladder 3 A Shift			
Significant 59.99 - 40.00 2 0.20% Moderate 39.99 - 15.00 65 6.38% ZONE: L3-C - Ladder 3 C Shift Moderate 39.99 - 15.00 24 2.36% ZONE: S1-A - Squad 1 A Shift	Moderate	39.99 - 15.00	66	6.48%
Moderate 39.99 - 15.00 65 6.38% IONE : L3-C - Ladder 3 C Shift Moderate 39.99 - 15.00 24 2.36% IONE : S1-A - Squad 1 A Shift	ONE : L3-B - Ladder 3 B Shift			
ONE : L3-C - Ladder 3 C Shift Moderate 39.99 - 15.00 24 2.36% ONE : S1-A - Squad 1 A Shift	Significant	59.99 - 40.00	2	0.20%
Moderate 39.99 - 15.00 24 2.36% IONE: S1-A - Squad 1 A Shift	Moderate	39.99 - 15.00	65	6.38%
ONE : S1-A - Squad 1 A Shift	ONE : L3-C - Ladder 3 C Shift			
	Moderate	39.99 - 15.00	24	2.36%
	ONE : S1-A - Squad 1 A Shift			
Significant 59.99 - 40.00 1 0.10%	Significant	59.99 - 40.00	1	0.10%
Moderate 39.99 - 15.00 48 4.71%		39.99 - 15.00	48	4.71%
ONE : S1-B - Squad 1 B Shift	·			
Moderate 39.99 - 15.00 7 0.69%		39.99 - 15.00	7	0.69%
ONE : S1-C - Squad 1 C Shift	ONE : S1-C - Squad 1 C Shift			
Moderate 39.99 - 15.00 4 0.39%				0.39%
Stand Alone & Master Occupancies with Complete OVAP Scores 1018 of 1432 71% Complete	Stand Alone & Master Occupance	ies with Complete OVAP Scores	1018 of 1432	71% Complete

Dalton, GA

This report was generated on 5/4/2021 7:40:10 AM



Occupancy Inspection History per Occupancy with Violations

Inspection Observations: CORRECTIVE ACTION PLAN, FAIL | Occupancy Categories: All Categories | Start Date: 04/01/2021 | End Date: 04/30/2021

INSPECTION DATE	INSPECTION TYPE	RESULT	NOTES	QUESTION	REMARKS	OBSERVATION			
Engine 1 C Sh	ift								
Danny's Cafe`	Danny's Cafe` - 617 E Morris ST #Suite 2								
04/26/2021	ОТС	Corrective Action Plan Given	See notes.	Have applicable ADA requirements been met?	Add grab bars around toilet.	CORRECTIVE ACTION PLAN			
				Are there any identifiable electrical hazards?	Add blanks	CORRECTIVE ACTION PLAN			
				Is address signage correct and in place?	Change address to 617 - 2	CORRECTIVE ACTION PLAN			
				Has a Knox Box containing the property access keys been installed?	Add Knox Box to building.	CORRECTIVE ACTION PLAN			
Pop's Lube Sh	op - 508 N Gle	nwood AVE							
04/12/2021	отс	Corrective Action Plan Given		Has a Georgia licensed contractor performed the required annual external inspection, and a 6 year interval examination or hydrostatic test on the fire extinguishers?	Have extinguisher inspected by a licensed Georgia contractor.	CORRECTIVE ACTION PLAN			
Engine 4 A Sh	ift								

Occupancy Inspection History per Occupancy with Violations where Remarks are recorded on Page 2 of Inspection.



04/22/2021	Site Visit	Corrective Action			Exposed electrical wiring should be in	
		Plan Given		Have all applicable code requirements been met?	conduit. Remove combustibles near electrical panels. Install blanks in electrical panels. Ensure all fire extinguishers are serviced. Remove items in light fixtures. Residential stoves shall be removed. Don't use extension cords for permanent power. Fire Alarm/sprinkler system shall be made code compliant. High piled storage needs to be addressed. Fire Alarm shall be monitored. Have hood system cleaned. Bedrooms shall have an approved secondary means of escape.	FAIL
04/27/2021	Fire Alarm	Corrective Action Plan Given	See inspection report.	Have all applicable code requirements been met?	1)Fire alarm inspection is required. Upon completion, send a copy of the report via email to dstratton@daltonga.gov.	CORRECTIVE ACTION PLAN
					2)Email a current copy of the sprinkler report to dstratton@daltonga.gov.	
Engine 4 C	Shift					
Decoraione	s Villafuerte - 1	1105 Riverbend D	R - 706-537-8581			
04/13/2021	Site Visit	Corrective Action Plan Given		Have all applicable code requirements been met?	The building owner has been made aware of occupancy classification and occupancy load. The occupancy load of 299 is based on no alcohol. Code states any event center shall have sprinklers and fire alarm.	CORRECTIVE ACTION PLAN
				If a change of occupancy has occurred, does the building comply with current code requirements?	The owner has been instructed to contact zoning.	CORRECTIVE ACTION PLAN

Occupancy Inspection History per Occupancy with Violations where Remarks are recorded on Page 2 of Inspection.



04/15/2021	Site Visit	Failed	Follow up site visit with building owner Salvador Loa on occupancy classification and zoning violation. Building Inspector Fowler and DPD Code Enforcement Lane were	Have all applicable code requirements been met?	Building Inspector Fowler and Officer Lane covered zoning violation with Mr Loa. Current Zoning does not permit an event center.	FAIL
			present.	If a change of occupancy has occurred, does the building comply with current code requirements?	Mr Loa was advised the occupancy is in violation of state minimum life safety requirements. Event centers are required to be sprinklered and have a fire alarm. He was advised by Fire Marshal, Building Official and DPD Code Enforcement to cease operations.	FAIL
Just In Time S	Services - 1007	St. Charles ST	- 888-505-8963			
04/29/2021	ОТС	Corrective Action Plan Given		Is required emergency lighting in place?	Add emergency lighting.	CORRECTIVE ACTION PLAN
				Are exit signs properly illuminated?	Change exit sign.	CORRECTIVE ACTION PLAN
				Has a Knox Box containing the property access keys been installed?	Add Knox Box to building.	CORRECTIVE ACTION PLAN
King Of Amigo - 701 S Thornton AVE - 706-529-6851						
04/01/2021	отс	Corrective Action Plan Given		Has a Knox Box containing the property access keys been installed?	Add Knox Box to building.	CORRECTIVE ACTION PLAN
Engine 5 B Sh	nift					



E.H. Garage -	417 Sheridar	n AVE				
14/08/2021	ОТС	Corrective Action Plan Given	Must not be living building within two weeks.	Does the emergency lighting system work correctly?	Must be working.	CORRECTIVE ACTION PLAN
				Are exit signs properly illuminated?	Must be working.	CORRECTIVE ACTION PLAN
				Does the selection, distribution, installation, and maintenance of portable fire extinguishers comply with NFPA 10?	Add 1 extinguisher.	CORRECTIVE ACTION PLAN
				Has a Georgia licensed contractor performed the required annual external inspection, and a 6 year interval examination or hydrostatic test on the fire extinguishers?	Must be inspected by a licensed Georgia contractor.	CORRECTIVE ACTION PLAN
Engine 5 C SI	hift					
Jnited Mecha	anics - 406 El	eventh AVE - 706	-226-0591			
4/01/2021	ОТС	Corrective Action Plan Given		Is address signage correct and in place?	Add address numbers to building.	CORRECTIVE ACTION PLAN
				Does the selection, distribution, installation, and maintenance of portable fire extinguishers comply with NFPA 10?	Add extinguisher to building.	CORRECTIVE ACTION PLAN
Squad 1 A Sh	nift	<u>'</u>	<u>'</u>			
ruteria Y Ab	arrotes - 310	S Easterling ST				
4/01/2021	ОТС	Corrective Action Plan Given		Has a Knox Box containing the property access keys been installed?	Add Knox Box to building.	CORRECTIVE ACTION PLAN
				Has a Georgia licensed contractor performed the required annual external inspection, and a 6 year interval examination or hydrostatic test on the fire extinguishers?	Have extinguisher inspected by a licensed Georgia contractor.	CORRECTIVE ACTION PLAN
nflated - 311	E Morris ST					
4/08/2021	ОТС	Corrective Action Plan Given		Is address signage correct and in place?	Correct address issues.	CORRECTIVE ACTION PLAN
Squad 1 B Sh	nift					
Occupancy Inc	nection History	ner Occupancy with	Violations where Remarks are re	ecorded on Page 2 of Inspection.		EMERGENC' REPORTING

REPORTING

emergencyreporting.com

Doc Id: 1362 Page # 4 of 5

El Rey de Oro - 1523 E Morris ST #Suite 4								
04/16/2021	отс	Corrective Action Plan Given	Add extinguisher. Discussed address change.	Does the selection, distribution, installation, and maintenance of portable fire extinguishers comply with NFPA 10?	Add 1 10 pound extinguisher inspected by a licensed Georgia contractor.	CORRECTIVE ACTION PLAN		
Squad 1 C S	hift							
Center for C	reative Learr	ning - 305 E Morris	ST					
04/29/2021	ОТС	Corrective Action Plan Given		Has a Knox Box containing the property access keys been installed?	Add Knox Box to building.	CORRECTIVE ACTION PLAN		

Occupancy Inspection History per Occupancy with Violations where Remarks are recorded on Page 2 of Inspection.



Dalton, GA

This report was generated on 5/4/2021 7:42:48 AM



Completed Inspections per Inspection Type for Date Range

Occupancy Sta	tus: All Start Date: 04/01/20	021 End Date: 04/30/2021				
ID	OCCUPANCY	ADDRESS	DATE	INSPECTOR	RESULT	NOTES
Inspection Typ	e: Alcohol					
10262	Burr Park	101 Hamilton (South) ST Dalton, GA 30720	04/29/2021	Daniel, Matthew T.	Passed	Special event approval.
				Total # I	nspections for Alcohol:	1
Inspection Typ	oe: Annual					
10083	Raspberry Row	205 W Cuyler ST Dalton, GA 30720	04/09/2021	Hearn, Scott Raymond	Passed	
				Total #	Inspections for Annual:	1
Inspection Typ	e: Fire Alarm					
11250	Holiday Inn Express	934 Market ST Dalton, GA 30720	04/26/2021	Hearn, Scott Raymond	Corrective Action Plan Given	Will recheck when doors are installed and pool area is complete.
	•		•	Total # Insp	ections for Fire Alarm:	1
Inspection Typ	e: Kitchen Hood Installati	on				
10158	Paleteria Michoacán	335 Goodwill DR Dalton, GA 30720	04/22/2021	Hearn, Scott Raymond	Passed	
			Total #	Inspections for Kite	chen Hood Installation:	1
Inspection Typ	pe: OTC					
11026 - 12	Remax Realty	720 Glenwood (South) AVE #210 Dalton, GA 30720	04/01/2021	Hearn, Scott Raymond	Passed	
11082	King Of Amigo	701 S Thornton AVE Dalton, GA 30720 Suite A	04/01/2021	Hearn, Scott Raymond	Corrective Action Plan Given	
10376	Fruteria Y Abarrotes	310 S Easterling ST Dalton, GA 30720	04/01/2021	Hearn, Scott Raymond	Corrective Action Plan Given	
11224	United Mechanics	406 Eleventh AVE Dalton, GA 30720	04/01/2021	Hearn, Scott Raymond	Corrective Action Plan Given	
10132 - 1	Rev'd Up Rides	302 S Thornton AVE Dalton, GA 30720	04/08/2021	Hearn, Scott Raymond	Passed	

Includes LOCKED inspections for both archived and unarchived occupancy records.



ID	OCCUPANCY	ADDRESS	DATE	INSPECTOR	RESULT	NOTES	
Inspection Type: OTC							
10388 - 1	Inflated	311 E Morris ST Dalton, GA 30720	04/08/2021	Hearn, Scott Raymond	Corrective Action Plan Given		
11272	E.H. Garage	417 Sheridan AVE Dalton, GA 30720	04/08/2021	Hearn, Scott Raymond	Corrective Action Plan Given	Must not be living building within two weeks.	
11424	Pop's Lube Shop	508 N Glenwood AVE Dalton, GA 30721	04/12/2021	Hearn, Scott Raymond	Corrective Action Plan Given		
10399 - 4	El Rey de Oro	1523 E Morris ST #Suite 4 Dalton, GA 30720	04/16/2021	Hearn, Scott Raymond	Corrective Action Plan Given	Add extinguisher. Discussed address change.	
10793	Danny's Cafe`	617 E Morris ST #Suite 2 Dalton, GA 30721	04/26/2021	Hearn, Scott Raymond	Corrective Action Plan Given	See notes.	
11065	Just In Time Services	1007 St. Charles ST Dalton, GA 30720	04/29/2021	Hearn, Scott Raymond	Corrective Action Plan Given		
10391 - 1	Royal Palace	1011 E Morris ST Dalton, GA 30720 Suite D & E	04/29/2021	Hearn, Scott Raymond	Passed		
10388 - 3	Center for Creative Learning	305 E Morris ST Dalton, GA 30720	04/29/2021	Hearn, Scott Raymond	Corrective Action Plan Given		
11426	Divas Boutique	704 MLK Jr BLVD Dalton, GA 30721	04/29/2021	Hearn, Scott Raymond	Passed	iPad died. Mrs. Beck was unable to sign. She was advised that I would email her this copy.	

Total # Inspections for OTC:

14

Inspection Typ	nspection Type: Plan Review						
11075 - 5	Buff City Soap	1513 E Walnut AVE #Suite 5 & 6 Dalton, GA 30721 4P006	04/05/2021	Daniel, Matthew T.	Passed	Interior remodel no issues.	
11427	Murphy USA	885 Shugart RD Dalton, GA 30720	04/05/2021	Daniel, Matthew T.	Passed	Site plan review no issues.	
11428	Dalton Middle School Stadium	1270 Cross Plains TRL Dalton, GA 30721	04/06/2021	Daniel, Matthew T.	Passed	Site plane review no issues.	
11218 - 37	Chic-Fil-A	816 Walnut Square BLVD #Suite 54 Dalton, GA 30720	04/06/2021	Daniel, Matthew T.	Passed	Interior remodel, no issues. Required separate hood system submittal.	
11427	Murphy USA	885 Shugart RD Dalton, GA 30720	04/07/2021	Daniel, Matthew T.	Passed	Building plan review. No Issues ADA parking space moved.	
11331	Wal-Mart	815 Shugart RD Dalton, GA 30720	04/13/2021	Daniel, Matthew T.	Passed	Interior remodel no issues. Separate submittal required on sprinkler and alarm.	
10960	Shaw Industries	2305 Abutment RD Dalton, GA 30720	04/22/2021	Daniel, Matthew T.	Passed	Interior remodel no issues.	

Total # Inspections for Plan Review:

7

EMERGENCY REPORTING®

51

ID	OCCUPANCY	ADDRESS	DATE	INSPECTOR	RESULT	NOTES
Inspection Type	oe: Site Visit			-	-	
10738	Fairfield Inn & Suites	786 College DR Dalton, GA 30720	04/01/2021	Hearn, Scott Raymond	Passed	
10362	Dalton Distillery	109 E Morris ST Dalton, GA 30720	04/08/2021	Hearn, Scott Raymond	Passed	Discussed possible new location.
10961 - 11	Casa Blanca's	1100 Walnut (East) AVE #suite 19 Dalton, GA 30720	04/09/2021	Hearn, Scott Raymond	Passed	Added key to Knox Box.
10961 - 2	Republic Finance	1100 E Walnut AVE #suite 5 Dalton, GA 30721	04/09/2021	Hearn, Scott Raymond	Passed	Added key to Knox Box.
10359	Hamilton Medical Center	1200 Memorial DR Dalton, GA 30720	04/12/2021	Hearn, Scott Raymond	Passed	
11035	Decoraiones Villafuerte	1105 Riverbend DR Dalton, GA 30720	04/13/2021	Daniel, Matthew T.	Corrective Action Plan Given	
11217 - 5	John Kiker Construction	855 Abutment RD #Suite 5 Dalton, GA 30720 2P005	04/14/2021	Hearn, Scott Raymond	Passed	Discussed life safety plan.
11375	Park Canyon Apartment Homes	284 Park Canyon DR Dalton, GA 30720	04/15/2021	Stratton, Dale Lee	Passed	Met with manager, Glenda Hoven. Discussed addressing changes and requirements. Inspectors Blankenship and Stratton went to the 2270 building to assess construction progress. Noted that the corridors do not appear to have the required fire caulk in all the seams as required. Basement wiring is exposed. Fire alarm strobe and pull station on division-1 are exposed to the weather.
11035	Decoraiones Villafuerte	1105 Riverbend DR Dalton, GA 30720	04/15/2021	Daniel, Matthew T.	Failed	Follow up site visit with building owner Salvador Loa on occupancy classification and zoning violation. Building Inspector Fowler and DPD Code Enforcement Lane were present.
11250	Holiday Inn Express	934 Market ST Dalton, GA 30720	04/16/2021	Hearn, Scott Raymond	Passed	Fire pump passed.

ID	OCCUPANCY	ADDRESS	DATE	INSPECTOR	RESULT	NOTES
Inspection Type	pe: Site Visit			-	-	
11375 - 1	Park Canyon Apartment Homes	2270 Park Canyon DR Dalton, GA 30720	04/19/2021	Stratton, Dale Lee	Passed with Comments	Preventions division conducted a fire inspection, a sprinkler inspection and, an alarm inspection. Whitfield County Building inspector was present for the duration. Noted repairs are as follows: -install knox box @ riser room -fire extinguishers require inspection by 3rd party GA licensed contractor -fire extinguisher cabinets require proper marking -install emergency lighting at the stairwells (per building inspector) -install escutcheon plates on all sprinkler heads -void space in the sprinkler room needs to be brought to floor level -penetrations in apartments must be sealed install temporary addressing and apartment numbers -seal openings and penetrations into apartment spaces in the basement -sprinkler supply piping must be supported with a pipe stand -the wall behind the stand pipe must be sealed with sheet rock -wiring at the riser must be installed in conduit -install RISER ROOM signage
10068	Whitfield County Courthouse	205 N Selvidge St. Dalton, GA 30720	04/20/2021	Stratton, Dale Lee	Passed with Comments	Flow test performed by Century Fire Protection. Acquired static and residual hydrant flows.
10369	DPS-Hammond Creek Middle School	330 Pleasant Grove DR NE Dalton, GA 30721	04/20/2021	Daniel, Matthew T.	Passed	Site visit conducted to familiarize shift personnel with fire service and facility features.
11309	Hamilton Surgerey	1406 Broadrick DR Dalton, GA 30720	04/20/2021	Hearn, Scott Raymond	Passed	
10369	DPS-Hammond Creek Middle School	330 Pleasant Grove DR NE Dalton, GA 30721	04/20/2021	Stratton, Dale Lee	Passed with Comments	Site visit conducted to familiarize shift personnel with fire service and facility features.
11375 - 1	Park Canyon Apartment Homes	2270 Park Canyon DR Dalton, GA 30720	04/20/2021	Stratton, Dale Lee	Passed with Comments	Site visit conducted to familiarize shift personnel with fire service and facility features.
10369	DPS-Hammond Creek Middle School	330 Pleasant Grove DR NE Dalton, GA 30721	04/21/2021	Stratton, Dale Lee	Passed with Comments	Site visit conducted to familiarize shift personnel with fire service and facility features.

Includes LOCKED inspections for both archived and unarchived occupancy records.



ID	OCCUPANCY	ADDRESS	DATE	INSPECTOR	RESULT	NOTES	
Inspection Type: Site Visit							
11375 - 1	Park Canyon Apartment Homes	2270 Park Canyon DR Dalton, GA 30720	04/21/2021	Stratton, Dale Lee	Passed with Comments	Site visit conducted to familiarize shift personnel with fire service and facility features.	
10738	Fairfield Inn & Suites	786 College DR Dalton, GA 30720	04/22/2021	Hearn, Scott Raymond	Passed	75% coverup on first floor.	
11250	Holiday Inn Express	934 Market ST Dalton, GA 30720	04/22/2021	Hearn, Scott Raymond	Passed	Added key to Knox Box.	
10369	DPS-Hammond Creek Middle School	330 Pleasant Grove DR NE Dalton, GA 30721	04/28/2021	Stratton, Dale Lee	Passed with Comments	Site visit conducted to familiarize shift personnel with fire service and facility features.	
11375 - 1	Park Canyon Apartment Homes	2270 Park Canyon DR Dalton, GA 30720	04/28/2021	Stratton, Dale Lee	Passed with Comments	Site visit conducted to familiarize shift personnel with fire service and facility features.	
10369	DPS-Hammond Creek Middle School	330 Pleasant Grove DR NE Dalton, GA 30721	04/28/2021	Stratton, Dale Lee	Passed with Comments	Site visit conducted to familiarize shift personnel with fire service and facility features.	
11375 - 1	Park Canyon Apartment Homes	2270 Park Canyon DR Dalton, GA 30720	04/28/2021	Stratton, Dale Lee	Passed with Comments	Site visit conducted to familiarize shift personnel with fire service and facility features.	
11312	Ridgewood Manor	1110 Burleyson RD Dalton, GA 30720	04/29/2021	Hearn, Scott Raymond	Passed	Red tag removed from hood system.	
10369	DPS-Hammond Creek Middle School	330 Pleasant Grove DR NE Dalton, GA 30721	04/30/2021	Stratton, Dale Lee	Passed with Comments	Site visit conducted to ensure proper operation of school keys located in the Knox Box and to map out hydrant locations and fire protection features.	

Total # Inspections for Site Visit:

26

TOTAL # INSPECTIONS: 51



Dalton, GA

This report was generated on 5/4/2021 7:41:53 AM



StartDate: 04/01/2021 | EndDate: 04/30/2021

OCCUPANCY	COUNT
INSPECTION TYPE: Alcohol	
U • Outside or special property, (other)	1
INSPECTION TYPE: Annual	
M • General retail, (other)	1
INSPECTION TYPE: Fire Alarm	
R-1 • Hotels (transient)	1
INSPECTION TYPE: Kitchen Hood Installation	
A-2 • Restaurants, cafeterias and similar dining facilities (including associated commercial kitchens)	1
INSPECTION TYPE: OTC	
A-2 • Restaurants, cafeterias and similar dining facilities (including associated commercial kitchens)	1
A-3 • Dance halls (not including food or drink consumption)	1
A-3 • Pool and billiard parlors	1
B • Business office	3
B • Business, (other)	1
B • Motor vehicle or boat sales, services, repair	3
B • Personal service, including barber & beauty shops	1
M • Recreational, hobby, home repair sales, pet store	1
M • Retail or wholesale stores	1
M: Mercantile (other)	1
INSPECTION TYPE: Plan Review	
A-2 • Restaurants, cafeterias and similar dining facilities (including associated commercial kitchens)	1
A-5 • Stadiums	1
F-1 • Manufacturing, processing	1
M • General retail, (other)	2
M • Service station, gas station	2
INSPECTION TYPE: Site Visit	
A-2 • Banquet halls	2
A-3 • Courthouse	1
B • Business office	1
B • Professional services (architects, attorneys, dentists, physicians, engineers, etc.)	2
E • High school/junior high school/middle school	6
F-1 • Beverages: over 16-percent alcohol content	1
I-2 • Hospitals	1
I-2 • Nursing homes	1
M • General retail, (other)	1

Locked inspections only.



OCCUPANCY	COUNT
R-1 • Hotels (transient)	4
R-2 • Apartment houses	6

Locked inspections only.





05/19/2021 09:21 628mcoke The City of Dalton
YEAR-TO-DATE BUDGET REPORT

04/30/2021

P 1 |glytdbud

FOR 2021 04

ACCOUNTS FOR: 0010 GENERAL FUND - OPERATING	ORIGINAL APPROP	TRANFRS/ ADJSTMTS	REVISED BUDGET	YTD EXPENDED	ENCUMBRANCES	AVAILABLE BUDGET	PCT USED
	APPROP	ADJSTMTS 0 0 0 0 0 0 0 0 0 0 0 0 0 0 0 0 0 0	4,991,000 446,000 0 416,000 238,100 1,345,000 28,800 820,100 17,500 25,200 31,500 104,700 7,200 32,000 42,000 42,000 37,500 60,000 4,800 24,000 55,000 30,000 49,900 140,000 100,000 8,200 21,000 7,000 4,000	1,437,657.34 117,767.35 999.17 9,000.00 119,668.05 76.44 45,639.89 32.58 401,704.05 194.66 9,100.00 272,876.00 8,556.35 5.58 .00 24,974.19 1,163.18 9,931.61 12,603.56 -270.96 1,898.10 45,274.50 9,419.56 325.20 2,439.15 15,885.54 5,627.38 1,291.50 18,403.27 11,060.05 743.34 1,588.63 1,222.33 1,754.00	.00 .00 .00 .00 .00 .00 .00 .00 .00 .00	3,553,342.66 328,232.65 -999.17 -9,000.00 296,331.95	
141400 001300 MEALS 141400 001410 DUES/FEES 141400 001620 IMPACT FEE 141400 001665 RADIO FEE 141400 001990 MISC 141400 039980 CO < \$5000 141400 084725 BLDG/GRNDS	16,600 6,600 1,100 11,300 16,000 37,000 9,000	0 0 0 0 0	16,600 6,600 1,100 11,300 16,000 37,000 9,000	2,837.07 705.00 .00 .00 2,162.58 10,037.52 2,762.82	.00 .00 .00 .00 .00 .00 .00	13,762.93 5,895.00 1,100.00 11,300.00 13,837.42 26,962.48 5,837.18	17.1% 10.7% .0% .0% 13.5% 27.1% 35.1%
TOTAL GENERAL FUND - OPERATING	9,255,100	0	9,255,100	2,607,116.58	3,857.07	6,644,126.35	28.2%
TOTAL EXPENSES	9,255,100	0	9,255,100	2,607,116.58	3,857.07	6,644,126.35	





Annual Report 2020



Vision

To serve our community with integrity and be the standard by which fire service organizations are measured.

Mission

The City of Dalton Fire Department is dedicated to providing our community with the highest standard of service through prevention, public education, training, and emergency response.

Organizational Values

Integrity - firm adherence to honesty and our code of ethics

Accountability – our obligation and willingness to accept responsibility and account for our actions

Discipline – behavior and order maintained by training, self-control, and adherence to our rules of conduct

Responsibility – our obligation to serve with reliability, trustworthiness, and professionalism

Table of Contents

Fire Chief's Message	1
Department Overview	2
Statistical Data	
Fire Prevention Division Report	
Training Division Report	
Continuing Education	12

DALTON FIRE DEPARTMENT

TODD PANGLE

Fire Chief Telephone 706-278-7363 Fax 706-272-7107 tpangle@daltonga.gov 404 School Street Dalton, GA 30720



PUBLIC SAFETY COMMISSION

Terry Mathis Bill Weaver Dr. Luis Viamonte Truman Whitfield Anthony Walker



It is my pleasure to present the City of Dalton Fire Department Annual Report for 2020. The information contained in this report is a reflection of the combined efforts of the outstanding men and women who proudly serve our department and our community. We are proud of the service we provide to the citizens and visitors of the City of Dalton and we want to share some of our statistics as well as showcase our accomplishments.

We constantly strive to maintain a high level of service and continue to provide the highest level of safety to our community. We will continue to accomplish this by focusing on the mission and core values of our organization. Our agency will continue to prepare for, not only day-to-day challenges, but the ones on the horizon that we will be faced with in the future.

Todd Pangle Fire Chief

Department Overview

The City of Dalton Fire Department is an ISO Class 2 emergency service provider consisting of 97 full-time employees. 87 personnel are assigned to the suppression division as firefighters. Additional personnel are assigned to the training division, fire prevention division, and as administrative staff. The department has 42 Emergency Medical Technicians, 4 Paramedics, 50 Emergency Medical Responders, 28 certified Georgia Smoke Divers, and 12 CPR instructors. Training hours accrued during 2020 totaled 29,908.

The department has Special Operations Teams trained in technical rescue and hazardous materials response. These teams are adept at mitigating incidents such as trench rescue, structural collapse, vehicle and machinery entrapment, surface water rescue, high and low angle rope operations, confined space rescue and hazardous materials releases.

Emergency response capabilities are achieved through the use of seven pumping apparatus, one 100-foot tower ladder, one 75-foot straight ladder, one heavy rescue apparatus, one incident command vehicle, and one mobile air & light unit, all of which are fully equipped to comply with NFPA and ISO requirements. Thermal imaging cameras, which allow for enhanced visibility in hostile environments, are carried in all 5 districts so that all the city's inhabitants may benefit from this technology.

The department has 5 stations located to provide rapid response to any part of the city's 22 square miles. Station 2, located on Abutment Road, also serves as a training facility with a water drafting pit, four story drill tower, and a three story, 1,664 sq. ft. burn building designed for the burning of Class A materials in all areas of the structure. This facility is utilized to train new recruits and maintain proficiency among incumbent personnel. All fire stations are equipped with stand-by generators to provide electrical power in the event of an outage. Stations are also equipped with a communications duplication system to ensure that the vital link between fire dispatchers and units operating in the field remains intact should the 911 center be disabled.

The City of Dalton has a total of 1,252 municipal fire hydrants. These hydrants are inspected a minimum of twice annually by suppression personnel. The department works closely with Dalton Utilities in an effort to ensure that hydrants will function properly if needed. In addition, there are over 500 private hydrants located in various parts of our jurisdiction serving a variety of private properties.

The fire prevention division works closely with the building inspector's office and Dalton Utilities in an effort to reduce the loss of life and property by requiring that all construction meets current fire codes.

Dalton, GA

This report was generated on 4/15/2021 2:37:05 PM



Incident Statistics

Zone(s): All Zones | Start Date: 01/01/2020 | End Date: 12/31/2020

INCIDENT COUNT						
INCIDEN	INCIDENT TYPE			# INCIDENTS		
EN	EMS			3		
FIF	RE		124	15		
тот	AL		335	58		
	TOTAL TRANSPO	ORTS (N2 and N3)				
APPARATUS	# of APPARATUS TRANSPORTS	# of PATIENT TRANSF	PORTS	TOTAL # of PATIENT CONTACTS		
TOTAL						
PRE-INCIDE	NT VALUE		LOSS	SES		
\$41,355	,115.00		\$1,363,2	261.00		
	CO CI	HECKS				
424 - Carbon mo	onoxide incident		5			
736 - CO detector activa			5			
746 - Carbon monoxide de		3				
ТОТ		13				
	MUTUAL AID					
Aid T		Total				
Aid G		258				
Aid Rec		32				
		PING CALLS				
# OVERL		% OVERLAPPING				
53			15.9	99		
	TS AND SIREN - AVERAGE RI	ESPONSE TIME				
Station	E	MS		FIRE		
	AVERA	GE FOR ALL CALLS	3	minutes 26 seconds		
LIGH.	TS AND SIREN - AVERAGE TU	JRNOUT TIME (Dispatch	h to Enro	oute)		
Station	E	MS		FIRE		
	AVERA	GE FOR ALL CALLS 1 minute 58 seconds				
AGE	AGENCY			AVERAGE TIME ON SCENE (MM:SS)		
Dalton Fire I	Department	14:50				

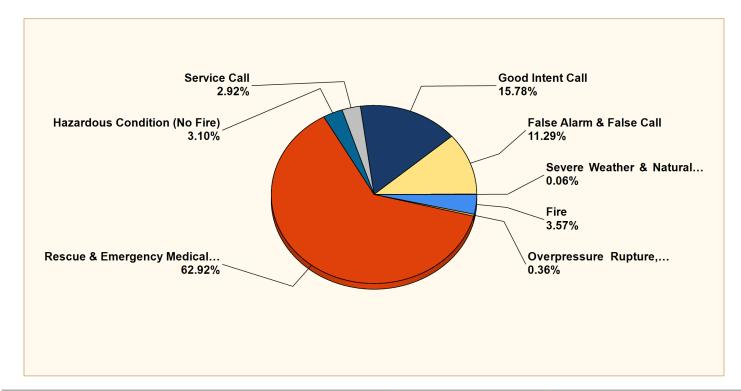
Dalton, GA

This report was generated on 4/28/2021 12:49:18 PM



Response Activity Breakdown by Category for Date Range

Start Date: 01/01/2020 | End Date: 12/31/2020



MAJOR INCIDENT TYPE	# INCIDENTS	% of TOTAL
Fire	120	3.57%
Overpressure Rupture, Explosion, Overheat(no fire)	12	0.36%
Rescue & Emergency Medical Service Incident	2113	62.92%
Hazardous Condition (No Fire)	104	3.10%
Service Call	98	2.92%
Good Intent Call	530	15.78%
False Alarm & False Call	379	11.29%
Severe Weather & Natural Disaster	2	0.06%
TOTAL	3358	100.00%

Dalton, GA

This report was generated on 4/15/2021 3:07:08 PM

AFG Report - Call Volume Data

Year: 2021

DEPARTMENT CHARACTERISTICS IV - CALL VOLUME DATA			
Call Volume - General	2020	2019	2018
a. Fires	105	118	107
b. How many EMS-BLS Response Calls	1439	1949	1918
c. How many EMS-ALS Response Calls	0	0	0
f. Vehicle Extrications	5	10	17
g. How Many Community Paramedics Calls	0	0	0
h. Other Rescue	11	4	6
i. Hazardous Condition/Materials Call	3	3	5
Call Volume for Emergency Medical Services	2020	2019	2018
a. Total calls Requiring transport, exclusive of scheduled transport\declared above	1	0	0
b. All Other Calls and Incidents not declared above, including fire, good intent, etc.	3099	3670	3630
Call Volume for Fire Department	2020	2019	2018
a. Fires - NFIRS Series 100	105	118	107
b. Overpressure Rupture, Explosion, Overheat (No Fire) - NFIRS Series 200	10	8	4
c. Rescue & Emergency Medical Service Incident - NFIRS Series 300	1974	2540	2464
d. Hazardous Condition (No Fire) - NFIRS Series 400	100	119	112
e. Service Call - NFIRS Series 500	95	75	100
f. Good Intent Call - NFIRS Series 600	444	463	421
g. False Alarm & False Call - NFIRS Series 700	370	344	422
h. Severe Weather & Natural Disaster - NFIRS Series 800	2	2	0
i. Special Incident Type - NFIRS Series 900	0	1	0
Call Volume for Fires:	2020	2019	2018
a. Of the NFIRS Series 100 calls, how many are "Structure Fires" (NFIRS Codes 111-120)	39	47	38
b. Of the NFIRS Series 100 calls, how many are "Vehicle Fires" (NFIRS Codes 130-138)	24	20	20
c. Of the NFIRS Series 100 calls, how many are "Vegetation Fires" (NFIRS Codes 140-143)	15	25	20
d. What is the total acreage of all vegetation fires?	0	0.75	0

This report is in BETA. Please complete manual validation for critical data to the grant. Year parameter should be selected for year applying for grant. Report will display data for 3 years prior. Data provided for "HOW MANY COMMUNITY PARAMEDIC CALLS" is determined by a custom question:
"WAS THIS A COMMUNITY PARAMEDIC CALL" with an answer of "Yes". Must be an incident type between 300-399 to be counted as a paramedic call. Only priewed incidents will populate this report.



emergencyreporting.com Doc Id: 1819 Page # 1 of 2

DEPARTMENT CHARACTERISTICS IV - CALL VOLUME DATA			
Call Volume for Rescue and Emergency Medical Service Incidents:	2020	2019	2018
* How many responses per year by category? (Enter whole number only. If you have no calls for any of the categories, Enter 0)			
a. Of the NFIRS Series 300 calls, how many are "Motor Vehicle Accidents" (NFIRS Codes 322-324)	240	228	171
b. Of the NFIRS Series 300 calls, how many are "Extrications from Vehicles" (NFIRS Code 352)	٦	9	12
c. Of the NFIRS Series 300 calls, how many are "Rescues" (NFIRS Codes 300, 351, 353-381)	6	12	9
d. How many EMS-BLS Response Calls	1433	1947	1910
e. How many EMS-ALS Response Calls	0	0	0
h. How many Community Paramedic Response Calls	0	0	0
Call Volume for Mutual and Automatic Aid:	2020	2019	2018
a. How many times did your organization receive Mutual Aid?	0	2	7
b. How many times did your organization receive Automatic Aid?	32	30	24
c. How many times did your organization provide Mutual Aid?	4	12	12
d. How many times did your organization provide Automatic Aid?	254	222	223
e. Of the Mutual and Automatic Aid responses, how many were structure fires?	2	4	4



Dalton, GA

This report was generated on 4/15/2021 2:51:58 PM

Detailed Fire Losses per Incident Type for Date Range Start Date: 01/01/2020 | End Date: 12/31/2020

งเสน บ	Start Date: 01/01/20201 End Date: 12/31/2020				
	INCIDENT TYPE	COUNT	% OF INCIDENTS	TOTAL LOSSES (Sum of Property and Content Loss)	% OF TOTAL
	111 - Building fire	29	20.00 %	\$1,116,871.00	81.93 %
	113 - Cooking fire, confined to container	2	3.45 %	\$2,650.00	0.19 %
	131 - Passenger vehicle fire	16	27.59 %	\$150,890.00	11.07 %
	132 - Road freight or transport vehicle fire	-	1.72 %	\$75,000.00	5.50 %
	137 - Camper or recreational vehicle (RV) fire	2	3.45 %	\$6,000.00	0.44 %
	138 - Off-road vehicle or heavy equipment fire	1	1.72 %	\$2,500.00	0.18 %
	142 - Brush or brush-and-grass mixture fire	-	1.72 %	\$500.00	0.04 %
	154 - Dumpster or other outside trash receptacle fire	2	3.45 %	\$600.00	0.04 %
	162 - Outside equipment fire	-	1.72 %	\$3,000.00	0.22 %
	251 - Excessive heat, scorch burns with no ignition	1	1.72 %	\$500.00	0.04 %
	441 - Heat from short circuit (wiring), defective/worn	1	1.72 %	\$250.00	0.02 %
Г	444 - Power line down	-	1.72 %	\$4,500.00	0.33 %

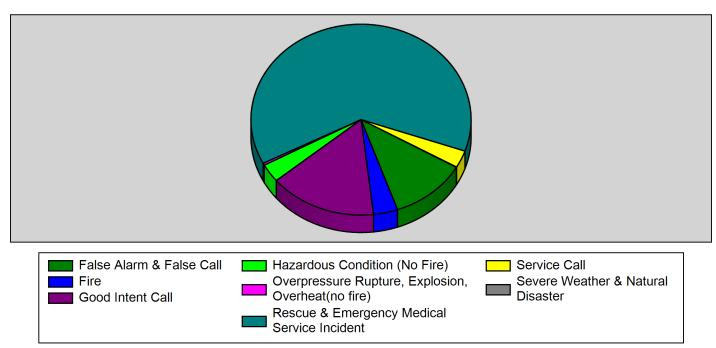
Dalton, GA

This report was generated on 4/15/2021 2:50:42 PM



Major Incident Types by Month for Date Range

Start Date: 01/01/2020 | End Date: 12/31/2020



INCIDENT TYPE	JAN	FEB	MAR	APR	MAY	JUN	JUL	AUG
False Alarm & False Call	38	24	24	28	23	33	30	43
Fire	10	10	13	7	8	10	6	5
Good Intent Call	44	47	43	36	32	44	55	38
Hazardous Condition (No Fire)	4	6	5	9	7	17	11	8
Overpressure Rupture, Explosion, Overheat(no fire)	3	1	1		2		2	1
Rescue & Emergency Medical Service Incident	207	204	217	85	75	184	170	205
Service Call	8	6	4	15	7	7	7	6
Severe Weather & Natural Disaster		1		1				
Total	314	299	307	181	154	295	281	306

7

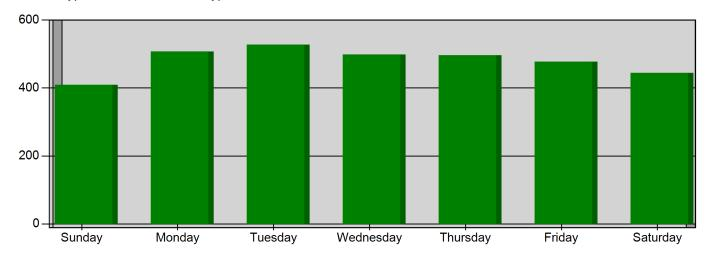
Dalton, GA

This report was generated on 4/15/2021 2:38:47 PM



Incidents by Day of the Week for Date Range

Start Incident Type: 100 | End Incident Type: 911 | Start Date: 1/1/2020 | End Date: 12/31/2020



DAY OF THE WEEK	# INCIDENTS		
Sunday	409		
Monday	507		
Tuesday	527		
Wednesday	498		
Thursday	496		
Friday	477		
Saturday	444		

TOTAL 3358

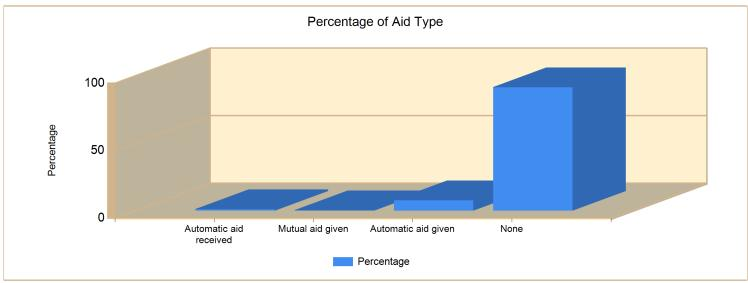
Dalton, GA

This report was generated on 4/15/2021 2:51:22 PM



Count of Aid Given and Received for Incidents for Date Range

Start Date: 01/01/2020 | End Date: 12/31/2020



AID TYPE	TOTAL	% of TOTAL
Automatic aid received	32	1.0%
Mutual aid given	4	0.1%
Automatic aid given	254	7.6%
None	3068	91.4%

Prevention Division Year End Report 2020

Inspections

Annual Inspections	Total:	519
Apartment Inspections	Total:	4
Site Inspections	Total:	446
Fire Alarm Inspection	Total:	7
Sprinkler System Inspection	Total:	6
New Kitchen Hood Inspections	Total:	13
Knox Box Installation	Total:	20
Occupational Tax Certificate Inspections	Total:	148
Alcohol Inspections	Total:	13
50 Percent Inspections	Total:	1
80 Percent Inspections	Total:	5
100 Percent Inspections	Total:	4
Pre-Incident Surveys	Total:	243
Plan Reviews	Total:	68
Addressing	Total:	48
Total Inspections		1545
Public Relations	s	
Fire Safety Educati	ion	
Events	Total:	55
Staff Members Participated	Total:	175
Staff Hours	Total:	253
Number of Adults Reached	Total:	2214
Number of Children Reached	Total:	5405
Total Residents Reached		7619
Smoke Detector Insta	allation	
Events	Total:	7
Staff Members Participated	Total:	18
Staff Hours	Total:	11
Total Smoke Detectors Installed	Total:	14
Total Number of Adults Reached	Total:	8
Total Number of Children Reached	Total:	3
Total Residents Reached		11

Training Division

Training hours accrued during 2020 total 29,908.

Outside school attendance totals 587 students.

Summary of classes delivered by the Training Division:

- 1.) Downed Firefighter Removal and Resuscitation
- 2.) Rope Rescue Technician 2020 Update
- 3.) Cold Water & Ice Rescue Awareness
- 4.) Stop the Bleed
- 5.) Trench Rescue Awareness
- 6.) NPQ Apparatus Operator Pumper
- 7.) Active Threat Response Tactical Movement
- 8.) Radio Communications
- 9.) Leadership in Supervision 1: Creating Environments for Professional Growth
- 10.) Leadership in Supervision 2: Perspectives in Thinking
- 11.) Leadership in Supervision 3: Frameworks for Success
- 12.) Calling the Mayday
- 13.) Rope Rescue Awareness
- 14.) Surface Water Rescue Awareness
- 15.) Confined Space Rescue Awareness
- 16.) Fire Department Management
- 17.) American Heart Association CPR/AED/Basic Life Support refresher
- 18.) Naloxone Intranasal Medication Administration

Continuing Education 2020

Date	Location	Title	# Attending
1/9/20	Dalton, GA	AHA BLS for Healthcare Providers	92
1/9/20	Dalton, GA	Downed Firefighter Removal and Resuscitation	92
1/16/20	Dalton, GA	Fire & Life Safety Educator - 2020 Update	90
1/17/20	Rutledge, GA	Axioms Revisited	1
1/19/20	Rutledge, GA	Axioms of Leadership	3
1/23/20	Dalton, GA	Rope Rescue Technician - 2020 Update	26
1/30/20	Dalton, GA	Cold Water/Ice Rescue Awareness - NFPA 1670	73
1/31/20	GPSTC	NPQ Fire Instructor 2	1
1/31/20	GPSTC	Introduction to Technical Rescue	1
2/6/20	Dalton, GA	Stop the Bleed	80
2/13/20	Dalton, GA	Trench Rescue Awareness - NFPA 1670	76
2/14/20	GPSTC	Technical Rescue Core Qualifications	1
2/24/20	Whitfield County, GA	EOC/ICS Interface	3
3/10/20	Calera, AL	The Nozzle Forward	1
3/12/20	Hamilton EMS	Basic Disaster Life Support	1
3/13/20	Dalton, GA	NPQ Pumping Apparatus Operator course	13
3/13/20	GPSTC	NPQ Fire Instructor 2	1
5/19/20	GPSTC	Incident Safety Officer	1
5/25/20	GPSTC	Acting Officer in Charge for the Fire Service	1
5/27/20	Walker County, GA	Health & Safety Program Manager	1
5/29/20	Dalton, GA	Incident Safety Officer	4
6/4/20	Dalton, GA	Surface Water Rescue Awareness - NFPA 1670	72
6/5/20	GPSTC	Fire Department Management	1
6/30/20	Dalton, GA	Active Threat Response - Tactical Movement	72
7/9/20	Dalton, GA	Radio Communications	67
7/14/20	Gordon County, GA	Preparation for Initial Company Operations	5
7/16/20	Gordon County, GA	Strategy & Tactics for Initial Company Operations	2
7/17/20	Dalton, GA	Fire Department Management	9
7/20/20	Gordon County, GA	Decision Making for Initial Company Operations	2
7/31/20	GPSTC	Executive Skills Series: Leadership to facilitate adaptive change	1
8/10/20	GPSTC	NPQ Structural Collapse Rescue Technician	1
8/25/20	Dalton, GA	Leadership in Supervision 1: Creating professional growth	5
8/27/20	Dalton, GA	Leadership in Supervision 2: Perspectives in thinking	5
8/31/20	Dalton, GA	Leadership in Supervision 3: Frameworks for success	5
9/4/20	Charlotte, NC	Swiftwater Rescue Technician - Level 1 & 2	4
9/14/20	Dalton, GA	Scott Fire & Safety Specialist Level 1	3
9/19/20	Trenton, GA	Pressurized Container Fire Control	1
9/25/20	Monroe, NC	Scott SCBA Certified Technician Level 2	2
9/24/20	Dalton, GA	Rope Rescue Awareness - NFPA 1670	45
9/28/20	Dalton, GA	Rope Rescue Technician - NFPA 1006 & 1670 scenarios	24
9/29/20	GPSTC	Executive Skills Series: Leadership through difficult conversations	1
9/30/20	Dalton, GA	Naloxone Intranasal Medication Administration	82
10/1/20	Gordon County, GA	Practical Fireground Hydraulics	1
10/9/20	GPSTC	Rescue Systems 1: Fundamentals of Heavy Rescue	2
10/13/20	Dalton, GA	Structural Fire Control	4
10/15/20	GPSTC	Structural Fire Control Instructor	1
10/16/20	GPSTC	Chief Fire Officer Orientation - Days 1-4	4
10/22/20	Dalton, GA	Confined Space Rescue Awareness - NFPA 1670	45
10/22/20	Dalton, GA	Confined Space Rescue Technician - NFPA 1006/1670 scenarios	23
10/22/20	Cherokee County, GA	Quality Improvement Through Accreditation	1
10/22/20	Gordon County, GA	Shaping the Future	1 1

Continuing Education 2020

Date	Location	Title	# Attending
10/23/20	GPSTC	Wildland Fire Investigation	1
11/5/20	Dalton, GA	Hazardous Materials Awareness for EMS	84
11/13/20	GPSTC	NPQ Fire Instructor 1	1
12/1/20	Walker County, GA	New Fire Chief 1: Challenging Issues	2
12/3/20	Walker County, GA	New Fire Chief 2: Administrative Issues	2
12/4/20	Walker County, GA	New Fire Chief 3: Contemporary Issues	1
		Total Personnel Attending Classes	587

