

Committee of the Whole Meeting Agenda

Tuesday, September 17, 2024 at 6:40 PM

Columbus City Hall - 105 N. Dickason Boulevard

Roll Call

Notice of Open Meeting

Approval of Agenda

Department Reports for File

1. Department Reports for File: Fire (07-08/2024), Library (08/2024), Police (08/2024)

Public Comment

New Business

- 2. Discussion regarding a vehicle lease program with Enterprise
- 3. Discussion and review of Task Order No. 2404 with Ruekert and Mielke related to the Udey Dam.

Adjourn

*A quorum of city committees and/or commissions may be present at this meeting. No action will be taken or considered by those committees and/or commissions.



Columbus Fire Department Columbus City Council Report

9/17/2024

Incident Report: July 2024

| Incident Number | Date & Time | Last Unit Cleared | Address | City / Rural | Location | Incident Type | Total # FF |
|--------------------|-----------------|----------------------|--|--------------|------------------|---|---------------|
| 24-137 | 7/2/2024 12:18 | 13:15 | 60 Highway and Hasse Road | Rural | Town of Hampden | Motor vehicle accident with injuries | 9 |
| 24-138 | 7/3/2024 6:36 | 07:00 | 1515 Park Avenue | City | City of Columbus | Alarm system activation, no fire - unintentional | 1 |
| 24-139 | 7/3/2024 11:25 | 12:30 | 702 Avalon Road | City | City of Columbus | Smoke detector activation, no fire - unintentional | 5 |
| 24-140 | 7/4/2024 1:43 | 04:50 | 115 South Ludington Street | City | City of Columbus | Medical assist, assist EMS crew | 14 |
| 24-141 | 7/4/2024 7:45 | 08:03 | 225 Ingalsbe Street | City | City of Columbus | Medical assist, assist EMS crew | 5 |
| 24-142 | 7/5/2024 13:12 | 14:00 | 105 Dix Street | City | City of Columbus | Passenger vehicle fire | 24 |
| 24-143 | 7/9/2024 9:49 | 10:06 | 31 Parkview Circle | City | City of Columbus | Medical assist, assist EMS crew | 8 |
| 24-144 | 7/9/2024 16:01 | 17:12 | 591 West Avalon Road | City | City of Columbus | Gas leak (natural gas or LPG) | 11 |
| 24-145 | 7/12/2024 16:23 | 17:20 | 309 Park Drive | City | City of Columbus | Building fire | 8 |
| 24-146 | 7/18/2024 15:10 | 15:10 | 151 Highway and MM122 NB | Rural | Town of Columbus | Road freight or transport vehicle fire | 6 |
| 24-147 | 7/20/2024 16:14 | 17:24 | 624 South Birdsey Street | City | City of Columbus | Motor vehicle accident with injuries | 7 |
| 24-148 | 7/22/2024 13:48 | 14:15 | 100 APC Way | City | City of Columbus | Alarm system activation, no fire - unintentional | 8 |
| 24-149 | 7/22/2024 16:10 | 18:00 | K Highway and 1/2 mile East of County N, East Bound | Rural | Town of Columbus | Passenger vehicle fire | 16 |
| 24-150 | 7/23/2024 23:49 | 00:08 | 550 River Road | City | City of Columbus | Medical assist, assist EMS crew | 7 |
| 24-151 | 7/24/2024 10:51 | 11:18 | 400 South Dickason Boulevard | City | City of Columbus | Alarm system sounded due to malfunction | 3 |
| 24-152 | 7/25/2024 19:26 | 20:30 | 656 James Street | City | City of Columbus | Motor vehicle accident with no | 15 |

| *************************************** | | | | Item #1. | | | |
|---|-----------------|-------|--------------------------------------|----------------------|-------------------------------|--|--|
| | | | | | | injuries. | 11. The state of t |
| 24-153 | 7/27/2024 21:07 | 01:15 | 7739 Tri County Road | Rural | Town of Elba | Off-road vehicle or heavy equipment fire | 13 |
| 24-154 | 7/28/2024 4:49 | 06:35 | 7297 Marshall Road | Rural | Town of Elba | Motor vehicle accident with injuries | 13 |
| 24-155 | 7/28/2024 20:46 | 21:30 | 213 Portland Road | Mutual Aid - City | Waterloo Fire Department | Building fire | 5 |
| 24-156 | 7/30/2024 11:08 | 12:00 | W11845 Duffy Road | Rural | Town of Hampden | Motor vehicle accident with injuries | 11 |
| 24-157 | 7/30/2024 12:00 | 12:15 | 200 Steel Road | Mutual Aid - City | Fall River Fire Department | Outside equipment fire | 1 |
| 24-158 | 7/31/2024 15:58 | 17:30 | 151 Highway and 114 MM Northbound | Rural | Town of Columbus | Motor vehicle accident with injuries | 13 |
| 24-159 | 7/31/2024 20:58 | 21:44 | W11765 D Highway | Rural | Town of Calamus | Medical assist, assist EMS crew | 15 |

July Incident Totals

| | Incident Count | |
|--------------------|-------------------|--|
| July 2024 Total: | 23 | |
| 2024 through July: | 159 | |
| 2023 through July: | 144 | |

Training Report: July 2024

| Date | Training Activity | Location | Attendance |
|-----------|---|-------------------------|------------|
| 7/2/2024 | Drill - Extrication first in report | CFD | 19 |
| 7/8/2024 | Officers Meeting | CFD | 9 |
| 7/9/2024 | Drill - Columbus Chemical Tour | Columbus Chemical | 28 |
| 7/9/2024 | Monthly Department Meeting | CFD | 27 |
| 7/10/2024 | Dane County Chiefs Meeting | Oregon | 3 |
| 7/16/2024 | Monthly Maintenance/Cleanup Night | CFD | 17 |
| 7/23/2024 | Drill - City Setup - Columbus High School | Columbus High School | 25 |
| 7/24/2024 | Columbia County Chiefs & MABAS | Poynette FD | 4 |
| 7/27/2024 | Drone Training | Columbus Dam | 3 |
| 7/29/2024 | Forward Lay/Hydrant (new members) | CFD | 7 |
| 7/30/2024 | Drill - Hunter Rescue | Fireman's Park/Columbus | 25 |

Incident Report: August 2024

| Incident Number | Date & Time | Last Unit Cleared | Address | City / Rural | Location | Incident Type | Total # FF |
|--------------------|-----------------|-------------------------|---|-----------------------|--------------------------------|---|---------------|
| 24-160 | 8/3/2024 18:00 | 18:20 | W2164 60 Highway | Rural | Town of Columbus | Medical assist, assist EMS crew | 7 |
| 24-161 | 8/6/2024 18:51 | 19:41 | W3210 Sanderson Road | Rural | Town of Hampden | Medical assist, assist EMS crew | 2 |
| 24-162 | 8/7/2024 5:10 | 05:45 | 550 River Road | City | City of Columbus | Medical assist, assist EMS crew | 5 |
| 24-163 | 8/9/2024 9:33 | 11:20 | MM123 151 Highway and County S, 100 yards North in east 151 ditch | Rural | Town of Elba | Motor vehicle accident with injuries | 9 |
| 24-164 | 8/9/2024 15:49 | 16:23 | MM 121 151 Highway and 121 MM Southbound in Ditch | Rural | Town of Elba | Forest, woods or wildland fire | 9 |
| 24-165 | 8/11/2024 20:40 | 20:45 | 151 Highway and Southbound, South of MM115 | Rural | Town of Columbus | Accident, potential accident, other | 15 |
| 24-166 | 8/12/2024 18:00 | 18:30 | N1077 Schaefer Road | Rural | Town of Columbus | Road freight or transport vehicle fire | 18 |
| 24-167 | 8/14/2024 3:48 | 04:01 | 550 River Road | City | City of Columbus | Medical assist, assist EMS crew | 2 |
| 24-168 | 8/14/2024 11:34 | 12:00 | 346 North Water Street | City | City of Columbus | Medical assist, assist EMS crew | 1 |
| 24-169 | 8/17/2024 23:58 | 00:30 | Cty N and Cty DM Highway and Cty K and Old Hwy F | Rural | Town of Hampden | Dispatched and cancelled en route | 11 |
| 24-170 | 8/19/2024 18:30 | 19:00 | 501 Avalon Road | City | City of Columbus | Medical assist, assist EMS crew | 10 |
| 24-171 | 8/20/2024 0:47 | 00:58 | 550 River Road | City | City of Columbus | Medical assist, assist EMS crew | 5 |
| 24-172 | 8/20/2024 12:43 | 13:30 | Wendt Road and 1/4 Mile north of Bristol Road | Rural | Town of Columbus | Accident, potential accident, other- Aircraft | 10 |
| 24-173 | 8/22/2024 3:00 | 06:45 | 2042 Branch Road | Mutual Aid - Rural | Sun Prairie Fire Department | Building fire | 5 |
| 24-174 | 8/24/2024 23:45 | 00:15 | 550 River Road | City | City of Columbus | Medical assist, assist EMS crew | 5 |
| 24-175 | 8/25/2024 15:07 | 17:00 | N3843 BB Road | Rural | Town of Elba | Passenger vehicle fire | 13 |
| 24-176 | 8/25/2024 17:59 | 18:06 | 443 North Ludington Street | City | City of Columbus | Medical assist, assist EMS crew | 7 |
| 24-177 | 8/29/2024 16:45 | 17:25 | 779 Maple Ave | City | Columbus | Gas Leak | 11 |

| | | | | | | Motor vehicle accident with no | Item #1. |
|--------|-----------------|-------|--|-------|------------------|---|----------|
| 24-178 | 8/29/2024 20:34 | 01:15 | 151 and 114 MM Southbound | Rural | Town of Columbus | injuries | 15 |
| 24-179 | 8/31/2024 8:34 | | 75350 73 Highway in field 100 yards north of Spangler Road | Rural | | Accident, potential accident involving aircraft | 18 |

August Incident Totals

| | Incident Count |
|----------------------|----------------|
| August 2024 Total: | 20 |
| 2024 through August: | 179 |
| 2023 through August: | 161 |

Training Report: August 2024

| Date | Training Activity | Location | Attendance |
|-----------|--|-----------------------|------------|
| 8/6/2024 | National Night Out | Fireman's Park | 22 |
| 8/7/2024 | Traffic Incident Safety & SOPs (new members) | CFD | 10 |
| 8/12/2024 | Monthly Officers Meeting | CFD | 8 |
| 8/13/2024 | Monthly Department Meeting | CFD | 26 |
| 8/13/2024 | Drill - Landing Zone Operations | CFD | 26 |
| 8/20/2024 | Monthly Maintenance/Cleanup Night | CFD | 19 |
| 8/21/2024 | Fire Inspector Training | MATC | 1 |
| 8/21/2024 | WI DNR ATV Train the Trainer | CFD | 2 |
| 8/27/2024 | Regional Training Meeting | Fitchburg - Station 3 | 3 |

Chief Comments

- We've applied for a Compeer Grant for two new gas meters. I'm gathering information to apply to the Firehouse Grant for ballistic vests.
- We are waiting to hear back on the DNR Grant for 5 more pagers, and funding for an ATV/UTV class that is required from the DNR.
- September 13th is Homecoming, we will be doing our flag raising.
- October 6th we will be having an open house at the fire station.
- October 27th is Safe Trick or Treat at the Fire Station, 4-7.
- We have many members going to classes this fall.
 - 4 going to Entry Level Firefighter Class in Randolph.
 - 3 going to Firefighter 1 in Waterloo.
 - o 4 going to Firefighter 2 in Poynette.
 - 1 going to Fire Inspector Class at Madison College.
 - 3 going to Officer 1 at Madison Fire Station 14.
- Since 2002-2023 we have averaged 168 calls. Since 2020 we have had 140 calls, 2021 we had 174 calls, 2022 we had 197 calls, and last year we had the most calls ever on record of 243.



DIRECTOR'S REPORT

Library News

We wrapped up the Summer Library Program on August 9. Patrons could come in the next week to spin the wheel and get raffle tickets. The winners of the 39 raffle prizes were drawn on Friday, August 16., with almost 5,000 raffle tickets claimed.

We had a total of 572 people signed up for the Summer Library Program.

- Royal Guernsey Creamery had a great program about their butter on July 13
- 198 people attended the program Ms. Kim's Amazing Animals on the Library Lawn July 16
- On July 20 the Library hosted Mark Moran, Antique Appraiser
- On July 17 we collaborated with the ADRC of Columbia County for The Remember Project. Participants also got a free meal sponsored by the Fall River-Columbus Rotary.
- On August 1 families participated in Read to a Senior at Home Again Assisted Living
- Catherine, Helen, Kristi, and Amanda all attended National Night Out on August 6. We had hundreds of people stop by our booth.
- On July 31 we held a very well attended program for Harry Potter's birthday

Upcoming Special Events at the Library

- August 28
 Cupcakes at the Library to celebrate Sue Mathwich's 25th Anniversary
- August 29- Authors Jenny Kalvaitis and Kristen Whitson, We Will Always Be Here
- August 26

 Back to School Bingo
- September 13- No Good, Very Bad Art Night
- October 3– SCLS Foundation Cornerstone– Sue Mathwich will be awarded







Buildings

- We are currently working on the bathroom project.
- Pride Originals is building a new cupboard for the program room (paid for the by the Friends) and gave
 us a quote on the upstairs circulation desk. The CAE grant application has been submitted for the circulation desk.

Meetings and Trainings

- July 18 was the SCLS All Directors Meeting in Fitchburg
- July 19 was the Columbia County Board and Directors in Wisconsin Dells
- All staff with SCLS email addresses are participating in cybersecurity training online each month.
- Amanda met with Mark Jochem on August 9 for our annual SCLS visit.

| L | ibrary Statistics | 2024 Month | 2024 YTD | 2023 YTD | 202 Item #1 Total |
|---------------|--|---------------|-------------|-------------|----------------------|
| ﴿ | Visits (# door counts) | 6,786 | 40,061 | 37,035 | 62,944 |
| | Items Borrowed (total) | 5,832 | 35,196 | 31,099 | 53,981 |
| | % Columbus residents | | 51% | | 52% |
| | % Fall River residents | | 13% | | 13% |
| | % Other Columbia County | | 20% | | 20% |
| | % Dodge County | | 10% | | 10% |
| | % Other | | 6% | | 5% |
| | Digital Items Borrowed (# checkouts) | 1,728 | 8,884 | 7,887 | 13,620 |
| | Books by Mail (# items sent) | 29 | 142 | 205 | 351 |
| <u>\$</u> | Public Wi-Fi (# sessions) | 4,553 | 36,696 | 38,880 | 67,612 |
| | Public Computer Use (# sessions) | 244 | 1,795 | 1,583 | 2,929 |
| | Wireless Printing & Faxing (# jobs) | 67 | 546 | 593 | 1,013 |
| 2,9% 82,9% | Community Use of Rooms (# attended) | 108 | 677 | 599 | 1,033 |
| ■ | Patrons Added (# added) | 30 | 246 | 206 | 365 |
| Program | Program Statistics In-Person In-Person Self-Directed & Live Virtual & Live Virtual Activities | | | | |

| Program Statistics | In-Person & Live Virtual (# programs) | In-Person & Live Virtual (# attended) | Self-Directed Activities |
|--------------------|---|---|-----------------------------|
| Future Readers | 13 | 296 | 0 |
| Children | 6 | 92 | 0 |
| Teen | 1 | 13 | 0 |
| Adult | 7 | 88 | 0 |
| General Interest | 5 | 459 | 0 |



Item #1.

159 S. Ludington St. Columbus, WI. 53925 920-623-5919 (Main) 920-623-5930 (Fax)

September 12, 2024

Mayor Hammer

Members of the Common Council

Columbus Police and Fire Commission:

RE: POLICE DEPARTMENT ACTIVITY REPORT, AUGUST 2024

Attached is the monthly report for the Columbus Police Department.

Please feel free to contact me at any time if you have questions.

Chief Dennis Weiner





159 S. Ludington St. Columbus, WI. 53925 920-623-5919 (Main) 920-623-5930 (Fax)

PERSONNEL

The department is not fully staffed. Current staffing as of September 12, 2024:

| | Authorized by Budget | Actual |
|---------------------------|----------------------|--------|
| Sworn Officers | | |
| Full-time sworn police po | sitions: 10 | 9 |
| Patrol Officer Full time | 6 | 5 |
| Sergeant | 1 | 1 |
| Lieutenant | 2 | 2 |
| Chief | 1 | 1 |
| <u>Clerical</u> | | |
| Office Manager (full-time |) 1 | 1 |
| Clerk (full-time) | 1 | 0 |
| | | |

Current Staff:

| Name | Date of Hire |
|--|--------------|
| Chief Dennis Weiner | 02/18/2008 |
| Lieutenant Roger Witthun | 12/17/2001 |
| Lieutenant Darrel Ward | 09/19/2022 |
| Sergeant Mike Rosecky | 12/30/2022 |
| Officer Julia Knoll | 01/03/2022 |
| Officer Matt Dammen | 01/03/2023 |
| Officer Spencer Trevorrow | 07/31/2023 |
| Officer Colton Hayes | 07/30/2024 |
| Officer Cole Vance | 08/05/2024 |
| Officer vacant | |
| Officer James Kicmol (part time) | 09/25/2023 |
| Officer Joseph Lowe (part time) | 02/07/2024 |
| Office Manager Erika Kellar | 02/04/1999 |
| Public Safety Bonnie Langsdorf (part time LTE) | 08/12/2024 |



Item #1.

159 S. Ludington St. Columbus, WI. 53925 920-623-5919 (Main) 920-623-5930 (Fax)

PERSONNEL:

The Public Safety Clerk position has been posted. Applications are being accepted until September 15. Bonnie Langsdorf has returned on a part time basis.

TRAINING

Officers attended quarterly firearms training at the Juneau range.

Officer Hayes is progressing well with his local training. Officer Vance has completed his first month at the police academy.

COMMUNITY EVENTS:

National Night Out was held August 6 in Fireman's Park. It was a huge success and attendance was amazing and had grown from the year prior. Thank you to the citizens and business community of Columbus, whose donations fund 100% of this event, with the exception of staff wages. Without that support there would be no event. We are looking forward to 2025.

TRAFFIC ENFORCEMENT/CITATIONS:

During the month of August officers issued 81 traffic citations, 52 ordinance citations and 115 warnings.

NOTABLE INCIDENTS:

At the end of May, the Amtrak Borealis train began making 2 stops daily in Columbus, in addition to the 2 stops by the Empire Builder. Since that specific time there has been a significant increase in police calls to remove passengers from the train. These have been for issues related to behavior, intoxication, drug use, ticket issues, etc. This is a complicated situation for a variety of reasons. First, if there is a law violation before they stop here, it likely did not occur in our jurisdiction as they are in the City of Columbus for a very brief distance before the stop. We will respond and remove someone upon request, but then another issue presents itself. They are stranded in town until the next train, if they are allowed to get back on, which sometimes is the next day. They have had no money, no food, and occasionally no phone. Those removed are typically uncooperative with us. In one case 3 people traveling together were removed. In one incident while removing someone from the train we were dealing with injured and officer.

They panhandle, sleep and wander around town and we get additional calls related to them. In one case, a person removed from a train was able to get family to put him up at the hotel until the next morning. The next morning, he was walking around town intoxicated with a large bottle vodka in his hand, and tried getting into someone's house. He ended up at Detox in Madison, which involved several hours of our officer's time for the medical clearance process and transport. We have transported people to the Madison bus stop at either UW Campus or Dutch Mill Road (off Beltline) and officers have paid their own money (which the department reimburses) to get them on their way to avoid these issues, but it is a drain on time and resources. We may only have 1 officer on duty and to take them out of town for that length of time is concerning. We have a meeting set with the Amtrak Police on September 25 to try and get a handle on these issues and determine everyone's course of action moving forward.



Item #1.

159 S. Ludington St. Columbus, WI. 53925 920-623-5919 (Main) 920-623-5930 (Fax)

An officer was attempting to remove an uncooperative person from the Borealis. The subject was ignoring the officer's request. The subject lunged at the officer and tackled him, causing a minor injury. The subject was tased, taken into custody and jailed. He was charged with Battery to a Police Officer.

An officer observed reckless driving and an active road rage between 2 vehicles. He attempted to stop them. Both pulled over. One then pulled away and fled. A pursuit began and was terminated in Dane County due to speeds. The vehicle that did stop was later located and the driver issued several citations for the reckless driving and violations the officer observed. The vehicle that led the officer on a pursuit was later identified, as was the driver. We are attempting to locate and arrest him. He is in another county.

A stolen vehicle was reported to be driving in the City of Columbus. It was located by the Columbia County Sheriff's Department traveling on Dix Street and a pursuit ensued. A Columbus officer assisted until the conclusion of the pursuit, in the Town of Hampden, where the vehicle crashed and the driver was taken into custody.

Officers were called to a particular residence in the city 10 times in a 3-week period regarding the behavior of resident towards neighbors, the Amazon delivery driver, and other disorderly behavior. She was arrested on 1 occasion and issued citations on some of the others. She is also being cited for having a Public Nuisance residence due to the cumulative number of police calls and impact of her behavior on the safety and peace of the neighborhood.

CALLS FOR SERVICE:

Columbus Police Department
Total CAD Calls Received, by Nature of Call

| Nature of Call | Total Calls Received |
|-------------------------------------|----------------------|
| 911 HANG UP ACCIDENT HIT AND RUN | 22 3 |
| ACCIDENT PROPERTY DAMAGE ONLY | 7 |
| ACCIDENT WITH PERSONAL INJURY | 2 |
| ASSIST ANOTHER AGENCY | 5 |
| BURGLAR ALARM | 6 |
| FIRE ALARM | 1 |
| MEDICAL ALARM | 1 |
| ANIMAL COMPLAINTS | 10 |
| ANIMAL ABUSE OR NEGLECT | 1 |
| ANIMAL BITE | 1 |
| MENTAL HEALTH COMMITMENT | 2 |
| CHILD ABUSE | 1 |
| CITIZEN ASSIST | 19 |
| CIVIL | 2 |
| COMPLIANCE CHECKS | 3 |
| CONTROLLED | 10 |
| CIVIL PROCESS | 1 |
| DISORDERLY CONDUCT | 9 |
| DEATH INVESTIGATION | 1 |
| DISABLED VEHICLE | 10 |

1



Item #1.

159 S. Ludington St. Columbus, WI. 53925 920-623-5919 (Main) 920-623-5930 (Fax)

| NOISE COMPLAINT 3 OUT WITH PERSON 8 OPEN DOOR 4 ORDINANCE VIOLATION 8 OWI 8 PARKING ENFORCMENT 12 PARKING VIOLATION 12 SECURITY 256 SEX OFFENSE 1 SPECIAL EVENT 4 SPEED BOARD 1 SUSPICIOUS 13 THEFT 3 TIPS/LEADS 1 TRAFFIC STOP 166 UNWANTED PERSON 3 VEH LOCKOUT 4 VEH THEFT 1 WARRANT 2 WEATHER 1 WELFARE 16 | DOMESTIC ABUSE DRIVING COMPLAINT ELUDING EMS CALL EMS-PNB ESCORT EXTRA PATROL GENERAL FIRE FLEET MAINTENANCE FOOT PATROL FRAUD GAS DRIVE-OFF HARASSMENT ROAD HAZARD HOUSE WATCH JUVENILE INCIDENT KEEP THE PEACE LOST AND FOUND | 2 7 2 8 1 1 2 2 2 2 2 1 3 2 6 1 8 |
|--|---|---|
| ESCORT 1 EXTRA PATROL 8 GENERAL FIRE 1 FLEET MAINTENANCE 2 FOOT PATROL 2 FRAUD 2 GAS DRIVE-OFF 2 HARASSMENT 1 ROAD HAZARD 3 HOUSE WATCH 2 JUVENILE INCIDENT 6 KEEP THE PEACE 1 LOST AND FOUND 8 NOISE COMPLAINT 3 OUT WITH PERSON 8 OPEN DOOR 4 ORDINANCE VIOLATION 8 OWI 8 PARKING ENFORCMENT 12 PARKING VIOLATION 12 SECURITY 256 SEX OFFENSE 1 SPECIAL EVENT 4 SPEED BOARD 1 SUSPICIOUS 13 THEFT 3 TIPS/LEADS 1 TRAFFIC STOP 166 UNWANTED PERSON 3 VEH LOCKOUT 4 VEH THEFT 1 WARRANT 2 WEATHER 1 WELFARE 1 WELFARE 1 WELFARE 1 WELFARE 1 WELFARE 1 WELFARE 1 WELFARE 1 I VEH TARE 1 I WELFARE 1 I SPECIAL EVENT 1 WELFARE 1 I WELFA | | • |
| EXTRA PATROL GENERAL FIRE FLEET MAINTENANCE FOOT PATROL FRAUD GAS DRIVE-OFF HARASSMENT ROAD HAZARD HOUSE WATCH LOST AND FOUND NOISE COMPLAINT OUT WITH PERSON OPEN DOOR OWI BARKING ENFORCMENT PARKING ENFORCMENT SECURITY SECURITY SECURITY SECURITY SECURITY SPECIAL EVENT SPECIAL EVENT SPECIAL EVENT TIPS/LEADS TRAFFIC STOP UNWANTED PERSON OR VEH LOCKOUT VEH THEFT MARRANT WELFARE 1 SPECIALE WEATHER 1 WELFARE 1 WELFARE 1 1 SECURITY SUSPICIOUS 13 THEFT 14 WELFARE 16 | | - |
| GENERAL FIRE 1 FLEET MAINTENANCE 2 FOOT PATROL 2 FRAUD 2 GAS DRIVE-OFF 2 HARASSMENT 1 ROAD HAZARD 3 HOUSE WATCH 2 JUVENILE INCIDENT 6 KEEP THE PEACE 1 LOST AND FOUND 8 NOISE COMPLAINT 3 OUT WITH PERSON 8 OPEN DOOR 4 ORDINANCE VIOLATION 8 OWI 8 PARKING ENFORCMENT 12 PARKING VIOLATION 12 SECURITY 256 SEX OFFENSE 1 SPECIAL EVENT 4 SPECIAL EVENT 4 SPECIAL EVENT 3 THEFT 3 TIPS/LEADS 1 TRAFFIC STOP 166 UNWANTED PERSON 3 VEH LOCKOUT 4 VEH THEFT 1 WARRANT 2 WEATHER 1 WEATHER 1 | | - |
| FLEET MAINTENANCE 2 FOOT PATROL 2 FRAUD 2 GAS DRIVE-OFF 2 HARASSMENT 1 ROAD HAZARD 3 HOUSE WATCH 2 JUVENILE INCIDENT 6 KEEP THE PEACE 1 LOST AND FOUND 8 NOISE COMPLAINT 3 OUT WITH PERSON 8 OPEN DOOR 4 ORDINANCE VIOLATION 8 PARKING ENFORCMENT 12 PARKING VIOLATION 12 SECURITY 256 SEX OFFENSE 1 SPECIAL EVENT 4 SPEED BOARD 1 SUSPICIOUS 13 THEFT 3 TIPS/LEADS 1 TRAFFIC STOP 166 UNWANTED PERSON 3 VEH LOCKOUT 4 VEH THEFT 1 WARRANT 2 WEATHER 1 WELFARE 166 UNWARTER 1 WELFARE 166 UNWARRANT 2 WEATHER 1 WELFARE 1 | | |
| FOOT PATROL 2 FRAUD 2 GAS DRIVE-OFF 2 HARASSMENT 1 ROAD HAZARD 3 HOUSE WATCH 2 JUVENILE INCIDENT 6 KEEP THE PEACE 1 LOST AND FOUND 8 NOISE COMPLAINT 3 OUT WITH PERSON 8 OPEN DOOR 4 ORDINANCE VIOLATION 8 OWI 8 PARKING ENFORCMENT 12 PARKING VIOLATION 12 SECURITY 256 SEX OFFENSE 1 SPECIAL EVENT 4 SPEED BOARD 1 SUSPICIOUS 13 THEFT 3 TIPS/LEADS 1 TRAFFIC STOP 166 UNWANTED PERSON 3 VEH LOCKOUT 4 VEH THEFT 1 WARRANT 2 WEATHER 1 WELFARE 166 | | |
| FRAUD 2 GAS DRIVE-OFF 2 HARASSMENT 1 ROAD HAZARD 3 HOUSE WATCH 2 JUVENILE INCIDENT 6 KEEP THE PEACE 1 LOST AND FOUND 8 NOISE COMPLAINT 3 OUT WITH PERSON 8 OPEN DOOR 4 ORDINANCE VIOLATION 8 OWI 8 PARKING ENFORCMENT 12 PARKING VIOLATION 12 SECURITY 256 SEX OFFENSE 1 SPECIAL EVENT 4 SPEED BOARD 1 SUSPICIOUS 13 THEFT 3 TIPS/LEADS 1 TRAFFIC STOP 166 UNWANTED PERSON 3 VEH LOCKOUT 4 VEH THEFT 1 WARRANT 2 WEATHER 1 WELFARE 16 | | |
| GAS DRIVE-OFF 2 HARASSMENT 1 ROAD HAZARD 3 HOUSE WATCH 2 JUVENILE INCIDENT 6 KEEP THE PEACE 1 LOST AND FOUND 8 NOISE COMPLAINT 3 OUT WITH PERSON 8 OPEN DOOR 4 ORDINANCE VIOLATION 8 OWI 8 PARKING ENFORCMENT 12 PARKING VIOLATION 12 SECURITY 256 SEX OFFENSE 1 SPECIAL EVENT 4 SPEED BOARD 1 SUSPICIOUS 13 THEFT 3 TIPS/LEADS 1 TRAFFIC STOP 166 UNWANTED PERSON 3 VEH LOCKOUT 4 VEH THEFT 1 WARRANT 2 WEATHER 1 WELFARE 16 | | |
| HARASSMENT 1 ROAD HAZARD 3 HOUSE WATCH 2 JUVENILE INCIDENT 6 KEEP THE PEACE 1 LOST AND FOUND 8 NOISE COMPLAINT 3 OUT WITH PERSON 8 OPEN DOOR 4 ORDINANCE VIOLATION 8 OWI 8 PARKING ENFORCMENT 12 PARKING VIOLATION 12 SECURITY 256 SEX OFFENSE 1 SPECIAL EVENT 4 SPECIAL EVENT 3 THEFT 3 TIPS/LEADS 1 TRAFFIC STOP 166 UNWANTED PERSON 3 VEH LOCKOUT 4 VEH THEFT 1 WARRANT 2 WEATHER 1 WELFARE 16 | | |
| ROAD HAZARD 3 HOUSE WATCH 2 JUVENILE INCIDENT 6 KEEP THE PEACE 1 LOST AND FOUND 8 NOISE COMPLAINT 3 OUT WITH PERSON 8 OPEN DOOR 4 ORDINANCE VIOLATION 8 OWI 8 PARKING ENFORCMENT 12 PARKING VIOLATION 12 SECURITY 256 SEX OFFENSE 1 SPECIAL EVENT 4 SPECIAL EVENT 1 SUSPICIOUS 13 THEFT 3 TIPS/LEADS 1 TRAFFIC STOP 166 UNWANTED PERSON 3 VEH LOCKOUT 4 VEH THEFT 1 WARRANT 2 WEATHER 1 WELFARE 16 | | |
| HOUSE WATCH 2 JUVENILE INCIDENT 6 KEEP THE PEACE 1 LOST AND FOUND 8 NOISE COMPLAINT 3 OUT WITH PERSON 8 OPEN DOOR 4 ORDINANCE VIOLATION 8 OWI 8 PARKING ENFORCMENT 12 PARKING VIOLATION 12 SECURITY 256 SEX OFFENSE 1 SPECIAL EVENT 4 SPEED BOARD 1 SUSPICIOUS 13 THEFT 3 TIPS/LEADS 1 TRAFFIC STOP 166 UNWANTED PERSON 3 VEH LOCKOUT 4 VEH THEFT 1 WARRANT 2 WEATHER 1 WELFARE 16 | HARASSMENT | |
| JUVENILE INCIDENT 6 KEEP THE PEACE 1 LOST AND FOUND 8 NOISE COMPLAINT 3 OUT WITH PERSON 8 OPEN DOOR 4 ORDINANCE VIOLATION 8 OWI 8 PARKING ENFORCMENT 12 PARKING VIOLATION 12 SECURITY 256 SEX OFFENSE 1 SPECIAL EVENT 4 SPEED BOARD 1 SUSPICIOUS 13 THEFT 3 TIPS/LEADS 1 TRAFFIC STOP 166 UNWANTED PERSON 3 VEH LOCKOUT 4 VEH THEFT 1 WARRANT 2 WEATHER 1 WELFARE 16 | | |
| KEEP THE PEACE 1 LOST AND FOUND 8 NOISE COMPLAINT 3 OUT WITH PERSON 8 OPEN DOOR 4 ORDINANCE VIOLATION 8 OWI 8 PARKING ENFORCMENT 12 PARKING VIOLATION 12 SECURITY 256 SEX OFFENSE 1 SPECIAL EVENT 4 SPEED BOARD 1 SUSPICIOUS 13 THEFT 3 TIPS/LEADS 1 TRAFFIC STOP 166 UNWANTED PERSON 3 VEH LOCKOUT 4 VEH THEFT 1 WARRANT 2 WEATHER 1 WELFARE 16 | HOUSE WATCH | |
| LOST AND FOUND 8 NOISE COMPLAINT 3 OUT WITH PERSON 8 OPEN DOOR 4 ORDINANCE VIOLATION 8 OWI 8 PARKING ENFORCMENT 12 PARKING VIOLATION 12 SECURITY 256 SEX OFFENSE 1 SPECIAL EVENT 4 SPEED BOARD 1 SUSPICIOUS 13 THEFT 3 TIPS/LEADS 1 TRAFFIC STOP 166 UNWANTED PERSON 3 VEH LOCKOUT 4 VEH THEFT 1 WARRANT 2 WEATHER 1 WELFARE 16 | JUVENILE INCIDENT | 6 |
| NOISE COMPLAINT 3 OUT WITH PERSON 8 OPEN DOOR 4 ORDINANCE VIOLATION 8 OWI 8 PARKING ENFORCMENT 12 PARKING VIOLATION 12 SECURITY 256 SEX OFFENSE 1 SPECIAL EVENT 4 SPEED BOARD 1 SUSPICIOUS 13 THEFT 3 TIPS/LEADS 1 TRAFFIC STOP 166 UNWANTED PERSON 3 VEH LOCKOUT 4 VEH THEFT 1 WARRANT 2 WEATHER 1 WELFARE 16 | KEEP THE PEACE | 1 |
| OUT WITH PERSON 8 OPEN DOOR 4 ORDINANCE VIOLATION 8 OWI 8 PARKING ENFORCMENT 12 PARKING VIOLATION 12 SECURITY 256 SEX OFFENSE 1 SPECIAL EVENT 4 SPEED BOARD 1 SUSPICIOUS 13 THEFT 3 TIPS/LEADS 1 TRAFFIC STOP 166 UNWANTED PERSON 3 VEH LOCKOUT 4 VEH THEFT 1 WARRANT 2 WEATHER 1 WELFARE 16 | LOST AND FOUND | 8 |
| OPEN DOOR 4 ORDINANCE VIOLATION 8 OWI 8 PARKING ENFORCMENT 12 PARKING VIOLATION 12 SECURITY 256 SEX OFFENSE 1 SPECIAL EVENT 4 SPEED BOARD 1 SUSPICIOUS 13 THEFT 3 TIPS/LEADS 1 TRAFFIC STOP 166 UNWANTED PERSON 3 VEH LOCKOUT 4 VEH THEFT 1 WARRANT 2 WEATHER 1 WELFARE 16 | NOISE COMPLAINT | 3 |
| ORDINANCE VIOLATION 8 OWI 8 PARKING ENFORCMENT 12 PARKING VIOLATION 12 SECURITY 256 SEX OFFENSE 1 SPECIAL EVENT 4 SPEED BOARD 1 SUSPICIOUS 13 THEFT 3 TIPS/LEADS 1 TRAFFIC STOP 166 UNWANTED PERSON 3 VEH LOCKOUT 4 VEH THEFT 1 WARRANT 2 WEATHER 1 WELFARE 16 | OUT WITH PERSON | 8 |
| OWI 8 PARKING ENFORCMENT 12 PARKING VIOLATION 12 SECURITY 256 SEX OFFENSE 1 SPECIAL EVENT 4 SPEED BOARD 1 SUSPICIOUS 13 THEFT 3 TIPS/LEADS 1 TRAFFIC STOP 166 UNWANTED PERSON 3 VEH LOCKOUT 4 VEH THEFT 1 WARRANT 2 WEATHER 1 WELFARE 16 | OPEN DOOR | 4 |
| PARKING ENFORCMENT 12 PARKING VIOLATION 12 SECURITY 256 SEX OFFENSE 1 SPECIAL EVENT 4 SPEED BOARD 1 SUSPICIOUS 13 THEFT 3 TIPS/LEADS 1 TRAFFIC STOP 166 UNWANTED PERSON 3 VEH LOCKOUT 4 VEH THEFT 1 WARRANT 2 WEATHER 1 WELFARE 16 | ORDINANCE VIOLATION | 8 |
| PARKING VIOLATION 12 SECURITY 256 SEX OFFENSE 1 SPECIAL EVENT 4 SPEED BOARD 1 SUSPICIOUS 13 THEFT 3 TIPS/LEADS 1 TRAFFIC STOP 166 UNWANTED PERSON 3 VEH LOCKOUT 4 VEH THEFT 1 WARRANT 2 WEATHER 1 WELFARE 16 | OWI | 8 |
| SECURITY 256 SEX OFFENSE 1 SPECIAL EVENT 4 SPEED BOARD 1 SUSPICIOUS 13 THEFT 3 TIPS/LEADS 1 TRAFFIC STOP 166 UNWANTED PERSON 3 VEH LOCKOUT 4 VEH THEFT 1 WARRANT 2 WEATHER 1 WELFARE 16 | PARKING ENFORCMENT | 12 |
| SECURITY 256 SEX OFFENSE 1 SPECIAL EVENT 4 SPEED BOARD 1 SUSPICIOUS 13 THEFT 3 TIPS/LEADS 1 TRAFFIC STOP 166 UNWANTED PERSON 3 VEH LOCKOUT 4 VEH THEFT 1 WARRANT 2 WEATHER 1 WELFARE 16 | PARKING VIOLATION | 12 |
| SEX OFFENSE 1 SPECIAL EVENT 4 SPEED BOARD 1 SUSPICIOUS 13 THEFT 3 TIPS/LEADS 1 TRAFFIC STOP 166 UNWANTED PERSON 3 VEH LOCKOUT 4 VEH THEFT 1 WARRANT 2 WEATHER 1 WELFARE 16 | | |
| SPECIAL EVENT 4 SPEED BOARD 1 SUSPICIOUS 13 THEFT 3 TIPS/LEADS 1 TRAFFIC STOP 166 UNWANTED PERSON 3 VEH LOCKOUT 4 VEH THEFT 1 WARRANT 2 WEATHER 1 WELFARE 16 | | |
| SPEED BOARD 1 SUSPICIOUS 13 THEFT 3 TIPS/LEADS 1 TRAFFIC STOP 166 UNWANTED PERSON 3 VEH LOCKOUT 4 VEH THEFT 1 WARRANT 2 WEATHER 1 WELFARE 16 | | - |
| SUSPICIOUS 13 THEFT 3 TIPS/LEADS 1 TRAFFIC STOP 166 UNWANTED PERSON 3 VEH LOCKOUT 4 VEH THEFT 1 WARRANT 2 WEATHER 1 WELFARE 16 | | = |
| THEFT 3 TIPS/LEADS 1 TRAFFIC STOP 166 UNWANTED PERSON 3 VEH LOCKOUT 4 VEH THEFT 1 WARRANT 2 WEATHER 1 WELFARE 16 | | |
| TIPS/LEADS 1 TRAFFIC STOP 166 UNWANTED PERSON 3 VEH LOCKOUT 4 VEH THEFT 1 WARRANT 2 WEATHER 1 WELFARE 16 | | |
| TRAFFIC STOP 166 UNWANTED PERSON 3 VEH LOCKOUT 4 VEH THEFT 1 WARRANT 2 WEATHER 1 WELFARE 16 | | |
| UNWANTED PERSON 3 VEH LOCKOUT 4 VEH THEFT 1 WARRANT 2 WEATHER 1 WELFARE 16 | | _ |
| VEH LOCKOUT4VEH THEFT1WARRANT2WEATHER1WELFARE16 | | |
| VEH THEFT1WARRANT2WEATHER1WELFARE16 | | |
| WARRANT 2 WEATHER 1 WELFARE 16 | | = |
| WEATHER 1 WELFARE 16 | | |
| WELFARE 16 | | |
| | | - |
| | | |

Total Calls: 703



Agenda Item Report

Meeting Type: Committee of the Whole

Meeting Date: September 17, 2024

Item Title: Discussion regarding a vehicle lease program with Enterprise

Submitted By: Matt Amundson, City Administrator

Detailed Description of Subject Matter:

I received the attached information the week of September 9th as we have been working with Enterprise to see if a lease program would make long-term financial sense for the City. I am meeting with Enterprise on Friday, September 13th to discuss in greater detail and be prepared for the discussion with the Committee of the Whole. If there is interest in moving in this direction there is still time for the budget to reflect this approach

List all Supporting Documentation Attached:

Master Fleet List 9.9.2024 5 Year Cycle Full Fleet Flip

Action Requested of Council:

Discussion regarding a vehicle lease program with Enterprise and direction moving forward

City of Columbus (Customer # 629114) Fleet List & Vehicle Strategy

| | | | | | | | | | | | | *Values at replace | | | ed on current market factors and not guaranteed |
|---------|--------------|--------|-----------|----------------------------|---|-------------------|--------------------------|---------------------------|--------------------------------------|-----|-----------------------------|-------------------------|------------------------------------|--------------------------------|---|
| CURRENT | VEHICLE INFO | ORMATI | ON | | | | | | | | | | VEHICLE RE | EPLACEMENT | STRATEGY |
| Veh# | Department | Year | Make | Model | Series | Vin | Est Annual Mileage | Last Known Odometer | Current Market Value (est.) | Age | Orig replacement year | Original Veh. Category | Recommended Replacement Year | Est Value at replacement year* | New Replacement Category |
| 28BPHQ | DPW 15 | 2003 | GMC | Sierra 2500 HD | Base 4x4 Regular Cab 8 ft. box 133 in. WB | 1GTHK24U53E375086 | 8,184 | 179,367 | \$1,525 | 22 | 2025 | 3/4 Ton Pickup Reg 4x4 | 2025 | \$ 1,525.00 | 3/4 Ton Pickup Reg 4x4 |
| 28BPHW | Fire - 90 | 2009 | Chevrolet | Silverado 1500 | LT 4x4 Crew Cab 5.75 ft. box 143.5 in. WB | 2GCFK135891131552 | 11,278 | 178,562 | \$1,263 | 16 | 2025 | 1/2 Ton Pickup Quad 4x4 | 2025 | \$ 1,262.50 | 1/2 Ton Pickup Ext 4x4 |
| 28BPHD | Police 171 | 2017 | Ford | Utility Police Interceptor | Base All-Wheel Drive | 1FM5K8AR7HGC25977 | 21,738 | 166,658 | \$2,125 | 8 | 2025 | Mid Size SUV 4x4 | 2025 | \$ 2,125.00 | Mid Size SUV 4x4 |
| 28BPH6 | WW1 | 2010 | Ford | Explorer | XLT 4dr 4x4 | 1FMEU7DEXAUA58356 | 6,673 | 98,990 | \$3,350 | 15 | 2025 | Mid Size SUV 4x4 | 2025 | \$ 3,350.00 | Compact SUV 4x4 |
| 28BPHR | DPW 2 | 2004 | Ford | F-350 | XL 4x4 SD Regular Cab 8 ft. box 137 in. WB SRW HD | 1FTSF31L14EL09032 | 3,685 | 77,070 | \$2,113 | 21 | 2025 | 1 Ton Pickup Reg 4x4 | 2025 | \$ 2,112.50 | 1 Ton Pickup Reg 4x4 |
| 28BPHT | DPW 3 | 2008 | Chevrolet | Silverado 2500HD | LT1 4x4 Regular Cab 8 ft. box 133 in. WB | 1GCHK24K78E111874 | 3,722 | 62,661 | \$5,875 | 17 | 2025 | 3/4 Ton Pickup Reg 4x4 | 2025 | \$ 5,875.00 | 3/4 Ton Pickup Reg 4x4 |
| 28BPHK | Utilities 32 | 2015 | Ford | F-250 | XL 4x4 SD Super Cab 6.75 ft. box 142 in. WB SRW | 1FD7X2B6XFEC82100 | 6,105 | 59,524 | \$15,200 | 10 | 2025 | 3/4 Ton Pickup Ext 4x4 | 2025 | \$ 15,200.00 | 3/4 Ton Pickup Ext 4x4 |
| 28BPHF | WW2 | 2012 | Chevrolet | Silverado 2500HD | Work Truck 4x4 Regular Cab 8 ft. box 133.7 in. WB | 1GC0KVCG1CZ219825 | 2,994 | 38,172 | \$10,925 | 13 | 2025 | 3/4 Ton Pickup Reg 4x4 | 2025 | \$ 10,925.00 | 3/4 Ton Pickup Reg 4x4 |
| 28BPHX | Utilities 23 | 2016 | Ford | F-150 | XL 4x4 SuperCab Styleside 6.5 ft. box 145 in. WB | 1HTMMAAN46H340321 | 4,410 | 38,590 | \$500 | 9 | 2026 | 1/2 Ton Pickup Ext 4x4 | 2026 | \$ 2,000.00 | 1/2 Ton Pickup Ext 4x4 |
| 28BPHH | WW3 | 2016 | Ford | F-250 | XL 4x4 SD Super Cab 6.75 ft. box 142 in. WB SRW | 1FT7X2B6XGEA66236 | 2,912 | 25,483 | \$17,338 | 9 | 2026 | 3/4 Ton Pickup Ext 4x4 | 2026 | \$ 14,736.88 | 3/4 Ton Pickup Ext 4x4 |
| 28BPHC | Police 220 | 2020 | Ford | Police Interceptor Utility | Base All-Wheel Drive | 1FM5K8AB2LGD00919 | 15,450 | 72,100 | \$13,350 | 5 | 2027 | Mid Size SUV 4x4 | 2027 | \$ 9,645.38 | Mid Size SUV 4x4 |
| 28BPHB | Police 120 | 2020 | Ford | Police Interceptor Utility | Base All-Wheel Drive | 1FM5K8AB9LGD00920 | 6,794 | 31,707 | \$17,100 | 5 | 2028 | Mid Size SUV 4x4 | 2028 | \$ 10,501.54 | Mid Size SUV 4x4 |
| 28BPHJ | Utilities 29 | 2020 | Chevrolet | Equinox | LS w/1LS All-Wheel Drive | 3GNAXSEV6LS521423 | 5,742 | 26,796 | \$17,163 | 5 | 2028 | Compact SUV 4x4 | 2028 | \$ 10,539.92 | Compact SUV 4x4 |
| 28BPJ3 | Police 122 | 2022 | Ford | Police Interceptor Utility | Base All-Wheel Drive | 1FM5K8AB2NGA59155 | 8,218 | 21,230 | \$23,400 | 3 | 2029 | Mid Size SUV 4x4 | 2029 | \$ 12,214.95 | Mid Size SUV 4x4 |
| 28BPHL | Utilities 21 | 2022 | Ford | F-350 | XL 4x4 SD Super Cab 6.75 ft. box 148 in. WB SRW | 1FD7X3B66NEG07121 | 4,088 | 10,560 | \$49,475 | 3 | 2029 | 1 Ton Pickup Ext 4x4 | 2029 | \$ 25,826.26 | 1 Ton Pickup Ext 4x4 |
| 28BPH7 | Police 223 | 2023 | Chevrolet | Tahoe | Commercial 4x4 | 1GNSKLED0PR475385 | 4,168 | 6,600 | \$46,638 | 2 | 2029 | Full Size SUV 4x4 | 2029 | \$ 24,345.07 | Compact SUV 4x4 |
| 28BPH8 | Police 123 | 2023 | Dodge | Durango | Pursuit 4dr All-Wheel Drive | 1C4RDJFG5PC597788 | 3,358 | 5,317 | \$27,163 | 2 | 2029 | Full Size SUV 4x4 | 2029 | \$ 14,178.99 | Full Size SUV 4x4 |
| 28BPHN | Fire - 98 | 2024 | Chevrolet | Silverado 2500HD | Work Truck 4x4 Crew Cab 6.75 ft. box 159 in. WB | 1GC4YLE70RF355892 | 1,978 | 1,978 | \$41,400 | 1 | 2029 | 3/4 Ton Pickup Quad 4x4 | 2029 | \$ 21,611.06 | 3/4 Ton Pickup Quad 4x4 |
| 28BPHP | DPW 1 | 2000 | Ford | F-550 Chassis | XL 4x4 SD Regular Cab 140.8 in. WB DRW HD | 1FDAF57F2YEC05291 | 1,799 | 44,826 | \$500 | 25 | Excluded | 1 1/2 Ton Cab Chassis | Excluded | \$ - | 1 1/2 Ton Cab Chassis |
| 28BPHS | DPW 10 | 2010 | Ford | F-550 Chassis | XL 4x4 SD Regular Cab 141 in. WB DRW | 1FDAF5HR9AEA84533 | 1,562 | 23,168 | \$500 | 15 | Excluded | 1 1/2 Ton Cab Chassis | Excluded | \$ - | 1 1/2 Ton Cab Chassis |
| 28BPHM | Utilities 28 | 2021 | Ford | F-550 Chassis | XL 4x4 SD Super Cab 168 in. WB DRW | 1FD0X5HN1MED54574 | 1,114 | 4,083 | \$500 | 4 | Excluded | 1 1/2 Ton Cab Chassis | Excluded | \$ - | 1 1/2 Ton Cab Chassis |
| 28BPH9 | DPW 42 | 2022 | Ford | F-450 Chassis | XL 4x4 SD Regular Cab 145 in. WB DRW | 1FDTF4HN0NDA28363 | 1,412 | 3,648 | \$37,000 | 3 | Excluded | 1 1/2 Ton Cab Chassis | Excluded | \$ - | 1 1/2 Ton Cab Chassis |
| 28BPHG | Utilities 27 | 2022 | Ford | F-350 Chassis | XL 4x4 SD Regular Cab 145 in. WB DRW | 1FDRF3HNXNDA23692 | 1,036 | 2,677 | \$34,000 | 3 | Excluded | 1 Ton Cab Chassis | Excluded | \$ - | 1 Ton Cab Chassis |



City of Columbus

Fleet Profile and Replacement Schedule



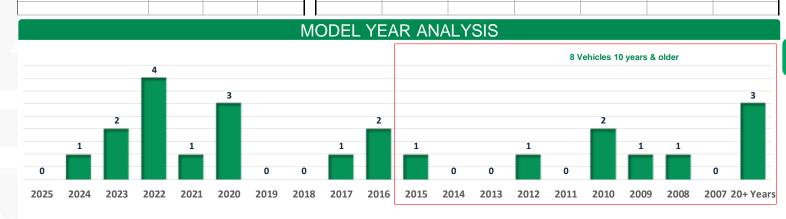
| Fle | et Profile | | |
|-------------------------|------------|---------------------------|------------------------------|
| Vehicle Type | Count | Average Age (years) | Average Annual Mileage |
| 14 Vehicle Types | 23 | 9.1 | 5,600 |
| Compact SUV 4x4 | 1 | 4.7 | 5,700 |
| Mid Size SUV 4x4 | 1 | 14.8 | 6,700 |
| Full Size SUV 4x4 | 1 | 1.6 | 4,200 |
| 1/2 Ton Pickup Ext 4x4 | 1 | 8.8 | 4,400 |
| 1/2 Ton Pickup Quad 4x4 | 1 | 15.8 | 11,300 |
| 3/4 Ton Pickup Reg 4x4 | 3 | 17.2 | 5,000 |
| 3/4 Ton Pickup Ext 4x4 | 2 | 9.3 | 4,500 |
| 3/4 Ton Pickup Quad 4x4 | 1 | 1.0 | 2,000 |
| 1 Ton Pickup Reg 4x4 | 1 | 20.9 | 3,700 |
| 1 Ton Pickup Ext 4x4 | 1 | 2.6 | 4,100 |
| 1 Ton Cab Chassis | 1 | 2.6 | 1,000 |
| 1 1/2 Ton Cab Chassis | 4 | 11.5 | 1,500 |
| Mid Size SUV 4x4-ERV | 4 | 4.9 | 13,100 |
| Full Size SUV 4x4-ERV | 1 | 1.6 | 3,400 |
| | | | |
| | | | |

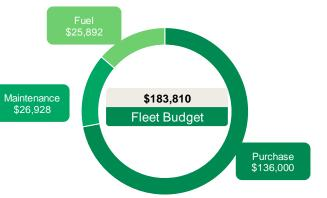
| | | Fleet Re | placement S | chedule | | |
|------|------|----------|-------------|---------|--------------------|----------|
| 2025 | 2026 | 2027 | 2028 | 2029 | Under- Utilized | Excluded |
| 8 | 2 | 1 | 2 | - 5 | 0 | - 5 |
| 0 | 0 | 0 | 1 | 0 | 0 | 0 |
| 1 | 0 | 0 | 0 | 0 | 0 | 0 |
| 0 | 0 | 0 | 0 | 1 | 0 | 0 |
| 0 | 1 | 0 | 0 | 0 | 0 | 0 |
| 1 | 0 | 0 | 0 | 0 | 0 | 0 |
| 3 | 0 | 0 | 0 | 0 | 0 | 0 |
| 1 | 1 | 0 | 0 | 0 | 0 | 0 |
| 0 | 0 | 0 | 0 | 1 | 0 | 0 |
| 1 | 0 | 0 | 0 | 0 | 0 | 0 |
| 0 | 0 | 0 | 0 | 1 | 0 | 0 |
| 0 | 0 | 0 | 0 | 0 | 0 | 1 |
| 0 | 0 | 0 | 0 | 0 | 0 | 4 |
| 1 | 0 | 1 | 1 | 1 | 0 | 0 |
| 0 | 0 | 0 | 0 | 1 | 0 | 0 |
| | | | | | | |
| | | | | | | |
| | | | | | | |
| | | | | | | |
| | | | | | | |
| | | | | | | |
| | | | | | | |
| | | | | | | |
| | | | | | | |
| | | | | | | |

Replacement Criteria

- * Fiscal Year 2025 = 10 years old and older, or odometer over 100,000
- * Fiscal Year 2027 = 8 years old and older, or odometer over 60,000
- * Fiscal Year 2028 = 6 years old and older, or odometer over 40,000
- * Fiscal Year 2029 = 4 years old and older, or odometer over 20,000
- * Fiscal Year 2029 = Remaining Vehicles
- * Underutilized = Annual Mileage less than 1,000

| Vehicle Type | Quantity | Avg Age | Avg Annua |
|------------------|----------|---------|-----------|
| TRUCK | 15 | 11.2 | 3,752 |
| SUV | 8 | 5.3 | 9,018 |
| VAN | 0 | | |
| CAR | 0 | | |
| Totals/Averages: | 23 | 9.1 | 5,600 |





City of Columbus

Fleet Profile and Replacement Schedule

enterprise
FLEET MANAGEM

Item #2.

Fleet Profile

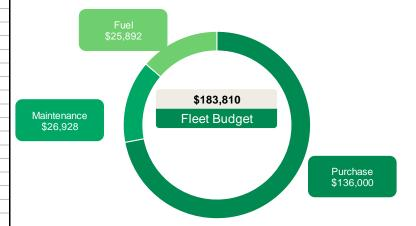
Fleet Replacement Schedule

| | | Average | Average |
|-------------------------|-------|---------|---------|
| Vehicle Type | Count | Age | Annual |
| 14 Vehicle Types | 23 | 9.1 | 5,600 |
| 14 Vehicle Types | 20 | 3.1 | 3,000 |
| | | | |
| Compact SUV 4x4 | 1 | 4.7 | 5,700 |
| Mid Size SUV 4x4 | 1 | 14.8 | 6,700 |
| Full Size SUV 4x4 | 1 | 1.6 | 4,200 |
| 1/2 Ton Pickup Ext 4x4 | 1 | 8.8 | 4,400 |
| 1/2 Ton Pickup Quad 4x4 | 1 | 15.8 | 11,300 |
| 3/4 Ton Pickup Reg 4x4 | 3 | 17.2 | 5,000 |
| 3/4 Ton Pickup Ext 4x4 | 2 | 9.3 | 4,500 |
| 3/4 Ton Pickup Quad 4x4 | 1 | 1.0 | 2,000 |
| 1 Ton Pickup Reg 4x4 | 1 | 20.9 | 3,700 |
| 1 Ton Pickup Ext 4x4 | 1 | 2.6 | 4,100 |
| 1 Ton Cab Chassis | 1 | 2.6 | 1,000 |
| 1 1/2 Ton Cab Chassis | 4 | 11.5 | 1,500 |
| Mid Size SUV 4x4-ERV | 4 | 4.9 | 13,100 |
| Full Size SUV 4x4-ERV | 1 | 1.6 | 3,400 |
| | | | |
| | | | |
| | | | |
| | | | |
| | | | |
| | | | |
| | | | |
| | | | |
| | | | |
| | | | |
| | | | |
| | | | |
| | | | |
| | | | |
| | | | |
| | | | |
| | | | |
| | | | |
| | | | |
| | | | |
| | | | |
| | | | |
| | | | |

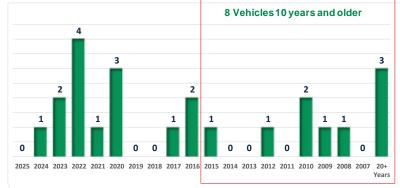
| 2025 | 2026 | 2027 | 2028 | 2029 | Under- | Excluded |
|------|------|------|------|------|--------|----------|
| 8 | 2 | 1 | 2 | 5 | 0 | 5 |
| | | | | | | |
| 0 | 0 | 0 | 1 | 0 | 0 | 0 |
| 1 | 0 | 0 | 0 | 0 | 0 | 0 |
| 0 | 0 | 0 | 0 | 1 | 0 | 0 |
| 0 | 1 | 0 | 0 | 0 | 0 | 0 |
| 1 | 0 | 0 | 0 | 0 | 0 | 0 |
| 3 | 0 | 0 | 0 | 0 | 0 | 0 |
| 1 | 1 | 0 | 0 | 0 | 0 | 0 |
| 0 | 0 | 0 | 0 | 1 | 0 | 0 |
| 1 | 0 | 0 | 0 | 0 | 0 | 0 |
| 0 | 0 | 0 | 0 | 1 | 0 | 0 |
| 0 | 0 | 0 | 0 | 0 | 0 | 1 |
| 0 | 0 | 0 | 0 | 0 | 0 | 4 |
| 1 | 0 | 1 | 1 | 1 | 0 | 0 |
| 0 | 0 | 0 | 0 | 1 | 0 | 0 |
| | | | | | | |
| | | | | | | |
| | | | | | | |
| | | | | | | |
| | | | | | | |
| | | | | | | |
| | | | | | | |
| | | | | | | |
| | | | | | | |
| | | | | | | |
| | | | | | | |
| | | | | | | |
| | | | | | | |
| | | | | | | |
| | | | | | | |
| | | | | | | |
| | | | | | | |
| | | | | | - | |
| | | | | | | |
| | | | | | | |
| | | | | | | |
| | | | | | | |

Replacement Criteria

- * Fiscal Year 2025 = 10 years old and older, or odometer over 100,000
- * Fiscal Year 2026 = 8 years old and older, or odometer over 80,000
- * Fiscal Year 2027 = 6 years old and older, or odometer over 60,000
- * Fiscal Year 2028 = 4 years old and older, or odometer over 40,000
- * Fiscal Year 2029 = Remaining Vehicles



MODEL YEAR ANALYSIS



Fleet Planning Analysis



Item #2.

Fleet Analyzed Current Cycle Current Maintenance Maint. Cents Per Mile

18 9.00 \$124.67 \$0.22

Fleet Growth 0.00% Annual Miles 6,800 Current MPG 13 Price/Gallon \$2.75

Proposed Fleet 18 Proposed Cycle 5.00 Proposed Maintenance \$54.96

| | | Fleet Mix | | | | | Fleet | Cost | | | Ann | ual |
|---------------|------------|-----------------|-------|--------|----------|---------|-------------------|--------------------|-------------|--------|--------------|----------|
| Fiscal Year | Fleet Size | Annual Needs | Owned | Leased | Purchase | Lease* | Equity (Owned) | Equity (Leased) | Maintenance | Fuel | Fleet Budget | Net Cash |
| Average | 18 | 2.0 | 18 | 0 | 136,000 | 0 | -5,010 | | 26,928 | 25,892 | 183,810 | 0 |
| Year 1 ('25) | 18 | 8 | 10 | 8 | 0 | 88,738 | -42,375 | | 20,236 | 23,591 | 90,190 | 93,620 |
| Year 2 ('26) | 18 | 2 | 8 | 10 | 0 | 110,155 | -16,737 | | 18,563 | 23,015 | 134,996 | 48,814 |
| Year 3 ('27) | 18 | 1 | 7 | 11 | 0 | 126,225 | -9,645 | | 17,727 | 22,728 | 157,034 | 26,776 |
| Year 4 ('28) | 18 | 2 | 5 | 13 | 0 | 147,728 | -21,041 | | 16,054 | 22,152 | 164,893 | 18,918 |
| Year 5 ('29) | 18 | 5 | 0 | 18 | 0 | 210,092 | -98,176 | -118,422 | 11,872 | 20,714 | 26,079 | 157,732 |
| Year 6 ('30) | 18 | 8 | 0 | 18 | o | 210,092 | • | -31,692 | 11,872 | 20,714 | 210,985 | -27,175 |
| Year 7 ('31) | 18 | 2 | 0 | 18 | 0 | 210,092 | | -14,625 | 11,872 | 20,714 | 228,052 | -44,242 |
| Year 8 ('32) | 18 | 1 | 0 | 18 | o | 210,092 | | -24,400 | 11,872 | 20,714 | 218,277 | -34,467 |
| Year 9 ('33) | 18 | 2 | 0 | 18 | o | 210,092 | | -84,126 | 11,872 | 20,714 | 158,551 | 25,259 |
| Year 10 ('34) | 18 | 5 | 0 | 18 | 0 | 210,092 | | -118,422 | 11,872 | 20,714 | 124,255 | 59,555 |

SAVINGS

10 Year Savings*

\$385,504

Net Sustainable Impact* \$16,533

*includes total unrealized equity of \$60,714

| | | Current F | Fleet Equity | Analysis | | |
|--------|----------|-----------|--------------|----------|----------|----------------|
| YEAR | 2025 | 2026 | 2027 | 2028 | 2029 | Under-Utilized |
| QTY | 8 | 2 | 1 | 2 | 5 | 0 |
| Est \$ | \$5,297 | \$8,368 | \$9,645 | \$10,521 | \$19,635 | \$0 |
| TOTAL | \$42,375 | \$16,737 | \$9,645 | \$21,041 | \$98,176 | \$0 |

\$187,975

Estimated Current Fleet Equity**

Key Objectives

Lower average age of the fleet

35% of the current light and medium duty fleet is over 10 years old Resale of the aging fleet is significantly reduced

Reduce operating costs

Newer vehicles have a significantly lower maintenance expense Newer vehicles have increased fuel efficiency with new technology implementations

Maintain a manageable vehicle budget

Challenged by inconsistent yearly budgets Currently vehicle budget is underfunded

^{*} Lease Rates are conservative estimates

^{**}Estimated Current Fleet Equity is based on the current fleet "sight unseen" and can be adjusted after physical inspection and may change based on market factors, these are not guaranteed values Lease Maintenace costs are exclusive of tires unless noted on the lease rate quote

FLEET MANAGE

Fleet Profile

FLEET SIZE 23

AVG AGE

9.1

AVG ANNUAL MILEAGE

5,600

AVG ANNUAL **ACQUISITIONS**

2.0

AVG MODEL **YEAR**

2014

9.0

HOLDING

PERIOD

Mileage Interavals

0K - 20k

20K - 40k



40K - 60k



60K - 80k



80K - 100k



100k & >

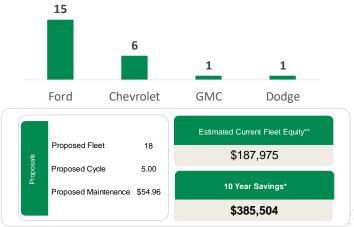
| Vehic | cle Type | Quantity | Avg Age | Avg Annual Mileage |
|---------|-----------|----------|---------|-----------------------|
| TRUCK | 9 | 15 | 11.2 | 3,752 |
| SUV | | 8 | 5.3 | 9,018 |
| VAN | 5 | 0 | #DIV/0! | #DIV/0! |
| CAR | 9 9 | 0 | #DIV/0! | #DIV/0! |
| Totals/ | Averages: | 23 | 9.1 | 5,600 |

Vehicle Classes 2

Average Odometer 51,294

MODEL YEAR ANALYSIS 3 2 2 2021 2020 2019 2018 2017 2016 2015 2014 2013 2012 2011 2010 Years

Manufacturer Profile



**Estimated Current Fleet Equity is based on the current fleet "sight unseen"

*includes total unrealized equity of \$60,714



City of Columbus

Fleet Profile and Replacement Schedule



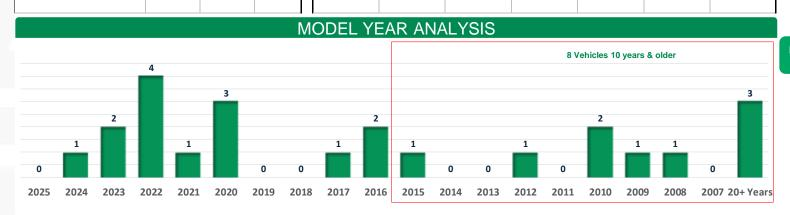
| Fle | et Profile | | |
|-------------------------|------------|---------------------------|------------------------------|
| Vehicle Type | Count | Average Age (years) | Average Annual Mileage |
| 14 Vehicle Types | 23 | 9.1 | 5,600 |
| Compact SUV 4x4 | 1 | 4.7 | 5,700 |
| Mid Size SUV 4x4 | 1 | 14.8 | 6,700 |
| Full Size SUV 4x4 | 1 | 1.6 | 4,200 |
| 1/2 Ton Pickup Ext 4x4 | 1 | 8.8 | 4,400 |
| 1/2 Ton Pickup Quad 4x4 | 1 | 15.8 | 11,300 |
| 3/4 Ton Pickup Reg 4x4 | 3 | 17.2 | 5,000 |
| 3/4 Ton Pickup Ext 4x4 | 2 | 9.3 | 4,500 |
| 3/4 Ton Pickup Quad 4x4 | 1 | 1.0 | 2,000 |
| 1 Ton Pickup Reg 4x4 | 1 | 20.9 | 3,700 |
| 1 Ton Pickup Ext 4x4 | 1 | 2.6 | 4,100 |
| 1 Ton Cab Chassis | 1 | 2.6 | 1,000 |
| 1 1/2 Ton Cab Chassis | 4 | 11.5 | 1,500 |
| Mid Size SUV 4x4-ERV | 4 | 4.9 | 13,100 |
| Full Size SUV 4x4-ERV | 1 | 1.6 | 3,400 |
| | | | |
| | | | |
| | | | |
| | | | |
| | | | |
| | | | |

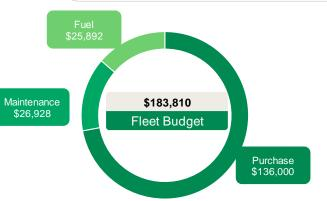
| Fleet Replacement Schedule | | | | | | |
|----------------------------|------|------|------|------|--------------------|----------|
| 2025 | 2026 | 2027 | 2028 | 2029 | Under- Utilized | Excluded |
| 18 | 0 | 0 | 0 | 0 | 0 | 5 |
| 1 | 0 | 0 | 0 | 0 | 0 | 0 |
| 1 | 0 | 0 | 0 | 0 | 0 | 0 |
| 1 | 0 | 0 | 0 | 0 | 0 | 0 |
| 1 | 0 | 0 | 0 | 0 | 0 | 0 |
| 1 | 0 | 0 | 0 | 0 | 0 | 0 |
| 3 | 0 | 0 | 0 | 0 | 0 | 0 |
| 2 | 0 | 0 | 0 | 0 | 0 | 0 |
| 1 | 0 | 0 | 0 | 0 | 0 | 0 |
| 1 | 0 | 0 | 0 | 0 | 0 | 0 |
| 1 | 0 | 0 | 0 | 0 | 0 | 0 |
| 0 | 0 | 0 | 0 | 0 | 0 | 1 |
| 0 | 0 | 0 | 0 | 0 | 0 | 4 |
| 4 | 0 | 0 | 0 | 0 | 0 | 0 |
| 1 | 0 | 0 | 0 | 0 | 0 | 0 |
| | | | | | | |
| | | | | | | |
| | | | | | | |
| | | | | | | |
| | | | | | | |
| | | | | | | |
| | | | | | | |
| | | | | | | |
| | | | | | | |
| | | | | | | |

Replacement Criteria

- * Fiscal Year 2025 = 0 years old and older, or odometer over
- * Fiscal Year 2027 = 0 years old and older, or odometer over
- * Fiscal Year 2028 = 0 years old and older, or odometer over
- * Fiscal Year 2029 = 0 years old and older, or odometer over
- * Fiscal Year 2029 = Remaining Vehicles
- * Underutilized = Annual Mileage less than 1,000

| Vehicle Type | Quantity | Avg Age | Avg Annua |
|------------------|----------|---------|-----------|
| TRUCK | 15 | 11.2 | 3,752 |
| SUV | 8 | 5.3 | 9,018 |
| VAN | 0 | | |
| CAR | 0 | | |
| Totals/Averages: | 23 | 9.1 | 5,600 |





City of Columbus

Fleet Profile and Replacement Schedule

enterprise

FLEET MANAGE

Item #2.

Fleet Profile

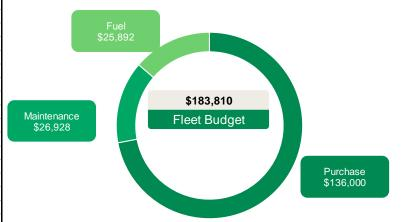
Fleet Replacement Schedule

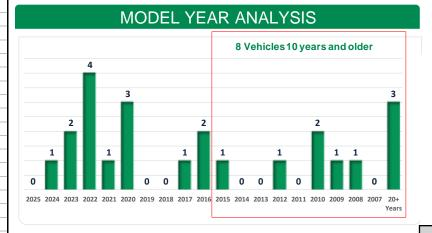
| | | Average | Average |
|-------------------------|-------|---------|---------|
| Vehicle Type | Count | Age | Annual |
| 14 Vehicle Types | 23 | 9.1 | 5,600 |
| i otals/Averages | 20 | 9.1 | -, |
| | | | |
| Compact SUV 4x4 | 1 | 4.7 | 5,700 |
| Mid Size SUV 4x4 | 1 | 14.8 | 6,700 |
| Full Size SUV 4x4 | 1 | 1.6 | 4,200 |
| 1/2 Ton Pickup Ext 4x4 | 1 | 8.8 | 4,400 |
| 1/2 Ton Pickup Quad 4x4 | 1 | 15.8 | 11,300 |
| 3/4 Ton Pickup Reg 4x4 | 3 | 17.2 | 5,000 |
| 3/4 Ton Pickup Ext 4x4 | 2 | 9.3 | 4,500 |
| 3/4 Ton Pickup Quad 4x4 | 1 | 1.0 | 2,000 |
| 1 Ton Pickup Reg 4x4 | 1 | 20.9 | 3,700 |
| 1 Ton Pickup Ext 4x4 | 1 | 2.6 | 4,100 |
| 1 Ton Cab Chassis | 1 | 2.6 | 1,000 |
| 1 1/2 Ton Cab Chassis | 4 | 11.5 | 1,500 |
| Mid Size SUV 4x4-ERV | 4 | 4.9 | 13,100 |
| Full Size SUV 4x4-ERV | 1 | 1.6 | 3,400 |
| | | | |
| | | | |
| | | | |
| | | | |
| | | | |
| | | | |
| | | | |
| | | | |
| | | | |
| | | | |
| | | | |
| | | | |
| | | | |
| | | | |
| | | | |
| | | | |
| | | | |
| | | | |
| | | | |
| | | | |
| | | | |
| | | | |
| | | | |
| | 1 | 1 | 1 |

| 2025 | 2026 | 2027 | 2028 | 2029 | Under- | Excluded |
|------|------|------|------|------|--------|----------|
| 18 | 0 | 0 | 0 | 0 | 0 | 5 |
| | | | | | | |
| 1 | 0 | 0 | 0 | 0 | 0 | 0 |
| 1 | 0 | 0 | 0 | 0 | 0 | 0 |
| 1 | 0 | 0 | 0 | 0 | 0 | 0 |
| 1 | 0 | 0 | 0 | 0 | 0 | 0 |
| 1 | 0 | 0 | 0 | 0 | 0 | 0 |
| 3 | 0 | 0 | 0 | 0 | 0 | 0 |
| 2 | 0 | 0 | 0 | 0 | 0 | 0 |
| 1 | 0 | 0 | 0 | 0 | 0 | 0 |
| 1 | 0 | 0 | 0 | 0 | 0 | 0 |
| 1 | 0 | 0 | 0 | 0 | 0 | 0 |
| 0 | 0 | 0 | 0 | 0 | 0 | 1 |
| 0 | 0 | 0 | 0 | 0 | 0 | 4 |
| 4 | 0 | 0 | 0 | 0 | 0 | 0 |
| 1 | 0 | 0 | 0 | 0 | 0 | 0 |
| | | | | | | |
| | | | | | | |
| | | | | | | |
| | | | | | | |
| | | | | | | |
| | | | | | | |
| | | | | | | |
| | | | | | | |
| | | | | | | |
| | | | | | | |
| | | | | | | |
| | | | | | | |
| | | | | | | |
| | | | | | | |
| | | | | | | |
| | | | | | | |
| | | | | | | |
| | | | | | | |
| | | | | | | |
| | | | | | | |
| | | | | | | |
| | | | | | | |
| | | | | | | |

Replacement Criteria

- * Fiscal Year 2025 = 0 years old and older, or odometer over
- * Fiscal Year 2026 = 0 years old and older, or odometer over
- * Fiscal Year 2027 = 0 years old and older, or odometer over
- * Fiscal Year 2028 = 0 years old and older, or odometer over
- * Fiscal Year 2029 = Remaining Vehicles





Fleet Planning Analysis

FLEET MANAGEME

Item #2.

Fleet Analyzed Current Cycle Current Maintenance Maint. Cents Per Mile 18

9.00

\$124.67

\$0.22

Fleet Growth 0.00% Annual Miles 6,800 Current MPG 13 Price/Gallon \$2.75

Proposed Fleet 18 Proposed Cycle 5.00 Proposed Maintenance \$54.96

| | | Fleet Mix | | | | | Fleet | Cost | | | Ann | ual |
|---------------|------------|-----------------|-------|--------|----------|---------|-------------------|--------------------|-------------|--------|--------------|----------|
| Fiscal Year | Fleet Size | Annual Needs | Owned | Leased | Purchase | Lease* | Equity (Owned) | Equity (Leased) | Maintenance | Fuel | Fleet Budget | Net Cash |
| Average | 18 | 2.0 | 18 | 0 | 136,000 | 0 | -5,010 | | 26,928 | 25,892 | 183,810 | 0 |
| Year 1 ('25) | 18 | 18 | 0 | 18 | 0 | 210,092 | -296,400 | | 11,872 | 20,714 | -53,723 | 237,533 |
| Year 2 ('26) | 18 | 0 | 0 | 18 | 0 | 210,092 | 0 | | 11,872 | 20,714 | 242,677 | -58,867 |
| Year 3 ('27) | 18 | 0 | 0 | 18 | 0 | 210,092 | 0 | | 11,872 | 20,714 | 242,677 | -58,867 |
| Year 4 ('28) | 18 | 0 | 0 | 18 | 0 | 210,092 | 0 | | 11,872 | 20,714 | 242,677 | -58,867 |
| Year 5 ('29) | 18 | 0 | 0 | 18 | 0 | 210,092 | 0 | -285,319 | 11,872 | 20,714 | -42,642 | 226,452 |
| Year 6 ('30) | 18 | 18 | 0 | 18 | 0 | 210,092 | | 0 | 11,872 | 20,714 | 242,677 | -58,867 |
| Year 7 ('31) | 18 | 0 | 0 | 18 | o | 210,092 | | 0 | 11,872 | 20,714 | 242,677 | -58,867 |
| Year 8 ('32) | 18 | 0 | 0 | 18 | o | 210,092 | | 0 | 11,872 | 20,714 | 242,677 | -58,867 |
| Year 9 ('33) | 18 | 0 | 0 | 18 | 0 | 210,092 | | 0 | 11,872 | 20,714 | 242,677 | -58,867 |
| Year 10 ('34) | 18 | 0 | 0 | 18 | o | 210,092 | | -285,319 | 11,872 | 20,714 | -42,642 | 226,452 |

SAVINGS

10 Year Savings*

\$278,367

Net Sustainable Impact* \$27,837

*includes total unrealized equity of \$0

| Current Fleet Equity Analysis | | | | | | |
|-------------------------------|-----------|------|------|------|------|----------------|
| YEAR | 2025 | 2026 | 2027 | 2028 | 2029 | Under-Utilized |
| QTY | 18 | 0 | 0 | 0 | 0 | 0 |
| Est \$ | \$16,467 | \$0 | \$0 | \$0 | \$0 | \$0 |
| TOTAL | \$296,400 | \$0 | \$0 | \$0 | \$0 | \$0 |

\$296,400 Estimated Current Fleet Equity**

Key Objectives

Lower average age of the fleet

35% of the current light and medium duty fleet is over 10 years old Resale of the aging fleet is significantly reduced

Reduce operating costs

Newer vehicles have a significantly lower maintenance expense Newer vehicles have increased fuel efficiency with new technology implementations

Maintain a manageable vehicle budget

Challenged by inconsistent yearly budgets Currently vehicle budget is underfunded

^{*} Lease Rates are conservative estimates

^{**}Estimated Current Fleet Equity is based on the current fleet "sight unseen" and can be adjusted after physical inspection and may change based on market factors, these are not guaranteed values Lease Maintenace costs are exclusive of tires unless noted on the lease rate quote

enterpris | Item #2.

Fleet Profile

FLEET SIZE

AVG AGE

9.1

AVG ANNUAL MILEAGE

5,600

AVG ANNUAL ACQUISITIONS

2.0

AVG MODEL YEAR

2014

HOLDING PERIOD

9.0

Mileage Interavals

7

0K – 20k

20K – 40k



40K - 60k



60K - 80k



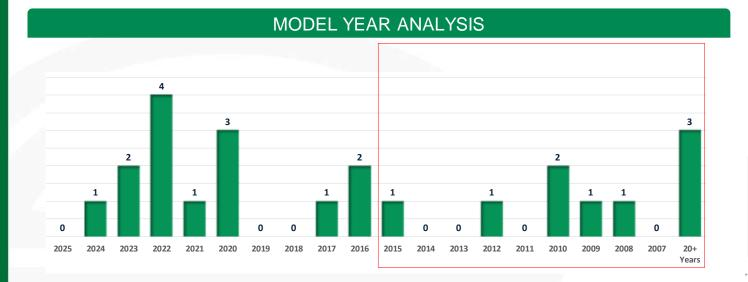
80K - 100k



100k & >

| Vehicle | е Туре | Quantity | Avg Age | Avg Annual Mileage |
|----------|-----------|----------|---------|-----------------------|
| TRUCK | 6 | 15 | 11.2 | 3,752 |
| SUV | - | 8 | 5.3 | 9,018 |
| VAN | 00 | 0 | #DIV/0! | #DIV/0! |
| CAR | 8 8 | 0 | #DIV/0! | #DIV/0! |
| Totals/A | Averages: | 23 | 9.1 | 5,600 |

Vehicle Classes 2 Average Odometer 51,294



Manufacturer Profile 15 6 1 1 Chevrolet GMC Dodge Ford Estimated Current Fleet Equity** Proposed Fleet 18 \$296,400 Proposed Cycle 5.00 10 Year Savings* Proposed Maintenance \$54.96 \$278,367

**Estimated Current Fleet Equity is based on the current fleet "sight unseen"

*includes total unrealized equity of \$0



Agenda Item Report

Meeting Type: Committee of the Whole

Meeting Date: September 17, 2024

Item Title: Discussion and review of Task Order No. 2404 with Ruekert and Mielke

related to the Udey Dam.

Submitted By: Troy Kehoe, Superintendent of Public Works

Detailed Description of Subject Matter:

Due to the recent flood events in 2024, the Wisconsin DNR is recommending a dam safety inspection. In addition, due to recent updates to the regulatory floodplain model, the regulatory flood flows have increased dramatically. DNR regulations require specific spillway capacities that depend on the hazard class of the dam. The costs of meeting these requirements will be extensive. This task order will complete a dam inspection and report and will update flood modeling to determine the options for meeting the DNR regulatory requirements. The evaluation will look at potential methods to decrease the hazard class of the dam, spillway modifications, and the potential removal of the dam. We will also evaluate the funding requirements for the upgrades as well as grant sources that could defray the costs. Design and construction related services will be by a separate task order.

List all Supporting Documentation Attached:

Task Order No. 2024-04

Action Requested of Council:

Discussion and review of Task Order related to the Udey Dam

TASK ORDER Item #3.

This is Task Order No. 2024-04, consisting of 5 pages City of Columbus Udey Dam

Task Order

In accordance with paragraph 1.1 of the Master Professional Service Agreement between the City of Columbus (Owner) and Ruekert and Mielke, Inc. (Engineer) for Professional Services – Task Order Edition dated March 20, 2019 ("Agreement"), Owner and Engineer agree as follows:

1. Specific Project Data

A. Title: Udey Dam

B. Description: Due to the recent flood events in 2024, the Wisconsin DNR is recommending a dam safety

inspection. In addition, due to recent updates to the regulatory floodplain model, the regulatory flood flows have increased dramatically. DNR regulations require specific spillway capacities that depend on the hazard class of the dam. The costs of meeting these requirements will be extensive. This task order will complete a dam inspection and report and will update flood modeling to determine the options for meeting the DNR regulatory requirements. The evaluation will look at potential methods to decrease the hazard class of the dam, spillway modifications, and the potential removal of the dam. We will also evaluate the funding requirements for the upgrades as well as grant sources that could defray the costs. Design and construction related services will be by a separate task order.

2. Services of Engineer

A. PHASE 1 – Inspection and Evaluation

Dam Inspection

- 1) Inspect existing conditions of Udey's Dam
- 2) Photograph existing dam conditions
- 3) Prepare dam inspection report

HEC-RAS Modeling

- 1) Review existing FEMA model to determine what spillway modifications are needed to meet DNR high hazard dam spillway requirements.
- 2) Update Hec-RAS to model the condition without the dam

Alternatives Evaluation

- 1) Review models with and without dam conditions to determine alternative for dam modifications
- 2) Prepare report documenting alternatives evaluation

Funding Evaluation

Review requirements for DNR Municipal Dam Grant and DNR Floor Control grants

Meetings

- 1) Attend one (1) public information meeting
- 2) Meet with DNR to discuss DNR comments on the existing FEMA model.

3. Owner's Responsibilities

Owner shall have those responsibilities as set forth in Section II of the Agreement, subject to the following:

- A. Owner shall confirm meeting dates and attendance.
- B. Provide approval of selected design and specifications.
- C. Provide timely review of plans.
- D. Sign and pay permit fees.

TASK ORDER

4. Items Excluded and Assumptions

- A. The following items are excluded from the Scope of Services.
 - 1) Any scope that is not specifically listed above.
 - 2) Follow-up site visits, meetings, and certifications not included in the above scope.
 - 3) Topographic survey, title searches, record drawings, boundary survey or property survey.
 - 4) Contaminated site investigations, coordination, and/or remediation design.
 - 5) Historical, environmental, archeological, or threatened and endangered species investigations, coordination, and/or mitigation activities other than planning Phase #6.
 - 6) Environmental impact statements or site assessments.
 - 7) Real estate appraisal/acquisition.
 - 8) Easement preparation or CSM.
 - 9) Any construction related activities.
 - 10) Hydrologic Modeling updates.
 - 11) Design and permitting.
 - 12) Grant writing services.

B. Assumptions

1) Development of this task order is based on the assumption that the proposed alignment, cross-section, and materials will be accepted and approved via the WDNR and USACE.

5. Times for Rendering Services

A. Schedules are subject to change due to activities beyond the control of R/M.

The tentative schedule is as follows:

| Authorization to Proceed | 0/9/30/24 |
|--------------------------|-----------|
| Dam Inspection | 10/30/24 |
| HEC-RAS Modeling Updates | 10/30/24 |
| Alternative Evaluation | 11/30/24 |
| Project Closeout | 12/31/24 |

6. Payments to Engineer

A. Owner shall pay Engineer for services rendered as follows:

| _ | Category of Services | Compensation Method | <u>for Services</u> |
|---|----------------------|-------------------------------------|---------------------|
| | Phase 1 | Time and Materials Not to Exceed | \$11,250 |

TASK ORDER

TASK ORDER NO. 2024-04 UDEY DAM Between City of Columbus and Ruekert & Mielke, Inc. Dated September 10, 2024

Terms and Conditions: Execution of this Task Order by Owner and Engineer shall make it subject to terms and conditions, (as modified above) set forth in the Master Engineering Agreement Amendment between Owner and Engineer, dated March 20, 2019, which are incorporated by this reference. Engineer is authorized to begin performance upon its receipt of a copy of this Task Order signed by Owner.

The Effective Date of this Task Order is August 6, 2024.

| OWNER: | ENGINEER: |
|--------------------------------------|---|
| City of Columbus | Ruekert & Mielke, Inc. |
| Signature: | Jason P. Lietha Signature: Digitally signed by Jason P. Lietha Date: 2024.09.10 14:00:44 -05'00' |
| Name: | Name: Jason P. Lietha, P.E. |
| Title: | Title: Vice President |
| Date: | Date: September 10, 2024 |
| DESIGNATED REPRESENTATIVE FOR TASK C | PRDER |
| Name: | Name: Heidi F. Jeninga, P.E., CESSWI |
| Title: | Title: Project Engineer |
| Address: | Address: 4630 S. Biltmore Lane |
| | Madison, WI 53718 |
| Email: | Email: <u>hjeninga@ruekert-mielke.com</u> |
| Phone: | Phone: 608-819-2600 |